

PROPERTY AND CASUALTY COMPANIES—ASSOCIATION EDITION

ANNUAL STATEMENT

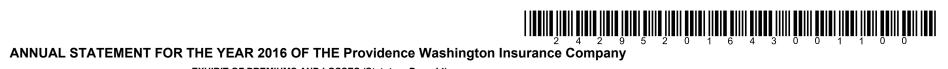
For the Year Ended December 31, 2016 OF THE CONDITION AND AFFAIRS OF THE

Providence Washington Insurance Company

NAIC Group Code	04725	, 04725	NAIC Company C	Code	24295	Employer's IE	Number	05-0204450
· · ·	(Current Period)	(Prior Period)						
Organized under the La	aws of	Rhode I	Island	, State	e of Domicile or F	Port of Entry	R	hode Island
Country of Domicile					ed States			
Incorporated/Organized		01/05/179	9	Comme	nced Business		02/01/17	99
Statutory Home Office			treet, Suite 330	Commo			k, RI, US 028	
			nd Number)		,	(City or Town, St	, ,	
Main Administrative Off	ice	475 Kilvert Street	,		Warwick, RI, U	00000	4	01 452 7000
		(Street and Nu		(City	or Town, State, Coun	try and Zip Code)	(Area Coc	le) (Telephone Number)
Mail Address	475 K	kilvert Street, Suite	330			Warwick, RI		
		et and Number or P.O. B			(0	City or Town, State, C	ountry and Zip C	ode)
Primary Location of Boo	oks and Records	475 Kilve	rt Street, Suite 330			RI, US 02886		401-453-7101
-		(Str	eet and Number)		(City or Town, State	e, Country and Zip Co	ode) (Area	a Code) (Telephone Numbe
Internet Web Site Addre	ess			www.ei	nstargroup.com			
Statutory Statement Co	ntact	Τε	eresa Marie Reali			401	I-453-7101	
			(Name)			(Area Code) (Tele		(Extension)
ter	resa.reali@ensta					401-453-735		
	(E-Mail Addre	3SS)				(Fax Number)		
			OFFIC	ERS				
Name		Titl	e		Name			Title
PAUL MICHAEL	JAMES							
BROCKMA	<u>N</u> ,	President / CE	O / Chairman	THO	OMAS JOHN BA	<u>LKAN</u> , _	Corpo	orate Secretary
TERESA MARIE	REALI, _	Treasurer and \	/ice President		JENNIFER MIU	#,	Chief F	inancial Officer
			OTHER OF	FICE	RS			
RICHARD SEELI	INGER	Senior Vice			THONY SCIARR	A #	Senior Vice	e President - Tax
ROBERT FRANCIS		Senior Vice			DJA STAVENHA	/		ant Secretary
-	,					,		,
		D	IRECTORS O	R TRU				
RICHARD SEELI		TERESA MA	RIE REALI	,	JENNIFER MIU	#	ROBERT FR	ANCIS REDPATH
PAUL MICHAEL								
BROCKMA	IN							
Otata af	Dhada Jaland							
State of	Rhode Island.		ss					
County of	Kent							
-								
The officers of this reportin above, all of the herein des	g entity, being duly	sworn, each depose	and say that they are the	e describe	d officers of said re	porting entity, and	I that on the re	porting period stated
that this statement, togethe								
liabilities and of the condition								
and have been completed								
may differ; or, (2) that state								
knowledge and belief, resp when required, that is an e	ectively. Furthermo	ore, the scope of this	attestation by the descri	Ded officer	s also includes the	The electronic fili	aing electronic	uested by various
regulators in lieu of or in ac	dition to the enclose	sed statement.		ig/ of the c			ing may be req	
-								
PAUL MICHAEL			TUOMAG				RESA MARI	
	CEO / Chairman		THOMAS JOH Corporate S				RESA MARI	
FIESIGEII(/		1	Corporate a	Secretary		an original filing?		Yes [X] No []
Subscribed and sworn to	before me				b. If no:	original ming:		
	day of	February, 2017			1. State tl	ne amendment nui	mber	

Date filed
 Number of pages attached

Deborah Marquis, Notary February 17, 2019



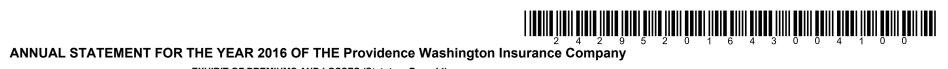
NAIC Group Code 04725	Gross Premiums, Membership Fees, L	NESS IN THE STAT Including Policy and Less Return Premiums Policies not Taken	3 Dividends Paid or Credited to	4 Direct	5 Direct Losses	6	URING THE YEAR	8 Direct Defense and Cost Containment	9 Direct Defense and Cost Containment	10 Direct Defense and Cost Containment	Company Code :	12
Line of Business	Direct Premiums Written	Direct Premiums Earned	Policyholders on Direct Business	Unearned Premium Reserves	Paid (deducting salvage)	Direct Losses Incurred	Direct Losses Unpaid	Expense Paid	Expense	Expense Unpaid	and Brokerage Expenses	Taxes, Licenses and F
Fire	Witten	Lanica	Direct Dusiness	Reserves	(ucudoting salvage)	meaned		1 414	incurred	Onpaid	Expenses	LICCHSCS and I
Allied lines												
Multiple peril crop												
Federal flood												
Private crop							-					
Farmowners multiple peril												
Homeowners multiple peril												
Commercial multiple peril (non-liability portion)												
Commercial multiple peril (liability portion)						(941)				151,357		
Mortgage guaranty												
Ocean marine												
Inland marine												
Financial guaranty												
Medical professional liability												
Earthquake												
Group accident and health (b)												
Credit A & H (group and individual)												
Collectively renewable A & H (b).												
Non-cancelable A & H (b).												
Guaranteed renewable A & H (b).												
Non-renewable for stated reasons only (b).												
Other and identically												
Other accident only Medicare Title XVIII exempt from state taxes or fees												
Medicare Title XVIII exempt from state taxes or fees.										•••••		
All other A & H (b)												
Federal Employees Health Benefits Plan premium (b)												
Workers' compensation						2,818				1,472		
Other liability-Occurrence						(568)						
Other Liability-Claims-Made												
Excess workers' compensation												
Products liability												
Private passenger auto no-fault (personal injury protection)												
Other private passenger auto liability												
Commercial auto no-fault (personal injury protection)												
Other commercial auto liability												
Private passenger auto physical damage												
Commercial auto physical damage												
Aircraft (all perils)												
Fidelity										•••••		
Surety							•					
Burglary and theft												
Boiler and machinery												
Credit												
Warranty												
Aggregate write-ins for other lines of business		0	0	0	0	0	0	0	0	0	0	
TOTAL (a)	0	0	0	0	434	1,309	77,253	24,542	702	152,829	0	
S OF WRITE-INS												
Miscellaneous Tax, Licenses and Fees												
· · · · · · · · · · · · · · · · · · ·												
Summary of remaining write-ins for Line 34 from overflow page	0	0	0	0	0	0	0	0	0	0	0	1
. Totals (Lines 3401 through 3403 Plus 3498) (Line 34 above)	0	0	0	0	0		0	0	0	0	0	



NAIC Group Code 04725	BUSI	NESS IN THE STA		OF PREMIUMS A	ND LOSSES (Statu		URING THE YEAR	2016		NAIC	Company Code	24295
· · · · · · · · · · · · · · · · · · ·	Membership Fees, L	Including Policy and ess Return Premiums Policies not Taken	3 Dividends Paid	4 Direct	5 Direct Losses	6	7	8 Direct Defense and Cost	9 Direct Defense and Cost	10 Direct Defense and Cost	11	12
Line of Business	1 Direct Premiums Written	2 Direct Premiums Earned	or Credited to Policyholders on Direct Business	Unearned Premium Reserves	Paid (deducting salvage)	Direct Losses	Direct Losses Unpaid	Containment Expense Paid	Containment Expense Incurred	Containment Expense Unpaid	Commissions and Brokerage Expenses	Taxes, Licenses and Fees
1. Fire	whiten	Eaneu	Direct Business	Reserves	(deducting salvage)	Incurreu			Incuireu	Unpaiu	Expenses	Licenses and rees
2.1 Allied lines												
2.2 Multiple peril crop		•					•					
2.3 Federal flood												
2.3 Pederal libou												
4. Homeowners multiple peril												
5.1 Commercial multiple peril (non-liability portion)					(4, 202)	(4, 000)						
5.2 Commercial multiple peril (liability portion)					(1,363)	(1,363)						
6. Mortgage guaranty		-					-					
8. Ocean marine												
9. Inland marine		-	-									
10. Financial guaranty												
11. Medical professional liability												
12. Earthquake												
13. Group accident and health (b)												
14. Credit A & H (group and individual)												
15.1 Collectively renewable A & H (b)												
15.2 Non-cancelable A & H (b)												
15.3 Guaranteed renewable A & H (b)												
15.4 Non-renewable for stated reasons only (b)												
15.5 Other accident only												
15.6 Medicare Title XVIII exempt from state taxes or fees												
15.7 All other A & H (b)												
15.8 Federal Employees Health Benefits Plan premium (b)												
16. Workers' compensation												
17.1 Other liability-Occurrence							1,673,321		1,330,551			
17.2 Other Liability-Claims-Made												
17.3 Excess workers' compensation												
18. Products liability												
19.1 Private passenger auto no-fault (personal injury protection)												
19.2 Other private passenger auto liability												
19.3 Commercial auto no-fault (personal injury protection)												
19.4 Other commercial auto liability												
21.1 Private passenger auto physical damage												
21.2 Commercial auto physical damage												
22. Aircraft (all perils)												
23. Fidelity												
24. Surety												
26. Burglary and theft												
27. Boiler and machinery							1					
27. Boller and machinery							1					
30. Warranty												
34. Aggregate write-ins for other lines of business	∩	0	n	∩	n	∩	∩	n	n	∩	∩	
35. TOTAL (a)		0	0 ^	0	463.839	789.693	5.626.180	719.102	1.640.259	1.363.927	0 ∩	2.350
DETAILS OF WRITE-INS	0	0		0	400,009	109,095	5,020,100	113,102	1,040,209	1,303,927	0	2,300
3401. Miscellaneous Tax, Licenses and Fees												2.350
3401. Miscertaleous tax, Ercenses and rees		1					1	1				2,000
3402		1					1	1				
3498. Summary of remaining write-ins for Line 34 from overflow page	0	0		0	0	Λ	∩	0	0	0	<u>^</u>	0
3499. Totals (Lines 3401 through 3403 Plus 3498) (Line 34 above)		0	0 ^	0	0	0 ^		0	0 0	0		2,350
(a) Finance and service charges not included in Lines 1 to 35 \$	0	0	0	0	0	0	0	0	L 0	0	0	2,300



NAIC Group Code 04725	Gross Premiums, Membership Fees, L and Premiums on	NESS IN THE STAT Including Policy and .ess Return Premiums I Policies not Taken	3 Dividends Paid	4 Direct	5 Direct Losses	6	VURING THE YEAR	8 Direct Defense and Cost	9 Direct Defense and Cost	10 Direct Defense and Cost	Company Code : 11	12
Line of Business	1 Direct Premiums Written	2 Direct Premiums Earned	or Credited to Policyholders on Direct Business	Unearned Premium Reserves	Paid (deducting salvage)	Direct Losses	Direct Losses Unpaid	Containment Expense Paid	Containment Expense Incurred	Containment Expense Unpaid	Commissions and Brokerage Expenses	Taxes, Licenses and
Fire	Witten	Lanica	Direct Dusiness	110301703	(deddeting salvage)	meaned		1 414	incurred	Onpaid	Expenses	LICCHSCS and
Allied lines												
Multiple peril crop												
Federal flood												
Private crop												
Farmowners multiple peril												
Homeowners multiple peril					(4, 400)					•••••		
Commercial multiple peril (non-liability portion)						(974)						
Commercial multiple peril (liability portion)												
Mortgage guaranty												
Ocean marine												
Inland marine												
Financial guaranty												
Medical professional liability												
Earthquake												
Group accident and health (b).												
Credit A & H (group and individual)												
Collectively renewable A & H (b).												
Non-cancelable A & H (b)												
Guaranteed renewable A & H (b)							•					
Guaranteed renewable A & H (b)												
Non-renewable for stated reasons only (b)												
Other accident only												
Medicare Title XVIII exempt from state taxes or fees												
All other A & H (b)												
Federal Employees Health Benefits Plan premium (b)												
Workers' compensation						(26, 125)			(8,560)			
Other liability-Occurrence							1,861,874					
Other Liability-Claims-Made												
Excess workers' compensation												
Products liability						(417)						
Private passenger auto no-fault (personal injury protection)							,,,,,,,,,,,,,,,,,,,,,,,,,,,,,,,,,,,,,,,					
Other private passenger auto liability												
Commercial auto no-fault (personal injury protection)												
Other commercial auto liability												
Private passenger auto physical damage							1					
Commercial auto physical damage		•					+					•
Aircraft (all perils)							· [
Fidelity												
Surety												
Burglary and theft												
Boiler and machinery												
Credit												
Warranty												
Aggregate write-ins for other lines of business			0	0	0	0	0	0	0	0	0	
TOTAL (a)	n	n	n n	0	40.753	(2.896)	2.148.158	99.076	85,868	70.768	n	
S OF WRITE-INS		1	l · · · ·	0	10,700	(2,000)	2,110,100	00,010	00,000	10,100	0	1
Miscellaneous Tax, Licenses and Fees												1
							·					
		•										-
Common of remaining on the ine feating 24 from a set	^		·	· · · · · · · · · · · · · · · · · · ·	· · · · · · · · · · · · · · · · · · ·	^	· · · · · · · · · · · · · · · · · · ·	^	^	·····	^	• • • • • • • • • • • • • • • • • • • •
Summary of remaining write-ins for Line 34 from overflow page		ļ0	ŀ0		<u>0</u>	0	0	0	0	Ö	Ö	
Totals (Lines 3401 through 3403 Plus 3498) (Line 34 above)	0	I 0	I ()		I ()	0	I ()	I ()	0	0		1



NAIC Group Code 04725	Gross Premiums, Membership Fees, L	ESS IN THE STAT Including Policy and ess Return Premiums Policies not Taken 2	3 Dividends Paid or Credited to	4 Direct	5 Direct Losses	6	OURING THE YEAR	8 Direct Defense and Cost Containment	9 Direct Defense and Cost Containment	10 Direct Defense and Cost Containment	Company Code 2	12
Line of Business	Direct Premiums Written	Direct Premiums Earned	Policyholders on Direct Business	Unearned Premium Reserves	Paid (deducting salvage)	Direct Losses Incurred	Direct Losses Unpaid	Expense Paid	Expense	Expense Unpaid	and Brokerage Expenses	Taxes, Licenses and F
Fire	Witten	Lanica	Direct Dusiness	Reserves	(deddeting salvage)	meaned		1 414	incurred	Unpaid	Expenses	LICCHSCS and
Allied lines												
Multiple peril crop												
Federal flood												
Private crop												
Private flood												
Farmowners multiple peril												
Homeowners multiple peril	•••									•••••		
Commercial multiple peril (non-liability portion)												
Commercial multiple peril (liability portion)												
Mortgage guaranty												
Ocean marine												
Inland marine												
Financial guaranty												
Medical professional liability												
Earthquake												
Group accident and health (b)												
Credit A & H (group and individual)												
Collectively renewable A & H (b)												
Non-cancelable A & H (b).												
Guaranteed renewable A & H (b)												
Non-renewable for stated reasons only (b)												
Other accident only Medicare Title XVIII exempt from state taxes or fees												
All other A & H (b).												
Federal Employees Health Benefits Plan premium (b)												
Workers' compensation												
Other liability-Occurrence						(213,836)	\					
Other Liability-Claims-Made							/					
Excess workers' compensation.												
Products liability												
Private passenger auto no-fault (personal injury protection)												
Other private passenger auto liability												
Commercial auto no-fault (personal injury protection)												
Other commercial auto liability												
Private passenger auto physical damage												
Commercial auto physical damage												
Aircraft (all perils)												
Fidelity												
Surety												
Burglary and theft												
Boiler and machinery												
Credit												
Warranty												
Aggregate write-ins for other lines of business		0	0	0	0	0	0	0	0	0	0	
TOTAL (a)	0	0	0	0	0	(213,836)) 0	0	0	0	0	
S OF WRITE-INS		1		1		(, , , , , , , , , , , , , , , , , , ,		1				1
Miscellaneous Tax, Licenses and Fees			<u> </u>									
······································												
		[[[
Summary of remaining write-ins for Line 34 from overflow page	0	0	n	n	0	n	0	0	0	n	n	
Totals (Lines 3401 through 3403 Plus 3498) (Line 34 above)							1				0	



NAIC Group Code 04725	Gross Premiums, Membership Fees, L	ESS IN THE STAT Including Policy and less Return Premiums Policies not Taken	3 Dividends Paid	4 Direct	5 Direct Losses	D	URING THE YEAR	8 Direct Defense and Cost	9 Direct Defense and Cost	10 Direct Defense and Cost	Company Code 2	12
Line of Business	1 Direct Premiums Written	2 Direct Premiums Earned	or Credited to Policyholders on Direct Business	Unearned Premium Reserves	Paid (deducting salvage)	Direct Losses Incurred	Direct Losses Unpaid	Containment Expense	Containment Expense Incurred	Containment Expense Unpaid	Commissions and Brokerage Expenses	Taxes, Licenses and I
Fire	Whiteh	Lanica	Direct Dusiness	Reserves	(deddeting salvage)	incurred		1 010	incurred	Onpaid	Expenses	LICCH3C3 and I
Allied lines												
Multiple peril crop												
Federal flood												
Private crop	••••											
Private clop												
Homeowners multiple peril												•••••
Commercial multiple peril (non-liability portion)												
Commercial multiple peril (liability portion)						(644,647)						
Mortgage guaranty												
Ocean marine												
Inland marine												
Financial guaranty												
Medical professional liability												
Earthquake												
Group accident and health (b).												
Credit A & H (group and individual)												
Collectively renewable A & H (b).												
Non-cancelable A & H (b).												
Guaranteed renewable A & H (b).												
Non-renewable for stated reasons only (b) Other accident only	••••											
	•••											•••••
All other A & H (b) Federal Employees Health Benefits Plan premium (b)				-								
Workers' compensation							2,223,800					
Other liability-Occurrence						(355,306)						
Other Liability-Claims-Made												
Excess workers' compensation												
Products liability						(10,903)				(95, 155)		
Private passenger auto no-fault (personal injury protection)												
Other private passenger auto liability												
Commercial auto no-fault (personal injury protection)												
Other commercial auto liability												
Private passenger auto physical damage		1	[(288)	(334)	[
Commercial auto physical damage					200)	(00+)						
Aircraft (all perils)												
Fidelity												
Surety		1		•								
Burglary and theft												
Boiler and machinery												
Credit												
Warranty												
Aggregate write-ins for other lines of business			l	0	0	0	0	0		0	0	
TOTAL (a)	0	0	0	0	1,243,940	(881,223)	16,435,598	1,602,235	1,374,158	562,393	0	
LS OF WRITE-INS												
1. Miscellaneous Tax, Licenses and Fees				.								
		.										
8. Summary of remaining write-ins for Line 34 from overflow page		0	0	0	0	0	0	0	0	0	0	
. Totals (Lines 3401 through 3403 Plus 3498) (Line 34 above)	0	0	0	0	0	0	0	0	0	0	0	1



Line of Business Fire Allied lines	Direct Premiums Written		Dividends Paid or Credited to	Direct	Direct Losses			Direct Defense and Cost Containment	Direct Defense and Cost Containment	Direct Defense and Cost Containment	Commissions	
Fire		2 Direct Premiums Earned	Policyholders on Direct Business	Unearned Premium Reserves	Paid (deducting salvage)	Direct Losses Incurred	Direct Losses Unpaid	Expense Paid	Expense	Expense Unpaid	and Brokerage Expenses	Taxes, Licenses and
Allied lines					(
Multiple peril crop												
Federal flood												
Private crop												
Private flood												
							-					
Farmowners multiple peril												
Homeowners multiple peril												
Commercial multiple peril (non-liability portion)												
Commercial multiple peril (liability portion)												
Mortgage guaranty												
Ocean marine												
Inland marine												
Financial guaranty												
Medical professional liability							1					
Earthquake												
Group accident and health (b).												
Credit A & H (group and individual)												
Credit A & H (group and individual)							•					•••••
Collectively renewable A & H (b)				-								
Non-cancelable A & H (b)												
Guaranteed renewable A & H (b)												
Non-renewable for stated reasons only (b)												
Other accident only												
Medicare Title XVIII exempt from state taxes or fees												
All other A & H (b).							1					
Federal Employees Health Benefits Plan premium (b).												
Workers' compensation												
Other liability-Occurrence						.(7.639	64.773	.5,106				
Other Liability-Claims-Made												
Other Liability-Claims-Made				-								
Excess workers' compensation.												
Products liability												
Private passenger auto no-fault (personal injury protection)												
Other private passenger auto liability												
Commercial auto no-fault (personal injury protection)												
Other commercial auto liability			L						l			
Private passenger auto physical damage	[[
Commercial auto physical damage												
Aircraft (all perils)												
Fidelity												
Surety							•					
Burglary and theft												
Boiler and machinery							.					
Credit							.					
Warranty												
Aggregate write-ins for other lines of business	0	.0	0	0	0	.0	0	0	0	0	0	
TOTAL (a)	0	0	0	0	531	(7,639	64,773	5,106	4,950	10,127	0	
OF WRITE-INS	Ť	Ť	İ	Ť		(.,000	1	0,100	.,		0	1
Miscellaneous Tax, Licenses and Fees												
	1						1					
	t			-			· [
Common of completing with ing for Line 24 from an	^	· ·····	·····		·····	0	·	·····	0	·····	^	
Summary of remaining write-ins for Line 34 from overflow page Totals (Lines 3401 through 3403 Plus 3498) (Line 34 above)	0	0	ŀ0	0	<u>0</u> 0	Ô	l0	Ö	·0	Ö	0	



	NAIC Group Code 04725		SS IN THE STATE	OF Connecticut	4	5		DURING THE YEAR	2016 8	9	10 NAIC	Company Code	24295
		Membership Fees, L	ess Return Premiums Policies not Taken 2	Dividends Paid or Credited to	Direct	Direct Losses	0		Direct Defense and Cost Containment	Direct Defense and Cost Containment	Direct Defense and Cost Containment	Commissions	12
	Line of Business	Direct Premiums Written	Direct Premiums Earned	Policyholders on Direct Business	Unearned Premium Reserves	Paid (deducting salvage)	Direct Losses Incurred	Direct Losses Unpaid	Expense	Expense	Expense Unpaid	and Brokerage Expenses	Taxes, Licenses and Fee
1. F	ire	Windon	Edition	Direct Dubiness	10001700	(deddolling balvage)	induired			Intodified	Onpaid	Experioed	Elocitoco ana rec
	llied lines												
	Iultiple peril crop												
	ederal flood				-								
	rivate crop												
	•												
	armowners multiple peril								-				
	lomeowners multiple peril												
	commercial multiple peril (non-liability portion)												
	commercial multiple peril (liability portion)												
6. N	lortgage guaranty												
	ocean marine												
	nland marine												
	inancial guaranty												
11. N	ledical professional liability												
12. E	arthquake												
13. G	roup accident and health (b)												
	redit A & H (group and individual)												
	collectively renewable A & H (b).												
	lon-cancelable A & H (b)												
	Suaranteed renewable A & H (b).												
	lon-renewable for stated reasons only (b).												
	other accident only								-				
15.5 C	ledicare Title XVIII exempt from state taxes or fees				-								
15.7 A	Il other A & H (b) ederal Employees Health Benefits Plan premium (b)												
15.8 F	ederal Employees Health Benefits Plan premium (b)												
	Vorkers' compensation					141							
17.1 C	ther liability-Occurrence.						(76,921)					
17.2 C	ther Liability-Claims-Made												
	xcess workers' compensation												
	roducts liability												
	rivate passenger auto no-fault (personal injury protection)												
19.2 C	Other private passenger auto liability												
19.3 C	commercial auto no-fault (personal injury protection)												
19.4 C	ther commercial auto liability												
21.1 P	rivate passenger auto physical damage												
21.2 C	commercial auto physical damage												
22. A	ircraft (all perils)												
23. F	idelity												
	urety	1	[[-					[
	urglary and theft			[[
	oiler and machinery												
	credit												
	varrantv												
	gregate write-ins for other lines of business	0	0	0	<u>^</u>	0		n	0	n	Δ.	<u>^</u>	
	OTAL (a)		U	0	0			1,822,633	132,172	147.319			
	WRITE-INS	0	0	0	0	141	J4, Z3 I	1,022,033	132,172	141,319	07,130	0	10,9
	iscellaneous Tax, Licenses and Fees												18.9
		+			-								
									-				·
403		·	· ·····									·	· [
498. S	ummary of remaining write-ins for Line 34 from overflow page	0		ŀ0	0	0	0	0	0	0	0	0	
199. T	otals (Lines 3401 through 3403 Plus 3498) (Line 34 above) nce and service charges not included in Lines 1 to 35 \$	0	0	0	0	0	0	0	1 0	0	I ()	I ()	18.9



NAIC Group Code 04725	Gross Premiums, Membership Fees, L	ESS IN THE STATI Including Policy and ess Return Premiums	3	4	5	6	URING THE YEAR	8 Direct Defense and	9 Direct Defense and	10 Direct Defense and	Company Code	12
	and Premiums on 1 Direct Premiums	Policies not Taken 2 Direct Premiums	Dividends Paid or Credited to Policyholders on	Direct Unearned Premium	Direct Losses Paid	Direct Losses		Cost Containment Expense	Cost Containment Expense	Cost Containment Expense	Commissions and Brokerage	Taxes,
Line of Business	Written	Earned	Direct Business	Reserves	(deducting salvage)	Incurred	Direct Losses Unpaid	Paid	Incurred	Unpaid	Expenses	Licenses and
Fire												
Allied lines												
Multiple peril crop												
Federal flood												
Private crop												
Private flood												
Farmowners multiple peril												
Homeowners multiple peril												
Commercial multiple peril (non-liability portion)												
Commercial multiple peril (liability portion)												
Mortgage guaranty												
Ocean marine												
												-
Financial guaranty												
Medical professional liability												
Earthquake												
Group accident and health (b)												
Credit A & H (group and individual)												
Collectively renewable A & H (b).												
Non-cancelable A & H (b)												
Guaranteed renewable A & H (b)												
Non-renewable for stated reasons only (b)												
Other accident only												
Medicare Title XVIII exempt from state taxes or fees												
All other A & H (b)												
Federal Employees Health Benefits Plan premium (b)												
Workers' compensation												
Other liability-Occurrence												
Other Liability-Claims-Made												
Excess workers' compensation.												
Products liability												
Private passenger auto no-fault (personal injury protection)												
Private passenger auto no-rault (personal injury protection)												
Other private passenger auto liability												
Commercial auto no-fault (personal injury protection)												
Other commercial auto liability												
Private passenger auto physical damage												
Commercial auto physical damage												
Aircraft (all perils)												
Fidelity												
Surety												
Burglary and theft												
Boiler and machinery												
Credit												
Warranty												
Aggregate write-ins for other lines of business		0	0	0	0	0	0	0	0	0	0	
TOTAL (a)	0	0	0	0	0	0	0	0	0	0	0	
OF WRITE-INS	1			1								1
Miscellaneous Tax, Licenses and Fees												
			L									
	T	[[- I
Summary of remaining write-ins for Line 34 from overflow page	0	0	0	n	0	0	0	n	0	0	n	
Totals (Lines 3401 through 3403 Plus 3498) (Line 34 above)						0		0	······		0	



	NAIC Group Code 04725	Gross Premiums, Membership Fees, L	N THE STATE OF Including Policy and ess Return Premiums Policies not Taken	3 Dividends Paid	4 Direct	5 Direct Losses	6	DURING THE YEAR	8 Direct Defense and Cost	9 Direct Defense and Cost	10 Direct Defense and Cost	Company Code 2 11	12
	Line of Business	1 Direct Premiums Written	2 Direct Premiums	or Credited to Policyholders on Direct Business	Unearned Premium	Paid	Direct Losses	Direct Lorenzi Una cid	Containment Expense Paid	Containment Expense	Containment Expense	Commissions and Brokerage	Taxes,
4 Fine	Line of Business	vvritten	Earned	Direct Business	Reserves	(deducting salvage)	Incurred	Direct Losses Unpaid	Paid	Incurred	Unpaid	Expenses	Licenses and Fe
1. Fire													
2.1 Allied													•••••
	ble peril crop												
	ral flood												
	te crop												
	te flood												
	owners multiple peril												
	eowners multiple peril												
5.1 Comm	nercial multiple peril (non-liability portion)												
5.2 Comm	nercial multiple peril (liability portion)												
6. Mortga	age guaranty												
B. Ocear	n marine												
	d marine	T											
	icial guaranty												
	cal professional liability												
	guake												
	p accident and health (b)												•••••
4. Credit													
	t A & H (group and individual)												••••••
	ctively renewable A & H (b)												
	cancelable A & H (b)												
5.3 Guara	anteed renewable A & H (b)												
	enewable for stated reasons only (b)												
	accident only												
5.6 Medic	care Title XVIII exempt from state taxes or fees												
5.7 All oth	ner A & H (b)												
5.8 Federa	ral Employees Health Benefits Plan premium (b)												
	ers' compensation												
	liability-Occurrence.												
	Liability-Claims-Made.												
	ss workers' compensation.												
	icts liability												
9.1 Private	te passenger auto no-fault (personal injury protection)												
1 Private	te passenger auto no-rauit (personar injury protection)												
9.2 Other	private passenger auto liability												
9.3 Comm	nercial auto no-fault (personal injury protection)												••••••
	commercial auto liability												
	te passenger auto physical damage												
	nercial auto physical damage												
Aircrat	aft (all perils)												
3. Fidelit													
 Surety 													
6. Burgla	ary and theft												
	and machinery												
 Credit 													
). Warra													
	eqate write-ins for other lines of business	0	0	Λ	n	0	n	n	n	0	n	0	
5. TOTA			0	0 N	0 N	∩0	00 ۱	n	Λ	0	0 N	0 N	1
TAILS OF WRIT				0	0	0	0		0	0	0	0	
	Ilaneous Tax. Licenses and Fees												1
01. MISCEI	TTAILOUIS TAX, LIUCIISES ANU LEES				-								'
					-								•••••
03									·				
.98. Summ	nary of remaining write-ins for Line 34 from overflow page	0	0	l0	0	0	0	ļ0	0	0	0	0	
.99. Totals	s (Lines 3401 through 3403 Plus 3498) (Line 34 above) and service charges not included in Lines 1 to 35 \$	0	0	0	0	0	0	0	0	I 0	0	0	1



	NAIC Group Code 04725		NESS IN THE STA	TE OF Florida		ND LOSSES (Statu		URING THE YEAR				Company Code	
		Membership Fees, L	Including Policy and ess Return Premiums Policies not Taken 2	3 Dividends Paid or Credited to	4 Direct	5 Direct Losses	6	7	8 Direct Defense and Cost Containment	9 Direct Defense and Cost Containment	10 Direct Defense and Cost Containment	11 Commissions	12
	Line of Business	Direct Premiums Written	Direct Premiums Earned	Policyholders on Direct Business	Unearned Premium Reserves	Paid (deducting salvage)	Direct Losses Incurred	Direct Losses Unpaid	Expense Paid	Expense	Expense	and Brokerage Expenses	Taxes, Licenses and Fees
1.	Fire	Windon	Edition	Direct Dubiness	110001100		induired			Induired	Onpaid	Experioed	Elections and reco
2.1	Allied lines												
2.2	Multiple peril crop												
2.3	Federal flood												
2.4	Private crop												
2.5	Private flood												
3.	Farmowners multiple peril												
4.	Homeowners multiple peril												
5.1	Commercial multiple peril (non-liability portion)												
5.2	Commercial multiple peril (liability portion)												
6.	Mortgage guaranty												
8.	Ocean marine			[
9.	Inland marine												
10.	Financial guaranty												
11.	Medical professional liability												
12.	Earthquake												
13.	Group accident and health (b).												
14.	Credit A & H (group and individual)												
15.1	Collectively renewable A & H (b).												
15.2	Non-cancelable A & H (b).												
15.3	Guaranteed renewable A & H (b).												
15.4	Non-renewable for stated reasons only (b).												
15.5	Other accident only												
15.6	Medicare Title XVIII exempt from state taxes or fees.												
15.7	All other A & H (b).												
15.8	Federal Employees Health Benefits Plan premium (b)												
16.	Workers' compensation												
17.1	Other liability-Occurrence					297.258	(114.990	290.688	4.985	(94,724)			
17.2	Other Liability-Claims-Made					201,200		,					
17.3	Excess workers' compensation.												
18.	Products liability												
19.1	Private passenger auto no-fault (personal injury protection)												
19.2	Other private passenger auto liability												
19.3	Commercial auto no-fault (personal injury protection)												
19.4	Other commercial auto liability	•											
21.1	Private passenger auto physical damage												
21.2	Commercial auto physical damage												
22.	Aircraft (all perils)												
23.	Fidelity	-		[
24.	Surety			[
26.	Burglary and theft			[
27.	Boiler and machinery			[
28.	Credit			[
30.	Warranty	.		[
34.	Aggregate write-ins for other lines of business	0	0	0	0	0	0	0	0	0	0	0	
35.	TOTAL (a)	0	0	0	0	297.258	(114.990	290.688	4.985	(94,724)	0	0	2,150
	OF WRITE-INS	†	Ť Ť	İ		20. ,200	(,000	/	1,000	1 (01,121)			,
	Miscellaneous Tax, Licenses and Fees												
3402.													, 100
3403.		1											
	Summary of remaining write-ins for Line 34 from overflow page	0	0	0	0	0	0	0	0	0	0	0	0
3499	Totals (Lines 3401 through 3403 Plus 3498) (Line 34 above)	0	0	0	0	0	0	0	0	0	0	0	2.150
	inance and service charges not included in Lines 1 to 35 \$	· ·	, v		-	· · · · · ·		- · · · ·	· · · ·	· · · · ·		, , , , , , , , , , , , , , , , , , ,	

(a) Finance and service charges not included in Lines 1 to 35 \$

(b) For health business on indicated lines report: Number of persons insured under PPO managed care products



NAIC Group Code 04725		NESS IN THE STAT		4					9	10 NAIC	Company Code	-
	Membership Fees, L	ess Return Premiums Policies not Taken	3 Dividends Paid or Credited to	4 Direct	5 Direct Losses	6	7	8 Direct Defense and Cost Containment	9 Direct Defense and Cost Containment	Direct Defense and Cost Containment	Commissions	12
Line of Business	Direct Premiums Written	Direct Premiums Earned	Policyholders on Direct Business	Unearned Premium Reserves	Paid (deducting salvage)	Direct Losses	Direct Losses Unpaid	Expense	Expense	Expense Unpaid	and Brokerage Expenses	Taxes, Licenses and
Fire	Willen	Lameu	Direct Dusiness	TCSCIVES	(deducting salvage)	Incurreu		Faiu	Incuirea	Olipaiu	LAPENSES	LICENSES and
1 Allied lines												
2 Multiple peril crop												
3 Federal flood												
4 Private crop												
5 Private flood												
Farmowners multiple peril												
Homeowners multiple peril												
1 Commercial multiple peril (non-liability portion)												
2 Commercial multiple peril (liability portion)												
Mortgage guaranty												
Ocean marine												
Inland marine												
Financial guaranty												
Medical professional liability												
Earthquake												
Group accident and health (b)												
Credit A & H (group and individual)												
1 Collectively renewable A & H (b)												
2 Non-cancelable A & H (b).												
3 Guaranteed renewable A & H (b)												
4 Non-renewable for stated reasons only (b)												
5 Other accident only												
6 Medicare Title XVIII exempt from state taxes or fees												
7 All other A & H (b)												
8 Federal Employees Health Benefits Plan premium (b)												
Workers' compensation					(3,050)							
1 Other liability-Occurrence					(, ,	38.972	38.972		Í Í	,		
2 Other Liability-Claims-Made						, .						
3 Excess workers' compensation												
Products liability												
Private passenger auto no-fault (personal injury protection)	· · · · · · · · · · · · · · · · · · ·											
2 Other private passenger auto liability												
Commercial auto no-fault (personal injury protection)												
4 Other commercial auto liability					(007)	/007	\ \					
1 Private passenger auto physical damage)					
2 Commercial auto physical damage												
Aircraft (all perils)												
Fidelity												
Surety												
Burglary and theft												
Boiler and machinery												
Credit												
Warranty												
Aggregate write-ins for other lines of business	0	0	n	0	0	ſ	n	0	n	n	n	-
TOTAL (a)	0	0	n	0 ∩	(3.917)	43.381	171.627	16	37.918	40.218	υ Λ	
NILS OF WRITE-INS	0	0	0	0	(3,317)	40,001	1/1,02/	10	51,310	40,∠10	0	
1. Miscellaneous Tax, Licenses and Fees												
		·[·····			·[•
		•••••••••••••••••••••••••••••••••••••••			· [• • • • • • • • • • • • • • • • • • • •
3					·							.
8. Summary of remaining write-ins for Line 34 from overflow pag		0	l0	0	0		0	0	ļ0	0	l0	
9. Totals (Lines 3401 through 3403 Plus 3498) (Line 34 above)	0	0	۰ (۱	0	0	(<u>۸</u>		•	<u>۱</u>	۱ <u>۱</u>	1



NAIC Group Code 04725		INESS IN THE STA Including Policy and		4	5	6	URING THE YEAR	8	9	10	Company Code 2	12
	Membership Fees, L	ess Return Premiums Policies not Taken 2	Dividends Paid or Credited to	Direct	Direct Losses	0		Direct Defense and Cost Containment	Direct Defense and Cost Containment	Direct Defense and Cost Containment	Commissions	12
Line of Business	Direct Premiums Written	Direct Premiums Earned	Policyholders on Direct Business	Unearned Premium Reserves	Paid (deducting salvage)	Direct Losses Incurred	Direct Losses Unpaid	Expense	Expense	Expense	and Brokerage Expenses	Taxes, Licenses and Fee
. Fire	Willen	Eameu	Direct Busiliess	Reserves		incurreu			Incurreu	Ulipaiu	Expenses	LICENSES and Fe
2.2 Multiple peril crop												
2.3 Federal flood												
P.4 Private crop												
2.5 Private flood												
8. Farmowners multiple peril												
. Homeowners multiple peril												
5.1 Commercial multiple peril (non-liability portion)												
2.2 Commercial multiple peril (liability portion)												
6. Mortgage guaranty												
8. Ocean marine												
). Inland marine												
). Financial quaranty												
. Medical professional liability					[
2. Earthquake												
B. Group accident and health (b).												
Credit A & H (group and individual)												
5.1 Collectively renewable A & H (b)												
2 Non-cancelable A & H (b).												
.3 Guaranteed renewable A & H (b)												
.4 Non-renewable for stated reasons only (b)												
5.5 Other accident only												
6.6 Medicare Title XVIII exempt from state taxes or fees												
5.7 All other A & H (b)												
5.8 Federal Employees Health Benefits Plan premium (b)												
Workers' compensation												
.1 Other liability-Occurrence												
7.2 Other Liability-Claims-Made												
.3 Excess workers' compensation												
 Products liability 												
0.1 Private passenger auto no-fault (personal injury protection)												
.2 Other private passenger auto liability												
.3 Commercial auto no-fault (personal injury protection)												
.4 Other commercial auto liability												
.1 Private passenger auto physical damage												••••••
.2 Commercial auto physical damage												
. Aircraft (all perils)												
. Fidelity												
Surety												
. Burglary and theft												
. Boiler and machinery												
Credit												
. Warranty												
. Aggregate write-ins for other lines of business		0	0	0	0	0	0	0	.0	0	0	
. TOTAL (a)	0	0	0	0	0	0	0	0	0	0	0	3.
AILS OF WRITE-INS	Ť			, i i i i i i i i i i i i i i i i i i i	ľ	Ű	Ť Š	ľ	Ŭ	, , , , , , , , , , , , , , , , , , ,		
01. Miscellaneous Tax, Licenses and Fees												3
02.	1				[
.03.					[
 Summary of remaining write-ins for Line 34 from overflow page 	n	n	0	n	n	0	0	0	0	0	<u> </u>	
99. Totals (Lines 3401 through 3403 Plus 3498) (Line 34 above)		0	0 ^	0 ^	0 ^	0	0	0	0	0 ^	0 ^	
 Finance and service charges not included in Lines 1 to 35 \$ 	0	0	0	0	0	0	0	0	0	0	0	



	NAIC Group Code 04725	BUSI	NESS IN THE STA			ND LOSSES (Statu		URING THE YEAR	2016		NAIC	Company Code	24295
		Membership Fees, L	ncluding Policy and ess Return Premiums Policies not Taken 2	3 Dividends Paid or Credited to	4 Direct	5 Direct Losses	6	7	8 Direct Defense and Cost Containment	9 Direct Defense and Cost Containment	10 Direct Defense and Cost Containment	11 Commissions	12
	Line of Business	Direct Premiums Written	Direct Premiums Earned	Policyholders on Direct Business	Unearned Premium Reserves	Paid (deducting salvage)	Direct Losses Incurred	Direct Losses Unpaid	Expense	Expense	Expense	and Brokerage Expenses	Taxes, Licenses and Fees
1	Fire	Wilden	Lantea	Direct Dubiness	110001100	(deddolling burvage)	mouned			Induired	Onpaid	Expenses	
2.1	Allied lines												
	Multiple peril crop												
	Federal flood												
2.4	Private crop												
2.5	Private flood												
3.	Farmowners multiple peril												
4.	Homeowners multiple peril												
5.1	Commercial multiple peril (non-liability portion)												
5.2	Commercial multiple peril (liability portion)												
6.	Mortgage guaranty												
8.	Ocean marine												
9.	Inland marine												
10.	Financial guaranty												
11.	Medical professional liability												
12.	Earthquake												
13.	Group accident and health (b)												
14.	Credit A & H (group and individual)												
	Collectively renewable A & H (b)												
	Non-cancelable A & H (b)												
	Guaranteed renewable A & H (b)												
	Non-renewable for stated reasons only (b)												
15.5	Other accident only												
	Medicare Title XVIII exempt from state taxes or fees												
15.7	All other A & H (b)												
15.8	Federal Employees Health Benefits Plan premium (b)						04.070	004.005		40.700	40 507		
	Workers' compensation								202.922				
	Other liability-Occurrence Other Liability-Claims-Made									132,433			
	Excess workers' compensation												
17.5	Products liability				-								
	Private passenger auto no-fault (personal injury protection)				-								
19.1	Other private passenger auto liability				-								
19.2	Commercial auto no-fault (personal injury protection)												
19.4	Other commercial auto liability												
	Private passenger auto physical damage				-								
	Commercial auto physical damage												
22.	Aircraft (all perils)												
23.	Fidelity												
24.	Surety												
	Burglary and theft												
	Boiler and machinery												
	Credit												
30.	Warranty												
34.	Aggregate write-ins for other lines of business	0	0	0	0	0	0	0	0	0	0	0	(384
	TOTAL (a)	0	0	0	0	33,878	471,882	1,808,418	202,922	146,232	189,592	0	(384
	DF WRITE-INS												
	Miscellaneous Tax, Licenses and Fees												
3402.													
3403.		·			·					·			
	Summary of remaining write-ins for Line 34 from overflow page	0	0	ļ0	0	0	0	0	0	ļ0	ļ0	lō	C
499.	Totals (Lines 3401 through 3403 Plus 3498) (Line 34 above) nance and service charges not included in Lines 1 to 35 \$	0	0	0	0	0	0	0	0	0	0	0	(384



NAIC Group Code 04725	Gross Premiums, Membership Fees, L	NESS IN THE STAT Including Policy and _ess Return Premiums	3	4	5	6	URING THE YEAR	8 Direct Defense and	9 Direct Defense and	10 Direct Defense and	Company Code	12
	1 Direct Premiums	Policies not Taken 2 Direct Premiums	Dividends Paid or Credited to Policyholders on	Direct Unearned Premium	Direct Losses Paid	Direct Losses		Cost Containment Expense	Cost Containment Expense	Cost Containment Expense	Commissions and Brokerage	Taxes,
Line of Business	Written	Earned	Direct Business	Reserves	(deducting salvage)	Incurred	Direct Losses Unpaid	l Paid	Incurred	Unpaid	Expenses	Licenses and Fe
. Fire												••••••
.1 Allied lines												
.2 Multiple peril crop												
.3 Federal flood												
.4 Private crop												
.5 Private flood												
. Farmowners multiple peril												
. Homeowners multiple peril												
.1 Commercial multiple peril (non-liability portion)												
.2 Commercial multiple peril (liability portion)						(9,439)			(355,310)			
. Mortgage guaranty												
. Ocean marine												
. Inland marine												
. Financial guaranty												
. Medical professional liability												
. Earthquake												
Group accident and health (b)												
Credit A & H (group and individual)												
.1 Collectively renewable A & H (b)												
2 Non-cancelable A & H (b)												
3 Guaranteed renewable A & H (b)												
.4 Non-renewable for stated reasons only (b).												
.5 Other accident only							•					
										•••••		••••••
Workers' compensation												
.1 Other liability-Occurrence												
.2 Other Liability-Claims-Made												
3 Excess workers' compensation.												
. Products liability												
.1 Private passenger auto no-fault (personal injury protection)												
.2 Other private passenger auto liability												
.3 Commercial auto no-fault (personal injury protection)												
.4 Other commercial auto liability												
.1 Private passenger auto physical damage												
.2 Commercial auto physical damage												
Aircraft (all perils)												
Fidelity												
. Surety												
Burglary and theft												
Boiler and machinery							1	[[
Credit							T					
Warranty			[1					
Aggregate write-ins for other lines of business	0	0	0	0	0	0	0	0	0	0	n	
TOTAL (a)	0	0	0	0	8.384	(9,439)	753.931	898	(355,310)	32,592	0	1
AILS OF WRITE-INS		0	0	0	0,004	(0,400)	100,001	030	(000,010)	02,002	0	<u> </u>
01. Miscellaneous Tax, Licenses and Fees												1
)2.							1					1
03.							-					
 Summary of remaining write-ins for Line 34 from overflow page 	0	0	^	^	0	Λ	^	0	n		<u>^</u>	
 Summary of remaining white-ins for Line 34 from overnow page Totals (Lines 3401 through 3403 Plus 3498) (Line 34 above) 			0 ^	0	0	0		0	0 ^	0	0	
Finance and service charges not included in Lines 1 to 35 \$	0	0	L 0	0	0	0	0	- U	0	0	0	



	NAIC Group Code 04725		INESS IN THE STA ncluding Policy and	TE OF Iowa	4	5	6 6	URING THE YEAR	2016	9	10 NAIC	Company Code 2	24295
		Membership Fees, L	Policies not Taken	ہ Dividends Paid or Credited to	4 Direct	Direct Losses	0		o Direct Defense and Cost Containment	Direct Defense and Cost Containment	Direct Defense and Cost Containment	Commissions	12
	Line of Business	Direct Premiums Written	Direct Premiums Earned	Policyholders on Direct Business	Unearned Premium Reserves	Paid (deducting salvage)	Direct Losses Incurred	Direct Losses Unpaid	Expense Paid	Expense	Expense	and Brokerage Expenses	Taxes, Licenses and Fe
1. Fire		willen	Eallieu	Direct Busiliess	Reserves		Incuireu		Faiu	incuireu	Ulipaiu	Expenses	LICENSES and Fe
													•••••
	Itiple peril crop												
	deral flood												•••••
	vate crop												
	vate flood												•••••
	rmowners multiple peril												
	meowners multiple peril												
5.1 Cor	mmercial multiple peril (non-liability portion)												
5.2 Cor	mmercial multiple peril (liability portion)												
Mo	rtgage guaranty												
8. Oce	ean marine												
9. Inla	and marine												
10. Fina	ancial guaranty												
11. Me	dical professional liability												
12. Ear	rthquake												
	oup accident and health (b)												
	edit A & H (group and individual)												
	llectively renewable A & H (b).												
	n-cancelable A & H (b)												
5.2 Noi 5.3 Gua	aranteed renewable A & H (b)												
5.3 Gua 5.4 Nor	n-renewable for stated reasons only (b).												
F F 041-													•••••
5.5 Oth	ner accident only dicare Title XVIII exempt from state taxes or fees												
15.6 Me	dicare Litle XVIII exempt from state taxes or fees												•••••
5.7 All	other A & H (b)												•••••
	deral Employees Health Benefits Plan premium (b)												
6. Wo	orkers' compensation												
17.1 Oth	ner liability-Occurrence												
	ner Liability-Claims-Made												
	cess workers' compensation												
8. Pro	oducts liability												
9.1 Priv	vate passenger auto no-fault (personal injury protection)												
9.2 Oth	ner private passenger auto liability												
9.3 Cor	mmercial auto no-fault (personal injury protection)												
9.4 Oth	ner commercial auto liability												
1.1 Priv	vate passenger auto physical damage												
1.2 Cor	mmercial auto physical damage					[[
2. Airo	craft (all perils)												
3. Fide	elity							1					
	rety												
	rqlary and theft							1					
	iler and machinery							1					
								·					
	edit							· [
	arranty	···		^		·····	~	·	· · · · · · · · · · · · · · · · · · ·			~	
	gregate write-ins for other lines of business		Ö	0	Ô	0	0	l0	0	0	0	0	
5. TO	TAL (a)	0	0	0	0	0	0	0	0	0	0	0	2
TAILS OF W	VRITE-INS												
	cellaneous Tax, Licenses and Fees												
402													
403								.					
498. Sur	mmary of remaining write-ins for Line 34 from overflow page		0	0	0	0	0	0	0	0	0	0	
100 Tot	tals (Lines 3401 through 3403 Plus 3498) (Line 34 above)	0	0	0	0	L 0	0	0	0	0	0	0	2



NAIC Group Code 04725	Gross Premiums, I	NESS IN THE STAT ncluding Policy and ess Return Premiums Policies not Taken	3 Dividends Paid	4 Direct	5 Direct Losses	6	7	8 Direct Defense and Cost	9 Direct Defense and Cost	10 Direct Defense and Cost	Company Code 2 11	12
Line of Business	1 Direct Premiums Written	2 Direct Premiums Earned	or Credited to Policyholders on Direct Business	Unearned Premium Reserves	Paid (deducting salvage)	Direct Losses	Direct Losses Unpaid	Containment Expense Paid	Containment Expense Incurred	Containment Expense Unpaid	Commissions and Brokerage Expenses	Taxes, Licenses and F
. Fire	William	Lamca	Direct Dusiness	TRESETVES	(deddeting salvage)	Incurred		1 010	Incurred	Oripaid	Expenses	LICCHSCS and I
1 Allied lines												
.2 Multiple peril crop							•					•••••
3 Federal flood												••••••
4 Private crop												
5 Private flood												
Farmowners multiple peril												
Homeowners multiple peril												
1 Commercial multiple peril (non-liability portion)												
2 Commercial multiple peril (liability portion)												
Mortgage guaranty												
Ocean marine												
Inland marine												
. Financial guaranty												
. Medical professional liability												
. Earthquake												
. Group accident and health (b).												
. Credit A & H (group and individual)												
.1 Collectively renewable A & H (b)												
2 Non-cancelable A & H (b).												
							•					
3 Guaranteed renewable A & H (b)												
4 Non-renewable for stated reasons only (b)							-					
5 Other accident only												
.6 Medicare Title XVIII exempt from state taxes or fees												
.7 All other A & H (b)												
.8 Federal Employees Health Benefits Plan premium (b)												
. Workers' compensation												
.1 Other liability-Occurrence												
.2 Other Liability-Claims-Made												
3 Excess workers' compensation												
Products liability												
1 Private passenger auto no-fault (personal injury protection)												
2 Other private passenger auto liability												
3 Commercial auto no-fault (personal injury protection)												
							•					
4 Other commercial auto liability												
1 Private passenger auto physical damage												
2 Commercial auto physical damage												
Aircraft (all perils)												
Fidelity												
Surety												
Burglary and theft												
Boiler and machinery												
Credit												
Warranty												
Aggregate write-ins for other lines of business		0	0	0	0	0	0	0	0	0	0	
TOTAL (a)	0	0	0	0	0	0	0	0	0	0	0	
ALS OF WRITE-INS		0	0	0	0	0	ľ	0	0	, , , , , , , , , , , , , , , , , , ,	0	1
1. Miscellaneous Tax, Licenses and Fees												
		[1					
03.							1					
 Summary of remaining write-ins for Line 34 from overflow page 		^ ^	0	^	^ · · · · · ·	0	· · · · · · · · · · · · · · · · · · ·	· · · · · · · · · · · · · · · · · · ·	0	^	^ ^	
30. Summary or remaining write-ins for Line 34 from overflow page			0	0		0	⁰		0	······	0	
D. Totals (Lines 3401 through 3403 Plus 3498) (Line 34 above) Finance and service charges not included in Lines 1 to 35 \$	0	0	0	0	I 0	0	0	0	0	0	0	1



	NAIC Group Code 04725		ESS IN THE STAT	E OF Kentucky	4	5	[DURING THE YEAR	2016 8	9	10 NAIC	Company Code	24295 12
		Membership Fees, L	Policies not Taken	Dividends Paid or Credited to	Direct	Direct Losses	0		Direct Defense and Cost Containment			Commissions	12
	Line of Business	Direct Premiums Written	Direct Premiums Earned	Policyholders on Direct Business	Unearned Premium Reserves	Paid (deducting salvage)	Direct Losses Incurred	Direct Losses Unpaid	Expense	Expense	Expense Unpaid	and Brokerage Expenses	Taxes, Licenses and Fe
1 [ire	whiteh	Eameu	Direct Dusiriess	Reserves	(deducting salvage)	Incuireu			Incuired	Ulipaiu	Expenses	LICENSES and Fe
	Illied lines	•											
2.2 N	fultiple peril crop												
	ederal flood												
	Private crop												
	Private flood												
3. F	armowners multiple peril												
4. ⊦	Iomeowners multiple peril												
	Commercial multiple peril (non-liability portion)												
	Commercial multiple peril (liability portion)												
	Aortgage guaranty												
	Deean marine	1											
								··					
	nland marine	•			-								
0. F	inancial guaranty												
	Nedical professional liability												
	arthquake												
	Group accident and health (b)												
4. C	Credit A & H (group and individual)												
5.1 C	Collectively renewable A & H (b)												
5.2 N	Ion-cancelable A & H (b).												
	Suaranteed renewable A & H (b)												
	Ion-renewable for stated reasons only (b)	-											
5.5 C	Other accident only	-											
	Aedicare Title XVIII exempt from state taxes or fees	•											
5.7 A	Il other A & H (b)												
5.8 F	ederal Employees Health Benefits Plan premium (b)												
6. V	Vorkers' compensation												
7.1 C	Other liability-Occurrence												
7.2 0	Other Liability-Claims-Made												
7.3 E	excess workers' compensation												
8. F	Products liability												
	Private passenger auto no-fault (personal injury protection)												
	Other private passenger auto liability												
	Commercial auto no-fault (personal injury protection)	•										•••••	
	Other commercial auto liability												
1.1 F	Private passenger auto physical damage												
1.2 C	Commercial auto physical damage												
2. A	vircraft (all perils)												
3. F	idelity												
	Surety												
6. E	Burglary and theft												
7. E	Boiler and machinery												
7. E 8. C		•											
								••					
	Varranty	·	·····	^			~			^		^	
	ggregate write-ins for other lines of business	0	0		0	0		0	0	0		0	
	OTAL (a)	0	0	0	0	7,235	20,483	337,511	19	32,152	38,174	0	3
TAILS OF	WRITE-INS												
	iscellaneous Tax, Licenses and Fees												
402													
403		<u> </u>		<u> </u>					<u> </u>	<u> </u>			
498. S	Summary of remaining write-ins for Line 34 from overflow page		0		0	0	0	0	0		0	0	
	otals (Lines 3401 through 3403 Plus 3498) (Line 34 above)	0		1						1			



NAIC Group Code 04725	Gross Premiums, I	ESS IN THE STATE Including Policy and ess Return Premiums	3	4	5	6	URING THE YEAR	8 Direct Defense and	9 Direct Defense and	10 Direct Defense and	Company Code	12
	and Premiums on 1	Policies not Taken 2	Dividends Paid or Credited to	Direct	Direct Losses			Cost Containment	Cost Containment	Cost Containment	Commissions	
Line of Business	Direct Premiums Written	Direct Premiums Earned	Policyholders on Direct Business	Unearned Premium Reserves	Paid (deducting salvage)	Direct Losses Incurred	Direct Losses Unpaid	Expense Paid	Expense	Expense Unpaid	and Brokerage Expenses	Taxes, Licenses and F
Fire	Windon	Lamoa	Direct Dusiness	110001100	(deddolling balvage)	mouneu	Direct Lobbed Onpaid	1 010	Interned	onpaid	Expenses	
Allied lines												
Multiple peril crop												
Federal flood												
Private crop	•											
Private clop												
Farmowners multiple peril	•									•••••		
Homeowners multiple peril							-					
Commercial multiple peril (non-liability portion)												
Commercial multiple peril (liability portion)												
Mortgage guaranty												
Ocean marine												
Inland marine												
Financial guaranty												
Medical professional liability												
Earthquake												
Group accident and health (b).												
Credit A & H (group and individual)							-					
	•									•••••		
Collectively renewable A & H (b)							-			•••••		
Non-cancelable A & H (b)												
Guaranteed renewable A & H (b)												
Non-renewable for stated reasons only (b)												
Other accident only												
Medicare Title XVIII exempt from state taxes or fees.	. [
All other A & H (b).												
Federal Employees Health Benefits Plan premium (b).												
Workers' compensation								698				
Other liability-Occurrence.					,000				(0,027)			
Other Liability-Claims-Made												
Excess workers' compensation							-					
Products liability												
Private passenger auto no-fault (personal injury protection)												
Other private passenger auto liability												
Commercial auto no-fault (personal injury protection)												
Other commercial auto liability												
Private passenger auto physical damage												
Commercial auto physical damage												
Aircraft (all perils)												
Fidelity	•											
Surety							·					
Burglary and theft												
Boiler and machinery	.											
Credit												
Warranty												
Aggregate write-ins for other lines of business		0	0	0	0	0	0	0	0	0	0)
TOTAL (a)	0	0	0	0	34,509	39,481	214,057	698	(3,027)	170	0	<i>i</i>
OF WRITE-INS							,					
Miscellaneous Tax, Licenses and Fees												
- ,												1
	1											
Summary of remaining write-ins for Line 34 from overflow page	0	0	0	0	n	0	0	n	0	0	n	
Totals (Lines 3401 through 3403 Plus 3498) (Line 34 above)		L	L	U	L		L	V	L			l



	NAIC Group Code 04725	Gross Premiums, I		3 Dividends Paid	4 Direct	5 Direct Losses	D	VRING THE YEAR	8 Direct Defense and Cost	9 Direct Defense and Cost	10 Direct Defense and Cost	Company Code 2	12
	Line of Business	1 Direct Premiums Written	2 Direct Premiums Earned	or Credited to Policyholders on Direct Business	Unearned Premium Reserves	Paid (deducting salvage)	Direct Losses Incurred	Direct Losses Unpaid	Containment Expense Paid	Containment Expense Incurred	Containment Expense Unpaid	Commissions and Brokerage Expenses	Taxes, Licenses and Fe
I. F	Fire	Willen	Laineu	Direct Dusiriess	TCSCIVES	(ueuucung salvage)	incurreu		Faiu	Incurreu	Unpaid	LAPENSES	LICENSES and TE
	Allied lines												
	Aultiple peril crop												
	Federal flood												
													•••••
	Private flood	••						-					
	armowners multiple peril												
	Homeowners multiple peril												
5.1 (Commercial multiple peril (non-liability portion)												
5.2 0	Commercial multiple peril (liability portion)												
6. N	Mortgage guaranty												
	Dcean marine												
	nland marine							.					
). F	Financial guaranty												
I. N	Medical professional liability												
	Earthquake												
	Group accident and health (b).												
	Credit A & H (group and individual)												
	Collectively renewable A & H (b).												
	Von-cancelable A & H (b)												
	Guaranteed renewable A & H (b)												
.3 C	Non-renewable for stated reasons only (b)												
													••••••
5.5 (Other accident only												
	Medicare Title XVIII exempt from state taxes or fees												
5.7 A	All other A & H (b)												
	Federal Employees Health Benefits Plan premium (b)												
	Norkers' compensation					4,004	(1)			2,500	2,845		
7.1 (Other liability-Occurrence												
7.2 (Other Liability-Claims-Made												
'.3 E	Excess workers' compensation												
8. F	Products liability												
9.1 F	Private passenger auto no-fault (personal injury protection)												
.2 (Other private passenger auto liability												
0.3 0	Commercial auto no-fault (personal injury protection)												
.4 (Other commercial auto liability			[
	Private passenger auto physical damage												
.2 (Commercial auto physical damage												
	Aircraft (all perils)	-						1					
. / . F	Fidelity												
. 5	Surety							•					
6. E	Burglary and theft												
. E	Boiler and machinery												
	Credit												
. V	Narranty												
. A	Aggregate write-ins for other lines of business		0	0	0	0	0	0	0	0	0	0	
	ΓΟΤΑL (a)	0	0	0	0	4,004	(1)	28,911	635	2,500	2,845	0	36
	F WRITE-INS												
	liscellaneous Tax, Licenses and Fees							.					
02	· · · · · · · · · · · · · · · · · · ·												
-03.													
	Summary of remaining write-ins for Line 34 from overflow page	0	0	0	0	0	0	0	0	0	0	0	
	Fotals (Lines 3401 through 3403 Plus 3498) (Line 34 above)	0		0			0			0	······································		36



NAIC Group Code 04725	Gross Premiums, Membership Fees, L and Premiums on	IESS IN THE STAT Including Policy and .ess Return Premiums I Policies not Taken	3 Dividends Paid	4 Direct	5 Direct Losses	6	7	8 Direct Defense and Cost	Cost	10 Direct Defense and Cost	Company Code 2	12
Line of Business	1 Direct Premiums Written	2 Direct Premiums Earned	or Credited to Policyholders on Direct Business	Unearned Premium Reserves	Paid (deducting salvage)	Direct Losses	Direct Losses Unpaid	Containment Expense Paid	Containment Expense Incurred	Containment Expense Unpaid	Commissions and Brokerage Expenses	Taxes, Licenses and F
Fire	Witten	Lanica	Direct Dusiness	1103011003	(deddeting salvage)	incurreu		1 010	incurred	Unpaid		LICCH3C3 and T
Allied lines												
Multiple peril crop												
							-					
Federal flood												•••••
Private crop												
Private flood												
Farmowners multiple peril												
Homeowners multiple peril												
Commercial multiple peril (non-liability portion)												
Commercial multiple peril (liability portion)												
Mortgage guaranty												
Ocean marine												
Inland marine			[
Financial guaranty												
Medical professional liability												
							-					
Earthquake												
Group accident and health (b)												
Credit A & H (group and individual) Collectively renewable A & H (b)												
Collectively renewable A & H (b).												
Non-cancelable A & H (b)												
Guaranteed renewable A & H (b)												
Non-renewable for stated reasons only (b).							1					
Other accident only												
Medicare Title XVIII exempt from state taxes or fees.												
All other A & H (b)							-					
										(4,005)		
Workers' compensation					5,000				(699) .	(1,325)		
Other liability-Occurrence												
Other Liability-Claims-Made												
Excess workers' compensation												
Products liability												
Private passenger auto no-fault (personal injury protection)							1					
Other private passenger auto liability												
Commercial auto no-fault (personal injury protection)												
							· [
Private passenger auto physical damage Commercial auto physical damage		•					•					
Aircraft (all perils)												
Fidelity												
Surety												
Burglary and theft												
Boiler and machinery							1					
Credit		[[T					
Warranty		1					1					
Aggregate write-ins for other lines of business	0	0	∩	∧	0	0	∩	0	0		<u>۸</u>	
TOTAL (a)		0		0		4.756		2,088		(1,325)		
S OF WRITE-INS	0	0	0	0	5,000	4,750	U U	2,088	(099)	(1,323)	0	
Miscellaneous Tax, Licenses and Fees		.			-							
		.										
Summary of remaining write-ins for Line 34 from overflow page		0	0	0	0	0	0	0	0	0	0	
. Totals (Lines 3401 through 3403 Plus 3498) (Line 34 above)	0	0	۱ O	0	0	0	۱ O	0	0	0	<u>۱</u>	1



NAIC Group Code 0472	5		S IN THE STATE C	OF Massachusetts	4	5	-	DURING THE YEAR	2016 8	9	10 NAIC	Company Code	24295
		Membership Fees, L	ess Return Premiums Policies not Taken 2	Dividends Paid or Credited to	Direct	Direct Losses	0		Direct Defense and Cost Containment	Direct Defense and Cost Containment	Direct Defense and Cost Containment	Commissions	12
Line of Business	e	Direct Premiums Written	Direct Premiums Earned	Policyholders on Direct Business	Unearned Premium Reserves	Paid (deducting salvage)	Direct Losses Incurred	Direct Losses Unpaid	Expense	Expense	Expense Unpaid	and Brokerage Expenses	Taxes, Licenses and Fee
1. Fire	5	Wildon	Lamea	Direct Dubiness	1100011000	(deddolling balvage)	Inddifed		1 010	Intodified	Onpaid	Experioed	Liberibes and rec
2.1 Allied lines													
2.2 Multiple peril crop		-											
					-								
•													
3. Farmowners multiple peril									-				
4. Homeowners multiple peril	· · · ·				-								
5.1 Commercial multiple peril (non-liabili													
5.2 Commercial multiple peril (liability po													
6. Mortgage guaranty													
8. Ocean marine													
0. Financial guaranty													
1. Medical professional liability													
2. Earthquake													
3. Group accident and health (b)													
4. Credit A & H (group and individual).													
5.1 Collectively renewable A & H (b)													
5.3 Guaranteed renewable A & H (b)									-				
5.4 Non-renewable for stated reasons of													
	the taxes of fees												
5.7 All other A & H (b)5.8 Federal Employees Health Benefits					-								
5.8 Federal Employees Health Benefits	Plan premium (b)												
6. Workers' compensation							(30,822)					
7.1 Other liability-Occurrence													
7.2 Other Liability-Claims-Made													
7.3 Excess workers' compensation													
8. Products liability													
9.1 Private passenger auto no-fault (per	sonal injury protection)												
9.2 Other private passenger auto liability	/												
9.3 Commercial auto no-fault (personal i	injury protection)												
	, , , ,												
21.1 Private passenger auto physical dan	nage												
21.2 Commercial auto physical damage	5												
22. Aircraft (all perils)													
23. Fidelity				[-								
		1		[
26. Burglary and theft													
27. Boiler and machinery		1											
30. Warranty		1			-								
 Warranty Aggregate write-ins for other lines of 	huginggo	0	0		· · · · · · · · · · · · · · · · · · ·	0	^	· · · · · · · · · · · · · · · · · · ·	0	^ · · · · · · · · · · · · · · · · · · ·	<u>^</u>	^	
 Aggregate write-ins for other lines of 5. TOTAL (a) 	DU3111855	· [0		······	0	62,699		1,182,079	6,621	61,396			14,9
ETAILS OF WRITE-INS		0	0	0	0	02,099	(30 , 822	1, 102,079	0,021	01,390	10,102	0	14,9
ETAILS OF WRITE-INS 1401. Miscellaneous Tax, Licenses and Fee													14.9
		+			·					· [
402.		•		·····		·							
403.		·							· · · · · · · · · · · · · · · · · · ·				
498. Summary of remaining write-ins for L	_ine 34 from overflow page	0	0	l0	ļ0	0	0	ļ0	l0	ļ0	·0	0	
199. Totals (Lines 3401 through 3403 Plu	is 3498) (Line 34 above) ed in Lines 1 to 35 \$	0	0	I 0	0	. 0	0	0	I 0	. 0	I 0	I 0	14.



NAIC Group Code 047	25		ESS IN THE STAT	E OF Michigan 3	4	5	D 6	URING THE YEAR	2016 8	9	10 NAIC	Company Code 2	2 4295
		Membership Fees, Le and Premiums on	ess Return Premiums Policies not Taken	Dividends Paid	4 Direct	5 Direct Losses	0		Direct Defense and Cost	Direct Defense and Cost	Direct Defense and Cost		12
Line of Busine	22	1 Direct Premiums Written	2 Direct Premiums Earned	or Credited to Policyholders on Direct Business	Unearned Premium Reserves	Paid (deducting salvage)	Direct Losses Incurred	Direct Losses Unpaid	Containment Expense Paid	Containment Expense Incurred	Containment Expense Unpaid	Commissions and Brokerage Expenses	Taxes, Licenses and Fe
. Fire		Wildon	Lunica	Direct Dubiness	10001100	(deddoting baivage)	mouned		1 010	Iniodified	onpaid	Expenses	Elections and the
.1 Allied lines													
.2 Multiple peril crop													
.4 Private crop													
. Homeowners multiple peril													
.1 Commercial multiple peril (non-liab.2 Commercial multiple peril (liability peril)	portion)												
. Mortgage guaranty													
. Financial guaranty													
. Medical professional liability						[
Group accident and health (b)													
Credit A & H (group and individual)													
.1 Collectively renewable A & H (b)													
.2 Non-cancelable A & H (b)													
.3 Guaranteed renewable A & H (b)													
.4 Non-renewable for stated reasons	only (b)												
.5 Other accident only													
6.6 Medicare Title XVIII exempt from s	tate taxes or fees												
.7 All other A & H (b)													
.8 Federal Employees Health Benefits	s Plan premium (b)												
. Workers' compensation													
.3 Excess workers' compensation													
. Products liability													
A Drivets liability	······································							-					
.1 Private passenger auto no-fault (pe	ersonal injury protection)												
.2 Other private passenger auto liabili	ty												
.3 Commercial auto no-fault (persona	I injury protection)												
.4 Other commercial auto liability													
.1 Private passenger auto physical da													
.2 Commercial auto physical damage								.					
Aircraft (all perils)													
. Fidelity													
Boiler and machinery													
Credit						[1		[
. Warranty								1					
. Aggregate write-ins for other lines	of husiness	<u>^</u>	<u>۸</u>	0	<u>۸</u>	<u>^</u>	0	∩	Λ	0	0	Λ	
TOTAL (a)			0 ^	0 ^	0 ^		0 ^	0 ^	0 ^	0	0	0 ^	2
AILS OF WRITE-INS		0	0	0	0	0	0	0	0	0	0	0	
O1. Miscellaneous Tax, Licenses and F	200												
	ees							.					·······
02.								.					
03			······	······	· [······	······		· [<u>-</u>	······	······		
98. Summary of remaining write-ins for	Line 34 from overflow page		0	0	0	0	0	0	0	0	0	0	
99. Totals (Lines 3401 through 3403 P	lus 3498) (Line 34 above)	I 0	0	0	0	<u>۱</u>	0	0	۰ (۱	I 0		0	



NAIC Group Code 04725	Gross Premium Membership Fees and Premiums	NESS IN THE STAT s, Including Policy and s, Less Return Premiums on Policies not Taken	3 Dividends Paid	4 Direct	5 Direct Losses	6	URING THE YEAR	8 Direct Defense and Cost	9 Direct Defense and Cost	10 Direct Defense and Cost	Company Code 2 11	12
Line of Business	1 Direct Premiums Written	2 Direct Premiums Earned	or Credited to Policyholders on Direct Business	Unearned Premium Reserves	Paid (deducting salvage)	Direct Losses Incurred	Direct Losses Unpaid	Containment Expense Paid	Containment Expense Incurred	Containment Expense Unpaid	Commissions and Brokerage Expenses	Taxes, Licenses and F
Fire	Whiteh	Lanca	Direct Dusiness	110301703	(deddeting salvage)	Incurred		1 810	incurred	Oripaid	Expenses	LICCHSCS and I
1 Allied lines												
2 Multiple peril crop												
3 Federal flood												
Private crop			•									
5 Private flood												
Farmowners multiple peril			•				•					
							-					
	······											
1 Commercial multiple peril (non-liability portion	I)		•									
2 Commercial multiple peril (liability portion)												
Mortgage guaranty			· [
Ocean marine												
Inland marine												
Financial guaranty												
Medical professional liability												
Earthquake												
 Collectively renewable A & H (b). 												
2 Non-cancelable A & H (b)												
3 Guaranteed renewable A & H (b)												
4 Non-renewable for stated reasons only (b)												
C Other excident enky												
6 Medicare Title XVIII exempt from state taxes	or fees											
7 All other A & H (b).												
8 Federal Employees Health Benefits Plan pre	nium (h)											
Workers' compensation												
1 Other liability-Occurrence												
2 Other Liability-Claims-Made							•					•••••
			•									
Products liability												
	ry protection)											
2 Other private passenger auto liability	μ											
3 Commercial auto no-fault (personal injury pro	tection)											•••••
4 Other commercial auto liability												
1 Private passenger auto physical damage												••••••
2 Commercial auto physical damage												
Aircraft (all perils)												
Fidelity												
Surety												
Burglary and theft												
Boiler and machinery												
Credit												
Warranty												
Aggregate write-ins for other lines of busines	s	.0	0	0	0	0	0	0	0	0	0	
TOTAL (a)		0 0	0	0	0	0	0	0	0	0	0	
NLS OF WRITE-INS												
1. Miscellaneous Tax, Licenses and Fees												
2												
)3.					<u> </u>							L
98. Summary of remaining write-ins for Line 34 fi	om overflow page	.0			0	0	0	0		0	0	
9. Totals (Lines 3401 through 3403 Plus 3498)	Line 34 above)	0 0	0	0		0		0	0	0	0	1



NAIC Group Code 04725	Gross Premiums, Membership Fees, L	ESS IN THE STATE Including Policy and Less Return Premiums Policies not Taken	3 Dividends Paid or Credited to	4 Direct	5 Direct Losses	6	OURING THE YEAR	8 Direct Defense and Cost Containment	9 Direct Defense and Cost Containment	10 Direct Defense and Cost Containment	Company Code 2	12
Line of Business	Direct Premiums Written	Direct Premiums Earned	Policyholders on Direct Business	Unearned Premium Reserves	Paid (deducting salvage)	Direct Losses	Direct Losses Unpaid	Expense	Expense	Expense Unpaid	and Brokerage Expenses	Taxes, Licenses and F
Fire	Wilden	Lamou	Direct Dubiness	1100011000	(deddolling bulvage)	induired		1 010	incurred	Onpaid	Expenses	Elections and t
Allied lines												
Multiple peril crop	•••											
Federal flood												•••••
Private crop		-		-								
Private flood												
Farmowners multiple peril												
Homeowners multiple peril												
Commercial multiple peril (non-liability portion)												
Commercial multiple peril (liability portion)												
Mortgage guaranty			l									
Ocean marine	· [1		1								
Inland marine												
Financial guaranty	•											
Financial guaranty												
Medical professional liability		-		-								
Earthquake												
Group accident and health (b)												
Credit A & H (group and individual)												
Collectively renewable A & H (b).												
Non-cancelable A & H (b)												
Guaranteed renewable A & H (b)												
Non-renewable for stated reasons only (b).				-								
Other escident only	••											
Other accident only		-		-								
Medicare Title XVIII exempt from state taxes or fees												
All other A & H (b)												
Federal Employees Health Benefits Plan premium (b)												
Workers' compensation										6,197		
Other liability-Occurrence					, í		1		,	,		
Other Liability-Claims-Made												
Excess workers' compensation.												
Products liability												
Products liability				-								
Private passenger auto no-fault (personal injury protection)												
Other private passenger auto liability												
Commercial auto no-fault (personal injury protection)												
Other commercial auto liability												
Private passenger auto physical damage												
Commercial auto physical damage												
Aircraft (all perils)												
Fidelity												
· · , · · · · · · · · · · · · · · · · ·												
Surety		-		-								
Burglary and theft												
Boiler and machinery												
Credit												
Warranty			l									
Aggregate write-ins for other lines of business			0	0	0	0	0	0	0	0	0	
TOTAL (a)	0		0	0	2,431	1.254	30.332	72	5.682	6.197	n	
S OF WRITE-INS		1	ľ	0	2,101	1,204	00,002	12	0,002	0,107	0	
. Miscellaneous Tax, Licenses and Fees												
	-+	+		·			· [
		· [•			· [
	·· •	·		·	······		·	<u>-</u>				
Summary of remaining write-ins for Line 34 from overflow page	0	0	l0	0	0	0	0	0	0	0	0	
. Totals (Lines 3401 through 3403 Plus 3498) (Line 34 above)	0	0	0	0	0	0	0	0	1 0	0	0	1



NAIC Group Code 04725	Gross Premiums, Membership Fees, L	NESS IN THE STAT Including Policy and Less Return Premiums Policies not Taken	3 Dividends Paid or Credited to	4 Direct	5 Direct Losses	6	OURING THE YEAR	8 Direct Defense and Cost Containment	9 Direct Defense and Cost Containment	10 Direct Defense and Cost Containment	Company Code 2	12
Line of Business	Direct Premiums Written	Direct Premiums Earned	Policyholders on Direct Business	Unearned Premium Reserves	Paid (deducting salvage)	Direct Losses Incurred	Direct Losses Unpaid	Expense Paid	Expense	Expense Unpaid	and Brokerage Expenses	Taxes, Licenses and I
Fire	Witten	Lanica	Direct Dusiness	110301703	(uccuccing sarvage)	Incurred		1 810	incurred	Oripaid	Expenses	LICCHSCS and
Allied lines												
Multiple peril crop												
Federal flood												
Private crop												
Private flood				-								
Farmowners multiple peril												•••••
Homeowners multiple peril										•••••		•••••
Commercial multiple peril (non-liability portion)												
Commercial multiple peril (liability portion)												••••••
Mortgage guaranty												
Ocean marine												
Inland marine												
Financial guaranty												
Medical professional liability												
Earthquake												
Group accident and health (b)												
Credit A & H (group and individual)												
Collectively renewable A & H (b)												
Non-cancelable A & H (b).												
Guaranteed renewable A & H (b)												
Non-renewable for stated reasons only (b)												
Other accident only Medicare Title XVIII exempt from state taxes or fees												
All other A & H (b).				-								•••••
Federal Employees Health Benefits Plan premium (b)												
Other liability-Occurrence												•••••
Other Liability-Claims-Made												
Excess workers' compensation												
Products liability												
Private passenger auto no-fault (personal injury protection)												
Other private passenger auto liability												
Commercial auto no-fault (personal injury protection)												
Other commercial auto liability												
Private passenger auto physical damage												
Commercial auto physical damage												
Aircraft (all perils)												
Fidelity												
Surety			[
Burglary and theft												
Boiler and machinery												
Credit												
Warranty		1										
		· · · · · · · · · · · · · · · · · · ·	^	· · · · · · · · · · · · · · · · · · ·	^	 ^	· · · · · · · · · · · · · · · · · · ·	^		^	 ^	
Aggregate write-ins for other lines of business	[ļ	l	0		0			0	·0		
TOTAL (a)		0	0	0	0	0	0	0	0	0	0	
SOF WRITE-INS Miscellaneous Tax, Licenses and Fees												
Miscellaneous lax, Licenses and Fees		· [· [· [· [· [
		·		·			·			·		
Summary of remaining write-ins for Line 34 from overflow page		0	J0	0	0	0	ļ0	0	0	0	0	
Totals (Lines 3401 through 3403 Plus 3498) (Line 34 above)	0	0	0	0	0	0	0	0	0	0	0	1



NAIC Group Code 04725	Gross Premiums, I	ncluding Policy and	E OF Montana	4	5	L	OURING THE YEAR	8	9	10	Company Code 2	24295 12
		Policies not Taken	Dividends Paid	Direct	Direct Losses			Direct Defense and Cost	Direct Defense and Cost	Direct Defense and Cost	0	
Line of Business	Direct Premiums Written	Direct Premiums	Policyholders on	Unearned Premium Reserves	Paid (deducting salvage)	Direct Losses	Direct Losses Unpaid	Expense	Expense	Expense	and Brokerage	Taxes, Licenses and Fee
					(accessing contage)							
Mortrage guaranty												
Ocean marine												
	-											
				-								
												•••••
Group accident and health (b).												
Credit A & H (group and individual)										•••••		••••••
Collectively renewable A & H (b)										•••••		
Non-renewable for stated reasons only (b)												
Other accident only												
All other A & H (b)												
Federal Employees Health Benefits Plan premium (b)												
Other liability-Occurrence						4,087						
Other Liability-Claims-Made												
Private passenger auto no-fault (personal injury protection)												
Other private passenger auto liability												
Commercial auto no-fault (personal injury protection)												
Other commercial auto liability												
Private passenger auto physical damage												
Commercial auto physical damage												
Aircraft (all perils)												
Fidelity												
Surety												
Burglary and theft												
Boiler and machinery												
Credit												
Warranty												
Aggregate write-ins for other lines of business	0	0	0	0		0	0	0	0	0	0	
TOTAL (a)	0	0	0	0	0	(51	4.087	0	0	3,554	0	1,9
OF WRITE-INS	Ť Š	ľ	t °			(01	,,,,,,,,,,,,,,,,,,,,,,,,,,,,,,,,,,,,,,,	ľ		0,001		
Miscellaneous Tax, Licenses and Fees												1,
	Ι	[[[
				-								
Summary of remaining write-ins for Line 34 from overflow page	n	0	n	0	0	<u> </u>	0	0	0	0	n	
Totals (Lines 3401 through 3403 Plus 3498) (Line 34 above)	· · · · · · · · · · · · · · · · · · ·	·······	l	0	·	0	L	L0	·0	V	0	1.
	Line of Business Fire Allied lines Multiple peril crop Federal flood Private crop Private flood Farmowners multiple peril Homeowners multiple peril Commercial multiple peril (ina-liability portion) Commercial multiple peril (liability portion) Mortgage guaranty Ocean marine Inland marine Financial guaranty Medical professional liability Earthquake Group accident and health (b) Credit A & H (group and individual) Collectively renewable A & H (b) Non-cancelable A & H (b) Outer accident only Medicare Title XVIII exempt from state taxes or fees. All other A & H (b) Federal Employees Health Benefits Plan premium (b) Workers' compensation Private passenger auto no-fault (personal injury protection) Other private passenger auto inability Private passenger auto inability Private passenger auto physical damage Commercial auto p	Gross Premiums, Membership Fees, L and Premiums on 1 Allied lines Allied lines Multiple peril crop Federal flood Private flood Farmowners multiple peril Commercial multiple peril (non-liability portion) Commercial multiple peril (liability portion) Commercial multiple peril (liability portion) Commercial multiple peril (liability portion) Mordgage guaranty Medical professional liability Earthquake Group accident and health (b). Creat A & H (group and individual) Collectively renewable A & H (b). Non-renewable for stated reasons only (b). Other A & H (b). Redicare Title XVIII evempt from state taxes or fees. All other A & H (b). Forder Lamployees Health Benefits Plan premium (b). Workers' compensation. Products liability-Claims-Made. Excess workers' compensation. Private passenger auto infault (personal injury protection). Other Liability-Claims-Made. Excess workers' compensation. Private passenger auto physical damage. Commercial auto on-fault (personal injury prot	Gross Premiums, Including Policy and Membership Fees, Less Return Premiums and Premiums on Policies on Taken Fire Direct Premiums Allied lines Written Barned Direct Premiums Fire Direct Premiums Allied lines Multiple peril cop Federal flood Private crop Private flood Private flood Farmowners multiple peril (non-liability portion) Commercial multiple peril (iability portion) Commercial multiple peril (iability portion) Commercial multiple peril (iability portion) Mortgage guaranty Ocean marine Inland marine Financial guaranty Monc-ancelable A & H (b) Non-cancelable A & H (b) Non-cancelable A & H (b) Non-cancelable A & H (b) Non-cancelable A & H (b) Non-cancelable A & H (b) Collectively renewable A & H (b) Non-cancelable A & H (b) Non-cancelable A & H (b) Non-cancelable A & H (b) Morter actident only Medical modelable Medical professional injury protection) Other actident only Monc-ancelable A & H (b) Non-cancelable A & H (b) Non-cancelable A & H (b)	Gross Premiums, Including Policy and Membership Fees. Less Return Premiums and Premiums on Policies not Tatking Direct Premiums 3 Number Strain Membership Fees. Less Return Premiums and Premiums on Policies not Tatking Direct Premiums 0 0 0 Fire	Cross Premiums, Including Policy and mad Premiums on Policies not Taken 3 4 Direct Premiums on Policies not Taken Direct Premiums 0 </td <td>Gross Promums, including Policy and Memotypic Pest, Lass Return Prenums and Prenums on Polices not Taken Direct Prenums Earned 3 4 5 Direct of Business Direct Prenums Earned Direct Taken Direct Prenums Earned Direct Dusiness Pield (deducting salvage) Private crop Federal flood Private crop Fravet frog Pield (deducting salvage) Pield (deducting salvage) Commercial multiple pertil Internoveness multiple pertil Commercial multiple pertil (deducting salvage) Image Previous (deducting salvage) Image Previous (deducting salvage) More and the pertil Francade guaranty Ocean marine (deducting salvage) Image Previous (deducting salvage) Image Previous (deducting salvage) More analyse pertil Francade guaranty Ocean marine (deducting salvage) Image Previous (deducting salvage) Image Previous (deducting salvage) More analyse pertil Francade guaranty Ocean marine (deducting salvage) Image Previous (deducting salvage) Image Previous (deducting salvage) Contract and the pertil Francade guaranty Image Previous (deducting salvage) Image Previous (deducting salvage) Image Previous (deducting salvage) Order A Station A Station (b) (Decama dation the pertil (deducting salvage) Image Previous (deducting salvage) Image Previous (deducting salvage) Order a Code</td> <td>Cross Premume, Including Policy and and Premume Divides no Taken Premume and Premume Divides no Taken Premume and Premume Divides no Taken Divect Losses 3 4 5 6 Direct Losses Direct Diversity Multi- set Serves Direct Losses D</td> <td>Dates Ptertum, Including Policy and Methodsolp 5 (e.e., Las Redun Travitation and Ptertumes on Selects 72 (and Inter- Reductions) 3 4 5 6 7 Direct Descent Reductions Direct Descent Wittern Direct Descent Descent Reductions Direct Descent Descent Reductions Direct Descent Descent Reductions Direct Descent Descent Reductions Direct Descent Descent Reductions Direct Descent Descent Reductions Title Direct Descent Reductions Direct Descent Reductions Direct Descent Reductions Direct Descent Reductions Title Direct Descent Reductions Direct Descent Reductions Direct Descent Reductions Direct Descent Reductions Title Direct Descent Reductions Direct Descent Reductions Direct Descent Reductions Direct Descent Reductions Title Direct Descent Reductions Direct Descent Reductions Direct Descent Reductions Direct Descent Reductions Direct Descent Reductions Title Direct Descent Reductions Direct Descent Reductions Direct Descent Reductions Direct Descent Reductions Direct Descent Reductions Title Direct Descent Reductions Direct Descent Reductions Direct Descent Reductions Direct Descent Reductions Dir</td> <td>Bits and the set is that is the set is that is the set is that is the set is</td> <td>Break Portune, Folder's Protune, Folder's P</td> <td>Occas Persises includge Persyses 3 4 5 6 7 Data frame Decision Persons Decision Perso</td> <td>Monobality Projects Model Provide Flag Description <thdescription< th=""> Description Descript</thdescription<></td>	Gross Promums, including Policy and Memotypic Pest, Lass Return Prenums and Prenums on Polices not Taken Direct Prenums Earned 3 4 5 Direct of Business Direct Prenums Earned Direct Taken Direct Prenums Earned Direct Dusiness Pield (deducting salvage) Private crop Federal flood Private crop Fravet frog Pield (deducting salvage) Pield (deducting salvage) Commercial multiple pertil Internoveness multiple pertil Commercial multiple pertil (deducting salvage) Image Previous (deducting salvage) Image Previous (deducting salvage) More and the pertil Francade guaranty Ocean marine (deducting salvage) Image Previous (deducting salvage) Image Previous (deducting salvage) More analyse pertil Francade guaranty Ocean marine (deducting salvage) Image Previous (deducting salvage) Image Previous (deducting salvage) More analyse pertil Francade guaranty Ocean marine (deducting salvage) Image Previous (deducting salvage) Image Previous (deducting salvage) Contract and the pertil Francade guaranty Image Previous (deducting salvage) Image Previous (deducting salvage) Image Previous (deducting salvage) Order A Station A Station (b) (Decama dation the pertil (deducting salvage) Image Previous (deducting salvage) Image Previous (deducting salvage) Order a Code	Cross Premume, Including Policy and and Premume Divides no Taken Premume and Premume Divides no Taken Premume and Premume Divides no Taken Divect Losses 3 4 5 6 Direct Losses Direct Diversity Multi- set Serves Direct Losses D	Dates Ptertum, Including Policy and Methodsolp 5 (e.e., Las Redun Travitation and Ptertumes on Selects 72 (and Inter- Reductions) 3 4 5 6 7 Direct Descent Reductions Direct Descent Wittern Direct Descent Descent Reductions Direct Descent Descent Reductions Direct Descent Descent Reductions Direct Descent Descent Reductions Direct Descent Descent Reductions Direct Descent Descent Reductions Title Direct Descent Reductions Direct Descent Reductions Direct Descent Reductions Direct Descent Reductions Title Direct Descent Reductions Direct Descent Reductions Direct Descent Reductions Direct Descent Reductions Title Direct Descent Reductions Direct Descent Reductions Direct Descent Reductions Direct Descent Reductions Title Direct Descent Reductions Direct Descent Reductions Direct Descent Reductions Direct Descent Reductions Direct Descent Reductions Title Direct Descent Reductions Direct Descent Reductions Direct Descent Reductions Direct Descent Reductions Direct Descent Reductions Title Direct Descent Reductions Direct Descent Reductions Direct Descent Reductions Direct Descent Reductions Dir	Bits and the set is that is the set is that is the set is that is the set is	Break Portune, Folder's Protune, Folder's P	Occas Persises includge Persyses 3 4 5 6 7 Data frame Decision Persons Decision Perso	Monobality Projects Model Provide Flag Description Description <thdescription< th=""> Description Descript</thdescription<>



	NAIC Group Code 04725		ESS IN THE STATE ncluding Policy and	<u>S OF Nebraska</u>	4	5	6	URING THE YEAR	2016 8	9	10 NAIC	Company Code 2	24295 12
		Membership Fees, Le	ess Return Premiums Policies not Taken 2	Dividends Paid or Credited to	Direct	Direct Losses	0		Direct Defense and Cost Containment	Direct Defense and Cost Containment	Direct Defense and Cost Containment	Commissions	12
	Line of Business	Direct Premiums Written	Direct Premiums Earned	Policyholders on Direct Business	Unearned Premium Reserves	Paid (deducting salvage)	Direct Losses Incurred	Direct Losses Unpaid	Expense	Expense	Expense	and Brokerage Expenses	Taxes, Licenses and Fee
1.	Fire	vviitteri	Eaneu	Direct Dusiness	Reserves		Incuireu		Faiu	Incuired	Ulipaiu	Expenses	LICENSES and Fe
													•••••
	Multiple peril crop												
	Federal flood												
	Private crop												
	Private flood												
	Farmowners multiple peril												
	Homeowners multiple peril												
5.1	Commercial multiple peril (non-liability portion)												
5.2	Commercial multiple peril (liability portion)												
6.	Mortgage guaranty												
8.	Ocean marine					[1		[
	Inland marine							1					
								1					
0.	Financial guaranty Medical professional liability							·					
1.	Medical professional liability												
	Earthquake												
	Group accident and health (b)												
	Credit A & H (group and individual)												
5.1	Collectively renewable A & H (b).												
	Non-cancelable A & H (b)												
5.3	Guaranteed renewable A & H (b)												
5.4	Non-renewable for stated reasons only (b)												
	Other and death and a												
5.5	Medicare Title XVIII exempt from state taxes or fees												
5.6													
5.7	All other A & H (b).												
	Federal Employees Health Benefits Plan premium (b)												
6.	Workers' compensation												
7.1	Other liability-Occurrence												
7.2	Other Liability-Claims-Made												
7.3	Excess workers' compensation.												
	Products liability												
9.1	Private passenger auto no-fault (personal injury protection)												
9.2	Other private passenger auto liability												
9.3	Commercial auto no-fault (personal injury protection)												
9.3	Other second auto no-laut (personal injury protection)												
9.4	Other commercial auto liability												
1.1	Private passenger auto physical damage												
1.2	Commercial auto physical damage												
2.	Aircraft (all perils)												
3.	Fidelity												
	Surety												
	Burglary and theft					L							
	Boiler and machinery					[1					
	Credit							1					
	Warranty							1					
	Aggregate write-ins for other lines of business	·· ····			^	^	0	· · · · · ·	^	0	0	Λ	
			·····	Ŭ	ļ0		0	l0					
5.	TOTAL (a)	0	0	0	0	0	0	0	0	0	0	0	
I AILS (DF WRITE-INS												
	Miscellaneous Tax, Licenses and Fees												
402.													
403.													
498.	Summary of remaining write-ins for Line 34 from overflow page		0	0	0	0	0	0	0	0	0	0	
	Totals (Lines 3401 through 3403 Plus 3498) (Line 34 above)				1		0	1		1			



	NAIC Group Code 04725		NESS IN THE STAT						1		10 NAIC	Company Code	
		Membership Fees, L	Policies not Taken	3 Dividends Paid or Credited to	4 Direct	5 Direct Losses	6	7	8 Direct Defense and Cost Containment	9 Direct Defense and Cost Containment	10 Direct Defense and Cost Containment	11 Commissions	12
	Line of Business	Direct Premiums Written	Direct Premiums Earned	Policyholders on Direct Business	Unearned Premium Reserves	Paid (deducting salvage)	Direct Losses Incurred	Direct Losses Unpaid	Expense	Expense	Expense Unpaid	and Brokerage Expenses	Taxes, Licenses and Fee
1.	Fire	vviitteri	Eameu	Direct Busiliess	Reserves		Incuireu			incurreu	Ulipaiu	Expenses	LICENSES and Fee
	Multiple peril crop	••											
	Federal flood												
	Private crop												
	Private flood												
	Farmowners multiple peril												
	Homeowners multiple peril												
5.1	Commercial multiple peril (non-liability portion)												
5.2	Commercial multiple peril (liability portion)												
6.	Mortgage guaranty												
8.	Ocean marine												
9.	Inland marine												
10.	Financial guaranty												
	Medical professional liability												
	Earthquake												
	Group accident and health (b).												
	Credit A & H (group and individual)												
	Collectively renewable A & H (b).												
15.2	Non-cancelable A & H (b).												
	Guaranteed renewable A & H (b).												
15.3 15.4	Non-renewable for stated reasons only (b)												
	Others and identify a short												
15.5	Other accident only Medicare Title XVIII exempt from state taxes or fees												
15.6	Medicare Litle XVIII exempt from state taxes or fees												
15.7	All other A & H (b).												
	Federal Employees Health Benefits Plan premium (b)												
16.	Workers' compensation												
	Other liability-Occurrence												
	Other Liability-Claims-Made												
17.3	Excess workers' compensation												
18.	Products liability												
19.1	Private passenger auto no-fault (personal injury protection)												
19.2	Other private passenger auto liability												
19.3	Commercial auto no-fault (personal injury protection)												
19.4	Other commercial auto liability												
	Private passenger auto physical damage												
	Commercial auto physical damage									[
22.	Aircraft (all perils)												
23.	Fidelity							1					
	Surety												
	Burglary and theft												
	Boiler and machinery							1					
								·					
	Credit							· [
	Warranty		·····	^			~	·				~	
	Aggregate write-ins for other lines of business		0	<u>0</u>	0	<u>0</u>	0	0	l0	0	0	Q	
	TOTAL (a)	0	0	0	0	0	0	0	0	0	0	0	4,3
	DF WRITE-INS												
	Miscellaneous Tax, Licenses and Fees												
402.													
403.								.					
498.	Summary of remaining write-ins for Line 34 from overflow page		0	0	0	0	0	0	0	0	0	0	
400	Totals (Lines 3401 through 3403 Plus 3498) (Line 34 above)	0	0	0	0	0	0	0	0	0		0	4.3



NAIC Group Code 04725	Gross Premiums, Membership Fees, L	S IN THE STATE O Including Policy and ess Return Premiums Policies not Taken 2	3 Dividends Paid or Credited to	4 Direct	5 Direct Losses	6	OURING THE YEAR	8 Direct Defense and Cost Containment	9 Direct Defense and Cost Containment	10 Direct Defense and Cost Containment	Company Code : 11 Commissions	12
Line of Business	Direct Premiums Written	Direct Premiums Earned	Policyholders on Direct Business	Unearned Premium Reserves	Paid (deducting salvage)	Direct Losses Incurred	Direct Losses Unpaid	Expense Paid	Expense	Expense Unpaid	and Brokerage Expenses	Taxes, Licenses and F
Fire	William	Lanica	Direct Dusiness	110301703	(deddeting salvage)	incurred		1 010	incurred	Oripaid	Expenses	LICCHSCS and I
Allied lines												
Multiple peril crop												
Federal flood												
Private crop												
Farmowners multiple peril												
Homeowners multiple peril												
Commercial multiple peril (non-liability portion)												
Commercial multiple peril (liability portion)												
Mortgage guaranty												
Ocean marine												
Inland marine												
Financial guaranty												
Medical professional liability												
Earthquake												
Group accident and health (b).												
Credit A & H (group and individual)												
Collectively renewable A & H (b)												
Non-cancelable A & H (b)												
Guaranteed renewable A & H (b)												
Non-renewable for stated reasons only (b)												
Other accident only												
Medicare Title XVIII exempt from state taxes or fees.												
All other A & H (b)												
Federal Employees Health Benefits Plan premium (b)												
Workers' compensation					3.177	909			2.704	.3.284		
Other liability-Occurrence.					,		20,010					
Other Liability-Claims-Made.												
Excess workers' compensation												
Products liability												
Private passenger auto no-fault (personal injury protection)												
Other private passenger auto liability												
Commercial auto no-fault (personal injury protection)												
Other commercial auto liability												
Private passenger auto physical damage												
Commercial auto physical damage												
Aircraft (all perils)												
Fidelity												
Surety			[
Burglary and theft			[
Boiler and machinery												
Credit												
Warranty	··· ······					~	·	·····	^		^	
Aggregate write-ins for other lines of business		0		0	0	0	0	0	0	0	0	
TOTAL (a)	0	0	0	0	3,177	909	28,845	0	2,704	3,284	0	
LS OF WRITE-INS												
. Miscellaneous Tax, Licenses and Fees		.										.
)												
3												
3. Summary of remaining write-ins for Line 34 from overflow page		0	0	0	0	0	0	0	0	0	0	
. Totals (Lines 3401 through 3403 Plus 3498) (Line 34 above)	0				0			0			0	1



	NAIC Group Code 04725	Gross Premiums, Membership Fees, L	ESS IN THE STATE Including Policy and Less Return Premiums Policies not Taken	3 Dividends Paid	4 Direct	5 Direct Losses	6	URING THE YEAR	8 Direct Defense and Cost	9 Direct Defense and Cost	10 Direct Defense and Cost	Company Code : 11	12
	Line of Business	1 Direct Premiums Written	2 Direct Premiums Earned	or Credited to Policyholders on Direct Business	Unearned Premium Reserves	Paid (deducting salvage)	Direct Losses Incurred	Direct Losses Unpaid	Containment Expense Paid	Containment Expense Incurred	Containment Expense Unpaid	Commissions and Brokerage Expenses	Taxes, Licenses and Fe
1.	Fire	Wilden	Lunicu	Direct Dubiness	10001700		Induired			iniouricu	Onpaid	Experioed	Electroco and r el
	Allied lines												
	Multiple peril crop	•••											
	Federal flood	•••											
	Private crop												
	•												
		•• •••••••											
3.	Farmowners multiple peril												
4.	Homeowners multiple peril												
	Commercial multiple peril (non-liability portion)												
5.2	Commercial multiple peril (liability portion)												
<u>3</u> .	Mortgage guaranty												
В.	Ocean marine												
9.	Inland marine												
).).	Financial guaranty		1	Γ									
	Medical professional liability												
1. 2.	Earthquake												
													•••••
3.	Group accident and health (b)												
ŀ.	Credit A & H (group and individual)												
5.1	Collectively renewable A & H (b)												
5.2	Non-cancelable A & H (b)												
5.3	Guaranteed renewable A & H (b).												
5.4	Non-renewable for stated reasons only (b)												
	Other accident only												
5.6	Medicare Title XVIII exempt from state taxes or fees.												
	All other A & H (b).												
	Federal Employees Health Benefits Plan premium (b).												
							044 500	4 540 040	700	00.004	440.047		•••••
б.	Workers' compensation							1,512,019			110,247		
7.1	Other liability-Occurrence					1,067	(15,429)		2,118				
7.2	Other Liability-Claims-Made												
7.3	Excess workers' compensation												
3.	Products liability												
9.1	Private passenger auto no-fault (personal injury protection)												
	Other private passenger auto liability												
	Commercial auto no-fault (personal injury protection)												
	(i , , , , , , , , , , , , , , , , , , ,	••											
9.4	Other commercial auto liability Private passenger auto physical damage								Z0,001				
1.1	Private passenger auto physical damage												
	Commercial auto physical damage												
	Aircraft (all perils)												
	Fidelity												
4.	Surety												
S.	Burglary and theft												
	Boiler and machinery												
	Credit			[
	Warranty												
J. 4.	Aggregate write-ins for other lines of business	0	0	^	0	0	<u>^</u>	n	0	n	<u>^</u>	<u>۸</u>	
		······································	0	0	0			2.030.936	157.471	382.370	491.526	0	
	TOTAL (a) OF WRITE-INS	0	0	l	0	/1,042	00,200	2,030,930	107,471	302,370	491,520	0	4
IAILS	UFWKITE-INS												
	Miscellaneous Tax, Licenses and Fees					······							
102.													
403.													
	Summary of remaining write-ins for Line 34 from overflow page		0	0	0	0	0	0	0	0	0	0	
	Totals (Lines 3401 through 3403 Plus 3498) (Line 34 above)	0	0		0	0	0	0	0	0	0	0	



	NAIC Group Code 04725	Gross Premiums, I	SS IN THE STATE ncluding Policy and	OF New Mexico 3	4	5	6	URING THE YEAR	8	9	10	Company Code 2	24295 12
		Membership Fees, Le and Premiums on	ess Return Premiums Policies not Taken 2	Dividends Paid or Credited to	Direct	Direct Losses			Direct Defense and Cost Containment	Direct Defense and Cost Containment	Direct Defense and Cost Containment	Commissions	
	Line of Business	Direct Premiums Written	Direct Premiums Earned	Policyholders on Direct Business	Unearned Premium Reserves	Paid (deducting salvage)	Direct Losses Incurred	Direct Losses Unpaid	Expense	Expense	Expense Unpaid	and Brokerage Expenses	Taxes, Licenses and Fe
1.	Fire	willen	Earrieu	Direct Dusiness	Reserves		Incuireu		Faiu	incuireu	Ulipalu	Expenses	LICENSES and Fe
	Allied lines												
		••••											
	Multiple peril crop												•••••
	Federal flood												•••••
	Private crop												
	Private flood												
	Farmowners multiple peril												
	Homeowners multiple peril												
5.1	Commercial multiple peril (non-liability portion)												
5.2	Commercial multiple peril (liability portion)												
	Mortgage guaranty												
	Ocean marine												
	Inland marine					[
	Financial guaranty					[1					
	Medical professional liability												
	Earthquake												
	Group accident and health (b)												
3.	Group accident and nealth (b).												•••••
l.	Credit A & H (group and individual)										•••••		•••••
.1	Collectively renewable A & H (b)												
	Non-cancelable A & H (b)												
	Guaranteed renewable A & H (b)												
5.4	Non-renewable for stated reasons only (b)												
5.5	Other accident only												
5.6	Medicare Title XVIII exempt from state taxes or fees												
5.8	All other A & H (b) Federal Employees Health Benefits Plan premium (b)												
5.0 5.	Workers' compensation												
	Other liability-Occurrence.												
7.2	Other Liability-Claims-Made												
.2													
	Excess workers' compensation.										•••••		•••••
	Products liability												
	Private passenger auto no-fault (personal injury protection)												
.2	Other private passenger auto liability												
.3	Commercial auto no-fault (personal injury protection)												
.4	Other commercial auto liability												
.1	Private passenger auto physical damage												
.2	Commercial auto physical damage												
	Aircraft (all perils)												
	Fidelity												
	Surety												
	Burglary and theft												
	Boiler and machinery												
	Credit												
	Warranty												
	Aggregate write-ins for other lines of business		0	0	0	0	0	0	0	0	0	0	1,6
	TOTAL (a)	0	0	0	0	0	0	0	0	0	0	0	1,
AILS C	DF WRITE-INS												
	Miscellaneous Tax, Licenses and Fees							.					
02.													
103.													
	Summary of remaining write-ins for Line 34 from overflow page	0	0	0	0	0	0	0	0	0	0	0	
	Totals (Lines 3401 through 3403 Plus 3498) (Line 34 above)	0	0	0	0		0	0		0	0		1.



NAIC Group Code 04725	Gross Premiums, Membership Fees, L	IESS IN THE STAT Including Policy and ess Return Premiums Policies not Taken 2	3 Dividends Paid or Credited to	4 Direct	5 Direct Losses	6	URING THE YEAR	8 Direct Defense and Cost Containment	9 Direct Defense and Cost Containment	10 Direct Defense and Cost Containment	Company Code : 11 Commissions	12
Line of Business	Direct Premiums Written	Direct Premiums Earned	Policyholders on Direct Business	Unearned Premium Reserves	Paid (deducting salvage)	Direct Losses Incurred	Direct Losses Unpaid	Expense	Expense	Expense Unpaid	and Brokerage Expenses	Taxes, Licenses and F
Fire	William	Lamea	Direct Dusiness	110301703	(deddeting salvage)	incurred			incurred	Unpaid	Experises	LICCHSCS and I
Allied lines												
2 Multiple peril crop												
Federal flood												
Private crop												
5 Private flood												
Farmowners multiple peril												
Homeowners multiple peril												
Commercial multiple peril (non-liability portion)												
						(352,846)	619.266		(446,630)			
Commercial multiple peril (liability portion) Mortgage guaranty						(332,040)		20,403				
Mortgage guaranty Ocean marine												
Inland marine Financial guaranty												
Medical professional liability												
Earthquake												
Group accident and health (b)												
Credit A & H (group and individual)												
Collectively renewable A & H (b)												
Non-cancelable A & H (b)												
Guaranteed renewable A & H (b)												
Non-renewable for stated reasons only (b)												
6 Other accident only												
Medicare Title XVIII exempt from state taxes or fees												
All other A & H (b)												
B Federal Employees Health Benefits Plan premium (b)												
Workers' compensation						(410,902)						
Other liability-Occurrence												
Other Liability-Claims-Made												
B Excess workers' compensation												
Products liability						(1.636)			(73)			
Private passenger auto no-fault (personal injury protection)						(, ,			29.910	29,910		
Other private passenger auto liability												
Commercial auto no-fault (personal injury protection)												
Other commercial auto liability					(300)							
Private passenger auto physical damage					(000)	(000)						
Commercial auto physical damage												
Aircraft (all perils)												
Fidelity												
Surety												
Burglary and theft												
Boiler and machinery Credit												
Warranty Aggregate write-ins for other lines of business		0		· · · · · · · · · · · · · · · · · · ·		^	^	^			^	
		0	0	0			0.000.050	4 007 047		U	0	
TOTAL (a) ILS OF WRITE-INS	0	0	0	0	799,636	(427,946)	8,668,958	1,067,247	25,953	965,175	0	(1
ILS OF WRITE-INS 1. Miscellaneous Tax, Licenses and Fees												
			-						·			······(
2			· [•			· [· · · · · · · · · · · · · · · · · ·		·			
3	····	·····	· · · · · · · · · · · · · · · · · · ·	·····		^	· ·····	·····			·	
8. Summary of remaining write-ins for Line 34 from overflow page		0		Ö	<u>0</u>	0	ļ0	<u>0</u>	<u>0</u> -	Ö	<u>0</u>	(1
. Totals (Lines 3401 through 3403 Plus 3498) (Line 34 above) Finance and service charges not included in Lines 1 to 35 \$	0	0	0	0	0	0	0	0	0	0	0	



NAIC Group Code 04725		S IN THE STATE C ncluding Policy and	3	4	5	6	URING THE YEAR	8	9	10	Company Code 2	24295 12
	Membership Fees, Lo and Premiums on	ess Return Premiums Policies not Taken	Dividends Paid	Direct	Direct Losses	Ŭ		Direct Defense and Cost	Direct Defense and Cost	Direct Defense and Cost		
Line of Business	1 Direct Premiums Written	2 Direct Premiums Earned	or Credited to Policyholders on Direct Business	Unearned Premium Reserves	Paid (deducting salvage)	Direct Losses Incurred	Direct Losses Unpaid	Containment Expense Paid	Containment Expense Incurred	Containment Expense Unpaid	Commissions and Brokerage Expenses	Taxes, Licenses and Fee
. Fire	Witten	Lamou	Direct Dusiness	1103011003	(deddeting salvage)	incurred		1 810	incurred	Unpaid	Expenses	
.1 Allied lines												
												•••••
.2 Multiple peril crop												••••••
.3 Federal flood												
.4 Private crop												
.5 Private flood												
. Farmowners multiple peril												
. Homeowners multiple peril												
.1 Commercial multiple peril (non-liability portion)												
.2 Commercial multiple peril (liability portion)												
Mortgage guaranty												
. Ocean marine												
. Inland marine												
. Financial guaranty												••••••
. Medical professional liability												
. Earthquake												
Group accident and health (b)												
. Credit A & H (group and individual)												
.1 Collectively renewable A & H (b).												
.2 Non-cancelable A & H (b)												
3 Guaranteed renewable A & H (b).												•••••
							•					••••••
.5 Other accident only												
.6 Medicare Title XVIII exempt from state taxes or fees												
.7 All other A & H (b)												
.8 Federal Employees Health Benefits Plan premium (b)												
. Workers' compensation							216.755	93				
.1 Other liability-Occurrence.												
.2 Other Liability-Claims-Made.												
.3 Excess workers' compensation												
												••••••
												••••••
1 Private passenger auto no-fault (personal injury protection)												
2 Other private passenger auto liability												
.3 Commercial auto no-fault (personal injury protection)												
.4 Other commercial auto liability												
.1 Private passenger auto physical damage												
.2 Commercial auto physical damage												
Aircraft (all perils)												
Fidelity												
. Surety												
												•••••
							-					
. Credit							-					
Warranty												
Aggregate write-ins for other lines of business		0	0	0	0	0	0	0	0	0	0	
TOTAL (a)	0	0	0	0	9,089	11,693	216,755	93	21,079	24,976	0	(2
ALS OF WRITE-INS					,	,	,					
D1. Miscellaneous Tax, Licenses and Fees												
02.				1								
03.												
 Summary of remaining write-ins for Line 34 from overflow page 		∩	0	<u>^</u>	<u>^</u>	0	0	n	0	0	<u>^</u>	
Totala (Linea 2401 through 2400 Dive 2400) (Line 24	0		0		·0	0	0		0	0	0	
D. Totals (Lines 3401 through 3403 Plus 3498) (Line 34 above) Finance and service charges not included in Lines 1 to 35 \$	0	0	I U	0	. 0	0	. 0	. 0	. 0		0	1



NAIC Group Code 04725	Gross Premiums, I	SS IN THE STATE (ncluding Policy and	3	4	5	6	URING THE YEAR	8	9	10	Company Code 2	12
	Membership Fees, L	ess Return Premiums Policies not Taken 2	Dividends Paid or Credited to	Direct	Direct Losses			Direct Defense and Cost Containment	Direct Defense and Cost Containment	Direct Defense and Cost Containment	Commissions	
Line of Business	Direct Premiums Written	Direct Premiums Earned	Policyholders on Direct Business	Unearned Premium Reserves	Paid (deducting salvage)	Direct Losses Incurred	Direct Losses Unpaid	Expense	Expense	Expense Unpaid	and Brokerage Expenses	Taxes, Licenses and Fe
	vvnuen	Earrieu	Direct Dusiness	Reserves		incurreu			Incurreu	Ulipalu	Expenses	LICENSES and Fe
.1 Allied lines		•••••								•••••		••••••
.2 Multiple peril crop												
.3 Federal flood												
.4 Private crop												
5 Private flood												
. Farmowners multiple peril												
. Homeowners multiple peril												
1 Commercial multiple peril (non-liability portion)												
2 Commercial multiple peril (liability portion)												
Inland marine												
Financial guaranty												
Medical professional liability												
Earthquake												
Group accident and health (b).												
Credit A & H (group and individual)												
1 Collectively renewable A & H (b)												•••••
Collectively renewable A & H (b)												
2 Non-cancelable A & H (b)												
3 Guaranteed renewable A & H (b)												
4 Non-renewable for stated reasons only (b)												
5 Other accident only												
6 Medicare Title XVIII exempt from state taxes or fees												1
 All other A & H (b) Federal Employees Health Benefits Plan premium (b) 	····											
Workers' compensation												
1 Other liability-Occurrence.												
2 Other Liability-Claims-Made												
3 Excess workers' compensation												
Products liability												
1 Private passenger auto no-fault (personal injury protection)												
2 Other private passenger auto liability												
3 Commercial auto no-fault (personal injury protection)												
Commercial auto no-lault (personal injury protection)												
4 Other commercial auto liability												
1 Private passenger auto physical damage												
2 Commercial auto physical damage												
Aircraft (all perils)												
Fidelity												
Surety												
Burglary and theft												
Boiler and machinery												
Credit							•					
Warranty												
Aggregate write-ins for other lines of business		0	0	0	0	0	0	0	0	0	0	
TOTAL (a)	0	0	0	0	0	0	0	0	0	0	0	
ILS OF WRITE-INS												1
1. Miscellaneous Tax, Licenses and Fees												
2.				[[[
12. 13.												
		· · · · · · · · · · · · · · · · · · ·	^	^	·····	^	· · · · · · · · · · · · · · · · · · ·	^		· · · · · · · · · · · · · · · · · · ·	^	
8. Summary of remaining write-ins for Line 34 from overflow page		0	0	ļ0	l0	0		l	0	0	l0	
Totals (Lines 3401 through 3403 Plus 3498) (Line 34 above)	0	0	0	0	. 0	0	I 0	0	0	0	I 0	1



	NAIC Group Code 04725		INESS IN THE STA ncluding Policy and	ATE OF Ohio	4	5	6	URING THE YEAR	2016 8	9	10 NAIC	Company Code 2	24295
		Membership Fees, Le and Premiums on	ess Return Premiums	Dividends Paid or Credited to	Direct	Direct Losses	0		Direct Defense and Cost Containment	Direct Defense and Cost Containment	Direct Defense and Cost Containment	Commissions	12
	Line of Business	Direct Premiums Written	Direct Premiums Earned	Policyholders on Direct Business	Unearned Premium Reserves	Paid (deducting salvage)	Direct Losses	Direct Losses Unpaid	Expense Paid	Expense	Expense	and Brokerage Expenses	Taxes, Licenses and Fee
1.	Fire	willen	Eaineu	Direct Busiliess	Reserves	(deducting salvage)	Incuireu		Faiu	Incurreu	Ulipalu	Expenses	LICENSES and Fee
	Allied lines												
	Multiple peril crop												
	Federal flood												••••••
	Private crop												
	Private flood												
	Farmowners multiple peril												
	Homeowners multiple peril												
	Commercial multiple peril (non-liability portion)					(47)	(47)						
	Commercial multiple peril (liability portion)												
6.	Mortgage guaranty												
8.	Ocean marine												
	Inland marine												
	Financial guaranty												
	Medical professional liability	T				[
	Earthquake												
	Group accident and health (b).												
	Credit A & H (group and individual)												
	Collectively renewable A & H (b)	•											
									•••••		•••••		•••••
5.3	Guaranteed renewable A & H (b)												
5.4	Non-renewable for stated reasons only (b)												
5.5	Other accident only												
	Medicare Title XVIII exempt from state taxes or fees												
5.7	All other A & H (b)												
	Federal Employees Health Benefits Plan premium (b)												
6.	Workers' compensation												
7.1	Other liability-Occurrence												
7.2	Other Liability-Claims-Made												
7.3	Excess workers' compensation												
	Products liability												
9.1	Private passenger auto no-fault (personal injury protection)												
	Other private passenger auto liability												
9.3	Commercial auto no-fault (personal injury protection)												
9.4 9.4	Other commercial auto liability												
9. 4 1.1	Private passenger auto physical damage												
											•••••		•••••
	Commercial auto physical damage												
2.	Aircraft (all perils)												
	Fidelity												
	Surety												
	Burglary and theft												
	Boiler and machinery												
	Credit												
	Warranty												
	Aggregate write-ins for other lines of business	0	0	0	0	0	0	0	0	0	0	0	1,2
5.	TOTAL (a)	0	0	0	0	(47)	3,286	38,972	43	43	25,000	0	1,2
	OF WRITE-INS						/	,			,		
401.	Miscellaneous Tax, Licenses and Fees			<u> </u>				<u> </u>					
402.													
403.													
	Summary of remaining write-ins for Line 34 from overflow page	0	n	0	n	0	0	0	0	0	0	n	
	Totals (Lines 3401 through 3403 Plus 3498) (Line 34 above)	0	······		·······	0							1.2



	NAIC Group Code 04725	Gross Premiums, I	ESS IN THE STATE ncluding Policy and	3	4	5	6	DURING THE YEAR	8	9	10	Company Code 2	12
		Membership Fees, Le and Premiums on	ess Return Premiums	Dividends Paid or Credited to	Direct	Direct Losses			Direct Defense and Cost Containment	Direct Defense and Cost Containment		Commissions	
	Line of Business	Direct Premiums Written	Direct Premiums Earned	Policyholders on Direct Business	Unearned Premium Reserves	Paid (deducting salvage)	Direct Losses Incurred	Direct Losses Unpaid	Expense	Expense	Expense Unpaid	and Brokerage Expenses	Taxes, Licenses and Fee
1.		vrillen	Earned	Direct Business	Reserves	(deducting salvage)	incurred		Paid	Incurred	Unpaid	Expenses	Licenses and Fee
											•••••		
	Multiple peril crop												
	Federal flood									••••••			
	Private crop												
	Private flood										•••••		
	Farmowners multiple peril												
	Homeowners multiple peril												
5.1	Commercial multiple peril (non-liability portion)												
5.2	Commercial multiple peril (liability portion)												
6.	Mortgage guaranty												
	Ocean marine												
	Inland marine												
	Financial guaranty												
11.	Medical professional liability												
12.	Earthquake												
13.	Group accident and health (b)												
14.	Credit A & H (group and individual)												[
15.1	Collectively renewable A & H (b).												
5.2	Non-cancelable A & H (b)												
	Guaranteed renewable A & H (b)												
	Non-renewable for stated reasons only (b)												
	Other accident only												
15.6	Medicare Title XVIII exempt from state taxes or fees												
	All other A & H (b).												
15.8	Federal Employees Health Benefits Plan premium (b)												
17.1	Other liability-Occurrence.										•••••		
17.2	Other Liability-Claims-Made												
17.3	Excess workers' compensation.										•••••		
	Products liability												
19.1	Private passenger auto no-fault (personal injury protection)												
9.2	Other private passenger auto liability												
	Commercial auto no-fault (personal injury protection)												
	Other commercial auto liability												
	Private passenger auto physical damage												
21.2	Commercial auto physical damage												
22.	Aircraft (all perils)												
23.	Fidelity												
	Surety												
26.	Burglary and theft												
	Boiler and machinery												[
	Credit												
	Warranty												
	Aggregate write-ins for other lines of business		0	0	0	0	0	0	0	0	0	0	1.5
	TOTAL (a)	0	0	0	0	0	0	0	0	0	0	0	1.5
ETAILS C	DF WRITE-INS				Ů	ľ		1		0	, in the second	0	1,0
401.	Miscellaneous Tax, Licenses and Fees												1.5
402.		1	[[[[
3403.						[1
	Summary of remaining write-ins for Line 34 from overflow page	0	n	n	n	0	n	0	0	n	0	0	1
	Totals (Lines 3401 through 3403 Plus 3498) (Line 34 above)	0	0	0	0 N	<u> </u>	0	0	0	0	0 N	0 N	1.5
	ance and service charges not included in Lines 1 to 35 \$	0	0	0	0	0	0	0	0	0	0	0	<u>با</u>



NAIC Group Code 04725	Gross Premiums, Membership Fees, L	NESS IN THE STAT Including Policy and Less Return Premiums Policies not Taken	3 Dividends Paid or Credited to	4 Direct	5 Direct Losses	6	PURING THE YEAR	8 Direct Defense and Cost Containment	9 Direct Defense and Cost Containment	10 Direct Defense and Cost Containment	Company Code 2	12
Line of Business	Direct Premiums Written	Direct Premiums Earned	Policyholders on Direct Business	Unearned Premium Reserves	Paid (deducting salvage)	Direct Losses Incurred	Direct Losses Unpaid	Expense Paid	Expense	Expense Unpaid	and Brokerage Expenses	Taxes, Licenses and Fe
Fire	Witten	Lanica	Direct Dusiness	Reserves	(uccuccing sarvage)	meaned		1 010	incurred	Oripaid		LICCHSCS and I
1 Allied lines											[
2 Multiple peril crop											[
3 Federal flood											[
4 Private crop	••••						•				[
											l	
	•••											
Farmowners multiple peril												
Homeowners multiple peril												
1 Commercial multiple peril (non-liability portion)												
2 Commercial multiple peril (liability portion)						(61,266)			(1)		·····	
Mortgage guaranty											l	
Ocean marine												
Inland marine												
Financial guaranty											[
Medical professional liability											1	
Earthquake											[
Group accident and health (b).											[
Credit A & H (group and individual)											[
Cieur A & H (group and individual)												
1 Collectively renewable A & H (b)		-								•••••		
2 Non-cancelable A & H (b)		-		-							·····	
3 Guaranteed renewable A & H (b)												
4 Non-renewable for stated reasons only (b)											·····	
5 Other accident only											·····	
6 Medicare Title XVIII exempt from state taxes or fees												
7 All other A & H (b)												
8 Federal Employees Health Benefits Plan premium (b)												
Workers' compensation					(4)						l	
1 Other liability-Occurrence						63.325	417,015				1	
2 Other Liability-Claims-Made							,	,	,,	,	1	
3 Excess workers' compensation.											[
Products liability							15.348				[
Private passenger auto no-fault (personal injury protection)							10,040				[
											[
2 Other private passenger auto liability					(002)	(002,	/					
3 Commercial auto no-fault (personal injury protection)							-				l	
4 Other commercial auto liability		•									l	-
1 Private passenger auto physical damage											l	
2 Commercial auto physical damage											·····	
Aircraft (all perils)												
Fidelity												
Surety												
Burglary and theft			<u> </u>								l	
Boiler and machinery											1	
Credit			Γ								1	
Credit Warranty			[1				[
Aggregate write-ins for other lines of business	0	0	<u>۸</u>	<u>۸</u>	∩	 ^	0	<u>^</u>	n	n	<u>^</u>	· · · · · · · · · · · · · · · · · · ·
TOTAL (a)		0		0 ^	(686)	25.603	807.618	21.849			0	1
IUTAL (a)		0	0	0	(000)	20,003	010,100	21,049	(14,040)	00,313		+
NLS OF WRITE-INS N. Miscellaneous Tax, Licenses and Fees											1	
		·	· [•••••••••••••••••••••••••••••••			+				t	· [
2		·					· [l	-
3		· · · · · · · · · · · · · · · · · · ·		· ·······	······		· · · · · · · · · · · · · · · · · · ·					
8. Summary of remaining write-ins for Line 34 from overflow page			0	0	0	0	0	0	0	0	0	
9. Totals (Lines 3401 through 3403 Plus 3498) (Line 34 above)	0	0	0	0	0	0	0	0	0	0	(O	1



NAIC Group Code 04725	Gross Premiums, Membership Fees,	SS IN THE STATE Including Policy and Less Return Premiums n Policies not Taken	3 Dividends Paid or Credited to	4 Direct	5 Direct Losses	6	DURING THE YEAR	8 Direct Defense and Cost Containment	9 Direct Defense and Cost Containment	10 Direct Defense and Cost Containment	Company Code 2	12
Line of Business	Direct Premiums Written		Policyholders on Direct Business	Unearned Premium Reserves	Paid (deducting salvage)	Direct Losses Incurred	Direct Losses Unpaid	Expense	Expense	Expense Unpaid	and Brokerage Expenses	Taxes, Licenses and F
Fire	Witten	Lanca	Direct Dusiness	140301703	(deddeting salvage)	incurred		1 1 1 1 1 1	incurred	Oripaid	Experises	LICCHSCS and I
Allied lines												
Multiple peril crop												
Federal flood												
Private crop												
Private flood												
Farmowners multiple peril							-					
							-					
Homeowners multiple peril					(4,000)							
Commercial multiple peril (non-liability portion)					(1,389)							
Commercial multiple peril (liability portion)					(168)							
Mortgage guaranty												
Ocean marine												
Inland marine												
Financial guaranty												
Medical professional liability												
Earthquake												
Group accident and health (b)												
Credit A & H (group and individual)												
Collectively renewable A & H (b)												
Non-cancelable A & H (b)												
Guaranteed renewable A & H (b).												
Non-renewable for stated reasons only (b)												
Other accident only												
Medicare Title XVIII exempt from state taxes or fees												
All other A & H (b)							-					
Federal Employees Health Benefits Plan premium (
					40.505	/4 000 044	744.000	(700)				
Workers' compensation						(1,239,014		(760)	41,015			
Other liability-Occurrence.												
Other Liability-Claims-Made												
Excess workers' compensation												
Products liability												
Private passenger auto no-fault (personal injury pro	ection)											
Other private passenger auto liability												
Commercial auto no-fault (personal injury protection)											
Other commercial auto liability					(400))					
Private passenger auto physical damage					Ì							
Commercial auto physical damage												
Aircraft (all perils)												
Fidelity												
Surety												
Burglary and theft			1									
Boiler and machinery			1									
Credit												
Warranty			1					-				
			·	· · · · · · · · · · · · · · · · · · ·			· · · · · · · · · · · · · · · · · · ·	^		^	^	
Aggregate write-ins for other lines of business	·······	. [······		0	40.000		004.000	(700)	0		Q	1
TOTAL (a)		0	0	0	10,628	(1,061,753) 924,200	(760)	86,553	126,507	0	
S OF WRITE-INS												
. Miscellaneous Tax, Licenses and Fees												
			•									
			· [······		······		·	· [······			
. Summary of remaining write-ins for Line 34 from over			0	0	0	0	l0	0	0	0	0	
Totals (Lines 3401 through 3403 Plus 3498) (Line 3	4 above) 0	0	0	0	0	0	0	0	0	0	0	1



NAIC Group Code 04725	Gross Premiums, I	SS IN THE STATE (Including Policy and	3	4	5	6	URING THE YEAR	8	9	10	Company Code 2	12
	Membership Fees, L and Premiums on 1	ess Return Premiums Policies not Taken 2	Dividends Paid or Credited to	Direct	Direct Losses			Direct Defense and Cost Containment	Direct Defense and Cost Containment	Direct Defense and Cost Containment	Commissions	
Line of Business	Direct Premiums Written	Direct Premiums Earned	Policyholders on Direct Business	Unearned Premium Reserves	Paid (deducting salvage)	Direct Losses Incurred	Direct Losses Unpaid	Expense	Expense	Expense Unpaid	and Brokerage Expenses	Taxes, Licenses and Fee
1. Fire	willen	Edifieu	Direct Busiliess	Reserves		Incurreu		Faiu	incuireu	Ulipaiu	Expenses	LICENSES and Fee
2.1 Allied lines												
							•					••••••
2.3 Federal flood												
2.4 Private crop												
2.5 Private flood												
3. Farmowners multiple peril												
 Homeowners multiple peril 												
5.1 Commercial multiple peril (non-liability portion)												
5.2 Commercial multiple peril (liability portion)									(24,645)			
6. Mortgage guaranty												
3. Ocean marine												
 Inland marine 												
D. Financial guaranty												
Medical professional liability					[1					
2. Earthquake												
3. Group accident and health (b)												
 Gloup accident and health (b) Credit A & H (group and individual) 												
Credit A & H (group and individual)												
5.1 Collectively renewable A & H (b)												
5.2 Non-cancelable A & H (b)												
5.3 Guaranteed renewable A & H (b)												
5.4 Non-renewable for stated reasons only (b)												
5.5 Other accident only												
5.6 Medicare Title XVIII exempt from state taxes or fees												
5.7 All other A & H (b)												
5.8 Federal Employees Health Benefits Plan premium (b)												
6. Workers' compensation						(235,296)	194,464					
7.1 Other liability-Occurrence.						(, , , , ,			4,507	,		
7.2 Other Liability-Claims-Made.												
7.3 Excess workers' compensation.												
3. Products liability												
 Private passenger auto no-fault (personal injury protection) 												
 Other private passenger auto ho-laut (personal injury protection) Other private passenger auto liability 							•					••••••
0.3 Commercial auto no-fault (personal injury protection)												
0.4 Other commercial auto liability												
1.1 Private passenger auto physical damage												
1.2 Commercial auto physical damage												
2. Aircraft (all perils)												
3. Fidelity												
4. Surety												
Burglary and theft												
7. Boiler and machinery												
3. Credit												
D. Warranty												
 Aggregate write-ins for other lines of business 	n	0	0	n	∩	0	0	n	n	0	0	
5. TOTAL (a)	n n	0	n	n	20.398	(176.014)	334,164	13,488	40.133	75.379	۵. ۱	(1,6
TAILS OF WRITE-INS		0	0	0	20,000	(110,014)	007,104	10,400	10,100	10,010	0	(1,0
101. Miscellaneous Tax, Licenses and Fees												
402.												
403.												
.03. 98. Summary of remaining write-ins for Line 34 from overflow page	0	· · · · · · · · · · · · · · · · · · ·	0	^	· · · · · · · · · · · · · · · · · · ·	0	0		0	0	<u>^</u>	
. Summary of remaining white-ins for Line 34 from overflow page		·	0		·0	0		<u>0</u>	0		0	
29. Totals (Lines 3401 through 3403 Plus 3498) (Line 34 above)	0	0	0	0	0	0	0	0	0	0	0	1 (1




	NAIC Group Code 04725		S IN THE STATE C	OF South Carolina	4	5		DURING THE YEAR	2016 8	9	10 NAIC	Company Code	24295
		Membership Fees, L	ess Return Premiums Policies not Taken 2	Dividends Paid or Credited to	Direct	Direct Losses	0		Direct Defense and Cost Containment	Direct Defense and Cost Containment	Direct Defense and Cost Containment	Commissions	12
	Line of Business	Direct Premiums Written	Direct Premiums Earned	Policyholders on Direct Business	Unearned Premium Reserves	Paid (deducting salvage)	Direct Losses Incurred	Direct Losses Unpaid	Expense	Expense	Expense Unpaid	and Brokerage Expenses	Taxes, Licenses and Fe
1. Fire		Windon	Lamea	Direct Dubiness	10001700	(deddolling balvage)	induired			Intodified	Onpaid	Experioed	Elocitoco ana i c
	d lines												
	iple peril crop												
					-								-
	eral flood												
	ate crop												
	ate flood												
	nowners multiple peril												
	neowners multiple peril												
	nmercial multiple peril (non-liability portion)												
	nmercial multiple peril (liability portion)												
6. Mort	tgage guaranty												
8. Ocea	an marine												
	nd marine			l									
10. Fina	incial guaranty												
	lical professional liability												
	hquake												
	up accident and health (b).												
	dit A & H (group and individual)				-								
	ectively renewable A & H (b)												-
	-cancelable A & H (b)												
	ranteed renewable A & H (b)												
	-renewable for stated reasons only (b)												
15.5 Othe	er accident only												
15.6 Med	licare Title XVIII exempt from state taxes or fees												
15.7 All o	other A & H (b)												
15.8 Fede	eral Employees Health Benefits Plan premium (b)												
16. Wor	kers' compensation												
	er liability-Occurrence						13.333	155.890			43.146		
17.2 Othe	er Liability-Claims-Made												
17.2 Oune	ess workers' compensation.												-
	ducts liability				-								
	ate passenger auto no-fault (personal injury protection)												
19.2 Othe	er private passenger auto liability												
19.3 Com	nmercial auto no-fault (personal injury protection)												
19.4 Othe	er commercial auto liability												
21.1 Priva	ate passenger auto physical damage												
21.2 Com	nmercial auto physical damage												
22. Aircr	raft (all perils)												
23. Fide	lity												
24. Sure													
	plary and theft												
	er and machinery												
28. Crec				[
	rantv												
	regate write-ins for other lines of business	0	0	n	<u>^</u>	0		n	0	<u>^</u>	Δ.	<u>۸</u>	
	AL (a)				0	0	13.333	155.890	42,910	50.000	43.146	U	2,3
ETAILS OF WE		0	0	0	0	0	13,333	100,690	42,910	50,000	43,140	0	2,3
	ellaneous Tax, Licenses and Fees												2.3
	,	+			·					· [
						·							
403			······		· · · · · · · · · · · · · · · · · · ·								
498. Sum	mary of remaining write-ins for Line 34 from overflow page		0	0	0	0	0	·0	0	ļ0	·····.0	0	
199. Tota	als (Lines 3401 through 3403 Plus 3498) (Line 34 above)	0	0	I 0	0	I 0	0	0	0	I 0	0	۱ <u>۱</u>	2,



NAIC Group Code (04725		S IN THE STATE (ncluding Policy and	DF South Dakota	4	5	6 D	URING THE YEAR	2016 8	9	10 NAIC	Company Code 2	24295 12
		Membership Fees, Le	ess Return Premiums Policies not Taken 2	Dividends Paid or Credited to	Direct	Direct Losses	0		Direct Defense and Cost Containment	Direct Defense and Cost Containment	Direct Defense and Cost Containment	Commissions	12
Line of Bus		Direct Premiums Written	Direct Premiums Earned	Policyholders on Direct Business	Unearned Premium Reserves	Paid (deducting salvage)	Direct Losses Incurred	Direct Losses Unpaid	Expense	Expense	Expense	and Brokerage Expenses	Taxes, Licenses and Fee
1. Fire	siness	vvnuen	Earned	Direct Business	Reserves	(deducting salvage)	Incurred		Palu	Incurred	Unpaid	Expenses	Licenses and Fe
2.2 Multiple peril crop													
Homeowners multiple peril													
5.1 Commercial multiple peril (non-l	liability portion)												
5.2 Commercial multiple peril (liabili	ity portion)												
6. Mortgage guaranty	••• •												
8. Ocean marine													
0. Financial guaranty													
1. Medical professional liability													
2. Earthquake													
 Group accident and health (b) 													
	ual)												
)												
5.2 Non-cancelable A & H (b)													
5.3 Guaranteed renewable A & H (t)	ס)												
5.4 Non-renewable for stated reaso	ns only (b)												
5.5 Other accident only													
5.6 Medicare Title XVIII exempt from	m state taxes or fees												
5.7 All other A & H (b)													
5.8 Federal Employees Health Ben	efits Plan premium (b)												
	(- <i>)</i>												
7.1 Other liability-Occurrence													
7.2 Other Liability-Claims-Made													
7.3 Excess workers' compensation.													
8. Products liability	(
9.1 Private passenger auto no-fault	(personal injury protection)												
9.2 Other private passenger auto lia	ability												
9.3 Commercial auto no-fault (perso	onal injury protection)												
9.4 Other commercial auto liability .													
1.1 Private passenger auto physica	I damage												
1.2 Commercial auto physical dama	age							.					
2. Aircraft (all perils)													
Fidelity													
										l			
7. Boiler and machinery						[1					
· · · · · · · · · · · · · · · · · · ·						[1					
0. Warranty													
4. Aggregate write-ins for other lin	es of husiness	n	n .	0	<u> </u>	∩	0	n	∩	0	0	∩	
5. TOTAL (a)			0 ^	0 ^	0 ^		U	0	0		0	U	2.3
TAILS OF WRITE-INS		0	0	0	0	0	0	0	0	0	0	0	Z,0
401. Miscellaneous Tax, Licenses an	d Fees												2.3
	u 1 663												Z, 3
402.								· ·····					
403.						·····		· [·····	
498. Summary of remaining write-ins	for Line 34 from overflow page		0	0	0	<u>0</u>	0	0	0	0	0	0	
499. Totals (Lines 3401 through 340)	3 Plus 3498) (Line 34 above)	0	0	0	0	0	0	0	0	0	I 0	0	2.3

(b) For health business on indicated lines report: Number of persons insured under PPO managed care products



10. Financial guaranty 11. Medical professional liability 12. Earthquake 13. Group accident and health (b) 14. Credit A & H (group and individual) 15.1 Collectively renewable A & H (b) 15.2 Non-cancelable A & H (b) 15.3 Guaranteed renewable A & H (b) 15.4 Non-renewable for stated reasons only (15.5 Other accident only 15.6 Medicare Title XVIII exempt from state ta 15.7 All other A & H (b) 15.8 Federal Employees Health Benefits Plant 16. Workers' compensation 17.1 Other Liability-Claims-Made 17.3 Excess workers' compensation 18. Products liability 19.1 Private passenger auto no-fault (personal injur 19.2 Other private passenger auto liability 19.3 Commercial auto no-fault (personal injur 19.4 Other commercial auto physical damage 21.1 Private passenger auto physical damage 21.2 Commercial auto physical damage 22. Aircraft (all perils)	oup Code 04725	BUSINE	ESS IN THE STATE		OF PREMIUMS AI	ND LOSSES (Statu		URING THE YEAR	2016		NAIC	Company Code	24295
1. Fire 2.1 Allied lines 2.2 Multiple peril crop 2.3 Federal flood 2.4 Private crop 2.5 Private flood 3. Farmowners multiple peril 4. Horneowners multiple peril (non-liability perion 5.1 Commercial multiple peril (non-liability perion 6. Mortgage guaranty 8. Ocean marine 9. Inland marine 10. Financial guaranty 11. Medical professional liability 12. Earthquake 13. Group accident and health (b) 14. Credit A & H (group and individual) 15.1 Collectively renewable A & H (b) 15.2 Non-cnewable for stated reasons only (15.3 Guaranteed renewable A & H (b) 15.4 Non-renewable for stated reasons only (15.5 Other accident only 15.6 Medicare Title XVIII exempt from state ta ta ta ta ta ta ta ta ta ta ta ta ta		Membership Fees, L	Including Policy and ess Return Premiums Policies not Taken	3 Dividends Paid	4 Direct	5 Direct Losses	6	7	8 Direct Defense and Cost	9 Direct Defense and Cost	10 Direct Defense and Cost	11	12
1. Fire 2.1 Allied lines 2.2 Multiple peril crop 2.3 Federal flood 2.4 Private crop 2.5 Private flood 3. Farmowners multiple peril 4. Horneowners multiple peril (non-liability perion 5.1 Commercial multiple peril (iability portion 6. Mortgage guaranty 8. Ocean marine 9. Inland marine 10. Financial guaranty 11. Medical professional liability 12. Earthquake 13. Group accident and health (b) 14. Credit A & H (group and individual) 15.1 Collectively renewable A & H (b) 15.2 Non-cancelable A & H (b) 15.3 Guaranteed renewable A & H (b) 15.4 Non-renewable for stated reasons only (15.5 Other accident only 15.6 Medicare Title XVIII exempt from state ta ta ta ta ta ta ta ta ta ta ta ta ta	Line of Rusinger	1 Direct Premiums Written	2 Direct Premiums Earned	or Credited to Policyholders on Direct Business	Unearned Premium Reserves	Paid (deducting salvage)	Direct Losses Incurred	Direct Losses Unpaid	Containment Expense Paid	Containment Expense Incurred	Containment Expense Unpaid	Commissions and Brokerage Expenses	Taxes, Licenses and Fees
2.1 Allied lines 2.2 Multiple peril crop 2.3 Federal flood 2.4 Private crop 2.5 Private flood 3. Farmowners multiple peril 4. Homeowners multiple peril 5.1 Commercial multiple peril (non-liability portion 6. Mortgage guaranty 8. Ocean marine 9. Inland marine 10. Financial guaranty 11. Medical professional liability 12. Earthquake 13. Group accident and health (b). 14. Credit A & H (group and individual) 15.1 Collectively renewable A & H (b). 15.2 Non-cancelable A & H (b). 15.3 Guaranteed renewable A & H (b). 15.4 Non-renewable for stated reasons only (15.5 Other accident only 15.6 Medicare Title XVIII exempt from state to the stated reasons only (15.7 All other A & H (b). 15.8 Federal Employees Health Benefits Plan 16. Workers' compensation 17.1 Other Liability-C	Life of Busilless	whiteh	Earneu	Direct Dusiness	Reserves	(ueuucung salvage)	Incuireu			Incurreu	Ulipaiu	Expenses	LICENSES and Fees
2.2 Multiple peril crop 2.3 Federal flood 2.4 Private crop 2.5 Private flood 3. Farmowners multiple peril 4. Homeowners multiple peril 5.1 Commercial multiple peril (non-liability portion 6. Mortgage guaranty 8. Ocean marine 9. Inland marine 10. Financial guaranty 11. Medical professional liability 12. Earthquake 13. Group accident and health (b) 14. Credit A & H (group and individual) 15.1 Collectively renewable A & H (b) 15.2 Non-cancelable A & H (b) 15.3 Guaranteed renewable A & H (b) 15.4 Non-renewable for stated reasons only (15.5 Other accident only 15.6 Medicare Title XVIII exempt from state ta 15.7 All other A & H (b) 15.8 Federal Employees Health Benefits Plan 16. Workers' compensation 17.1 Other Liability-Claims-Made 17.2 Other rivate passenger auto no-f													
 2.3 Federal flood 2.4 Private crop 2.5 Private flood 3. Farmowners multiple peril 4. Homeowners multiple peril 5.1 Commercial multiple peril (liability portion 6. Mortgage guaranty 8. Ocean marine 9. Inland marine 10. Financial guaranty 11. Medical professional liability 12. Earthquake 13. Group accident and health (b) 14. Credit A & H (group and individual) 15.1 Collectively renewable A & H (b) 15.2 Non-cancelable A & H (b) 15.3 Guaranteed renewable A & H (b) 15.4 Non-renewable for stated reasons only (15.5 Other accident only 15.6 Medicare Title XVIII exempt from state ta 17.1 Other Liability 18. Products liability 19.1 Private passenger auto no-fault (personal injur 19.1 Private passenger auto inability 19.3 Commercial auto inability 19.4 Other commercial auto liability 20.4 Commercial auto liability 21.1 Private passenger auto inability 22. Aircraft (all perils) 23. Fidelity 24. Surety 26. Burglary and theft 27. Boiler and machinery 28. Credit 30. Warranty 3401. Miscel laneous Tax, Licenses and Fees 													
2.4 Private crop 2.5 Private flood 3. Farmowners multiple peril 4. Homeowners multiple peril (inability period) 5.1 Commercial multiple peril (inability period) 6. Mortgage guaranty 8. Ocean marine 9. Inland marine 10. Financial guaranty 11. Medical professional liability 12. Earthquake 13. Group accident and health (b) 14. Credit A & H (group and individual) 15.1 Collectively renewable A & H (b) 15.2 Non-cancelable A & H (b) 15.3 Guaranteed renewable for stated reasons only (15.4 Non-renewable for stated reasons only (15.5 Other accident only 15.6 Medicare Title XVIII exempt from state ta 15.7 All other A & H (b) 15.8 Federal Employees Health Benefits Plant 16. Workers' compensation 17.1 Other Liability-Claims-Made 17.3 Excess workers' compensation 18. Products liability 19.1<													
2.5 Private flood 3. Farmowners multiple peril 4. Homeowners multiple peril 5.1 Commercial multiple peril (non-liability portion 6. Mortgage guaranty 8. Ocean marine 9. Inland marine 10. Financial guaranty 11. Medical professional liability 12. Earthquake 13. Group accident and health (b). 14. Credit A & H (group and individual) 15.1 Collectively renewable A & H (b). 15.2 Non-cancelable A & H (b). 15.3 Guaranteed renewable A & H (b). 15.4 Non-renewable for stated reasons only (15.5 Other accident only 15.6 Medicare Title XVIII exempt from state ta 15.7 All other A & H (b). 15.8 Federal Employees Health Benefits Plan 16. Workers' compensation 17.1 Other Liability-Claims-Made. 17.2 Other roivate passenger auto no-fault (personal injur 19.3 Commercial auto no-fault (personal injur 19.4 Other commercial auto no-faul													
3. Farmowners multiple peril 4. Homeowners multiple peril 5.1 Commercial multiple peril (non-liability portion 6. Mortgage guaranty 8. Ocean marine 9. Inland marine 10. Financial guaranty 11. Medical professional liability 12. Earthquake 13. Group accident and health (b). 14. Credit A & H (group and individual) 15.1 Collectively renewable A & H (b). 15.2 Non-cancelable A & H (b). 15.3 Guaranteed renewable A & H (b). 15.4 Non-renewable for stated reasons only (15.5 Other accident only 15.6 Medicare Title XVIII exempt from state ta 15.7 All other A & H (b). 15.8 Federal Employees Health Benefits Plan 16. Workers' compensation 17.1 Other Liability-Claims-Made 17.3 Excess workers' compensation. 18. Products liability 19.1 Private passenger auto no-fault (personal injur 19.2 Other commercial auto physical damage													
4. Homeowners multiple peril 5.1 Commercial multiple peril (liability portion 5.2 Commercial multiple peril (liability portion 6. Mortgage guaranty 8. Ocean marine 9. Inland marine 10. Financial guaranty 11. Medical professional liability 12. Earthquake 13. Group accident and health (b) 14. Credit A & H (group and individual) 15.1 Collectively renewable A & H (b) 15.2 Non-cancelable A & H (b) 15.3 Guaranteed renewable for stated reasons only (15.4 Non-renewable for stated reasons only (15.5 Other accident only 15.6 Medicare Title XVIII exempt from state ta 15.7 All other A & H (b) 15.8 Federal Employees Health Benefits Plan 16. Workers' compensation 17.1 Other Liability-Claims-Made 17.3 Excess workers' compensation 17.4 Other private passenger auto no-fault (personal injur 19.1 Private passenger auto inability 19.2	-Mala a sol												
5.1 Commercial multiple peril (non-liability period 5.2 Commercial multiple peril (liability portiod 6. Mortgage guaranty 8. Ocean marine 9. Inland marine 10. Financial guaranty 11. Medical professional liability 12. Earthquake 13. Group accident and health (b) 14. Credit A & H (group and individual) 15.1 Collectively renewable A & H (b) 15.2 Non-cancelable A & H (b) 15.3 Guaranteed renewable for stated reasons only (15.4 Non-renewable for stated reasons only (15.5 Other accident only 15.6 Medicare Title XVIII exempt from state to 15.7 All other A & H (b) 15.8 Federal Employees Health Benefits Plan 16. Workers' compensation 17.1 Other Liability-Claims-Made 17.3 Excess workers' compensation 17.4 Other private passenger auto no-fault (personal injur 19.2 Other private passenger auto liability 19.3 Commercial auto physical damage <t< td=""><td></td><td></td><td></td><td></td><td></td><td></td><td></td><td></td><td></td><td></td><td></td><td></td><td></td></t<>													
5.2 Commercial multiple peril (liability portion 6. Mortgage guaranty 8. Ocean marine 9. Inland marine 10. Financial guaranty 11. Medical professional liability 12. Earthquake 13. Group accident and health (b). 14. Credit A & H (group and individual) 15.1 Collectively renewable A & H (b). 15.2 Non-cancelable A & H (b). 15.3 Guaranteed renewable A & H (b). 15.4 Non-renewable for stated reasons only (15.5 Other accident only 15.6 Medicare Title XVIII exempt from state ta 15.7 All other A & H (b). 15.8 Federal Employees Health Benefits Plan 16. Workers' compensation 17.1 Other Liability-Claims-Made. 17.2 Other rubability-Claims-Made. 17.3 Excess workers' compensation 17.4 Private passenger auto no-fault (personal injur 19.3 Commercial auto no-fault (personal injur 19.4 Other commercial auto physical damage 12.2 Air													
6. Mortgage guaranty 8. Ocean marine 9. Inland marine 10. Financial guaranty 11. Medical professional liability 12. Earthquake 13. Group accident and health (b). 14. Credit A & H (group and individual) 15.1 Collectively renewable A & H (b). 15.2 Non-cancelable A & H (b). 15.3 Guaranteed renewable A & H (b). 15.4 Non-renewable for stated reasons only (15.5 Other accident only 15.6 Medicare Title XVIII exempt from state ta 15.7 All other A & H (b). 15.8 Federal Employees Health Benefits Plan 16. Workers' compensation 17.1 Other liability-Claims-Made 17.3 Excess workers' compensation. 18. Products liability 19.1 Private passenger auto no-fault (personal injur 19.2 Other commercial auto physical damage 12.1 Private passenger auto physical damage 12.2 Commercial auto physical damage 12.3 Crideilty	iltiple peril (non-liability portion)												
8. Ocean marine 9. Inland marine 10. Financial guaranty 11. Medical professional liability 12. Earthquake 13. Group accident and health (b) 14. Credit A & H (group and individual) 15.1 Collectively renewable A & H (b) 15.2 Non-cancelable A & H (b) 15.3 Guaranteed renewable A & H (b) 15.4 Non-renewable for stated reasons only (15.5 Other accident only 15.6 Medicare Title XVIII exempt from state ta 15.7 All other A & H (b) 15.8 Federal Employees Health Benefits Plan 16. Workers' compensation 17.1 Other Liability-Claims-Made 17.3 Excess workers' compensation 18. Products liability 19.1 Private passenger auto no-fault (personal injur 19.2 Other commercial auto no-fault (personal injur 19.3 Commercial auto physical damage 12.4 Norteris 13.5 Fidelity 14.6 Derivate passenger auto iability													
9. Inland marine 10. Financial guaranty 11. Medical professional liability 12. Earthquake 13. Group accident and health (b). 14. Credit A & H (group and individual) 15.1 Collectively renewable A & H (b). 15.2 Non-cancelable A & H (b). 15.3 Guaranteed renewable A & H (b). 15.4 Non-renewable for stated reasons only (15.5 Other accident only 15.6 Medicare Title XVIII exempt from state ta 15.7 All other A & H (b). 15.8 Federal Employees Health Benefits Plant 16. Workers' compensation 17.1 Other Liability-Claims-Made. 17.3 Excess workers' compensation. 17.4 Other rowners' auto no-fault (personal injur 19.2 Other private passenger auto liability 19.3 Commercial auto no-fault (personal injur 19.4 Other commercial auto physical damage 21.1 Private passenger auto liability 22.2 Aircraft (all perils) 23. Fidelity 24. Surr													
10. Financial guaranty 11. Medical professional liability 12. Earthquake 13. Group accident and health (b) 14. Credit A & H (group and individual) 15.1 Collectively renewable A & H (b) 15.2 Non-cancelable A & H (b) 15.3 Guaranteed renewable A & H (b) 15.4 Non-renewable for stated reasons only (15.5 Other accident only 15.6 Medicare Title XVIII exempt from state ta 15.7 All other A & H (b) 15.8 Federal Employees Health Benefits Plant 16. Workers' compensation 17.1 Other liability-Occurrence 17.2 Other Liability-Claims-Made 17.3 Excess workers' compensation 18. Products liability 19.1 Private passenger auto no-fault (personal injur 19.2 Other private passenger auto liability 19.3 Commercial auto physical damage 21.1 Private passenger auto physical damage 21.2 Commercial auto physical damage 21.2 Commercial auto physical damage 2													
11. Medical professional liability 12. Earthquake 13. Group accident and health (b). 14. Credit A & H (group and individual) 15.1 Collectively renewable A & H (b). 15.2 Non-cancelable A & H (b). 15.3 Guaranteed renewable A & H (b). 15.4 Non-renewable for stated reasons only (15.5 Other accident only 15.6 Medicare Title XVIII exempt from state ta 15.7 All other A & H (b). 15.8 Federal Employees Health Benefits Plan 16. Workers' compensation 17.1 Other Liability-Claims-Made 17.3 Excess workers' compensation. 18. Products liability 19.1 Private passenger auto no-fault (personal injur 19.1 Private passenger auto physical damage 21.1 Private passenger auto physical damage 21.2 Commercial auto physical damage 21.3 Fidelity 24. Surety 26. Burglary and theft 27. Boiler and machinery 28. Credit													
12. Earthquake 13. Group accident and health (b). 14. Credit A & H (group and individual) 15.1 Collectively renewable A & H (b). 15.2 Non-cancelable A & H (b). 15.3 Guaranteed renewable A & H (b). 15.4 Non-renewable for stated reasons only (15.5 Other accident only 15.6 Medicare Title XVIII exempt from state to 15.7 All other A & H (b). 15.8 Federal Employees Health Benefits Plan 16. Workers' compensation 17.1 Other Liability-Claims-Made. 17.3 Excess workers' compensation. 18. Products liability 19.1 Private passenger auto no-fault (personal injur 19.2 Other commercial auto no-fault (personal injur 19.3 Commercial auto physical damage 12.2 Aircraft (all perils) 23. Fidelity 24. Surety 26. Burglary and theft 27. Boiler and machinery 28. Credit 30. Warranty 34. Aggr	nty												
 Group accident and health (b)													
14. Credit A & H (group and individual) 15.1 Collectively renewable A & H (b). 15.2 Non-cancelable A & H (b). 15.3 Guaranteed renewable A & H (b). 15.4 Non-renewable for stated reasons only (15.5 Other accident only 15.6 Medicare Title XVIII exempt from state ta 15.7 All other A & H (b). 15.8 Federal Employees Health Benefits Plan 16. Workers' compensation 17.1 Other Liability-Claims-Made 17.2 Other Liability-Claims-Made 17.3 Excess workers' compensation. 18. Products liability 19.1 Private passenger auto no-fault (personal injur 19.2 Other commercial auto nability 19.3 Commercial auto physical damage 21.1 Private passenger auto physical damage 22.2 Aircraft (all perils) 23.3 Fidelity 24. Surety 26. Burglary and theft 27. Boiler and machinery 28. Credit 30. Warranty 34.													
 15.1 Collectively renewable A & H (b)	and health (b)												
15.2 Non-cancelable A & H (b)	roup and individual)												
15.2 Non-cancelable A & H (b)	ewable A & H (b)												
15.4 Non-renewable for stated reasons only (15.5 Other accident only 15.6 Medicare Title XVIII exempt from state ta 15.7 All other A & H (b). 15.8 Federal Employees Health Benefits Plan 16. Workers' compensation 17.1 Other Liability-Claims-Made. 17.3 Excess workers' compensation. 18. Products liability 19.1 Private passenger auto no-fault (personal injur 19.2 Other private passenger auto physical damage 21.1 Private passenger auto physical damage 21.2 Commercial auto physical damage 21.3 Fidelity 22.4 Aircraft (all perils) 23. Fidelity 24. Surety 26. Burglary and theft 27. Boiler and machinery 28. Credit 30. Warranty 34. Aggregate write-ins for other lines of bus 37. Diler and machinery 28. TOTAL (a) Detauls of write-ins Marcel Ianeous Tax, Licenses and Fees	e A & H (b)												
15.5 Other accident only 15.6 Medicare Title XVIII exempt from state to 15.7 All other A & H (b). 15.8 Federal Employees Health Benefits Plan 16. Workers' compensation 17.1 Other Liability-Occurrence. 17.2 Other Liability-Claims-Made. 17.3 Excess workers' compensation 18. Products liability 19.1 Private passenger auto no-fault (personal injur 19.2 Other private passenger auto liability 19.3 Commercial auto no-fault (personal injur 19.4 Other commercial auto physical damage 21.2 Commercial auto physical damage 22.3 Fidelity 24. Surety 26. Burglary and theft 27. Boiler and machinery 28. Credit 30. Warranty 34. Aggregate write-ins for other lines of bus 3401. Miscel laneous Tax, Licenses and Fees	newable A & H (b)												
15.6 Medicare Title XVÍI exempt from state ta 15.7 All other A & H (b). 15.8 Federal Employees Health Benefits Plan 16. Workers' compensation 17.1 Other Liability-Claims-Made 17.2 Other Liability-Claims-Made 17.3 Excess workers' compensation 18. Products liability 19.1 Private passenger auto no-fault (personal injur 19.2 Other private passenger auto liability 19.3 Commercial auto no-fault (personal injur 19.4 Other commercial auto liability 21.1 Private passenger auto physical damage 22. Aircraft (all perils) 23. Fidelity 24. Surety 26. Burglary and theft 27. Boiler and machinery 28. Credit 30. Warranty 34. Aggregate write-ins for other lines of bus 35. TOTAL (a) DEFAULS OF WRITE-INS 3401.	for stated reasons only (b)												
15.6 Medicare Title XVÍI exempt from state ta 15.7 All other A & H (b). 15.8 Federal Employees Health Benefits Plan 16. Workers' compensation 17.1 Other Liability-Claims-Made. 17.2 Other Liability-Claims-Made. 17.3 Excess workers' compensation 18. Products liability 19.1 Private passenger auto no-fault (personal injur 19.2 Other orivate passenger auto liability 19.3 Commercial auto no-fault (personal injur 19.4 Other commercial auto liability 21.1 Private passenger auto physical damage 21.2 Commercial auto physical damage 22. Aircraft (all perils) 23. Fidelity 24. Surety 26. Burglary and theft 27. Boiler and machinery 28. Credit 30. Warranty 34. Aggregate write-ins for other lines of bus 35. TOTAL (a) DETAILS OF WRITE-INS 3401. Miscel Ianeous Tax, Licenses and Fees	only												
15.7 All other A & H (b)	XVIII exempt from state taxes or fees.												
15.8 Federal Employees Health Benefits Plan 16. Workers' compensation 17.1 Other liability-Occurrence 17.2 Other Liability-Claims-Made 17.3 Excess workers' compensation 18. Products liability 19.1 Private passenger auto no-fault (personal injur 19.2 Other commercial auto no-fault (personal injur 19.3 Commercial auto physical damage 21.1 Private passenger auto physical damage 22. Aircraft (all perils) 23. Fidelity 24. Surety 26. Burglary and theft 27. Boiler and machinery 28. Credit 30. Warranty 34. Aggregate write-ins for other lines of bus 35. TOTAL (a) DETAILS OF WRITE-INS 3401.													
16. Workers' compensation 17.1 Other Liability-Occurrence. 17.2 Other Liability-Claims-Made. 17.3 Excess workers' compensation 18. Products liability 19.1 Private passenger auto no-fault (personal injur 19.2 Other private passenger auto liability 19.3 Commercial auto no-fault (personal injur 19.4 Other commercial auto liability 21.1 Private passenger auto physical damage 22.2 Aircraft (all perils) 23. Fidelity 24. Surety 26. Burglary and theft 27. Boiler and machinery 28. Credit 30. Warranty 34. Aggregate write-ins for other lines of bus 35. TOTAL (a) DETAILS OF WRITE-INS 3401.	(es Health Benefits Plan premium (b)												
17.1 Other liability-Occurrence	ensation							673.757		64.170			
17.2 Other Liability-Claims-Made	Inclurrence												
17.3 Excess workers' compensation. 18. Products liability 19.1 Private passenger auto no-fault (personal 19.2 19.2 Other private passenger auto liability 19.3 Commercial auto no-fault (personal injur 19.4 Other commercial auto liability 19.5 Commercial auto no-fault (personal injur 19.4 Other commercial auto physical damage 21.1 Private passenger auto physical damage 22.2 Aircraft (all perils) 23. Fidelity 24. Surety 26. Burglary and theft 27. Boiler and machinery 28. Credit 30. Warranty 34. Aggregate write-ins for other lines of bus 35. TOTAL (a) DETAILS OF WRITE-INS 3401.													
18. Products liability 19.1 Private passenger auto no-fault (persona 19.2 Other private passenger auto liability 19.3 Commercial auto no-fault (personal injur 19.4 Other commercial auto liability 19.4 Other commercial auto physical damage 21.2 Commercial auto physical damage 22. Aircraft (all perils) 23. Fidelity 24. Surety 26. Burglary and theft 27. Boiler and machinery 28. Credit 30. Warranty 34. Aggregate write-ins for other lines of bus 35. TOTAL (a) DETAILS OF WRITE-INS 3401. Miscel laneous Tax, Licenses and Fees													
19.1 Private passenger auto no-fault (persona 19.2 Other private passenger auto liability 19.3 Commercial auto no-fault (personal injur 19.4 Other commercial auto liability 21.1 Private passenger auto physical damage 22. Aircraft (all perils) 23. Fidelity 24. Surety 26. Burglary and theft 27. Boiler and machinery 28. Credit 30. Warranty 34. Aggregate write-ins for other lines of bus 35. TOTAL (a) DETAILS OF WRITE-INS 3401. Miscel Ianeous Tax, Licenses and Fees													
19.2 Other private passenger auto liability 19.3 Commercial auto no-fault (personal injur 19.4 Other commercial auto liability 19.4 Other commercial auto liability 19.4 Other commercial auto physical damage 21.1 Private passenger auto physical damage 21.2 Commercial auto physical damage 23. Fidelity 24. Surety													
19.3 Commercial auto no-fault (personal injur 19.4 Other commercial auto liability 21.1 Private passenger auto physical damage 21.2 Commercial auto physical damage 22. Aircraft (all perils) 23. Fidelity 24. Surety 26. Burglary and theft 27. Boiler and machinery 28. Credit 30. Warranty 34. Aggregate write-ins for other lines of bus 35. TOTAL (a) DETAILS OF WRITE-INS 3401. Miscel laneous Tax, Licenses and Fees	ger auto no-iaut (personal injury protection)												
19.4 Other commercial auto liability 21.1 Private passenger auto physical damage 21.2 Commercial auto physical damage 22. Aircraft (all perils) 23. Fidelity 24. Surety 26. Burglary and theft 27. Boiler and machinery 28. Credit 30. Warranty 34. Aggregate write-ins for other lines of bus 35. TOTAL (a) DETAILS OF WRITE-INS 3401. Miscel Ianeous Tax, Licenses and Fees	to no foult (norganal injury protection)												
21.1 Private passenger auto physical damage 21.2 Commercial auto physical damage 22. Aircraft (all perils) 23. Fidelity 24. Surety 26. Burglary and theft 27. Boiler and machinery 28. Credit 30. Warranty 34. Aggregate write-ins for other lines of bus 35. TOTAL (a) DETAILS OF WRITE-INS 3401. Miscellaneous Tax, Licenses and Fees													
21.2 Commercial auto physical damage 22. Aircraft (all perils)													
22. Aircraft (all perils) 23. Fidelity 24. Surety 26. Burglary and theft 27. Boiler and machinery 28. Credit 30. Warranty 34. Aggregate write-ins for other lines of bus 35. TOTAL (a) DETAILS OF WRITE-INS 3401. Miscel laneous Tax, Licenses and Fees.			•										
23. Fidelity 24. Surety 26. Burglary and theft 27. Boiler and machinery 28. Credit 30. Warranty 34. Aggregate write-ins for other lines of bus 35. TOTAL (a) DETAILS OF WRITE-INS 3401. Miscellaneous Tax, Licenses and Fees.				· [-								
24. Surety 26. Burglary and theft 27. Boiler and machinery 28. Credit 30. Warranty 34. Aggregate write-ins for other lines of bus 35. TOTAL (a) DETAILS OF WRITE-INS 3401. Miscellaneous Tax, Licenses and Fees.					-								
26. Burglary and theft 27. Boiler and machinery 28. Credit 30. Warranty 34. Aggregate write-ins for other lines of bus 35. TOTAL (a) DETAILS OF WRITE-INS 3401. Miscellaneous Tax, Licenses and Fees.						45.000	/						
 Boiler and machinery	~						(5,000)		1,113			
28. Credit													
30. Warranty													
34. Aggregate write-ins for other lines of bus 35. TOTAL (a) DETAILS OF WRITE-INS 3401. 34. Miscellaneous Tax, Licenses and Fees													
35. TOTAL (a) DETAILS OF WRITE-INS 3401. Miscellaneous Tax, Licenses and Fees													
DETAILS OF WRITE-INS 3401. Miscellaneous Tax, Licenses and Fees	e-ins for other lines of business		0	0	0	0	0	0	0	0	0	0	
3401. Miscellaneous Tax, Licenses and Fees		0	0	0	0	75,864	30,488	673,757	4,195	65,283	73,554	0	685
	ax, Licenses and Fees		.										
3403.				<u> </u>									
3498. Summary of remaining write-ins for Line			0	0	0	0	0	0	0	0	0	0	0
3499. Totals (Lines 3401 through 3403 Plus 34 (a) Finance and service charges not included in	401 through 3403 Plus 3498) (Line 34 above)	0	0	0	0	0	0	0	0	0	0	0	685

(a) Finance and service charges not included in Lines 1 to 35 \$

(b) For health business on indicated lines report: Number of persons insured under PPO managed care products



NAIC Group Code 04725	Gross Premiums,	INESS IN THE STA Including Policy and Less Return Premiums	3	4	5	D	URING THE YEAR	2016 8 Direct Defense and	9 Direct Defense and	10 Direct Defense and	Company Code :	2 4295
	and Premiums or 1	Policies not Taken 2	Dividends Paid or Credited to	Direct	Direct Losses			Cost Containment	Cost Containment	Cost Containment	Commissions	
Line of Business	Direct Premiums Written	Direct Premiums Earned	Policyholders on Direct Business	Unearned Premium Reserves	Paid (deducting salvage)	Direct Losses Incurred	Direct Losses Unpaid	Expense Paid	Expense Incurred	Expense Unpaid	and Brokerage Expenses	Taxes, Licenses and Fe
. Fire	Whiteh	Lamou	Direct Dusiriess	110301703	(deddeling salvage)	Incurred		1 010	incurred	Onpaid		LICCHSCS and I C
.1 Allied lines												
.2 Multiple peril crop												
.3 Federal flood												
.4 Private crop												
.5 Private flood												
. Farmowners multiple peril												
. Homeowners multiple peril												
.1 Commercial multiple peril (non-liability portion)												
.2 Commercial multiple peril (liability portion)						150.708		305	62.189	162.922		
. Mortgage guaranty	·····											
. Ocean marine												
Inland marine												
. Financial guaranty												
. Medical professional liability												
. Earthquake												
Group accident and health (b)												
. Credit A & H (group and individual)												
.1 Collectively renewable A & H (b)												
.2 Non-cancelable A & H (b).												
												•••••
.3 Guaranteed renewable A & H (b)		•		-								
.4 Non-renewable for stated reasons only (b)												
.5 Other accident only												
.6 Medicare Title XVIII exempt from state taxes or fees												
.7 All other A & H (b)												
.8 Federal Employees Health Benefits Plan premium (b)												
. Workers' compensation							2.696.469	1.301	47.078			
.1 Other liability-Occurrence						.250,000	2,000,100		60.042			
.2 Other Liability-Claims-Made					200,000							
												• • • • • • • • • • • • • • • • • • • •
Products liability												
.1 Private passenger auto no-fault (personal injury protection)												
.2 Other private passenger auto liability												
.3 Commercial auto no-fault (personal injury protection)												
.4 Other commercial auto liability												
.1 Private passenger auto physical damage												
.2 Commercial auto physical damage												
Aircraft (all perils)												
. Fidelity		•										• • • • • • • • • • • • • • • • • • • •
. Surety												•••••
. Burglary and theft												
. Boiler and machinery												
. Credit												
. Warranty												
Aggregate write-ins for other lines of business	0	0	0	0	0	n	0	0	0	n	n	
. TOTAL (a)	0		0	0	357.851	511.794	3.047.735	61.648	169.309	297.661	n	
AILS OF WRITE-INS		0	1	0	007,001	011,704	0,077,700	01,040	100,000	201,001	0	
01. Miscellaneous Tax, Licenses and Fees												
		·		-								
		·	•	-								
03			.	.								
98. Summary of remaining write-ins for Line 34 from overflow page		0	0	0	0	0	0	0	0	0	0	
99. Totals (Lines 3401 through 3403 Plus 3498) (Line 34 above)	0	0	1 0	0	0	0	0	0	0	0	0	

(a) Finance and service charges not included in Lines 1 to 35 \$

(b) For health business on indicated lines report: Number of persons insured under PPO managed care products and number of persons insured under indemnity only products



NAIC Group Code 04725	Gross Premiums,	SINESS IN THE STA	ATE OF Utah 3	4	5	6 6	DURING THE YEAR	8	9	10	Company Code	24295 12
	and Premiums on 1	ess Return Premiums Policies not Taken 2	Dividends Paid or Credited to	Direct	Direct Losses			Direct Defense and Cost Containment	Direct Defense and Cost Containment	Direct Defense and Cost Containment	Commissions	
Line of Business	Direct Premiums Written	Direct Premiums Earned	Policyholders on Direct Business	Unearned Premium Reserves	Paid (deducting salvage)	Direct Losses Incurred	Direct Losses Unpaid	Expense Paid	Expense Incurred	Expense Unpaid	and Brokerage Expenses	Taxes, Licenses and F
. Fire	whiten	Lameu	Direct Dusiness	TCSCIVES		Incurreu		Faiu	Incuirea	Unpaid	LAPENSES	LICENSES and I
.1 Allied lines												
.2 Multiple peril crop												
							-					
.4 Private crop												
.5 Private flood												
. Farmowners multiple peril												
. Homeowners multiple peril												
.1 Commercial multiple peril (non-liability portion)												
.2 Commercial multiple peril (liability portion)						(19 , 966))					
. Mortgage guaranty												
. Ocean marine												
. Inland marine												
. Financial guaranty												
. Medical professional liability												
. Earthquake												
. Group accident and health (b)												
. Credit A & H (group and individual)												
							-					
.1 Collectively renewable A & H (b)												
2 Non-cancelable A & H (b)												
.3 Guaranteed renewable A & H (b)												
.4 Non-renewable for stated reasons only (b)												
.5 Other accident only												
.6 Medicare Title XVIII exempt from state taxes or fees												
.7 All other A & H (b)												
.8 Federal Employees Health Benefits Plan premium (b)												
. Workers' compensation					46.142							
.1 Other liability-Occurrence.												
.2 Other Liability-Claims-Made.												
.3 Excess workers' compensation												
. Products liability												
1 Private passenger auto no-fault (personal injury protection)												
.2 Other private passenger auto liability												
.3 Commercial auto no-fault (personal injury protection)												
.4 Other commercial auto liability												
.1 Private passenger auto physical damage												
.2 Commercial auto physical damage												
. Aircraft (all perils)												
. Fidelity												
. Surety												
. Burglary and theft			[
. Boiler and machinery		1										
. Credit												
												-
. Warranty	~	· · · · · · · · · · · · · · · · · · ·		· · · · · · · · · · · · · · · · · · ·		^	· · · · · · · · · · · · · · · · · · ·	^			^	
Aggregate write-ins for other lines of business		0	ŀů	0			104.010				0	
TOTAL (a)	0	0	0	0	46,142	90,845	194,616	2,404	8,373	7,451	0	
AILS OF WRITE-INS												
01. Miscellaneous Tax, Licenses and Fees									· [
02												
03		.										
98. Summary of remaining write-ins for Line 34 from overflow page			0	0	0	0	0	0	0	0	0	
99. Totals (Lines 3401 through 3403 Plus 3498) (Line 34 above)	0	0	۰ I	0	0	0	1	0	0	0	0	1



	NAIC Group Code 04725	Gross Premiums, I	ESS IN THE STAT									Company Code	
		Membership Fees, Le and Premiums on	ess Return Premiums	3 Dividends Paid or Credited to	4 Direct	5 Direct Losses	6	7	8 Direct Defense and Cost Containment	9 Direct Defense and Cost Containment	10 Direct Defense and Cost Containment	11 Commissions	12
	Line of Business	Direct Premiums Written	Z Direct Premiums Earned	Policyholders on Direct Business	Unearned Premium Reserves	Paid (deducting salvage)	Direct Losses Incurred	Direct Losses Unpaid	Expense	Expense	Expense	and Brokerage Expenses	Taxes, Licenses and Fee
1. Fire		vvnuen	Earned	Direct Business	Reserves	(deducting salvage)	Incurred	Direct Losses Onpaid	Palu	Incurred	Unpaid	Expenses	Licenses and Fee
	ed lines												
	Itiple peril crop												
	leral flood												
	/ate crop												
	/ate flood												
	mowners multiple peril												
4. Hor	meowners multiple peril												
5.1 Cor	mmercial multiple peril (non-liability portion)												
5.2 Cor	mmercial multiple peril (liability portion)												
6. Mor	rtgage guaranty												
	ean marine												
	an marine												
0. Fina	ancial guaranty												
	dical professional liability												
	thquake												
	oup accident and health (b)												
 Cre 	dit A & H (group and individual)												
5.1 Coll	lectively renewable A & H (b)												
5.2 Nor	n-cancelable A & H (b)												
5.3 Gua	aranteed renewable A & H (b)												
5.4 Nor	n-renewable for stated reasons only (b).												
	er accident only												
5.5 Oli	dicare Title XVIII exempt from state taxes or fees												
			•••••								•••••		••••••
5.7 All o	other A & H (b)												
	leral Employees Health Benefits Plan premium (b)												
	rkers' compensation												
	er liability-Occurrence												
7.2 Oth	er Liability-Claims-Made												
7.3 Exc	cess workers' compensation												
	ducts liability												
9.1 Priv	/ate passenger auto no-fault (personal injury protection)												
9.2 Oth	er private passenger auto liability												
	mmercial auto no-fault (personal injury protection)												
	er commercial auto liability												
1.1 Priv	/ate passenger auto physical damage												
1.2 Cor	mmercial auto physical damage												
	craft (all perils)												
	elity												
4. Sur	retv												
	glary and theft												
	ler and machinery					[
8. Cre													
	rranty												
u. vva 4. Aqo		· · · · · · · · · · · · · · · · · · ·	^	0	^	^	0	0	^	∩		^	
+. Agg	pregate write-ins for other lines of business			Ô	0		0		Û	0		0	4
5. TO TAILS OF W	IAL (a)	0	0	0	0	0	0	0	0	0	0	0	4
TAILS OF W	/RITE-INS												
	cellaneous Tax, Licenses and Fees												4
402													
403								<u> </u>					
498 Sun	nmary of remaining write-ins for Line 34 from overflow page	0	0	0	0	0	0	0	0	0	0	0	
499 Tot	als (Lines 3401 through 3403 Plus 3498) (Line 34 above)	n	n	0	n	n n	0	n	n	0	n	0	4
	e and service charges not included in Lines 1 to 35 \$		0	0	0	0	0	0	0	0	0	0	4

(b) For health business on indicated lines report: Number of persons insured under PPO managed care products



	NAIC Group Code 04725		NESS IN THE STAT	FE OF Virginia	OF PREMIUMS AN			URING THE YEAR				Company Code	
		Membership Fees, L	Including Policy and ess Return Premiums Policies not Taken	3 Dividends Paid	4 Direct	5 Direct Losses	6	7	8 Direct Defense and Cost	9 Direct Defense and Cost	10 Direct Defense and Cost	11	12
	Line of Business	1 Direct Premiums Written	2 Direct Premiums Earned	or Credited to Policyholders on Direct Business	Unearned Premium Reserves	Paid (deducting salvage)	Direct Losses Incurred	Direct Losses Unpaid	Containment Expense Paid	Containment Expense Incurred	Containment Expense Unpaid	Commissions and Brokerage Expenses	Taxes, Licenses and Fee
1.	Fire	Witten	Lanica	Direct Dusiriess	Reserves		incurred		1 414	incurred	Onpaid	Expenses	
	Allied lines												
	Multiple peril crop												
	Federal flood												
	Private crop												
	Private flood												
	Farmowners multiple peril												
	Homeowners multiple peril												
	Commercial multiple peril (non-liability portion)	••											
5.1	Commercial multiple peril (liability portion)							-					
5.2	Mertagas guaranty												
6. 8.	Mortgage guaranty												
	Financial guaranty										•••••		
	Medical professional liability												
	Earthquake										•••••		
13.	Group accident and health (b).												
14.	Credit A & H (group and individual)												
	Collectively renewable A & H (b)												
	Non-cancelable A & H (b)												
	Guaranteed renewable A & H (b)												
	Non-renewable for stated reasons only (b)												
15.5	Other accident only												
	Medicare Title XVIII exempt from state taxes or fees.												
15.7	All other A & H (b)												
15.8	Federal Employees Health Benefits Plan premium (b)												
16.	Workers' compensation												
17.1	Other liability-Occurrence												
17.2	Other Liability-Claims-Made												
17.3	Excess workers' compensation.												
	Products liability												
	Private passenger auto no-fault (personal injury protection)												
19.2	Other private passenger auto liability												
19.3	Commercial auto no-fault (personal injury protection)												
	Other commercial auto liability												
	Private passenger auto physical damage												
21.2	Commercial auto physical damage												
22.	Aircraft (all perils)												
	Fidelity												
	Surety							-					
											•••••		
	Burglary and theft												
	Boiler and machinery							··			•••••		
	Credit							•					-
	Warranty							·				^	
	Aggregate write-ins for other lines of business		ļ0	0	ļ0	0	0	ļ0	l0	0	0	0	
	TOTAL (a)	0	0	0	0	0	0	0	0	0	0	0	2,2
ETAILS	DF WRITE-INS												
	Miscellaneous Tax, Licenses and Fees												
403.			· [·······			······		·		<u>-</u> -	······		
	Summary of remaining write-ins for Line 34 from overflow page	0	0	l0	0	l0	0	ļ0	0	0	0	0	
499.	Totals (Lines 3401 through 3403 Plus 3498) (Line 34 above) nance and service charges not included in Lines 1 to 35 \$	0	0	0	0	0	0	0	0	0	0	0	2.3



NAIC Group Code 04725	Gross Premiums, Membership Fees, L	SS IN THE STATE Including Policy and Less Return Premiums Policies not Taken	3 Dividends Paid	4 Direct	5 Direct Losses	6	URING THE YEAR	8 Direct Defense and Cost	9 Direct Defense and Cost	10 Direct Defense and Cost	Company Code : 11	12
Line of Business	1 Direct Premiums Written	2 Direct Premiums Earned	or Credited to Policyholders on Direct Business	Unearned Premium Reserves	Paid (deducting salvage)	Direct Losses Incurred	Direct Losses Unpaid	Containment Expense Paid	Containment Expense Incurred	Containment Expense Unpaid	Commissions and Brokerage Expenses	Taxes, Licenses and F
Fire	whiten	Laineu	Direct Dusiriess	116361763	(deducting salvage)	Incurreu		Faiu	incurreu	Olipaiu	LAPENSES	LICENSES and I
1 Allied lines												
2 Multiple peril crop												
i interesting and a second sec		-										
5 Private flood												
Farmowners multiple peril												
Homeowners multiple peril					(125)	(150)						
1 Commercial multiple peril (non-liability portion)					(1,858)	(1,564)						
2 Commercial multiple peril (liability portion)						(405,877)						
Mortgage guaranty												
Ocean marine												
Inland marine												
Financial quaranty			[
Medical professional liability												
Earthquake												
Group accident and health (b)												
Credit A & H (group and individual)												
1 Collectively renewable A & H (b)												
Non-cancelable A & H (b)												
3 Guaranteed renewable A & H (b)												
Non-renewable for stated reasons only (b)												
5 Other accident only												
6 Medicare Title XVIII exempt from state taxes or fees.												
7 All other A & H (b).												
Federal Employees Health Benefits Plan premium (b)		-										
					00.740	(074 540)			(4,000)	44.500		
Workers' compensation						(371,543)			(1,808)			
1 Other liability-Occurrence						(28,506)			163,737	632,797		
2 Other Liability-Claims-Made												
Excess workers' compensation												
Products liability					(205,421)					(23, 195)		
Private passenger auto no-fault (personal injury protection)												
2 Other private passenger auto liability												
Commercial auto no-fault (personal injury protection)												
4 Other commercial auto liability							24					
Private passenger auto physical damage												
Commoroial auto physical damage					(1/9)	(194)						
2 Commercial auto physical damage												
Aircraft (all perils)												
Fidelity												
Surety												
Burglary and theft												
Boiler and machinery												
Credit			L									
Warranty												
Aggregate write-ins for other lines of business	0	0	0	0	0	n	n	Λ	n	Λ	n	
TOTAL (a)		0		0 N	(45,577)		9,166,020	1.053.071	516,007	696.293	0 ^	
IDTAL (a)	0	0		0	(43,377)	113,004	3,100,020	1,000,071	510,007	030,293	0	
1. Miscellaneous Tax, Licenses and Fees												
		·										· [· · · · · · · · · · · · · · · · · ·
2.												
3		·		··			······	<u>-</u>	<u>-</u>			
3. Summary of remaining write-ins for Line 34 from overflow page			J0	0	0	0	0	0	0	0	0	
. Totals (Lines 3401 through 3403 Plus 3498) (Line 34 above)	0	0	I 0	0	0	0	0	0	0	0	0	1

(b) For health business on indicated lines report: Number of persons insured under PPO managed care products



NAIC Group Code 04725	Gross Premiums, Membership Fees, L	SS IN THE STATE Including Policy and ess Return Premiums Policies not Taken	3 Dividends Paid	4 Direct	5 Direct Losses	6 6	DURING THE YEAR	8 Direct Defense and Cost	9 Direct Defense and Cost	10 Direct Defense and Cost	Company Code : 11	24295 12
Line of Business	1 Direct Premiums Written	2 Direct Premiums Earned	or Credited to Policyholders on Direct Business	Unearned Premium Reserves	Paid (deducting salvage)	Direct Losses Incurred	Direct Losses Unpaid	Containment Expense Paid	Containment Expense Incurred	Containment Expense Unpaid	Commissions and Brokerage Expenses	Taxes, Licenses and Fe
. Fire	Wilden	Edition	Direct Dubiness	10001100		mourred		1 010	induricu	onpaid	Expended	Elochoco una re
.1 Allied lines												
.2 Multiple peril crop												
.3 Federal flood												
.4 Private crop												
.5 Private flood												
. Farmowners multiple peril												
Homeowners multiple peril												
.1 Commercial multiple peril (non-liability portion)												
.2 Commercial multiple peril (liability portion)												
Mortgage guaranty												
Ocean marine												
Inland marine												
. Financial guaranty												
. Medical professional liability												
. Earthquake												
Group accident and health (b)												
Credit A & H (group and individual)												
.1 Collectively renewable A & H (b).												
.2 Non-cancelable A & H (b)												
.3 Guaranteed renewable A & H (b).												
.4 Non-renewable for stated reasons only (b)												
.5 Other accident only												
.6 Medicare Title XVIII exempt from state taxes or fees												
.7 All other A & H (b).												
.8 Federal Employees Health Benefits Plan premium (b)												
. Workers' compensation												
.1 Other liability-Occurrence												
.2 Other Liability-Claims-Made												
.3 Excess workers' compensation												
Products liability												
.1 Private passenger auto no-fault (personal injury protection)												
.2 Other private passenger auto liability												
.3 Commercial auto no-fault (personal injury protection)												
.4 Other commercial auto liability												
.1 Private passenger auto physical damage												
.2 Commercial auto physical damage												
. Aircraft (all perils)												
. Fidelity												
. Surety												
. Burglary and theft												
Boiler and machinery												
Credit												
. Warranty												
Aggregate write-ins for other lines of business		0	0	0	0	0	0	0	0	0	0	1,6
. TOTAL (a)	0	0	0	0	0	0	0	0	0	0	0	1,6
AILS OF WRITE-INS												
01. Miscellaneous Tax, Licenses and Fees		.										
02												
03		· [·······	······		· · · · · · · · · · · · · · · · · · ·		· [······	······			
98. Summary of remaining write-ins for Line 34 from overflow page		0	0	0	0	0	0	0	0	0	0	
09. Totals (Lines 3401 through 3403 Plus 3498) (Line 34 above)	0	0	0	0	0	0	0	I 0	0	0	0	1.



	NAIC Group Code 04725	Gross Premiums, I	ESS IN THE STATE ncluding Policy and	3	4	5	6	URING THE YEAR	8	9	10	Company Code 2	12
		Membership Fees, Lo and Premiums on 1	ess Return Premiums Policies not Taken 2	Dividends Paid or Credited to	Direct	Direct Losses			Direct Defense and Cost Containment	Direct Defense and Cost Containment	Direct Defense and Cost Containment	Commissions	
	Line of Business	Direct Premiums Written	Direct Premiums Earned	Policyholders on Direct Business	Unearned Premium Reserves	Paid	Direct Losses Incurred	Direct Losses Unpaid	Expense Paid	Expense Incurred	Expense Unpaid	and Brokerage Expenses	Taxes, Licenses and Fee
1.	Fire	vvnuen	Earned	Direct Business	Reserves	(deducting salvage)	incurred		Palu	incurred	Unpaid	Expenses	Licenses and Fe
	Allied lines												
	Multiple peril crop	••											
	Federal flood										•••••		
	Private crop												
	Private flood												
	Farmowners multiple peril												
	Homeowners multiple peril												
	Commercial multiple peril (non-liability portion)												
	Commercial multiple peril (liability portion)												
	Mortgage guaranty												
	Ocean marine												
	Inland marine												
10. I	Financial guaranty												
11. I	Medical professional liability												
12. I	Earthquake												
13. (Group accident and health (b)												
14. (Credit A & H (group and individual)												
15.1 (Collectively renewable A & H (b).												
15.2 I	Non-cancelable A & H (b)												
	Guaranteed renewable A & H (b)												
	Non-renewable for stated reasons only (b).												
	Other accident only												
15.5	Medicare Title XVIII exempt from state taxes or fees												
											•••••		
15.7	All other A & H (b) Federal Employees Health Benefits Plan premium (b)												
											•••••		
	Workers' compensation												
17.1 (Other liability-Occurrence												
17.2 (Other Liability-Claims-Made												
	Excess workers' compensation												
	Products liability												
19.1 I	Private passenger auto no-fault (personal injury protection)												
9.2	Other private passenger auto liability												
9.3 (Commercial auto no-fault (personal injury protection)												
9.4 (Other commercial auto liability												
21.1	Private passenger auto physical damage												
21.2 (Commercial auto physical damage												
22.	Aircraft (all perils)												
	Fidelity												[
	Surety					[T					[
	Burglary and theft					[
	Boiler and machinery												1
	Credit												1
	Warranty												
	Aggregate write-ins for other lines of business	0	0	0	n	∩	0	∩	0	0	0	∩	
	TOTAL (a)		0	0 ^	0 ^		0 ^		U	U	0 ^	0 ^	2
	F WRITE-INS	0	0	0	0	0	0	0	0	0	0	0	
	Miscellaneous Tax, Licenses and Fees												
								· [
								· [
403.	Oursean of semalating with the fact time of factors and	······		^	· · · · · · · · · · · · · · · · · · ·		·····	·		^			l
498.	Summary of remaining write-ins for Line 34 from overflow page	0	Ö	0	<u>0</u>		0	ļ0	Ö	0	·0	0	
.99.	Totals (Lines 3401 through 3403 Plus 3498) (Line 34 above) ance and service charges not included in Lines 1 to 35 \$	0	0	0	0	I 0	0	I 0	0	0	0	0	1



NAIC Group Code 04725		Gross Premiums, Membership Fees, L	ESS IN THE STAT Including Policy and .ess Return Premiums Policies not Taken 2	3 Dividends Paid or Credited to	4 Direct	5 Direct Losses	6	OURING THE YEAR	8 Direct Defense and Cost Containment	9 Direct Defense and Cost Containment	10	Company Code 2	12
Line of Business		Direct Premiums Written	Direct Premiums Earned	Policyholders on Direct Business	Unearned Premium Reserves	Paid (deducting salvage)	Direct Losses	Direct Losses Unpaid	Expense Paid	Expense	Expense Unpaid	and Brokerage Expenses	Taxes, Licenses and F
Fire		WIIILEII	Lanieu	Direct Dusiriess	116361763	(deducting salvage)	Incurreu		Faiu	Incuireu	Oripaid	Lypenses	LICENSES and I
1 Allied lines													
2 Multiple peril crop													
3 Federal flood													
4 Private crop 5 Private flood													
Homeowners multiple peril													
 Commercial multiple peril (non-liability peril) 	rtion)												
2 Commercial multiple peril (liability portion													
Mortgage guaranty Ocean marine													
Inland marine													
Financial guaranty													
Medical professional liability													
Group accident and health (b).													
Credit A & H (group and individual)													
Collectively renewable A & H (b)													
3 Guaranteed renewable A & H (b)													
Non-renewable for stated reasons only (
5 Other accident only)												
6 Medicare Title XVIII exempt from state ta	kes or tees										• • • • • • • • • • • • • • • • • • • •		•••••
7 All other A & H (b)													
8 Federal Employees Health Benefits Plan	premium (b)												
Workers' compensation													
1 Other liability-Occurrence													
2 Other Liability-Claims-Made													
B Excess workers' compensation													
Products liability													
1 Private passenger auto no-fault (persona	injury protection)												
2 Other private passenger auto liability	, , ,												
3 Commercial auto no-fault (personal iniur)	protection)												
4 Other commercial auto liability	p												
Private passenger auto physical damage													
2 Commercial auto physical damage													
Aircraft (all perils)													
Aircraft (all perils) Fidelity											-		
Surety													
Surety													
Boiler and machinery								•					
Credit													
Warranty													
Aggregate write-ins for other lines of bus	ness	0	0	J0	0	0	0	0	0	0	0	0	
TOTAL (a)		0	0	0	0	0	0	0	0	0	0	0	
ILS OF WRITE-INS													
1. Miscellaneous Tax, Licenses and Fees			.										
2													
3													
8. Summary of remaining write-ins for Line	4 from overflow page	0	0		0		0			0	0	0	
9. Totals (Lines 3401 through 3403 Plus 34	(Line 34 above)	0	0	1	0	0						0	1

(b) For health business on indicated lines report: Number of persons insured under PPO managed care products



0

Line of Business Fire Allied lines Multiple peril crop Federal flood Private crop Private flood Farmowners multiple peril Homeowners multiple peril Commercial multiple peril (non-liability portion) Commercial multiple peril (liability portion) Mortgage guaranty Cocean marine Inland marine Financial guaranty Medical professional liability Earthquake Group accident and health (b). Credit A & H (group and individual) Collectively renewable A & H (b). Non-cancelable A & H (b).	and Premiums or 1 Direct Premiums Written 0 0 0 0	n Policies not Taken 2 Direct Premiums Earned	Dividends Paid or Credited to Policyholders on	Direct	Direct Losses	ļ		Cost	Cost	Cost	1	
Fire Allied lines Multiple peril crop Federal flood Private crop Private flood Farmowners multiple peril Commercial multiple peril Commercial multiple peril (liability portion) Mortgage guaranty Ocean marine Inland marine Financial guaranty Medical professional liability Earthquake Group accident and health (b). Credit A & H (group and individual) Collectively renewable A & H (b).	0 0 0		Direct Business	Unearned Premium Reserves	Paid (deducting salvage)	Direct Losses Incurred	Direct Losses Unpaid	Containment Expense Paid	Containment Expense Incurred	Containment Expense Unpaid	Commissions and Brokerage Expenses	Taxes, Licenses and Fe
Allied lines Multiple peril crop Federal flood Private flood Private flood Farmowners multiple peril Homeowners multiple peril Commercial multiple peril (inon-liability portion) Commercial multiple peril (iniability portion) Mortgage guaranty Ocean marine Inland marine Financial guaranty Medical professional liability Earthquake Group accident and health (b). Credit A & H (group and individual) Collectively renewable A & H (b).			0	0	(doudding curuge)	0	0	0	0	0	0	
Multiple peril crop	0	0	0	0	0	0	0	0	0	0	0	[
Federal flood Private crop Private flood Farmowners multiple peril Homeowners multiple peril (non-liability portion) Commercial multiple peril (liability portion) Mortgage guaranty Ocean marine Inland marine Financial guaranty Medical professional liability Earthquake Group accident and health (b). Credit A & H (group and individual) Collectively renewable A & H (b).		0	0	0	0	0	0	0	0	0	0	[
Private crop Private flood Farmowners multiple peril Homeowners multiple peril (inon-liability portion) Commercial multiple peril (liability portion) Mortgage guaranty Ocean marine Inland marine Financial guaranty Medical professional liability Earthquake Group accident and health (b) Credit A & H (group and individual) Collectively renewable A & H (b)	0	0	0	0	0	0	0	0	0	0	0	[
Private flood Farmowners multiple peril Homeowners multiple peril Commercial multiple peril (inability portion) Mortgage guaranty Ocean marine Inland marine Financial guaranty Medical professional liability Earthquake Group accident and health (b) Credit A & H (group and individual) Collectively renewable A & H (b)	0	0	0	0	0	0	0	0	0	0	0	
Farmowners multiple peril Homeowners multiple peril (non-liability portion) Commercial multiple peril (liability portion) Mortgage guaranty Ocean marine Inland marine Financial guaranty Medical professional liability Earthquake Group accident and health (b) Credit A & H (group and individual) Collectively renewable A & H (b)	0	0	0	0	0	0	0	0	0	0	0	[
Homeowners multiple peril Commercial multiple peril (non-liability portion) Commercial multiple peril (liability portion) Mortgage guaranty Ocean marine Inland marine Financial guaranty Medical professional liability Earthquake Group accident and health (b) Credit A & H (group and individual) Collectively renewable A & H (b).	0	0	0	0	0	0	0	0	0	0	0	
Commercial multiple peril (non-liability portion) Commercial multiple peril (liability portion) Mortgage guaranty Ocean marine Inland marine Financial guaranty Medical professional liability Earthquake Group accident and health (b) Credit A & H (group and individual) Collectively renewable A & H (b)	0	0	0	0		(150)	0	0	0	0	0	[
Commercial multiple peril (liability portion) Mortgage guaranty Ocean marine	0	0	0	0		(3,974)		0	0	0	0	
Mortgage guaranty Ocean marine Inland marine Financial guaranty Medical professional liability Earthquake Group accident and health (b). Credit A & H (group and individual) Collectively renewable A & H (b). Non-cancelable A & H (b).	0	0	0	0		(841,431)	9,803,306		(422,630)		0	
Ocean marine Inland marine Financial guaranty Medical professional liability Earthquake Group accident and health (b) Credit A & H (group and individual) Collectively renewable A & H (b) Non-cancelable A & H (b)	0	0	0	0					(422,000)		0	
Inland marine Financial guaranty Medical professional liability Earthquake Group accident and health (b). Credit A & H (group and individual) Collectively renewable A & H (b)		n	0	0	0	0	0	0	0	0	0	1
Financial guaranty Medical professional liability Earthquake Group accident and health (b) Credit A & H (group and individual) Collectively renewable A & H (b) Non-cancelable A & H (b).		0	0	0	0	0	0	0	0	0	0	[
Medical professional liability Earthquake Group accident and health (b) Credit A & H (group and individual) Collectively renewable A & H (b) Non-cancelable A & H (b).		0	0	0	0	0	0	0	0	0	0	
Earthquake Group accident and health (b). Credit A & H (group and individual). Collectively renewable A & H (b). Non-cancelable A & H (b).		0	0	0	0	0	0	0	0	0	0	
Group accident and health (b). Credit A & H (group and individual) Collectively renewable A & H (b) Non-cancelable A & H (b).		0	0	0	0	0	0	0	0	0	0	
Credit A & H (group and indivídual) Collectively renewable A & H (b) Non-cancelable A & H (b)		0	0	0	0	0	0	0	0	0	0	
Collectively renewable A & H (b) Non-cancelable A & H (b)		0	0	0	0	0	0	0	0			
Non-cancelable A & H (b)			0	0	0	0	0		0			
			0	0	0	0			0			
			0	0		0			0			
			0	0		0			0			
Non-renewable for stated reasons only (b)		0	0	0	0	0			0			
Other accident only	0	0	0	0		0		0	0			
Medicare Title XVIII exempt from state taxes or fee	s0	0	0	0		0		0	0			
All other A & H (b)		0	0	0		0		0	0			
Federal Employees Health Benefits Plan premium	(b)0	0	0	0	······	0	0		0			
Workers' compensation	0	0	0	0		(1,107,152)			1,062,928	2,149,231	0	
Other liability-Occurrence	0	0	0	0			20,873,871		2,835,629	2,543,364		
Other Liability-Claims-Made	0	0	0	0		0		0	0		0	
Excess workers' compensation	0	0	0	0	······	0		0	0		0	
Products liability	0	0	0	0						(118,129)	0	
Private passenger auto no-fault (personal injury pr	tection)0	0	0	0	0	0		0			0	
Other private passenger auto liability	0	0	0	0	(682)	(682)		0	0	0	0	
Commercial auto no-fault (personal injury protection	00	0	0	0		0	0	0	0	0	0	
Other commercial auto liability		0	0	0							0	
Private passenger auto physical damage	0	0		0	(1,334)	(1,395)	0		0	0 /		L
Commercial auto physical damage	0	0	0	0		0		0	0		0	L
Aircraft (all perils)	0	0	0	0	0	0	0	0	0	0	0	
Fidelity		0	0		0		0	0	0	0	0	
Surety		0	0	0	45.000	(5,000)	0	1.113	1.113	0	0	
Burglary and theft		n n	n	n n	0		n l		0	n	n n	
Boiler and machinery		n n	n	0	n n	0	0	0	0	n	n n	
Credit		n n	0	0	0	0	0	0	0	0	n n	1
Warranty		n	0	0	0	0	0	0	0	0	0	1
Aggregate write-ins for other lines of business	 N	n	0	0	0	0	n	0	0	0	n	
TOTAL (a)		n	n	0	3,549,236	47.885	57,284,702	5,224,846	4.438.638	5.536.218	0	129.
LS OF WRITE-INS	0		+		0,040,200	,000	01,207,702	0,227,040	т, тоо, 000	0,000,210		120,0
. Miscellaneous Tax, Licenses and Fees	0	0	0	0	0	0	0	0	0	0	0	
		0							U			
	·····											
Summary of remaining write-ins for Line 34 from o	I	1	T				1	[·····		1		[
 Summary of remaining white-ins for Line 34 from 0 Totals (Lines 3401 through 3403 Plus 3498) (Line 	erflow page											

(a) Finance and service charges not included in Lines 1 to 35 \$

(b) For health business on indicated lines report: Number of persons insured under PPO managed care products

..0 and number of persons insured under indemnity only products

19.GT

SCHEDULE F - PART 1

Assumed Reinsurance as of December 31, Current Year (000 Omitted)

	-			_	Assumed Ke		ecember 31, Curre		, /					
1	2	3	4	5		Reinsurance On		9	10	11	12	13	14	15
Number	NAIC Company Code	Name of Reinsured	Domiciliary Jurisdiction	Assumed Premium	6 Paid Losses and Loss Adjustment Expenses	7 Known Case Losses and LAE	8 Cols. 6 +7	Contingent Commissions Payable	Assumed Premiums Receivable	Unearned Premium	Funds Held By or Deposited With Reinsured Companies	Letters of Credit Posted	Amount of Assets Pledged or Compensating Balances to Secure Letters of Credit	Amount of Assets Pledged or Collateral Held in Trust
Other U.S. Una			24		00		10.1							
23-1502700		BEDIVERE INS CO.	PA NE											
63-0202590 13-2653231	22276 34649	BERKSHIRE HATHAWAY SPECIALTY INS CO CENTRE INS CO	DE											2.600
22-2464174	42471	CRUM & FORSTER INS CO	NJ		(12)									2,000
13-1203170	21350	EMPIRE INS CO	NY		(9)	373								
13-2673100		GENERAL REINS CORP	DE											
53-0075853	22063	GOVERNMENT EMPLOYEES INS CO	MD											
31-0501234	16691	GREAT AMER INS CO.	0H			235								
74-1296673 23-0723970		HIGHLANDS INS CO INSURANCE CO OF N AMER	TXPA											
23-0723970		INSURANCE CO OF IN AMER	PA NY				143							
13-5339725 13-5339725	18341	INSURANCE CORP OF NY	NY											
23-1641984	10219	QBE REINS CORP.	PA				1,037							
23-1740414	22705	R&Q REINS CO	PA				648							
75-0784127		TRANSPORT INS CO	OH											
13-1290712		XL REINS AMER INC	NY		63	1,085	1,148							
0999998 - Oth i	is less thar	affiliated Insurers – Reinsurance for which the n \$100,000	total of Column 8		464	288	751				6			
		S. Unaffiliated Insurers		0	2,344	6,525	8,869	0	0	0	144	0	0	2,600
		Mandatory Pools			-				r	.	1	.		
		NATIONAL WORKERS COMP REINS POOL	NY			1,490	1,490							
C	Column 8 is	ciations – Mandatory Pools – Reinsurance for wh less than \$100,000				115	115		1					
F	acilities	ociations – Mandatory Pools – Pools, Association	ns or Other Similar	0	0	1,605	1,605	0	1	0	0	0	0	0
		Voluntary Pools	107		1 007	0.40	1 007		I	1	<u> </u>	1	1	
AA-9995022 AA-9995022	00000	EXCESS & CAS REINS ASSN EXCESS & CAS REINS ASSN	NY								2			
AA-9995022	00000	GARDEN STATE REINS ASSN	NY PA			1,768 								
AA-9995043	00000	US AIRCRAFT INS GRP	NY											
AA-9995043	00000	US AIRCRAFT INS GRP	NY											
1199998 - Poc	ols and Asso Column 8 is	ciations – Voluntary Pools – Reinsurance for wh less than \$100,000	nich the total of		22	2	24							
1199999 - Poc		ociations - Voluntary Pools - Pools, Association	ns or Other Similar	0		2,855	4,947	0	0	0	2	0	0	0
		ociations – Total Pools and Associations		0	2,091	4,460	6.552	0	1	0	2	0		
0ther Non-U.S.		ostations - Tutai ruuis anu AssuutatiUNS		0	2,091	4,400	0,002	0	1	0	2	0	0	0
		ROYALE BELGE RE.	BEL											
		Insurers - Reinsurance for which the total of	Column 8 is less											
	than \$100,00				32	35	67				46			
1399999 - Tot	tal Other No	on-U.S. Insurers		0	43	1,849	1,892	0	0	0	46	0	0	0
9999999 Tot	tals			0	4,478	12,835	17,313	0	1	0	192	0	0	2,600

SCHEDULE F - PART 2 Premium Portfolio Reinsurance Effected or (Canceled) during Current Year

ID Corpord Code of profibio 0 0 0 0099999 Total Reinsurance Ceded by Portfolio 0 0 0299999 Total Reinsurance Assumed by Portfolio 0 0 0299999 Total Reinsurance Assumed by Portfolio 0 0 0 0 0 0 0 0 0 0 0 0 0 0 0 0 0 0 0			Premium Portiolio Reinsurance Effected or (Canceled)	adding outfolit rout	_	-
ID Company Date of Contract Original Premium 0199999 Total Reinsurance Caded by Pontloio 0 0 0299999 Total Reinsurance Assumed by Pontloio 0 0 029999 Total Reinsurance Assumed by Pontloio 0 0 0 0 0 0 029999 Total Reinsurance Assumed by Pontloio 0 0 0 0 0 0 0 0 0 0 0 0 0 0 0 0 0 0 0 0 0 0 0 0 0 0 0 0 0 0 0 0 0 0 0 0 0 0 0 0 0 0 0 0 0 0 0 0 0 0 0 0 0 0 0 0 0 0 0 0 0 0 0 0 0 0 0 0 0 0 0 0 0 0 0 0 0 0 0 <th>1</th> <th>2</th> <th>3</th> <th>4</th> <th>5</th> <th>6</th>	1	2	3	4	5	6
ID Company Date of Contract Original Premium 0199999 Total Reinsurance Caded by Pontloio 0 0 0299999 Total Reinsurance Assumed by Pontloio 0 0 029999 Total Reinsurance Assumed by Pontloio 0 0 0 0 0 0 029999 Total Reinsurance Assumed by Pontloio 0 0 0 0 0 0 0 0 0 0 0 0 0 0 0 0 0 0 0 0 0 0 0 0 0 0 0 0 0 0 0 0 0 0 0 0 0 0 0 0 0 0 0 0 0 0 0 0 0 0 0 0 0 0 0 0 0 0 0 0 0 0 0 0 0 0 0 0 0 0 0 0 0 0 0 0 0 0 0 <th></th> <th>NAIC</th> <th></th> <th></th> <th></th> <th></th>		NAIC				
Number Code Name of Company Date of Contract Onginal Premium 0 00999991 0 0 0 0 0 0 0099991 101 0						Deineuranee
0 19999 Total Reinsurance Caded by Portfolio 0 0 0	ן ייט	Company				
0 19999 Total Reinsurance Caded by Portfolio 0 0 0	Number	Code	Name of Company	Date of Contract	Original Premium	Premium
	0199999 Tota	Reinsurance	Ceded by Portfolio		0	0
NONE	0200000 Teta	Deineuranee	Assumed by Dertfelie			
	0299999 1018	Reinsurance	Assumed by Politolio		0	0
						l

SCHEDULE F - PART 3

Ceded Reinsurance as of December 31, Current Year (000 Omitted)

1	2	3	4	5	6			iber 31, Curre		rance Recover	rable On				Reinsurar	ce Payable	18	19
	2	3	4	5		7	8	9	10		12	13	14	15	16		10	19
ID Number	NAIC Company Code	Name of Reinsurer	Domiciliary Jurisdiction	Special Code	Reinsurance Premiums Ceded	, Paid Losses	Paid LAE	Known Case Loss Reserves		IBNR Loss		Unearned Premiums	Contingent Commis- sions	Cols. 7 through 14 Totals	Ceded	Other Amounts Due to Reinsurers	Net Amount Recoverable From Reinsurers Cols. 15 - [16 + 17]	Funds Held By Company
		naffiliated Insurers	ourisaletion	0000	ocucu	203303		110301703	110301703	1103011003	110301703	Tremanis	510113	101013	i dyddie	Treinburers		Treduco
06-0237820		ACE PROP & CAS INS CO.	PA		T T	2		18	1					22	0	1		1
36-0719665	19232	ALLSTATE INS CO	IL			0			1	0	0			1	0			
52-2048110		AMERICAN ALT INS CORP	DE							0	0				0			
13-5124990		AMERICAN HOME ASSUR CO	NY			0		9	0					10	0		10	
38-0829210		AMERISURE MUT INS CO	MI			57			0						0			
13-5358230		ARROWOOD IND CO	DE	••••••		0			2	0	0				0			
95-2769926 63-0202590		ASSOCIATED INTL INS CO BERKSHIRE HATHAWAY SPECIALTY INS CO	IL NE	••••••					0	•••••					0			
38-0397420		US BUSINESS OF CANADA LIFE ASSUR CO	NL			2		0	0		0				0			
47-0490411		COLUMBIA CAS CO.		•••••		0		0	0					0	0		0	
36-2114545		CONTINENTAL CAS CO	IL						1						0			
39-0264050		EMPLOYERS INS OF WAUSAU	WI			0		0	0	0	0			0	0		0	
13-1963496		FEDERAL INS CO.	<u>IN</u>		· []	0		0	<u>1</u>					1	0		1	
13-2673100		GENERAL REINS CORP.	DE		· · · · · · · · · · · · · · · · · · ·					0	0			1,277			1,190	
13-5009848 31-0501234		GLOBAL REINS CORP OF AMER GREAT AMER INS CO	NY OH		·	0 42			10	0	0				0			
06-0383750		HARTFORD FIRE IN CO	Оп СТ					130		0	0				0			
23-0723970		INSURANCE CO OF N AMER	PA			(3)									0			
01-0233346		JOHN HANCOCK LIFE INS CO USA	MI	••••••		0		0	0		0				0			
30-0875958		LAMORAK INS CO	PA							0	0				0			
13-4924125		MUNICH REINS AMER INC	DE			(4)		0	0						0			
38-0865250		NATIONAL CAS CO	OH			8			12	0	0			63	0		63	
06-1053492		NEW ENGLAND REINS CORP	CT							0	0				0			
62-0929818		OAKWOOD INS CO	TN			0		0	0					0	0		0	
13-3531373 23-1642962		PARTNERRE INS CO OF NY PENNSYLVANIA MANUFACTURERS ASSOC INS	NY PA	••••••					I	0	0			10	0		10 8	
13-1188550		PUBLIC SERV INS CO.				(0)			1	0	0			24	0		24	
23-1641984		QBE REINS CORP.	PA			246				0	0			324	0			
13-2554270		SOMPO JAPAN INS CO OF AMER	NY							Ö	0				0			
75-1670124		STARR IND & LIAB CO	ТХ			10				0	0				0			
13-1675535		SWISS REINS AMER CORP	NY							213					0			
13-2918573		TOA RE INS CO OF AMER	DE						12	0	0						(35)	
31-4423946		TRANSAMERICA CAS INS CO	OH	••••••		1			6	0	0				0			
13-5616275 75-0784127	19453 	TRANSATLANTIC REINS CO TRANSPORT INS CO	NY OH.	••••••					2	0	0				0			
06-6033504		TRAINSFORT THIS CO	ст		·				0	0	0				0			
06-0566050		TRAVELERS IND CO.	CT			(2) 9				0	0				0			
91-6027360		UNIGARD INS CO.	ŴI	••••••		0		11,165	0		1,799				0			
13-1941868		WESTPORT INS CORP	MO			0		0	0	,	,			0	0		0	
13-1290712		XL REINS AMER INC	NY			4		0	0					4	0		4	
94-1590201		YOSEMITE INS CO	IN					2,571	22		0				0		2,907	
		ed - Other U.S. Unaffiliated Insurers			0	1,572	0	17,863	480	13,219	2,034	0	0	35,168	434	0	34,734	0
Authorized -						A -			-	A · -	-							
AA-9991401		ALASKA WORKERS COMP	AK		+				0	616	0			1,841			1,841	
AA-9991440		RHODE ISLAND WORKERS COMP	RI			0		121	0		0			185				
		ed - Pools - Mandatory Pools			0	36	0	1,312	0	679	0	0	0	2,026	0	0	2,026	0
Authorized -			NY		· · ·	60e		270	100	0	0	1	1	1 260		1	1 000	
		EXCESS & CAS REINS ASSN	INY				^				0		·····	1,260	^		1,260	
Authorized -		ed - Pools - Voluntary Pools			U	090	0	372	193	0	0	1 0	0	1,260	0	0	1,260	0
			DEU		,	(4)		EO	4	0	0	1	1	50		1		
		HANNOVER RUECK SE ed – Other Non-U.S. Insurers	DEU		· · · · · · · · · · · · · · · · · · ·	(1)			I	0	0	·····	·····		0	^		
		ed - Total Authorized			0	(1)	0	19,605	674	v	2,034	0	0		434	0	38,079	
		- Other (Non-U.S.) - Other			U	2,303	0	19,005	0/4	13,09/	2,034	0	0	30,313	434	0	30,079	0
AA-3191178		FITZWILLIAM INS LTD	BMU		18,445			11 075	700		200			16 104		1		
		ized - Affiliates - Other (Non-U.S.) - Other	DIWU		18.445	0	^	11,075 11,075	736 736		280	·····	0		^	^	16,134	
1999999 - 10		1200 - MITTIALES - VLIET (NUT-U.S.) - VLIET			10,440	0	0	11,075	130	4,042	200	. U	0	10,134	0	0	10,134	01,720

SCHEDULE F - PART 3

Ceded Reinsurance as of December 31, Current Year (000 Omitted)

					- OCUCU	Cinsulation	us of Decem	iber 51, Curre										
1	2	3	4	5	6				Reinsur	ance Recover	able On				Reinsuran	ce Payable	18	19
						7	8	9	10	11	12	13	14	15	16	17		
																	Net Amount	
																	Recoverable	Funds Held
																Other		By Company
	NAIC				Reinsurance			Known Case	Known Caso				Contingent	Cols.	Ceded	Amounts	Reinsurers	Under
ID	Company		Domiciliarv	Special	Premiums	Paid	Paid	Loss	LAE	IBNR Loss	IBNR LAE	Unearned	Commis-	7 through 14	Balances	Due to	Cols. 15 -	Reinsurance
Number	Company	Name of Reinsurer	Jurisdiction	Code	Ceded	Losses	LAE		Reserves	Reserves	Reserves	Premiums	sions	Totals	Pavable	Reinsurers	[16 + 17]	Treaties
			Junsaiction	Code				Reserves				Premiums	sions		Payable	Reinsurers		
		rized - Affiliates - Other (Non-U.S.) - Total			18,445	0	0	11,075	736	4,042	280	0	0	16,134	0	0	16,134	51,728
		rized - Affiliates - Total Unauthorized - Affiliates			18,445	0	0	11,075	736	4,042	280	0	0	16,134	0	0	16,134	51,728
		Unaffiliated Insurers															-	
13-2959091																		
13-5460208	25909	UNITRIN PREFERRED INS CO	NY			0		0	0					0			0	
2299999 - T	otal Unautho	rized – Other U.S. Unaffiliated Insurers			0	0	0	29	0	25	0	0	0	54	0	0	54	0
Unauthor i zed																		
AA-1580015	00000	AIOI Nissay Dowa Ins Co Ltd	JPN			0		81	0	65	0			146				
AA-1340085	00000	E S RUECKVÉRSICHERUNGS AKTIENGESELLSCHAFT.	DEU			0		15	0	0	0						15	0
AA-1120580		EXCESS INS CO LTD	GBR						0									0
AA-1340105		GOTHAER VERSICHERUNGSBANK VVAG.	DEU			1		1	0	0				2			2	0
AA-1120980	00000	GICL 2013 Ltd	GBR			0		1	0	0				1			1	0
AA-2230425	00000	IRB BRASIL RESSEGUROS SA	BRA						0	0								0
AA-5420050	00000	KOREAN REINS CO	KOR			0		0		0				0			0	
AA-1121066	00000	NEW ZEALAND REINS CO(UK) LTD	GBR			1		1	0	0				1			1	0
AA-1580065	00000	NISSAN FIRE AND MARINE INS CO LTD	JPN						0									0
AA-1120145	00000	QBE REINS (UK) LTD	GBR			2		2	0	0							4	0
AA-1120013	00000	ROYAL INS (UK) LTD				1			0	0							10	0
AA-1320013	00000	A G F ASSUR GEN DE FRANCE I A R T	FRA			1		1	0	0				2			2	0
AA-1121576	00000	SOMPO JAPAN INS CO OF EUROPE LTD.	GBR					0	0	0				16			16	0
AA-1370021		SWISS RE EUROPE SA	LUX			0		9	2	0	0			11			11	8
		rized – Other Non-U.S. Insurers			0	962	0	183	2	117	0		0	1,201	0	0	1,264	
		rized - Total Unauthorized			18,445	962	0	11,287	738	4,184	280		0	11 , 102	0	0	17,452	
4099999 - T	otal Authoriz	zed, Unauthorized and Certified			18,445	3,265	0	30,892	1,412	18,081	2,314	0	0	55,965	434	0	55,531	51,742
9999999 T	otals				18,445	3,265	0	30,892	1,412	18,081	2,314	0	0	55,965	434	0	55,531	51,742
NOTE: A.	Report the fi	ive largest provisional commission rates included in the	he cedant's reins	urance treatie	es. The comm	ssion rate to l	be reported is	by contract w	ith ceded prer	nium in exces	s of \$50,000:							

22	

1 2 3

	1	2	3
	Name of Reinsurer	Commission Rate	Ceded Premium
1.			
2.			
3.			
4.			
5.			

B. Report the five largest reinsurance recoverables reported in Column 15, due from any one reinsurer (based on-the total recoverables, Line 9999999, Column 15, the amount of ceded premium, and indicate whether the recoverables are due from an affiliated insurer.

	1	2	3	4
	Name of Reinsurer	Total Recoverables	Ceded Premiums	Affiliated
1.	UNIGARD INS CO		0	Yes [] No [X]
2.	FITZWILLIAM		0	Yes [X] No []
3.	YOSEMITE INS CO		0	Yes [] No [X]
4.	ALASKA WORKERS COMP		0	Yes [] No [X]
5.	GENERAL REINS CORP		0	Yes [] No [X]

SCHEDULE F - PART 4

Aging of Ceded Reinsurance as of December 31, Current Year (000 Omitted)

			1 1	Aging of		as of December 31, C						
1	2	3	4		Reins	urance Recoverable or		d Loss Adjustment Exp	enses		12	13
				5			Overdue			11		
					6	7	8	9	10			
												Percentage More
	NAIC										Percentage	Than 120 Days
ID	Company		Domiciliary						Total Overdue	Total Due	Overdue	Overdue Col. 9 /
Number	Code	Name of Reinsurer	Jurisdiction	Current	1 to 29 Days	30 - 90 Days	91 - 120 Days	Over 120 Days	Cols. 6 + 7 + 8 + 9	Cols. 5 + 10	Col. 10/Col. 11	Col. 11
Authorized - 0	ther U.S. Una	affiliated Insurers	· · · ·		, , , , , , , , , , , , , , , , , , , ,	, , , , , , , , , , , , , , , , , , ,		· · · · · · · · · · · · · · · · · · ·				
06-0237820	20699	ACE PROP & CAS INS CO	PA	1	0	0	0	2	2	2		
36-0719665	19232	ALLSTATE INS CO	IL.	.0	0		.0	0		.0		
52-2048110		AMERICAN ALT INS CORP	DE		0	0	0		(5)		(15.6)	
13-5124990		AMERICAN HOME ASSUR CO	NY	0	0	0	0			0		
38-0829210	23396	AMERISURE MUT INS CO		0	0	0	0					
13-5358230		ARROWOOD IND CO	DE	0	0	0	0	0	0	0	0.0	
95-2769926	27189	ASSOCIATED INTL INS CO.	.	5	0	0	0		5			
63-0202590	22276	BERKSHIRE HATHAWAY SPECIALTY INS CO		0	0	0	0		2	2		
38-0397420 47-0490411	80659 	US BUSINESS OF CANADA LIFE ASSUR CO	.	0	0	0	0	0		0	0.0 	0.0
36-2114545		COLOMBIA CAS CO	.	U		0 N	U	0 2	······	U		
39-0264050		EMPLOYERS INS OF WAUSAU		۱۱ ۱	0 N	0 N	0 N	2 ^	2			
13-1963496		FEDERAL INS CO.		0 N	0 N	0 N	0 N	n	0	0 N		
13-2673100		GENERAL REINS CORP	DE	67	0	0	0	395	395			
13-5009848	21032	GLOBAL REINS CORP OF AMER	NY	0		0	0		0	0	0.0	.0.0
31-0501234		GREAT AMER INS CO	OH			0	0					
06-0383750	19682	HARTFORD FIRE IN CO	CT	0	0	0	0					
23-0723970	22713	INSURANCE CO OF N AMER	PA			0	0					
01-0233346	65838	JOHN HANCOCK LIFE INS CO USA	MI	0	0	0	0	0	0	0		0.0
30-0875958	20621	LAMORAK INS CO			0	0	0					
13-4924125	10227	MUNICH REINS AMER INC.	DE	0	0	0	0		(4)	(4)		
38-0865250	11991 41629	NATIONAL CAS CO NEW ENGLAND REINS CORP	OH CT		0	0	0	······/	·······	8		
06 - 1053492 62 - 0929818		OAKWOOD INS CO	.		0	0	0		4			
13-3531373		PARTNERRE INS CO OF NY	NY		0	0	0	0		0		
23-1642962		PENNSYLVANIA MANUFACTURERS ASSOC INS	PA	I		0	0 0	(7)				
13-1188550		PUBLIC SERV INS CO	IL IL	6	0	0	0	4				
23-1641984		QBE REINS CORP.	PA	21	0	0	0			.246		91.4
13-2554270	11126	SOMPO JAPAN INS CO OF AMER	NY									
75-1670124		STARR IND & LIAB CO	ΤΧ	1	0	0	0	9				
13-1675535		SWISS REINS AMER CORP	NY		0	0	0					
13-2918573	42439	TOA RE INS CO OF AMER	DE		0	0	0					
31-4423946	10952	TRANSAMERICA CAS INS CO	OH	0	0	0	0	0	0	1		
13-5616275	19453	TRANSATLANTIC REINS CO	NY	0	0	0	0		0			0.0
75-0784127 06-6033504	33014 19038	TRANSPORT INS CO	. 0H CT	0	0	0	0					
06-0566050		TRAVELERS CAS & SURETY CO	CT	(Z) 10	U	0	U					
91-6027360		UNIGARD INS CO.	UI	ا۲ ۱۷	·····	0	0 ^	(4) ∩	()	9 N		
13-1941868		WESTPORT INS CORP	MO	0 0	0	0	00 N	0 0		0 0	0.0	0.0
13-1290712		XL REINS AMER INC.	NY	4	0	0	0	0	0	4	0.0	0.0
94-1590201		YOSEMITE INS CO				0						
		ed – Other U.S. Unaffiliated Insurers		498	6	0	0		1,074	1,572	68.3	67.9
Authorized - P						-	•	.,	,	.,		
AA-9991401	00000	ALÁSKA WORKERS COMP	AK		0	0	0	0	0	36		0.0
AA-9991440		ALÁSKA WORKERS COMP RHODE ISLAND WORKERS COMP	RI			0				0	0.0	
1099999 - To		ed – Pools – Mandatory Pools		36	0	0	0	0	0	36	0.0	0.0
Authorized - P	ools - Volunt	ary Pools							• • • •			
		EXCESS & CAS REINS ASSN	NY		0	0	0					
		ed – Pools – Voluntary Pools		99	0	0	0	597	597	696	85.7	85.7
Authorized - 0						, v				000		
		HANNOVER RUECK SE	DEU	.0	0	0	.0			(1)		
		ed - Other Non-U.S. Insurers		0		0	0	/ /	(1)	(1)	101.8	101.8
		ed - Total Authorized		633	6	0	0		1,669	2,303	72.5	72.2
		Jnaffiliated Insurers		000		0	0	1,000	1,000	2,000	72.0	12.2
13-2959091	36285	UNITED AMER INS CO	NY	0	0	0	0	0	01	n		.0.0
13-5460208	25909	UNITRIN PREFERRED INS CO	NY		0	n l	0 0	(1)	(1)	0	1,225.2	1,225.2

SCHEDULE F - PART 4

Aging of Ceded Reinsurance as of December 31, Current Year (000 Omitted)

1	2	3	4		Reins	Irance Recoverable or		d Loce Adjustment Eve	00000		40	
								511353		12	13	
				5			Overdue			11		
					6	7	8	9	10			
												Percentage More
	NAIC										Percentage	Than 120 Days
	Company		Domiciliary						Total Overdue	Total Due	Overdue	Overdue Col. 9 /
	Code	Name of Reinsurer	Jurisdiction	Current	1 to 29 Days	30 - 90 Days	91 - 120 Days	Over 120 Days	Cols. $6 + 7 + 8 + 9$	Cols. 5 + 10	Col. 10/Col. 11	Col. 11
		ized - Other U.S. Unaffiliated Insurers		1	0	0	0	(1)	(1)	0	1,225,2	
Unauthorized - Of				· · · · ·	•		•	(1)	(*)	•	• ,==• •=	.,
AA-1580015		AIOI Nissay Dowa Ins Co Ltd	JPN	0	0	0	0	0	0	0	(101.3)	
AA-1340085	00000	E S RUECKVÉRSICHERUNGS AKTIENGESELLSCHAFT	DEU	0			0	0		0		
	00000	EXCESS INS CO LTD.	GBR.	.39		.0						
AA-1340105		GOTHAER VERSICHERUNGSBANK VVAG	DEU	0	0	0	0	1	1	1		
AA-1120980	00000	GICL 2013 Ltd	GBR	0	0	0	0	0	0	0		
AA-2230425		IRB BRASIL RESSEGUROS SA	BRA	0	0	0	0		71	72		
AA-5420050	00000	KOREAN REINS CO	KOR	0	0	0	0	0	0	0	0.0	
AA-1121066	00000	NEW ZEALAND REINS CO(UK) LTD	GBR	0	0	0	0	1	1	1		
AA-1580065	00000	NISSAN FIRE AND MARINE INS CO LTD	JPN	2	0	0	0					
	00000	QBE REINS (UK) LTD	GBR	0	0	0	0	2	2	2		
AA-1120013	00000	ROYAL INS (UK) LTD	GBR	0	0	0	0	1]		
AA-1320013 AA-1121576	00000	A G F ASSUR GEN DE FRANCE I A R T SOMPO JAPAN INS CO OF EUROPE LTD	FRA GBR	0	0	0	0					
AA-1121576		SUMPU JAPAN INS CU UF EUROPE LID	LUX	0	0	0	0	10				
		ized - Other Non-U.S. Insurers	LUA	42	0		0	920	920	962		
		ized - Other Non-U.S. Insurers		42	0	0	0	920	920	962	95.5	95.5
		ed. Unauthorized and Certified		676	0	0	0	2.583	2.589	3.265	95.5 79.3	95.5
4099999 - 1018				070	0	U	0	2,003	Z,009	3,200	19.3	/9.1
												,
]											
				<u></u>								
9999999 Tota	als			676	6	0	0	2,583	2,589	3,265	79.3	79.1

SCHEDULE F - PART 5

Provision for Unauthorized Reinsurance as of December 31, Current Year (000 OMITTED)

							Provision for	Unauthorized Rein	surance as of L	Jecember 31, CL								
1	2	3	4	5	6	7	8	9	10	11	12	13	14	15	16	17	18	19
																		Total Provision
												Total						for Reinsurance
												Collateral		Recoverable		20% of		Ceded to
					Deineurenee								Drovision for					
					Reinsurance							and Offsets	Provision for	Paid Losses		Amount		Unauthorized
					Recoverable	Funds Held		Issuing or			Trust Funds	Allowed (Cols.	Unauthorized	& LAE		In	Provision for	Reinsurers
					All Items	By Company		Confirming			and Other	7+8+10+11+12	Reinsurance	Expenses Over		Dispute	Overdue	(Col. 14 plus
	NAIC	Name			Schedule F	Under	Letters	Bank	Ceded	Miscellaneous	Allowed	but not in	(Col. 6	90 Days past	20% of	Included	Reinsurance	Col. 18 but not
ID	Company	of	Domiciliary	Special	Part 3,	Reinsurance	of	Reference	Balances	Balances	Offset	Excess	Minus	Due not in	Amount	in	(Col. 16 plus	in Excess
Number	Code	Reinsurer	Jurisdiction		Col. 15	Treaties	Credit	Number (a)	Payable	Payable	Items	of Col. 6)	Col. 13)	Dispute	in Col. 15	Column 6	Col. 17)	of Col. 6)
Affiliates - 0			Julisuiciion	Coue	001. 15	Tredues	Credit	Nulliber (a)	Tayable	Гауале			001. 13)	Dispute	11 001. 15	Column o	001. 17)	
ATTITIALES - U	ther (Non-0.	.s.) - Uther										1						
11 0404470	00000		DMU		10,101	54 700						10,101	0		0	0	0	
AA-3191178		FITZWILLIAM INS LTD	BMU										0		U	0	0	0
		es – Other (Non–U.S.) – Othe			16,134	51,728	0	XXX	0			10,101	0	0	0	0	0	0
		es – Other (Non-U.S.) – Tota	al		16,134	51,728	0	XXX	0	0	0		0	0	0	0	0	0
0899999 - Tot	tal Affiliat	es – Total Affiliates			16,134	51,728	0	XXX	0	0	0	16,134	0	0	0	0	0	0
Other U.S. Una	ffiliated Ir	surers			, , ,	· · · ·												
						I												
13-2959091	36285	UNITED AMER INS CO	NY		.54	0			1			0	54	0	n	0	n	54
10 2000001		ONTIED AMEN ING OUL										1				0		
13-5460208	25909	UNITRIN PREFERRED INS CO	NY		0							0	0	(1)	<u>م</u>	0	0	0
			IN T		U		^	VVV	^		^				U			
		S. Unaffiliated Insurers			54	0	0	XXX	0	0	0	0	54	(1)	0	0	0	54
Other Non-U.S.	Insurers																	
		AIOI Nissay Dowa Ins Co																
AA-1580015	00000	Ltd	JPN			0		0001						0	0	0	0	
		E S RUECKVERSICHERUNGS																
AA-1340085	00000	AKT I ENGESELLSCHAFT	DEU			0		0002				15	0	(1)	0	0	0	0
AA-1120580	00000	EXCESS INS CO LTD	GBR			0		0003							17			
		GOTHAER VERSICHERUNGSBANK																
AA-1340105		VVAG.	DEU		2	0	1	0004				1	0	1	0	0	0	1
/// 1010100					£			000 1										
AA-1120980		GICL 2013 Ltd	GBR		1	0	1	0004				1	0	0	0	0	0	0
AA-1120000	00000	010E 2010 Etd	0DN					0004					0			0	0	0
AA-2230425		IRB BRASIL RESSEGUROS SA	BRA		72	0	0					0	72	1	1	14	14	72
AA-2200420	00000	THE BRASTE RESSEGUNUS SA	DINA				0								·······	14	14	
AA-5420050	00000	KOREAN REINS CO	KOR		0	5	0					0	0	0	0	0	0	0
AA-0420000															V	0	0	0
11 1101000		NEW ZEALAND REINS CO(UK)	000			0		0004					0		0	0	0	0
AA-1121066	00000	LTD.	GBR			0		0004					0		0	0	0	0
		NISSAN FIRE AND MARINE INS																
AA-1580065	00000	C0 LTD	JPN			0		0005							65	0	65	
AA-1120145	00000	QBE REINS (UK) LTD	GBR		4	0	3	0004					1	2	0	0	0	1
AA-1120013	00000	ROYAL INS (UK) LTD	GBR		10	0	0					0	10	1	0	0	0	10
		A G F ASSUR GÉN DE FRANCE																
AA-1320013	00000	I A R T	FRA		2	0	2	0004					0	1	0	0	0	
		SOMPO JAPAN INS CO OF					-									-		
AA-1121576		EUROPE LTD	GBR				0									0		
AA-1370021	00000	SWISS RE EUROPE SA	LUX		11	8	0					8	3	0	0	0	0	3
		n-U.S. Insurers			1,264	14	395	ХХХ	0	0	0	402	862	434	87	102	189	1,034
		es and Others			17.452	51.742	395	XXX	0	· · · · · · · · · · · · · · · · · · ·	0		916	433	87	102	189	
1000000 - 100					17,402	51,142	393	ΛΛΛ	0	0	0	10,000	310	433	07	102	103	1,000
												+						
000000 T				+	47 450	FA 740		VVV	^	^	^	40 500	040	400	F 0	400	400	4 000
9999999 Tota					17,452	51,742	395	XXX	0	0	0	16,536	916	433	87	102	189	1,088
1 Amour	ata in dianut	te totaling \$	510	are includ	led in Column 6.													

(a)	Issuing or Confirming Bank Reference Number	Letters of Credit Code	American Bankers Association (ABA) Routing Number	Issuing or Confirming Bank Name	Letters of Credit Amount
. ,		1		Citibank	
		1		JP Morgan	17
		1		Citibank	
		2		Citibank	8
		1		Citibank	

Schedule F - Part 6 - Section 1

Schedule F - Part 6 - Section 2

SCHEDULE F - PART 7

Provision for Overdue Authorized Reinsurance as of December 31, Current Year

4			4	-	ceinsurance as of Decen	~	â	0	10	
1	2	3	4	5	6	/	8	9	10	11
			Reinsurance							
			Recoverable on Paid	Total Reinsurance			Amounts in Col. 4 for	Amounts in Dispute		
	NAIC		Losses and LAE More	Recoverable on Paid			Companies Reporting	Excluded from Col. 4 for		
ID	Company		Than 90 Days Overdue	Losses and Paid LAE	Amounts Received	Col. 4 divided by	less than	Companies Reporting	20% of Amount	Amount Reported in
Number	Code	Name of Reinsurer	(a)	(b)	Prior 90 Davs	(Cols. 5 + 6)	20% in Col. 7	less than 20% in Col. 7	in Col. 9	Col. 8 x 20% + Col. 10
Provision for	Overdue Rein	surance		1 (7						
06-0237820	20699	ACE PROP & CAS INS CO.	1.797	2.419			0	0	0	(
52-2048110	19720	AMERICAN ALT INS CORP.	(4,996)			(15,583)	(4.996)	0	0	(
13-5124990		AMERICAN HOME ASSUR CO	14			1.119	14	0	0	
38-0829210		AMERISURE MUT INS CO.			16.517	77.187	0	0	0	(
95-2769926		ASSOCIATED INTL INS CO.	4,983					0		(
63-0202590	22276	BERKSHIRE HATHAWAY SPECIALTY INS CO.	2,167				0	0	0	0
36-2114545		CONTINENTAL CAS CO.	1,992	2,615						
13-2673100	22039	GENERAL REINS CORP	(54,978)	12.304	0	(446.848)	(54.978)	450.053	90.011	79.015
13-5009848		GLOBAL REINS CORP OF AMER	0	14		0.000	0	0	0	(
31-0501234	16691	GREAT AMER INS CO			885		6.747	0	0	1.349
23-0723970	22713	INSURANCE CO OF N AMER				75.883	0	0	0	, , , , , , , , , , , , , , , , , , , ,
30-0875958	20621	LAMORAK INS CO.			491		0	0	0	(
38-0865250		NATIONAL CAS CO.	7.142	7.843			0	0	0	(
06-1053492		NEW ENGLAND REINS CORP	2.470	31.648	314.788	0.713	2.470	1.436	287	
62-0929818	31208	OAKWOOD INS CO.			,		0	0	0	
13-3531373	10006	PARTNERRE INS CO OF NY.						0	0	12
13-1188550	15059	PUBLIC SERV INS CO.	(5)	(5)			0	0	0	
23-1641984	10219	QBE REINS CORP.					0	0	0	
13-2554270		SOMPO JAPAN INS CO OF AMER.					0	0	0	
75-1670124	38318	STARR IND & LIAB CO				(1.078)				1.767
75-1670124 13-1675535	25364	SWISS REINS AMER CORP	(9,284)			(27.884)	(9,284	0	0	
13-2918573		TOA RE INS CO OF AMER								
31-4423946		TRANSAMERICA CAS INS CO.					0	0		l
75-0784127		TRANSPORT INS CO					0	0	0	
06-0566050		TRAVELERS IND CO						0	0	
13-1290712		XL REINS AMER INC.	0				0	0	0	
94-1590201		YOSEMITE INS CO.	0				0			
AA-9991401		ALASKA WORKERS COMP.	0				0	0	0	l
AA-9991440		RHODE ISLAND WORKERS COMP	0				0	0	0	l
AA-9995022	00000	EXCESS & CAS REINS ASSN					0	0	0	
9999999 T	otals		493.800	1.048.290	438.871	XXX	(64,234)	561.308	112.262	103,131

SCHEDULE F - PART 8

Provision for Overdue Reinsurance as of December 31. Current Year

				Provision for Overdu	e Reinsurance as of	Jecember 31, Curren	t Year				
1	2	3	4	5	6	7	8	9	10	11	12
	NAIC		Reinsurance	Funds Held By					Sum of Cols. 5		Greater of Col. 11 or
ID	Company		Recoverable	Company Under		Ceded Balances	Other Miscellaneous	Other Allowed	through 9 but not in		Schedule F - Part 4
Number	Code	Name of Reinsurer	All Items	Reinsurance Treaties	Letters of Credit	Payable	Balances	Offset Items	Excess of Col. 4	Col. 4 minus Col. 10	Cols. 8 + 9
Provision fo											
06-0237820		ACE PROP & CAS INS CO.							0		
38-0829210	23396	AMERISURE MUT INS CO.							0		
95-2769926		ASSOCIATED INTL INS CO	178,031						0	178,031	
63-0202590	22276	BERKSHIRE HATHAWAY SPECIALTY INS CO	2,167						2.167	0	
36-2114545	20443	CONTINENTAL CAS CO							0		
23-0723970	22713	INSURANCE CO OF N AMER	77,477					.125,360	77.477	0	23,262
30-0875958		LAMORAK INS CO.						- , , , , , , ,	0		
38-0865250	11991	NATIONAL CAS CO.	.63,164						0		
62-0929818		OAKWOOD INS CO.							0	30	30
23-1641984	10219	QBE REINS CORP.								0	
23-1641984 13-2554270	11126	SOMPO JAPAN INS CO OF AMER						····· , · · -	0		
31-4423946		TRANSAMERICA CAS INS CO							0		
75-0784127	33014	TRANSPORT INS CO.									
AA-9995022		EXCESS & CAS REINS ASSN	1,260,121						1,260,121	0	
			,,						,,		, .
									1		
	••						+		+		
									1		
			1	1			· • • • • • • • • • • • • • • • • • • •		1		
										-	
										-	
		<u> </u>		<u> </u>					<u> </u>		
	1]						[
	-	1	1	1			·†		†		
0000000 T		ł	0 407 470		<u>^</u>	<u>^</u>		2 460 405	1 000 005	667.574	1 600 640
9999999 To	วเลเร		2,497,479	0	0	<u>0</u>	0	3,169,465	1,829,905	007,574	1,680,618
						. Total					1,680,618
					2	. Line 1 x .20					336,124

3. Schedule F - Part 7 Col. 11

4. Provision for Overdue Authorized Reinsurance (Lines 2 + 3)

5. Provision for Reinsurance Ceded to Unauthorized Reinsurers (Schedule F - Part 5, Col. 19 x 1000) 6. Provision for Reinsurance Ceded to Certified Reinsurers (Schedule F, Part 6, Section 1, Col. 21 x 1000)

7. Provision for Overdue Reinsurance Ceded to Certified Reinsurers (Schedule F, Part 6, Section 2, Col. 15 x 1000)

103,131

439,255

0

0

1,087,628

1,526,883

8. Provision for Reinsurance (sum Lines 4 + 5 + 6 + 7) (Enter this amount on Page 3, Line 16)

28

SCHEDULE F - PART 9

Restatement of Balance Sheet to Identify Net Credit for Reinsurance

	for Reinsurance		
	1 As Reported (Net of Ceded)	2 Restatement Adjustments	3 Restated (Gross of Ceded)
<u>IS</u> (Page 2, Col. 3)			
Cash and invested assets (Line 12)	174,025,201		
Premiums and considerations (Line 15)			
Reinsurance recoverable on loss and loss adjustment expense payments (Line 16.1)	3,265,128	(3,265,128)	
Funds held by or deposited with reinsured companies (Line 16.2)			
Other assets			
Net amount recoverable from reinsurers			
Protected cell assets (Line 27)	0		
Totals (Line 28)		50 , 738 , 998	239,172,81
ITIES (Page 3)			
Losses and loss adjustment expenses (Lines 1 through 3)			
Taxes, expenses, and other obligations (Lines 4 through 8)	11,028,240 .		
Unearned premiums (Line 9)	0		
Advance premiums (Line 10)	0		
Dividends declared and unpaid (Line 11.1 and 11.2)	0 .		
Ceded reinsurance premiums payable (net of ceding commissions) (Line 12)		(433,919)	
Funds held by company under reinsurance treaties (Line 13)	51,741,932		51,741,93
Amounts withheld or retained by company for account of others (Line 14)	0		
Provision for reinsurance (Line 16)	1,526,883	(1,526,883)	
Other liabilities	16,047,174		16,047,17
Total liabilities excluding protected cell business (Line 26)	131,703,991	50,738,998	182,442,98
Protected cell liabilities (Line 27)	0		
Surplus as regards policyholders (Line 37)	56,729,827	x x x	56,729,82
Totals (Line 38)	188,433,818	50,738,998	239,172,81
	Cash and invested assets (Line 12) Premiums and considerations (Line 15) Reinsurance recoverable on loss and loss adjustment expense payments (Line 16.1) Funds held by or deposited with reinsured companies (Line 16.2) Other assets Net amount recoverable from reinsurers Protected cell assets (Line 27) Totals (Line 28) ITES (Page 3) Losses and loss adjustment expenses (Lines 1 through 3) Taxes, expenses, and other obligations (Lines 4 through 8) Unearned premiums (Line 9) Advance premiums (Line 10) Dividends declared and unpaid (Line 11.1 and 11.2) Ceded reinsurance premiums payable (net of ceding commissions) (Line 12) Funds held by company under reinsurance treaties (Line 13) Amounts withheld or retained by company for account of others (Line 14) Provision for reinsurance (Line 16) Other itabilities Total liabilities excluding protected cell business (Line 26) Protected cell liabilities (Line 27)	(Net of Coded) (Net of Coded) (Net of Coded)	(Net of Coded) Adjustments S (Page 2, Col. 3)

Schedule H - Part 1

Schedule H - Part 2

Schedule H - Part 3

Schedule H - Part 4

Schedule H - Part 5 - Health Claims

SCHEDULE P - PART 1A - HOMEOWNERS/FARMOWNERS

Years in	Pi	emiums Earne	ed		(Los		pense Payme	nts			12
Which	1	2	3				and Cost	Adjusting		10	11	
Premiums Were				Loss Pa	/		t Payments	Payn			Tatal	
Earned				4	5	6	/	8	9	Salvage	Total Net Paid	Number of Claims
and Losses										and	(Cols. 4 - 5	Reported
Were	Direct and		Net	Direct and		Direct and		Direct and		Subrogation		Direct and
Incurred	Assumed	Ceded	(Cols. 1 - 2)	Assumed	Ceded	Assumed	Ceded	Assumed	Ceded	Received	+ 8 - 9)	Assumed
1. Prior	XXX	XXX	XXX	0	0	0	0	0	0	0	0	XXX
2. 2007	1,589	1,524	66	463	453	31	47	226	0	0	221	21
3. 2008	540	544	(5)	51	51	1	6	85	0	0	80	9
4. 2009	0	0	0	0	0	0	0	0	0	0	0	0
5. 2010	0	0	0	0	0	0	0	0	0	0	0	0
6. 2011	0	0	0	0	0	0	0	0	0	0	0	0
7. 2012	0	0	0	0	0	0	0	0	0	0	0	0
8. 2013	0	(9)	9	0	0	0	0	0	0	0	0	0
9. 2014	0	0	0	0	0	0	0	0	0	0	0	0
10. 2015	0	0	0	0	0	0	0	0	0	0	0	0
11. 2016	0	0	0	0	0	0	0	0	0	0	0	0
12. Totals	xxx	XXX	xxx	513	503	32	53	311	0	0	300	XXX

		1 00000	Linneid		Defer	and Coat (Containment I	Inneid		and Other	23	24	25
	Case		Unpaid Bulk +	IBNR		ise and Cost C Basis	Bulk +		21	paid 22			
	13 Direct and Assumed	14 Ceded	15 Direct and Assumed	16 Ceded	17 Direct and Assumed	18 Ceded	19 Direct and Assumed	20 Ceded	Direct and Assumed	Ceded	Salvage and Subrogation Anticipated	Total Net Losses and Expenses Unpaid	Number of Claims Outstanding Direct and Assumed
1	0	0	0	0	0	0	0	0	0	0	0	0	0
2.	0	0	0	0	0	0	0	0	0	0	0	0	0
3.	0	0	0	0	0	0	0	0	0	0	0	0	0
4.	0	0	0	0	0	0	0	0	0	0	0	0	0
5.	0	0	0	0	0	0	0	0	0	0	0	0	0
6.	0	0	0	0	0	0	0	0	0	0	0	0	0
7.	0	0	0	0	0	0	0	0	0	0	0	0	0
8.	0	0	0	0	0	0	0	0	0	0	0	0	0
9.	0	0	0	0	0	0	0	0	0	0	0	0	0
10.	0	0	0	0	0	0	0	0	0	0	0	0	0
11.	0	0	0	0	0	0	0	0	0	0	0	0	0
12.	0	0	0	0	0	0	0	0	0	0	0	0	0

		Total			Loss Expense P				34	Net Bala	nce Sheet
		d Loss Expense			ed/Premiums Ea		Nontabula		Inter-		fter Discount
	26	27	28	29	30	31	32	33	Company	35	36
	Direct and Assumed	Ceded	Net	Direct and Assumed	Ceded	Net	Loss	Loss Expense	Pooling Participation Percentage	Losses Unpaid	Loss Expenses Unpaid
1.	xxx	XXX	xxx	XXX	XXX	xxx	0	0	xxx	0	0
2.			221				0	0	0.0	0	0
3.			80		10.4	(1,707.9)	0	0	0.0	0	0
4.	0	0	0	0.0	0.0	0.0	0	0	0.0	0	0
5.	0	0	0	0.0	0.0	0.0	0	0	0.0	0	0
6.	0	0	0	0.0	0.0	0.0	0	0	0.0	0	0
7.	0	0	0	0.0	0.0	0.0	0	0	0.0	0	0
8.	0	0	0	0.0	0.0	0.0	0	0	0.0	0	0
9.	0	0	0	0.0	0.0	0.0	0	0	0.0	0	0
10.	0	0	0	0.0	0.0	0.0	0	0	0.0	0	0
11.	0	0	0	0.0	0.0	0.0	0	0	0.0	0	0
12.	XXX	XXX	XXX	XXX	XXX	XXX	0	0	xxx	0	0

SCHEDULE P - PART 1B - PRIVATE PASSENGER AUTO LIABILITY/MEDICAL

						\$000 OMITTE	ט)					
Years in	Pi	remiums Earne	ed	Loss and Loss Expense Payments Defense and Cost Adjusting and Other 10 11							12	
Which	1	2	3							10	11	
Premiums				Loss Pa	,		t Payments	,	nents			
Were				4	5	6	7	8	9		Total	Number of
Earned and Losses										Salvage and	Net Paid (Cols. 4 - 5	Claims
Were	Direct and		Net	Direct and		Direct and		Direct and		Subrogation		Reported Direct and
Incurred	Assumed	Ceded	(Cols. 1 - 2)	Assumed	Ceded	Assumed	Ceded	Assumed	Ceded	Received	+ 8 - 9)	Assumed
	2004	2004		(4)	0	0	0	0	0	4	(1)	2007
1. Prior	XXX			(1)	0	0	0	0	0	1	(1)	XXX
2. 2007	56	13	43	0	0	0	0	0	0	0	0	1
3. 2008	1	(4)	5	0	0	0	0	0	0	0	0	0
4. 2009	0	(2)	2	0	0	0	0	0	0	0	0	0
5. 2010	0	(2)	2	0	0	0	0	0	0	0	0	0
6. 2011	0	(2)	2	0	0	0	0	0	0	0	0	0
7. 2012	0	0	0	0	0	0	0	0	0	0	0	0
8. 2013	0	0	0	0	0	0	0	0	0	0	0	0
9. 2014	0	0	0	0	0	0	0	0	0	0	0	0
10. 2015	0	0	0	0	0	0	0	0	0	0	0	0
11. 2016	0	0	0	0	0	0	0	0	0	0	0	0
12. Totals	xxx	XXX	XXX	(1)	0	0	0	0	0	1	(1)	XXX

		Losses	Unnaid		Defen	se and Cost C	Containment I	Innaid	Adjusting	and Other paid	23	24	25
	Case		Bulk +	IBNR	Case		Bulk +		21	22	1		
	13 Direct and Assumed	14 Ceded	15 Direct and Assumed	16 Ceded	17 Direct and Assumed	18 Ceded	19 Direct and Assumed	20 Ceded	Direct and Assumed	Ceded	Salvage and Subrogation Anticipated	Total Net Losses and Expenses Unpaid	Number of Claims Outstanding Direct and Assumed
1.	0	0	0	0	30	0	0	0	0	0	0	30	0
2.	0	0	0	0	0	0	0	0	0	0	0	0	0
3.	0	0	0	0	0	0	0	0	0	0	0	0	0
4.	0	0	0	0	0	0	0	0	0	0	0	0	0
5.	0	0	0	0	0	0	0	0	0	0	0	0	0
6.	0	0	0	0	0	0	0	0	0	0	0	0	0
7.	0	0	0	0	0	0	0	0	0	0	0	0	0
8.	0	0	0	0	0	0	0	0	0	0	0	0	0
9.	0	0	0	0	0	0	0	0	0	0	0	0	0
10.	0	0	0	0	0	0	0	0	0	0	0	0	0
11.	0	0	0	0	0	0	0	0	0	0	0	0	0
12.	0	0	0	0	30	0	0	0	0	0	0	30	0

		Total			Loss Expense P		No. (al.)	Discont	34		nce Sheet
	Losses an 26	d Loss Expense 27	s incurred 28	(Incuri 29	ed/Premiums Ea 30	arned) 31	Nontabula 32	r Discount 33	Inter-	Reserves A	fter Discount 36
	Direct and Assumed	Ceded	Net	Direct and Assumed	Ceded	Net	Loss	Loss Expense	Company Pooling Participation Percentage	Losses Unpaid	Loss Expenses Unpaid
1.	XXX	XXX	XXX	XXX	xxx	XXX	0	0	xxx	0	
2.	0	0	0	0.0	0.0	0.0	0	0	0.0	0	0
3.	0	0	0	0.0	0.0	0.0	0	0	0.0	0	0
4.	0	0	0		0.0		0	0	0.0	0	0
5.	0	0	0	0.0	0.0	0.1	0	0	0.0	0	0
6.	0	0	0		0.0		0	0	0.0	0	0
7.	0	0	0	0.0	0.0	0.0	0	0	0.0	0	0
8.	0	0	0		0.0		0	0	0.0	0	0
9.	0	0	0	0.0	0.0	0.0	0	0	0.0	0	0
10.	0	0	0	0.0	0.0	0.0	0	0	0.0	0	0
11.	0	0	0	0.0	0.0	0.0	0	0	0.0	0	0
12.	XXX	XXX	XXX	XXX	XXX	XXX	0	0	XXX	0	30

SCHEDULE P - PART 1C - COMMERCIAL AUTO/TRUCK LIABILITY/MEDICAL

						\$000 OMITTE	ט)					
Years in	Pi	remiums Earne	ed			Los	s and Loss E	pense Payme	nts			12
Which Premiums	1	2	3	Loss Pa	vmonto	Defense Containmer	and Cost	Adjusting	and Other nents	10	11	
Were				4	5	6	7	8 Fayi	9		Total	Number of
Earned								-	-	Salvage	Net Paid	Claims
and Losses	D' I I I I I		N	Distant		Distant		District		and	(Cols. 4 - 5	Reported
Were Incurred	Direct and Assumed	Ceded	Net (Cols. 1 - 2)	Direct and Assumed	Ceded	Direct and Assumed	Ceded	Direct and Assumed	Ceded	Subrogation Received	+ 6 - 7 + 8 - 9)	Direct and Assumed
incurred	Assumed	Ceded	(COIS. 1 - 2)	Assumed	Ceded	Assumed	Cedeu	Assumed	Ceueu	Received	+ 0 - 9)	Assumed
1. Prior	XXX	XXX	XXX	61	0	29	0	0	0	1	90	XXX
2. 2007	(77)	29	(106)	54	0	8	0	0	0	0	61	0
3. 2008	(39)	93	(133)	0	0	0	0	0	0	0	0	0
4. 2009	(6)	77		0	0	0	0	0	0	0	0	0
5. 2010	35	(54)	89	0	0	0	0	0	0	0	0	0
6. 2011	103	(13)	116	0	0	0	0	0	0	0	0	0
7. 2012	0	(39)	39	0	0	0	0	0	0	0	0	0
8. 2013	14	1	13	0	0	0	0	0	0	0	0	0
9. 2014	0	(17)	17	0	0	0	0	0	0	0	0	0
10. 2015	0	0	0	0	0	0	0	0	0	0	0	0
11. 2016	28	0	28	0	0	0	0	0	0	0	0	0
12. Totals	xxx	XXX	xxx	115	0	37	0	0	0	1	151	XXX

		Losses	Unnaid		Defen	se and Cost C	Containment I	Innaid	Adjusting Unr		23	24	25
	Case		Bulk +	IBNR	Case		Bulk +		21	22			
	13 Direct and Assumed	14 Ceded	15 Direct and Assumed	16 Ceded	17 Direct and Assumed	18 Ceded	19 Direct and Assumed	20 Ceded	Direct and Assumed	Ceded	Salvage and Subrogation Anticipated	Total Net Losses and Expenses Unpaid	Number of Claims Outstanding Direct and Assumed
1.	3	0	0	0	0	0	0	0	0	0	0	3	1
2.	0	0	0	0	0	0	0	0	0	0	0	0	0
3.	0	0	0	0	0	0	0	0	0	0	0	0	0
4.	0	0	0	0	0	0	0	0	0	0	0	0	0
5.	0	0	0	0	0	0	0	0	0	0	0	0	0
6.	0	0	0	0	0	0	0	0	0	0	0	0	0
7.	0	0	0	0	0	0	0	0	0	0	0	0	0
8.	0	0	0	0	0	0	0	0	0	0	0	0	0
9.	0	0	0	0	0	0	0	0	0	0	0	0	0
10.	0	0	0	0	0	0	0	0	0	0	0	0	0
11.	0	0	0	0	0	0	0	0	0	0	0	0	0
12.	3	0	0	0	0	0	0	0	0	0	0	3	1

		Total d Loss Expense	o loourrod		Loss Expense P ed/Premiums Ea		Nontabula	r Diacount	34		nce Sheet fter Discount
	26	27	28	29	30	31	32	33	Inter- Company	35	36
	Direct and Assumed	Ceded	Net	Direct and Assumed	Ceded	Net	Loss	Loss Expense	Pooling Participation Percentage	Losses Unpaid	Loss Expenses Unpaid
1.	xxx		xxx	xxx	XXX	xxx	0	0	xxx	3	0
2.		0	61	(79.4)	0.0	(58.0)	0	0	0.0	0	0
3.	0	0	0	(0.2)	0.0	(0.1)	0	0	0.0	0	0
4.	0	0	0	0.0	0.0	0.0	0	0	0.0	0	0
5.	0	0	0	0.0	0.0	0.0	0	0	0.0	0	0
6.	0	0	0	0.0	0.0	0.0	0	0	0.0	0	0
7.	0	0	0	0.0	0.0	0.0	0	0	0.0	0	0
8.	0	0	0	0.0	0.0	0.0	0	0	0.0	0	0
9.	0	0	0	0.0	0.0	0.0	0	0	0.0	0	0
10.	0	0	0	0.0	0.0	0.0	0	0	0.0	0	0
11.	0	0	0	0.0	0.0	0.0	0	0	0.0	0	0
12.	XXX	XXX	XXX	XXX	XXX	XXX	0	0	xxx	3	0

SCHEDULE P - PART 1D - WORKERS' COMPENSATION (EXCLUDING EXCESS WORKERS' COMPENSATION)

-						\$000 OMITTE	(ט					
Years in	Pi	remiums Earne	ed			Los	ss and Loss Ex	xpense Payme	nts			12
Which	1	2	3				and Cost	Adjusting		10	11	
Premiums				Loss Pa	<i>.</i>	-	nt Payments	· · · · · · · · · · · · · · · · · · ·	nents			
Were Earned				4	5	6	7	8	9		Total	Number of
and Losses										Salvage and	Net Paid (Cols. 4 - 5	Claims Reported
Were	Direct and		Net	Direct and		Direct and		Direct and		Subrogation		Direct and
Incurred	Assumed	Ceded	(Cols. 1 - 2)	Assumed	Ceded	Assumed	Ceded	Assumed	Ceded	Received	+ 8 - 9)	Assumed
1. Prior	xxx	xxx	xxx	1,777	1,601	158	156	1,278	609	189	846	XXX
2. 2007	2	5	(3)	0	0	0	0	0	0	0	0	0
3. 2008	8	174	(166)	0	0	0	0	0	0	0	0	0
4. 2009	1	149	(149)	0	0	0	0	0	0	0	0	0
5. 2010	1	(175)	176	0	0	0	0	0	0	0	0	0
6. 2011	0	(33)	33	0	0	0	0	0	0	0	0	0
7. 2012	0	(99)	99	0	0	0	0	0	0	0	0	0
8. 2013	(1)	(220)	219	0	0	0	0	0	0	0	0	0
9. 2014	0	(44)	44	0	0	0	0	0	0	0	0	0
10. 2015	0	(56)	56	0	0	0	0	0	0	0	0	0
11. 2016	0	18,445	(18,445)	0	0	0	0	0	0	0	0	0
12. Totals	XXX	xxx	xxx	1,777	1,601	158	156	1,278	609	189	846	XXX

		Losses	Unpaid		Defen	se and Cost (Containment L	Inpaid		and Other baid	23	24	25
	Case	Basis	Bulk +	IBNR	Case		Bulk +		21	22			
	13 Direct and Assumed	14 Ceded	15 Direct and Assumed	16 Ceded	17 Direct and Assumed	18 Ceded	19 Direct and Assumed	20 Ceded	Direct and Assumed	Ceded	Salvage and Subrogation Anticipated	Total Net Losses and Expenses Unpaid	Number of Claims Outstanding Direct and Assumed
1.	19 , 585		6,797	5,674	763		1 , 538	1 ,266	1,718	1,250	0	3,466	201
2.	0	0	0	0	0	0	0	0	0	0	0	0	0
3.	0	0	0	0	0	0	0	0	0	0	0	0	0
4.	0	0	0	0	0	0	0	0	0	0	0	0	0
5.	0	0	0	0	0	0	0	0	0	0	0	0	0
6.	0	0	0	0	0	0	0	0	0	0	0	0	0
7.	0	0	0	0	0	0	0	0	0	0	0	0	0
8.	0	0	0	0	0	0	0	0	0	0	0	0	0
9.	0	0	0	0	0	0	0	0	0	0	0	0	0
10.	0	0	0	0	0	0	0	0	0	0	0	0	0
11.	0	0	0	0	0	0	0	0	0	0	0	0	0
12.	19,585	17,983	6,797	5,674	763	763	1,538	1,266	1,718	1,250	0	3,466	201

	Losses and	Total d Loss Expense	s Incurred		Loss Expense Po ed/Premiums Ea		Nontabula	r Discount	34 Inter-		nce Sheet fter Discount
	26 Direct and Assumed	27 Ceded	28 Net	29 Direct and Assumed	30 Ceded	31 Net	32 Loss	33 Loss Expense	Company Pooling Participation Percentage	35 Losses Unpaid	36 Loss Expenses Unpaid
1.	xxx	XXX	XXX		xxx		0	0	xxx		
2.	0	0	0		0.0	0.0	0	0	0.0	0	0
3.	0	0	0	(0.1)			0	0	0.0	0	0
4.	0	0	0			0.0	0	0	0.0	0	0
5.	0	0	0		0.0		0	0	0.0	0	0
6.	0	0	0		0.0	0.0	0	0	0.0	0	0
7.	0	0	0		0.0		0	0	0.0	0	0
8.	0	0	0		0.0	0.0	0	0	0.0	0	0
9.	0	0	0		0.0		0	0	0.0	0	0
10.	0	0	0		0.0	0.0	0	0	0.0	0	0
11.	0	0	0	0.0	0.0	0.0	0	0	0.0	0	0
12.	XXX	XXX	XXX	XXX	XXX	XXX	0	0	xxx	2,725	740

SCHEDULE P - PART 1E - COMMERCIAL MULTIPLE PERIL (\$000 OMITTED)

Years in	Pi	emiums Earne	ed		(Los		kpense Payme	nts			12
Which	1	2	3				and Cost	Adjusting		10	11	
Premiums				Loss Pa	/		t Payments	· · · · · · · · · · · · · · · · · · ·	nents			
Were Earned				4	5	6	/	8	9	Salvage	Total Net Paid	Number of Claims
and Losses										and	(Cols. 4 - 5	Reported
Were	Direct and		Net	Direct and		Direct and		Direct and		Subrogation		Direct and
Incurred	Assumed	Ceded	(Cols. 1 - 2)	Assumed	Ceded	Assumed	Ceded	Assumed	Ceded	Received	+ 8 - 9)	Assumed
1. Prior	XXX	XXX	xxx		133	264	146		0	3	855	xxx
2. 2007	0	33	(33)	0	0	0	0	0	0	0	0	0
3. 2008	3		(220)	0	0	0	0	0	0	0	0	0
4. 2009	0		(187)	0	0	0	0	0	0	0	0	0
5. 2010	0	(184)	184	0	0	0	0	0	0	0	0	0
6. 2011	0	(37)	37	0	0	0	0	0	0	0	0	0
7. 2012	0	(113)	113	0	0	0	0	0	0	0	0	0
8. 2013	0	(252)	252	0	0	0	0	0	0	0	0	0
9. 2014	0	(50)	50	0	0	0	0	0	0	0	0	0
10. 2015	0	(113)	113	0	0	0	0	0	0	0	0	0
11. 2016	0	0	0	0	0	0	0	0	0	0	0	0
12. Totals	XXX	XXX	XXX	390	133	264	146	480	0	3	855	XXX

		1	Linnoid		Defer	and Coat (Contoinmont I	Inneid		and Other	23	24	25
	Case		Unpaid Bulk +	IBNR		ise and Cost C Basis	Bulk +		21	paid 22			
	13 Direct and	14	15 Direct and	16	17 Direct and	18	19 Direct and	20	Direct and		Salvage and Subrogation	Total Net Losses and Expenses	Number of Claims Outstanding Direct and
\vdash	Assumed	Ceded	Assumed	Ceded	Assumed	Ceded	Assumed	Ceded	Assumed	Ceded	Anticipated	Unpaid	Assumed
1.	962		8,942	6,973		32	615	357	645	0	0	3,634	71
2.	0	0	0	0	0	0	0	0	0	0	0	0	0
3.	0	0	0	0	0	0	0	0	0	0	0	0	0
4.	0	0	0	0	0	0	0	0	0	0	0	0	0
5.	0	0	0	0	0	0	0	0	0	0	0	0	0
6.	0	0	0	0	0	0	0	0	0	0	0	0	0
7.	0	0	0	0	0	0	0	0	0	0	0	0	0
8.	0	0	0	0	0	0	0	0	0	0	0	0	0
9.	0	0	0	0	0	0	0	0	0	0	0	0	0
10.	0	0	0	0	0	0	0	0	0	0	0	0	0
11.	0	0	0	0	0	0	0	0	0	0	0	0	0
12.	962	566	8,942	6,973	398	32	615	357	645	0	0	3,634	71

		Total			Loss Expense P				34		nce Sheet
		d Loss Expense			red/Premiums Ea		Nontabula		Inter-		fter Discount
	26	27	28	29	30	31	32	33	Company	35	36
	Direct and Assumed	Ceded	Net	Direct and Assumed	Ceded	Net	Loss	Loss Expense	Pooling Participation Percentage	Losses Unpaid	Loss Expenses Unpaid
1.	XXX	xxx	xxx	xxx	xxx		0	0	xxx		1,269
2.	0	0	0	0.0	0.0	0.0	0	0	0.0	0	0
3.	0	0	0	1.0	0.0	0.0	0	0	0.0	0	0
4.	0	0	0	0.0	0.0	0.0	0	0	0.0	0	0
5.	0	0	0	0.0	0.0	0.0	0	0	0.0	0	0
6.	0	0	0	0.0	0.0	0.0	0	0	0.0	0	0
7.	0	0	0	0.0	0.0	0.0	0	0	0.0	0	0
8.	0	0	0	0.0	0.0		0	0	0.0	0	0
9.	0	0	0	0.0	0.0		0	0	0.0	0	0
10.	0	0	0	0.0	0.0		0	0	0.0	0	0
11.	0	0	0	0.0	0.0	0.0	0	0	0.0	0	0
12.	XXX	XXX	XXX	XXX	XXX	XXX	0	0	xxx	2,365	1,269

Schedule P - Part 1F - Med Pro Liab Occ

Schedule P - Part 1F - Med Pro Liab Clm

SCHEDULE P - PART 1G - SPECIAL LIABILITY (OCEAN MARINE, AIRCRAFT (ALL PERILS), BOILER AND MACHINERY)

	-				(\$000 OMITTE						
Years in	P	remiums Earn	ed			Los	s and Loss Ex	kpense Payme	nts			12
Which	1	2	3			Defense		Adjusting		10	11	
Premiums				Loss Pa	7	Containmen	t Payments	Payn				
Were				4	5	6	7	8	9		Total	Number of
Earned										Salvage	Net Paid	Claims
and Losses Were			Net	Discotorial		Direct and		Discotored		and	(Cols. 4 - 5	Reported
Incurred	Direct and Assumed	Ceded	Net (Cols. 1 - 2)	Direct and Assumed	Ceded	Direct and Assumed	Ceded	Direct and Assumed	Ceded	Subrogation Received	+ 6 - 7 + 8 - 9)	Direct and Assumed
incurreu	Assumeu	Ceded	(COIS. 1 - 2)	Assumed	Ceded	Assumed	Cedeu	Assumed	Ceueu	Received	+ 0 - 9)	Assumed
1. Prior	XXX	xxx	xxx	0	0	0	0	0	0	0	0	XXX
2. 2007	0	0	0	0	0	0	0	0	0	0	0	XXX
3. 2008	0	0	0	0	0	0	0	(5)	0	0	(5)	XXX
4. 2009	0	0	0	0	0	0	0	(8)	0	0	(8)	XXX
5. 2010	0	0	0	0	0	0	0	0	0	0	0	XXX
6. 2011	0	0	0	0	0	0	0	0	0	0	0	XXX
7. 2012	0	0	0	0	0	0	0	0	0	0	0	XXX
8. 2013	0	0	0	0	0	0	0	0	0	0	0	XXX
9. 2014	0	0	0	0	0	0	0	0	0	0	0	XXX
10. 2015	0	0	0	0	0	0	0	0	0	0	0	XXX
11. 2016	0	0	0	0	0	0	0	0	0	0	0	XXX
12. Totals	xxx	xxx	xxx	0	0	0	0	(13)	0	0	(13)	ххх

		Losses	Unpaid		Defen	ise and Cost C	Containment U	Inpaid	Adjusting Unr	and Other baid	23	24	25
	Case		Bulk +	IBNR		Basis	Bulk +		21	22			
	13 Direct and Assumed	14 Ceded	15 Direct and Assumed	16 Ceded	17 Direct and Assumed	18 Ceded	19 Direct and Assumed	20 Ceded	Direct and Assumed	Ceded	Salvage and Subrogation Anticipated	Total Net Losses and Expenses Unpaid	Number of Claims Outstanding Direct and Assumed
1.	0	0	0	0	0	0	0	0	0	0	0	0	0
2.	0	0	0	0	0	0	0	0	0	0	0	0	0
3.	0	0	0	0	0	0	0	0	0	0	0	0	0
4.	0	0	0	0	0	0	0	0	0	0	0	0	0
5.	0	0	0	0	0	0	0	0	0	0	0	0	0
6.	0	0	0	0	0	0	0	0	0	0	0	0	0
7.	0	0	0	0	0	0	0	0	0	0	0	0	0
8.	0	0	0	0	0	0	0	0	0	0	0	0	0
9.	0	0	0	0	0	0	0	0	0	0	0	0	0
10.	0	0	0	0	0	0	0	0	0	0	0	0	0
11.	0	0	0	0	0	0	0	0	0	0	0	0	0
12.	0	0	0	0	0	0	0	0	0	0	0	0	0

	Losses and	Total d Loss Expense	s Incurred		Loss Expense P ed/Premiums Ea		Nontabula	r Discount	34 Inter-		nce Sheet fter Discount
	26	27	28	29	30	31	32	33	Company	35	36
	Direct and Assumed	Ceded	Net	Direct and Assumed	Ceded	Net	Loss	Loss Expense	Pooling Participation Percentage	Losses Unpaid	Loss Expenses Unpaid
1.	xxx		xxx	xxx	XXX		0	0	xxx	0	0
2.	0	0	0	0.0	0.0	0.0	0	0	0.0	0	0
3.	(5)	0	(5)	0.0	0.0	0.0	0	0	0.0	0	0
4.	(8)	0	(8)	0.0	0.0	0.0	0	0	0.0	0	0
5.	0	0	0	0.0	0.0	0.0	0	0	0.0	0	0
6.	0	0	0	0.0	0.0	0.0	0	0	0.0	0	0
7.	0	0	0	0.0	0.0	0.0	0	0	0.0	0	0
8.	0	0	0	0.0	0.0	0.0	0	0	0.0	0	0
9.	0	0	0	0.0	0.0	0.0	0	0	0.0	0	0
10.	0	0	0	0.0	0.0	0.0	0	0	0.0	0	0
11.	0	0	0	0.0	0.0	0.0	0	0	0.0	0	0
12.	XXX	XXX	XXX	ххх	XXX	XXX	0	0	xxx	0	0

SCHEDULE P - PART 1H - SECTION 1 - OTHER LIABILITY - OCCURRENCE

Years in	Pr	remiums Earne	ed		T	Los	ss and Loss E	pense Payme	nts			12
Which	1	2	3				and Cost	Adjusting		10	11	
Premiums				Loss Pa			nt Payments		nents		Tatal	N
Were Earned				4	5	6	/	8	9	Salvage	Total Net Paid	Number of Claims
and Losses										and	(Cols. 4 - 5	Reported
Were	Direct and		Net	Direct and		Direct and		Direct and		Subrogation		Direct and
Incurred	Assumed	Ceded	(Cols. 1 - 2)	Assumed	Ceded	Assumed	Ceded	Assumed	Ceded	Received	+ 8 - 9)	Assumed
1. Prior	xxx	xxx	xxx	1,004	234	3,531	1,959	1,011	0	0	3,353	XXX
2. 2007	3	0	3	0	0	0	0	0	0	0	0	0
3. 2008	(7)	0	(8)	0	0	0	0	0	0	0	0	0
4. 2009	0	0	0	0	0	0	0	0	0	0	0	0
5. 2010	1	0	1	0	0	0	0	0	0	0	0	0
6. 2011	0	0	0	0	0	0	0	0	0	0	0	0
7. 2012	0	0	0	0	0	0	0	0	0	0	0	0
8. 2013	0		89	0	0	0	0	0	0	0	0	0
9. 2014	0	0	0	0	0	0	0	0	0	0	0	0
10. 2015	0	(100)	100	0	0	0	0	0	0	0	0	0
11. 2016	0	0	0	0	0	0	0	0	0	0	0	0
12. Totals	XXX	xxx	xxx	1,004	234	3,531	1,959	1,011	0	0	3,353	xxx

		Losses	Unpaid		Defen	ise and Cost (Containment U	Inpaid	Adjusting Unr	and Other	23	24	25
	Case		Bulk +	IBNR		Basis	Bulk +		21	22			
	13 Direct and Assumed	14 Ceded	15 Direct and Assumed	16 Ceded	17 Direct and Assumed	18 Ceded	19 Direct and Assumed	20 Ceded	Direct and Assumed	Ceded	Salvage and Subrogation Anticipated	Total Net Losses and Expenses Unpaid	Number of Claims Outstanding Direct and Assumed
1.			9,306	5,141	1 , 598	617	946	810	1 , 359	0	0	10 , 951	149
2.	0	0	0	0	0	0	0	0	0	0	0	0	0
3.	0	0	0	0	0	0	0	0	0	0	0	0	0
4.	0	0	0	0	0	0	0	0	0	0	0	0	0
5.	0	0	0	0	0	0	0	0	0	0	0	0	0
6.	0	0	0	0	0	0	0	0	0	0	0	0	0
7.	0	0	0	0	0	0	0	0	0	0	0	0	0
8.	0	0	0	0	0	0	0	0	0	0	0	0	0
9.	0	0	0	0	0	0	0	0	0	0	0	0	0
10.	0	0	0	0	0	0	0	0	0	0	0	0	0
11.	0	0	0	0	0	0	0	0	0	0	0	0	0
12.	11,568	7,258	9,306	5,141	1,598	617	946	810	1,359	0	0	10,951	149

		Total			Loss Expense P				34		nce Sheet
		d Loss Expense			red/Premiums Ea			r Discount	Inter-		fter Discount
	26	27	28	29	30	31	32	33	Company	35	36
	Direct and Assumed	Ceded	Net	Direct and Assumed	Ceded	Net	Loss	Loss Expense	Pooling Participation Percentage	Losses Unpaid	Loss Expenses Unpaid
1.		XXX	xxx	XXX	XXX	xxx	0	0	xxx		2,476
2.	0	0	0	0.0	0.0	0.0	0	0	0.0	0	0
3.	0	0	0	0.0	0.0	0.0	0	0	0.0	0	0
4.	0	0	0	(1.6)	0.0	(1.6)	0	0	0.0	0	0
5.	0	0	0	0.0	0.0	0.0	0	0	0.0	0	0
6.	0	0	0	0.0	0.0	0.0	0	0	0.0	0	0
7.	0	0	0	0.0	0.0	0.0	0	0	0.0	0	0
8.	0	0	0	0.0	0.0	0.0	0	0	0.0	0	0
9.	0	0	0	0.0	0.0	0.0	0	0	0.0	0	0
10.	0	0	0	0.0	0.0	0.0	0	0	0.0	0	0
11.	0	0	0	0.0	0.0	0.0	0	0	0.0	0	0
12.	XXX	XXX	XXX	XXX	XXX	XXX	0	0	xxx	8,475	2,476

SCHEDULE P - PART 1H - SECTION 2 - OTHER LIABILITY - CLAIMS-MADE

Years in	Pr	emiums Earne	ed	Loss and Loss Expense Payments Defense and Cost Adjusting and Other 10								12
Which	1	2	3							10	11	
Premiums				Loss Pa	<u></u>		t Payments	<u> </u>	nents		Tatal	N
Were Earned				4	5	6	7	8	9	Salvage	Total Net Paid	Number of Claims
and Losses										and	(Cols. 4 - 5	Reported
Were	Direct and		Net	Direct and		Direct and		Direct and		Subrogation		Direct and
Incurred	Assumed	Ceded	(Cols. 1 - 2)	Assumed	Ceded	Assumed	Ceded	Assumed	Ceded	Received	+ 8 - 9)	Assumed
1. Prior	XXX	xxx	xxx	0	0	0	0	0	0	0	0	XXX
2. 2007	0	0	0	0	0	0	0	0	0	0	0	0
3. 2008	0	0	0	0	0	0	0	0	0	0	0	0
4. 2009	0	0	0	0	0	0	0	0	0	0	0	0
5. 2010	0	0	0	0	0	0	0	0	0	0	0	0
6. 2011	0	0	0	0	0	0	0	0	0	0	0	0
7. 2012	0	0	0	0	0	0	0	0	0	0	0	0
8. 2013	0	0	0	0	0	0	0	0	0	0	0	0
9. 2014	0	0	0	0	0	0	0	0	0	0	0	0
10. 2015	0	0	0	0	0	0	0	0	0	0	0	0
11. 2016	0	0	0	0	0	0	0	0	0	0	0	0
12. Totals	XXX	XXX	xxx	0	0	0	0	0	0	0	0	XXX

			Unpaid			ise and Cost C				and Other baid	23	24	25
	Case		Bulk +			Basis	Bulk +		21	22			
	13	14	15	16	17	18	19	20			Salvage and	Total Net Losses and	Number of Claims Outstanding
	Direct and	Onder	Direct and	Onderl	Direct and	Carlad	Direct and	Onderl	Direct and	Orded	Subrogation	Expenses	Direct and
	Assumed	Ceded	Assumed	Ceded	Assumed	Ceded	Assumed	Ceded	Assumed	Ceded	Anticipated	Unpaid	Assumed
1.	0	0	0	0	0	0	0	0	0	0	0	0	0
2.	0	0	0	0	0	0	0	0	0	0	0	0	0
3.	0	0	0	0		·····	0	·····	0	0	0	0	0
4.	0	0	0	0				·····	0	0	0	0	0
5.	0	0	0	0	D	0	J	0	0	0	0	0	0
6.	0	0	0	0	0	0	0	0	0	0	0	0	0
7.	0	0	0	0	0	0	0	0	0	0	0	0	0
8.	0	0	0	0	0	0	0	0	0	0	0	0	0
9.	0	0	0	0	0	0	0	0	0	0	0	0	0
10.	0	0	0	0	0	0	0	0	0	0	0	0	0
11.	0	0	0	0	0	0	0	0	0	0	0	0	0
12.	0	0	0	0	0	0	0	0	0	0	0	0	0

		Total			Loss Expense P				34		nce Sheet
		d Loss Expense			ed/Premiums Ea		Nontabula		Inter-		ter Discount
	26	27	28	29	30	31	32	33	Company	35	36
	Direct and Assumed	Ceded	Net	Direct and Assumed	Ceded	Net	Loss	Loss Expense	Pooling Participation Percentage	Losses Unpaid	Loss Expenses Unpaid
1.	xxx	xxx	xxx	xxx	xxx	XXX	0	0	xxx	0	0
2.	0	0	0	0.0	0.0	0.0	0	0	0.0	0	0
3.	0	0	0	0.0	0.0	0.0	0	0	0.0	0	0
4.	0	0	0	0.0	0.0	0.0	0	0	0.0	0	0
5.	0	0	0	0.0	0.0	0.0	0	0	0.0	0	0
6.	0	0	0	0.0	0.0	0.0	0	0	0.0	0	0
7.	0	0	0	0.0	0.0	0.0	0	0	0.0	0	0
8.	0	0	0	0.0	0.0	0.0	0	0	0.0	0	0
9.	0	0	0	0.0	0.0	0.0	0	0	0.0	0	0
10.	0	0	0	0.0	0.0	0.0	0	0	0.0	0	0
11.	0	0	0	0.0	0.0	0.0	0	0	0.0	0	0
12.	XXX	XXX	XXX	XXX	XXX	XXX	0	0	xxx	0	0

SCHEDULE P-PART 1I - SPECIAL PROPERTY (FIRE, ALLIED LINES, INLAND MARINE, EARTHQUAKE, BURGLARY AND THEFT)

Years in	Pi	remiums Earn	ed			Los	s and Loss Ex	pense Payme	ents			12
Which Premiums	1	2	3	Loss Pa	ayments	Defense Containmer	and Cost It Payments	Adjusting Payr	and Other nents	10	11	
Were Earned and Losses				4	5	6	7	8	9	Salvage and	Total Net Paid (Cols. 4 - 5	Number of Claims Reported
Were Incurred	Direct and Assumed	Ceded	Net (Cols. 1 - 2)	Direct and Assumed	Ceded	Direct and Assumed	Ceded	Direct and Assumed	Ceded	Subrogation Received	+ 6 - 7 + 8 - 9)	Direct and Assumed
1. Prior	xxx	xxx	xxx	0	0	0	0	0	0	0	0	XXX
2. 2015	0	0	0	0	0	0	0	0	0	0	0	XXX
2 2010	0	0	0	0	0	0	0	0	0	0	0	xxx
3. 2016	0	0	0	0	0	0	0	0	0	0	0	~~~
4. Totals	xxx	xxx	xxx	0	0	0	0	0	0	0	0	xxx

		ect and Direct and							Adjusting		23	24	25
		Losses	Unpaid		Defen	se and Cost C	Containment L	Jnpaid	Unp	paid			
	Case	Basis	Bulk +	BNR	Case	Basis	Bulk +	BNR	21	22			
	13	14	15	16	17	18	19	20				Total	Number of
											Salvage	Net Losses	Claims
											and	and	Outstanding
	Direct and				Direct and		Direct and		Direct and		Subrogation		Direct and
	Assumed	Ceded	Assumed	Ceded	Assumed	Ceded	Assumed	Ceded	Assumed	Ceded	Anticipated	Unpaid	Assumed
		0	0	0		0	0		0	0		0	
1	0	0	0	0	0	0	0	0	0	0	0	0	0
2	. 0	0	0	0	0	0	0	0	0	0	0	0	0
3	. 0	0	0	0	0	0	0	0	0	0	0	0	0
4	. 0	0	0	0	0	0	0	0	0	0	0	0	0

	Losses an	Total d Loss Expense	s Incurred		Loss Expense Po red/Premiums Ea		Nontabula	r Discount	34 Inter-	Net Balar Reserves At	
	26	27	28	29	30	31	32	33	Company Pooling	35	36 Loss
	Direct and Assumed	Ceded	Net	Direct and Assumed	Ceded	Net	Loss	Loss Expense	Participation Percentage	Losses Unpaid	Expenses Unpaid
1.	XXX	XXX	XXX	XXX	XXX	XXX	0	0	XXX	0	0
2.	0	0	0	0.0	0.0	0.0	0	0	0.0	0	0
3.	0	0	0	0.0	0.0	0.0	0	0	0.0	0	0
4.	xxx	XXX	XXX	XXX	XXX	XXX	0	0	ххх	0	0

SCHEDULE P - PART 1J - AUTO PHYSICAL DAMAGE

Years in	P	remiums Earne	ed			Los	ss and Loss Ex	xpense Payme	ents			12
Which	1	2	3			Defense	and Cost	Adjusting	and Other	10	11	
Premiums				Loss Pa	ayments	Containmer	nt Payments	Payr	nents			
Were				4	5	6	7	8	9		Total	Number of
Earned										Salvage	Net Paid	Claims
and Losses										and	(Cols. 4 - 5	Reported
Were	Direct and		Net	Direct and		Direct and		Direct and		Subrogation		Direct and
Incurred	Assumed	Ceded	(Cols. 1 - 2)	Assumed	Ceded	Assumed	Ceded	Assumed	Ceded	Received	+ 8 - 9)	Assumed
.			1001			0	0					1001
1. Prior	XXX	XXX	XXX	(1)	0	0	0	0	0	1	(1)	XXX
	0		0	0	0	0	0					0
2. 2015	0	0	0	0	0	0	0	0	0	0	0	0
0.0040	0	0	0	0	0	0	0	0		0	0	0
3. 2016	0	0	0	0	0	0	0	0	0	0	0	0
4. Totals	xxx	xxx	xxx	(1)	0	0	0	0	0	1	(1)	XXX
		^^		(1)	0	0	0	0	0		(1)	~~~

		Losses	Unpaid		Defer	ise and Cost (Containment L	Inpaid	Adjusting Uni	and Other baid	23	24	25
	Case		Bulk +	IBNR	Case	Basis	Bulk +	IBNR	21	22	1		Number of
	13	14	15	16	17	18	19	20			Salvage and	Total Net Losses and	Claims Outstand- ing Direct
	Direct and Assumed	Ceded	Direct and Assumed	Ceded	Direct and Assumed	Ceded	Direct and Assumed	Ceded	Direct and Assumed	Ceded	Subrogation Anticipated		and Assumed
	/ loodiniou	00000	7 looumou	occucu	7 loouniou	00000	/ looumou	Coucu	riodunicu	00000	7 unioiputou	Unpuld	7 loodiniou
1.	0	0	0	0	0	0	0	0	0	0	0	0	0
2.	0	0	0	0	0	0	0	0	0	0	0	0	0
3.	0	0	0	0	0	0	0	0	0	0	0	0	0
4.	0	0	0	0	0	0	0	0	0	0	0	0	0

	Losses an	Total d Loss Expense	s Incurred		Loss Expense Po ed/Premiums Ea		Nontabula	r Discount	34 Inter-		nce Sheet fter Discount
	26	27	28	29	30	31	32	33	Company Pooling	35	36 Loss
	Direct and Assumed	Ceded	Net	Direct and Assumed	Ceded	Net	Loss	Loss Expense	Participation Percentage	Losses Unpaid	Expenses Unpaid
1.	XXX	XXX	XXX	XXX	XXX	XXX	0	0	XXX	0	0
2.	0	0	0	0.0	0.0	0.0	0	0	0.0	0	0
3.	0	0	0	0.0	0.0	0.0	0	0	0.0	0	0
4.	XXX	XXX	XXX	XXX	XXX	XXX	0	0	XXX	0	0

SCHEDULE P-PART 1K - FIDELITY/SURETY (\$000 OMITTED)

Years in	Р	remiums Earne	ed			Los	ss and Loss Ex	xpense Payme	ents			12
Which	1	2	3				and Cost	Adjusting	and Other	10	11	1
Premiums				Loss Pa	ayments	Containmer	nt Payments	Payr	nents			
Were				4	5	6	7	8	9		Total	Number of
Earned										Salvage	Net Paid	Claims
and Losses										and	(Cols. 4 - 5	Reported
Were	Direct and		Net	Direct and		Direct and		Direct and		Subrogation	+ 6 - 7	Direct and
Incurred	Assumed	Ceded	(Cols. 1 - 2)	Assumed	Ceded	Assumed	Ceded	Assumed	Ceded	Received	+ 8 - 9)	Assumed
1. Prior	xxx	xxx	xxx	45	0	1	0	0	0	0	46	xxx
2. 2015	0	0	0	0	0	0	0	0	0	0	0	xxx
3. 2016	0	0	0	0	0	0	0	0	0	0	0	xxx
4. Totals	xxx	xxx	xxx	45	0	1	0	0	0	0	46	xxx

		Losses	Unpaid		Defen	se and Cost C	Containment L	Inpaid	Adjusting Unr		23	24	25
	Case		Bulk +	IBNR		Basis		BNR	21	22			
	13 Direct and Assumed	14 Ceded	15 Direct and Assumed	16 Ceded	17 Direct and Assumed	18 Ceded	19 Direct and Assumed	20 Ceded	Direct and Assumed	Ceded	Salvage and Subrogation Anticipated	Total Net Losses and Expenses Unpaid	Number of Claims Outstanding Direct and Assumed
1.	0	0	0	0	0	0	0	0	0	0	0	0	0
2.	0	0	0	0	0	0	0	0	0	0	0	0	0
3.	0	0	0	0	0	0	0	0	0	0	0	0	0
	0	0	0	0	0	0	0	0	0	0	0	0	0

	Losses an	Total d Loss Expense	s Incurred		Loss Expense P red/Premiums Ea		Nontabula	r Discount	34 Inter-	Net Balar Reserves At	nce Sheet ter Discount
	26	27	28	29	30	31	32	33	Company Pooling	35	36 Loss
	Direct and Assumed	Ceded	Net	Direct and Assumed	Ceded	Net	Loss	Loss Expense	Participation Percentage	Losses Unpaid	Expenses Unpaid
1.	XXX	XXX	XXX	XXX	XXX	XXX	0	0	XXX	0	0
2.	0	0	0	0.0	0.0	0.0	0	0	0.0	0	0
3.	0	0	0	0.0	0.0	0.0	0	0	0.0	0	0
4.	XXX	XXX	XXX	XXX	XXX	XXX	0	0	XXX	0	0

Schedule P - Part 1L - Other

Schedule P - Part 1M - International NONE

Schedule P - Part 1N - Reinsurance

SCHEDULE P - PART 10 - REINSURANCE - NONPROPORTIONAL ASSUMED LIABILITY

(\$000 OMITTED)

Years in	Pi	remiums Earn	ed			Los	s and Loss Ex	pense Payme	nts			12
Which	1	2	3			Defense		Adjusting		10	11	
Premiums Were				Loss Pa 4	iyments 5	Containmer 6	t Payments	Payn 8	9	-		Number of
Earned				4	5	0	/	0	9			Number of Claims
and Losses										Salvage	Total	Reported
Were	Direct			Direct		Direct		Direct		and	Net Paid	Direct
Incurred	and Assumed	Ceded	Net (Cols. 1 - 2)	and Assumed	Ceded	and Assumed	Ceded	And Assumed	Ceded	Subrogation Received	(Cols. 4 - 5 + 6 - 7+ 8 - 9)	and Assumed
1. Prior	XXX	XXX	XXX				0				1,553	XXX
2. 2007	0	0	0	0	0	0	0	0	0	0	0	XXX
3. 2008	24	0		0	0	0	0	0	0	0	0	xxx
4. 2009	0	0	0	0	0	0	0	0	0	0	0	xxx
5. 2010	2	0	2	0	0	0	0	0	0	0	0	XXX
6. 2011	0	0	0	0	0	0	0	0	0	0	0	xxx
7. 2012	0	0	0	0	0	0	0	0	0	0	0	XXX
8. 2013	2	0	2	0	0	0	0	0	0	0	0	XXX
9. 2014	26	0	26	0	0	0	0	0	0	0	0	XXX
10. 2015	0	0	0	0	0	0	0	0	0	0	0	XXX
11. 2016	0	0	0	0	0	0	0	0	0	0	0	XXX
12. Totals	XXX	XXX	XXX	250	35	122	0	1,215	0	0	1,553	XXX

		1.02200	Unpaid		Dofon	se and Cost C	Containment	Innaid	Adjusting Unr		23	24	25
	Case		Bulk +	IBNR	Case		Bulk +		21	22			
	13	14	15	16	17	18	19	20					
	Direct and		Direct and		Direct and		Direct and		Direct and	0.4.4	Salvage and Subrogation		Number of Claims Outstanding Direct and
-	Assumed	Ceded	Assumed	Ceded	Assumed	Ceded	Assumed	Ceded	Assumed	Ceded	Anticipated	Unpaid	Assumed
1.	7 ,613	197	17 , 476	160	1,484	0		0	1,634	0	0		XXX
2.	0	0	0	0	0	0	0	0	0	0	0	0	XXX
3.	0	0	0	0	0	0	0	0	0	0	0	0	XXX
4.	0	0	0	0	0	0	0	0	0	0	0	0	XXX
5.	0	0	0	0	0	0	0	0	0	0	0	0	XXX
6.	0	0	0	0	0	0	0	0	0	0	0	0	xxx
7.	0	0	0	0	0	0	0	0	0	0	0	0	XXX
8.	0	0	0	0	0	0	0	0	0	0	0	0	XXX
9.	0	0	0	0	0	0	0	0	0	0	0	0	xxx
10.	0	0	0	0	0	0	0	0	0	0	0	0	XXX
11.	0	0	0	0	0	0	0	0	0	0	0	0	XXX
12.	7,613	197	17,476	160	1,484	0	187	0	1,634	0	0	28,037	xxx

		Total		Loss and I	Loss Expense P	ercentage			34	Net Balar	nce Sheet
ΙL		d Loss Expense			ed/Premiums Ea		Nontabula		Inter-		fter Discount
	26	27	28	29	30	31	32	33		35	36
	Direct and Assumed	Ceded	Net	Direct and Assumed	Ceded	Net	Loss	Loss Expense	Company Pooling Participation Percentage	Losses Unpaid	Loss Expenses Unpaid
1.	XXX					xxx	0	0	xxx	24 ,732	
2.	0	0	0	0.0	0.0	0.0	0	0	0.0	0	0
3.	0	0	0	.0.0	0.0	0.0	0	0	0.0	0	0
4.	0	0	0	.0.0			0	0	0.0	0	0
5.	0	0	0	.0.0	0.0		0	0	0.0	0	0
6.	0	0	0	0.0	0.0	0.0	0	0	0.0	0	0
7.	0	0	0	.0.0			0	0	0.0	0	0
8.	0	0	0	0.0	0.0	0.0	0	0	0.0	0	0
9.	0	0	0	0.0	0.0	0.0	0	0	0.0	0	0
10.	0	0	0	0.0	0.0	0.0	0	0	0.0	0	0
11.	0	0	0	0.0	0.0	0.0	0	0	0.0	0	0
12.	XXX	XXX	XXX	XXX	XXX	XXX	0	0	XXX	24,732	3,305

SCHEDULE P - PART 1P - REINSURANCE - NONPROPORTIONAL ASSUMED FINANCIAL LINES

(\$000 OMITTED)

Years in	Pi	remiums Earne	ed			Los	s and Loss Ex	pense Payme	nts			12
Which	1	2	3			Defense		Adjusting		10	11	
Premiums Were				Loss Pa	<i>.</i>		t Payments	Payn		-		
Earned				4	5	6	(8	9			Number of Claims
and Losses										Salvage	Total	Reported
Were	Direct			Direct		Direct		Direct		and	Net Paid	Direct
Incurred	and		Net	and		and		And		Subrogation	(Cols. 4 - 5 +	and
	Assumed	Ceded	(Cols. 1 - 2)	Assumed	Ceded	Assumed	Ceded	Assumed	Ceded	Received	6 - 7+8 - 9)	Assumed
1. Prior	xxx	xxx	xxx	0	0	0	0	0	0	0	0	XXX
2. 2007	0	0	0	0	0	0	0	0	0	0	0	XXX
3. 2008	0	0	0	0	0	0	0	0	0	0	0	XXX
4. 2009	0	0	0	0	0	0	0	0	0	0	0	XXX
5. 2010	0	0	0	0	0	0	0	0	0	0	0	XXX
6. 2011	0	0	0	0	0	0	0	0	0	0	0	XXX
7. 2012	0	0	0	0	0	0	0	0	0	0	0	XXX
8. 2013	0	0	0	0	0	0	0	0	0	0	0	XXX
9. 2014	0	0	0	0	0	0	0	0	0	0	0	XXX
10. 2015	0	0	0	0	0	0	0	0	0	0	0	XXX
11. 2016	0	0	0	0	0	0	0	0	0	0	0	XXX
12. Totals	xxx	xxx	xxx	0	0	0	0	0	0	0	0	XXX

		Losses	Unnaid		Defen	se and Cost C	Containment L	Innaid	Adjusting Unr		23	24	25
	Case		Bulk +	IBNR	Case		Bulk +		21	22			
	13	14	15	16	17	18	19	20					Number of Claims
	Direct and Assumed	Ceded	Direct and Assumed	Ceded	Direct and Assumed	Ceded	Direct and Assumed	Ceded	Direct and Assumed	Ceded	Salvage and Subrogation Anticipated	Total Net Losses and Expenses Unpaid	Outstanding Direct and Assumed
1.	0	0	0	0	0	0	0	0	0	0	0	0	xxx
2.	0	0	0	0		0	0	0	0	0	0	0	xxx
3.	0	0	0	0	N			0	0	0	0	0	xxx
4.	0	0	0	0				0	0	0	0	0	xxx
5.	0	0	0	0	0		0	0	0	0	0	0	xxx
6.	0	0	0	0	0	0	0	0	0	0	0	0	xxx
7.	0	0	0	0	0	0	0	0	0	0	0	0	xxx
8.	0	0	0	0	0	0	0	0	0	0	0	0	xxx
9.	0	0	0	0	0	0	0	0	0	0	0	0	xxx
10.	0	0	0	0	0	0	0	0	0	0	0	0	xxx
11.	0	0	0	0	0	0	0	0	0	0	0	0	xxx
12.	0	0	0	0	0	0	0	0	0	0	0	0	XXX

		Total		Loss and I	Loss Expense P	ercentage			34	Net Balar	nce Sheet
	Losses an	d Loss Expense	s Incurred		ed/Premiums Ea		Nontabula	r Discount	Inter-		fter Discount
[26	27	28	29	30	31	32	33		35	36
	Direct and Assumed	Ceded	Net	Direct and Assumed	Ceded	Net	Loss	Loss Expense	Company Pooling Participation Percentage	Losses Unpaid	Loss Expenses Unpaid
1.					xxx		0	0	xxx	0	0
2.	0	0	0	0.0	0.0	0.0	0	0	0.0	0	0
3.	0	0	0	.0.0	0.0	.0.0	0	0	0.0	0	0
4.	0	0	0	.0.0	0.0	.0.0	0	0	0.0	0	0
5.	0	0	0		0.0	.0.0	0	0	0.0	0	0
6.	0	0	0	.0.0	0.0	.0.0	0	0	0.0	0	0
7.	0	0	0	0.0	0.0	0.0	0	0	0.0	0	0
8.	0	0	0	.0.0	0.0	.0.0	0	0	0.0	0	0
9.	0	0	0	0.0	0.0		0	0	0.0	0	0
10.	0	0	0	0.0	0.0		0	0	0.0	0	0
11.	0	0	0	0.0	0.0	0.0	0	0	0.0	0	0
12.	XXX	XXX	XXX	XXX	XXX	XXX	0	0	XXX	0	0

SCHEDULE P - PART 1R - SECTION 1 - PRODUCTS LIABILITY - OCCURRENCE

					(3	\$000 OMITTE	ט)					
Years in	Pi	remiums Earne	ed	Loss and Loss Expense Payments Defense and Cost Loss Payments Adjusting and Other Payments 10 4 5 6 7 8 9 Direct and Direct and Direct and Subrogation (Constant)							12	
Which	1	2	3							10	11	
Premiums				Loss Pa	,	Containmer	t Payments	· · · · · · · · · · · · · · · · · · ·	1			
Were				4	5	6	7	8	9		Total	Number of
Earned and Losses											Net Paid (Cols. 4 - 5	Claims
Were	Direct and		Net	Direct and		Direct and		Direct and				Reported Direct and
Incurred	Assumed	Ceded	(Cols. 1 - 2)		Ceded		Ceded		Ceded		+ 8 - 9)	Assumed
1. Prior	XXX	XXX	XXX	541	541	1 260	1 260	243	0	0		XXX
								240				
2. 2007	1	0	0	0	0	0	0	4	0	0	4	0
3. 2008	0	0	0	0	0	0	0	0	0	0	0	0
4. 2009	0	0	0	0	0	0	0	0	0	0	0	0
5. 2010	0	0	0	0	0	0	0	0	0	0	0	0
6. 2011	0	0	0	0	0	0	0	0	0	0	0	0
7. 2012	0	0	0	0	0	0	0	0	0	0	0	0
8. 2013	0	0	0	0	0	0	0	0	0	0	0	0
9. 2014	0	0	0	0	0	0	0	0	0	0	0	0
10. 2015	0	0	0	0	0	0	0	0	0	0	0	0
11. 2016	0	0	0	0	0	0	0	0	0	0	0	0
12. Totals	xxx	xxx	xxx	541	541	1,260	1,260	248	0	0	248	XXX

		Losses	Unpaid		Defen	se and Cost (Containment U	Inpaid	Adjusting Unp		23	24	25
	Case		Bulk +	IBNR	Case		Bulk +		21	22	1		
	13 Direct and Assumed	14 Ceded	15 Direct and Assumed	16 Ceded	17 Direct and Assumed	18 Ceded	19 Direct and Assumed	20 Ceded	Direct and Assumed	Ceded	Salvage and Subrogation Anticipated	Total Net Losses and Expenses Unpaid	Number of Claims Outstanding Direct and Assumed
1.			133	133	0	0	(118)	(118)		0	0		21
2.	0	0	0	0	0	0	0	0	0	0	0	0	0
3.	0	0	0	0	0	0	0	0	0	0	0	0	0
4.	0	0	0	0	0	0	0	0	0	0	0	0	0
5.	0	0	0	0	0	0	0	0	0	0	0	0	0
6.	0	0	0	0	0	0	0	0	0	0	0	0	0
7.	0	0	0	0	0	0	0	0	0	0	0	0	0
8.	0	0	0	0	0	0	0	0	0	0	0	0	0
9.	0	0	0	0	0	0	0	0	0	0	0	0	0
10.	0	0	0	0	0	0	0	0	0	0	0	0	0
11.	0	0	0	0	0	0	0	0	0	0	0	0	0
12.	4,889	4,889	133	133	0	0	(118)	(118)	327	0	0	327	21

		Total	- In summeral		Loss Expense P		Newtobulo	- Discount	34		nce Sheet
	26	d Loss Expense 27	28	29	red/Premiums Ea 30	arned) 31	Nontabula 32	r	Inter-		fter Discount 36
	20	27	20	29	30	31	32	33	Company Pooling	35	Loss
	Direct and			Direct and				Loss	Participation	Losses	Expenses
	Assumed	Ceded	Net	Assumed	Ceded	Net	Loss	Expense	Percentage	Unpaid	Unpaid
1.	XXX						0	0		0	
2.	4	0	4		0.0		0	0	0.0	0	0
3.	0	0	0	0.0	0.0	0.0	0	0	0.0	0	0
4.	0	0	0	0.0	0.0	0.0	0	0	0.0	0	0
5.	0	0	0	0.0	0.0	0.0	0	0	0.0	0	0
6.	0	0	0	0.0	0.0	0.0	0	0	0.0	0	0
7.	0	0	0	0.0	0.0	0.0	0	0	0.0	0	0
8.	0	0	0	0.0	0.0	0.0	0	0	0.0	0	0
9.	0	0	0	0.0	0.0	0.0	0	0	0.0	0	0
10.	0	0	0	0.0	0.0	0.0	0	0	0.0	0	0
11.	0	0	0	0.0	0.0	0.0	0	0	0.0	0	0
12.	XXX	XXX	XXX	XXX	XXX	XXX	0	0	xxx	0	327

Schedule P - Part 1R - Prod Liab Claims

Schedule P - Part 1S-Fin./Mtg. Guaranty

Schedule P - Part 1T - Warranty

SCHEDULE P - PART 2A - HOMEOWNERS/FARMOWNERS

	INCURRED	NET LOSSES	AND DEFEN	ISE AND CO	ST CONTAIN	MENT EXPE	NSES REPOR	RTED AT YEA	R END (\$000	OMITTED)	DEVELO	OPMENT
Years in Which	1	2	3	4	5	6	7	8	9	10	11	12
Losses Were												
Incurred	2007	2008	2009	2010	2011	2012	2013	2014	2015	2016	One Year	Two Year
1. Prior	2,699	2,266	1,591	1,408	1,897		1,288	1,270	1,271	1,271	0	1
2. 2007	(31)	(6)	(6)	(6)	(6)	(6)	(6)	(6)	(6)	(6)	0	0
3. 2008	XXX	(5)	(5)	(5)	(5)	(5)	(5)	(5)	(5)	(5)	0	0
4. 2009	XXX	XXX	0	0	0	0	0	0	0	0	0	0
5. 2010	XXX	XXX	XXX	0	0	0	0	0	0	0	0	0
6. 2011	XXX	XXX	XXX	XXX	0	0	0	0	0	0	0	0
7. 2012	XXX	XXX	XXX	XXX	XXX	0	0	0	0	0	0	0
8. 2013	XXX	XXX	XXX	XXX	XXX	XXX	0	0	0	0	0	0
9. 2014	XXX	XXX	XXX	XXX	XXX	XXX	XXX	0	0	0	0	0
10. 2015	XXX	XXX	XXX	XXX	XXX	XXX	XXX	XXX	0	0	0	XXX
11. 2016	XXX	XXX	XXX	XXX	XXX	XXX	XXX	XXX	XXX	0	XXX	XXX
										12. Totals	0	1

SCHEDULE P - PART 2B - PRIVATE PASSENGER AUTO LIABILITY/MEDICAL

1.	Prior	3,351	2, 185	1,639	1,423	1,326		1,225	1,226	1,215	1,244		18
2.	2007	2	0	0	0	0	0	0	0	0	0	0	0
3.	2008	XXX	0	0	0	0	0	0	0	0	0	0	0
4.	2009	XXX	XXX	0	0	0	0	0	0	0	0	0	0
5.	2010	XXX	XXX	XXX	0	0	0	0	0	0	0	0	0
6.	2011	XXX	XXX	XXX	XXX	0	0	0	0	0	0	0	0
7.	2012	XXX	XXX	XXX	XXX	XXX	0	0	0	0	0	0	0
8.	2013	XXX	XXX	XXX	XXX	XXX	XXX	0	0	0	0	0	0
9.	2014	XXX	XXX	XXX	XXX	XXX	XXX	XXX	0	0	0	0	0
10.	2015	XXX	XXX	XXX	XXX	XXX	xxx	XXX	XXX	0	0	0	XXX
11.	2016	XXX	XXX	XXX	XXX	XXX	XXX	XXX	XXX	XXX	0	XXX	XXX
											12. Totals	29	18

SCHEDULE P - PART 2C - COMMERCIAL AUTO/TRUCK LIABILITY/MEDICAL

1.	Prior	15,219	7 , 552	5,516	5,688	4,952	4 , 555	4,513	4,471	4 , 488			
2.	2007	70	62	69	63	62	62	61	61	61	61	0	0
3.	2008	XXX	0	0	0	0	0	0	0	0	0	0	0
4.	2009	XXX	XXX	0	0	0	0	0	0	0	0	0	0
5.	2010	XXX	XXX	XXX	0	0	0	0	0	0	0	0	0
6.	2011	XXX	XXX	XXX	XXX	0	0	0	0	0	0	0	0
7.	2012	XXX	XXX	XXX	XXX	XXX	0	0	0	0	0	0	0
8.	2013	XXX	XXX	XXX	XXX	XXX	XXX	0	0	0	0	0	0
9.	2014	XXX	XXX	XXX	XXX	XXX	XXX	XXX	0	0	0	0	0
10.	2015	XXX	XXX	XXX	XXX	XXX	XXX	XXX	XXX	0	0	0	XXX
11.	2016	XXX	XXX	XXX	XXX	XXX	XXX	XXX	XXX	XXX	0	XXX	XXX
											12. Totals	40	58

SCHEDULE P - PART 2D- WORKERS' COMPENSATION (EXCLUDING EXCESS WORKERS' COMPENSATION)

1.	Prior	51,201		40 , 524	41,039						10,807	(18,395)	(20,898)
2.	2007	0	0	0	0	0	0	0	0	0	0	0	0
3.	2008	xxx	0	0	0	0	0	0	0	0	0	0	0
4.	2009	xxx	XXX	0	0	0	0	0	0	0	0	0	0
5.	2010	xxx	XXX	XXX	0	0	0	0	0	0	0	0	0
6.	2011	xxx	XXX	XXX	XXX	0	0	0	0	0	0	0	0
7.	2012	xxx	xxx	XXX	xxx	XXX	0	0	0	0	0	0	0
8.	2013	xxx	XXX	XXX	xxx	XXX	XXX	0	0	0	0	0	0
9.	2014	xxx	XXX	XXX	XXX	XXX	XXX	XXX	0	0	0	0	0
10.	2015	xxx	XXX		xxx	XXX	XXX	XXX	xxx	0	0	0	XXX
11.	2016	XXX	XXX	XXX	XXX	XXX	XXX	XXX	XXX	XXX	0	XXX	XXX
											12. Totals	(18,395)	(20,898)

SCHEDULE P - PART 2E- COMMERCIAL MULTIPLE PERIL

									• _				
1.	Prior	49,143		25 , 093	20,807						21,475		2,235
2.	2007	0	0	0	0	0	0	0	0	0	0	0	0
3.	2008	XXX	0	0	0	0	0	0	0	0	0	0	0
4.	2009	XXX	XXX	0	0	0	0	0	0	0	0	0	0
5.	2010	XXX	XXX	XXX	0	0	0	0	0	0	0	0	0
6.	2011	XXX	XXX	XXX	XXX	0	0	0	0	0	0	0	0
7.	2012	XXX	XXX	XXX	XXX	XXX	0	0	0	0	0	0	0
8.	2013	XXX	XXX	XXX	XXX	XXX	XXX	0	0	0	0	0	0
9.	2014	XXX	XXX	XXX	XXX	XXX	XXX	XXX	0	0	0	0	0
10.	2015	XXX	XXX	XXX	XXX	XXX	XXX	XXX	xxx	0	0	0	XXX
11.	2016	XXX	XXX	XXX	XXX	XXX	XXX	XXX	XXX	XXX	0	XXX	XXX
											12. Totals	569	2,235

SCHEDULE P - PART 2F - SECTION 1 - MEDICAL PROFESSIONAL LIABILITY - OCCURRENCE

	INCURRED	NET LOSSES	AND DEFEN	ISE AND COS	ST CONTAIN	MENT EXPE	NSES REPOF	RTED AT YEA	AR END (\$00	OMITTED)	DEVELO	OPMENT
Years in Which	1	2	3	4	5	6	7	8	9	10	11	12
Losses Were												
Incurred	2007	2008	2009	2010	2011	2012	2013	2014	2015	2016	One Year	Two Year
1. Prior	Q	Q	0	0	0	0	0	0	0	0	0	0
2. 2007	0	0	0	0	0	0	0	0	0	0	0	0
3. 2008	XXX	0	0	N			0	0	0	0	0	0
4. 2009	XXX	XXX	0					0	0	0	0	0
5. 2010	XXX	XXX	XXX				0	0	0	0	0	0
6. 2011	XXX	XXX	XXX	XXX. 📕		<u> </u>		0	0	0	0	0
7. 2012	XXX	XXX	XXX	XXX	XXX	0	0	0	0	0	0	0
8. 2013	XXX	XXX	XXX	XXX	XXX	XXX	0	0	0	0	0	0
9. 2014	XXX	XXX	XXX	XXX	XXX	XXX	XXX	0	0	0	0	0
10. 2015	XXX	XXX	XXX	XXX	XXX	XXX	XXX	XXX	0	0	0	XXX
11. 2016	XXX	XXX	XXX	XXX	XXX	XXX	XXX	XXX	XXX	0	XXX	XXX
										12. Totals	0	0

SCHEDULE P - PART 2F - SECTION 2 - MEDICAL PROFESSIONAL LIABILITY - CLAIMS-MADE

	1. Prior	0	0	0	0	0	0	0	0	0	0	0	0
	2. 2007	0	0	0	0	0	0	0	0	0	0	0	0
	3. 2008	XXX	0	0	0	0	0	0	0	0	0	0	0
	4. 2009	XXX	XXX	0	0	0	0	0	0	0	0	0	0
	5. 2010	xxx	XXX	XXX	N			0	0	0	0	0	0
	6. 2011	XXX	XXX	XXX					0	0	0	0	0
· ·	7. 2012	XXX	XXX	XXX	XXX	kx.		0	0	0	0	0	0
	3. 2013	xxx		XXX	XXX. 🗖				0	0	0	0	0
	9. 2014	XXX	XXX	XXX	XXX	XXX	XXX	XXX	0	0	0	0	0
1). 2015	xxx	XXX	XXX	XXX	XXX	XXX	XXX	XXX	0	0	0	XXX
1	1. 2016	XXX	XXX	XXX	XXX	XXX	XXX	XXX	XXX	XXX	0	XXX	XXX
											12. Totals	0	0

SCHEDULE P - PART 2G - SPECIAL LIABILITY (OCEAN MARINE, AIRCRAFT (ALL PERILS), BOILER AND MACHINERY)

	1 -												
1. F	Prior	(32)	(14)	(30)	(30)	(30)	(30)	(30)	(30)	(30)	(30)	0	0
2. 2	2007	0	0	0	0	0	0	0	0	0	0	0	0
3. 2	2008	XXX	0	0	0	0	0	0	0	0	0	0	0
4. 2	2009	XXX	XXX	0	0	0	0	0	0	0	0	0	0
5. 2	2010	XXX	XXX	XXX	0	0	0	0	0	0	0	0	0
6. 2	2011	XXX	XXX	XXX	XXX	0	0	0	0	0	0	0	0
7. 2	2012	XXX	XXX	XXX	XXX	XXX	0	0	0	0	0	0	0
8. 2	2013	XXX	XXX	XXX	XXX	XXX	XXX	0	0	0	0	0	0
9. 2	2014	XXX	0	0	0	0	0						
10. 2	2015	XXX	0	0	0	XXX							
11. 2	2016	XXX	0	XXX	XXX								
											12. Totals	0	0

SCHEDULE P - PART 2H - SECTION 1 - OTHER LIABILITY - OCCURRENCE

1.	Prior	69,447							40,315				
2.	2007	0	0	0	0	0	0	0	0	0	0	0	0
3.	2008	xxx	0	0	0	0	0	0	0	0	0	0	0
4.	2009	xxx	XXX	0	0	0	0	0	0	0	0	0	0
5.	2010	xxx	XXX	XXX	0	0	0	0	0	0	0	0	0
6.	2011	xxx	XXX	XXX	XXX	0	0	0	0	0	0	0	0
7.	2012	xxx	XXX	XXX	XXX	XXX	0	0	0	0	0	0	0
8.	2013	XXX	XXX	XXX	XXX	XXX		0	0	0	0	0	0
9.	2014	xxx	XXX	XXX	XXX	XXX		XXX	0	0	0	0	0
10.	2015	xxx	XXX	XXX	XXX	XXX		xxx	xxx	0	0	0	XXX
11.	2016	XXX	XXX	XXX	XXX	XXX	XXX	XXX	XXX	XXX	0	XXX	XXX
											12 Totals	2 835	5 502

SCHEDULE P - PART 2H - SECTION 2 - OTHER LIABILITY - CLAIMS-MADE

1	Prior	(1)	(1)	(1)	(1)	(1)	(1)	(1)	(1)	(1)	(1)	0	0
	2007	0	0	0	0	0	0	0	0	0	0	0	0
		XXX	0	0	0	0	0	0	0	0	0	0	0
	2008	XXX	vvv	0	0	0	0	0	0	0	0	0	0
				0	0	0	0	0	0	0	0	0	0
	2010		XXX			0	0	0	0	0	0	0	0
	2011		XXX				0	0	0	0	0	0	0
	2012		XXX				0	0	0	0	0	0	0
8.	2013		XXX					0	0	0	0	0	0
9.	2014	XXX	XXX	XXX	XXX	XXX	XXX	XXX	0	0	0	0	0
10.	2015	XXX	XXX	XXX	XXX	XXX	XXX	XXX	XXX	0	0	0	XXX
11.	2016	XXX	XXX	XXX	XXX	XXX	XXX	XXX	XXX	XXX	0	XXX	XXX
											12 Totals	0	0

SCHEDULE P - PART 2I - SPECIAL PROPERTY (FIRE, ALLIED LINES, INLAND MARINE, EARTHQUAKE, BURGLARY, AND THEFT)

	INCURRED	NET LOSSES	AND DEFEN	NSE AND CO	ST CONTAIN	MENT EXPE	NSES REPOR	RTED AT YEA	AR END (\$000	OMITTED)	DEVELO	OPMENT
Years in Which	1	2	3	4	5	6	7	8	9	10	11	12
Losses Were												
Incurred	2007	2008	2009	2010	2011	2012	2013	2014	2015	2016	One Year	Two Year
1. Prior	XXX	XXX	XXX	XXX	XXX	XXX	XXX	0	0	0	0	0
2. 2015	XXX	XXX	XXX	XXX	XXX	XXX	XXX	XXX	0	0	0	XXX
3. 2016	XXX	XXX	XXX	XXX	XXX	XXX	XXX	XXX	XXX	0	XXX	XXX
										4. Totals	0	0

SCHEDULE P - PART 2J - AUTO PHYSICAL DAMAGE

1. Prio	·		xxx	xxx	xxx	xxx	xxx	0	(1)	(2)	(1)	(2)
2. 2015	;	xxx	xxx	xxx	xxx	xxx	xxx	xxx	0	0	0	XXX
3. 2016	xxx	xxx	xxx	xxx	xxx	xxx	xxx	xxx	XXX	0	xxx	xxx
										4. Totals	(1)	(2)

SCHEDULE P - PART 2K - FIDELITY, SURETY

1. Prior	xxx	xxx	XXX	XXX	xxx	xxx		50		59	(4)	q
											(+)	
2. 2015	XXX	XXX	XXX	XXX	XXX	XXX	XXX	XXX	0	0	0	XXX
3. 2016	XXX	XXX	XXX	XXX	XXX	XXX	XXX	XXX	XXX	0	XXX	XXX
										4. Totals	(4)	9

SCHEDULE P - PART 2L - OTHER (INCLUDING CREDIT, ACCIDENT AND HEALTH)

1. Prior	xxx		xxx.		xxx	xxx	xxx	0	0	0	0	0
2, 2015	xxx		xxx	xxx				xxx	0	0	0	xxx
3. 2016	XXX	XXX	xxx	XXX	N _{XXX}			XXX	XXX	0	XXX	xxx
										4. Totals	0	0

SCHEDULE P - PART 2M - INTERNATIONAL

0	0	0	0	0	0	0	0	0	0	0	0
0	0	0	0	0	0	0	0	0	0	0	0
xxx	0	0	0	0	0	0	0	0	0	0	0
xxx	xxx	0	0	0	0	0	0	0	0	0	0
xxx	xxx	xxx		0	0	0	0	0	0	0	0
xxx	xxx	xxx			JN			0	0	0	0
xxx	xxx	xxx	xxx.				0	0	0	0	0
xxx	xxx	xxx	xxx	xxx	xxx	0	0	0	0	0	0
xxx		xxx			xxx		0	0	0	0	0
xxx		xxx				xxx	xxx	0	0	0	xxx
xxx	xxx	xxx	XXX	xxx	xxx	xxx	xxx	XXX	0	xxx	xxx
									12 Totals	0	0
	XXX XXX XXX XXX XXX XXX XXX XXX XXX XX					$\begin{array}{c ccccccccccccccccccccccccccccccccccc$	$\begin{array}{c ccccccccccccccccccccccccccccccccccc$	$\begin{array}{c ccccccccccccccccccccccccccccccccccc$	$\begin{array}{c ccccccccccccccccccccccccccccccccccc$		

SCHEDULE P - PART 2N - REINSURANCE Nonproportional Assumed Property

	INCURRED	NET LOSSES	AND DEFEN	ISE AND CO	ST CONTAIN	MENT EXPE	NSES REPOR	RTED AT YEA	R END (\$000	OMITTED)	DEVELC	PMENT
Years in Which	1	2	3	4	5	6	7	8	9	10	11	12
Losses Were Incurred	2007	2008	2009	2010	2011	2012	2013	2014	2015	2016	One Year	Two Year
1. Prior	419			17	(86)	(271)	(271)	(271)	(271)	(271)	0	0
2. 2007	0	0	0	0	0	0	0	0	0	0	0	0
3. 2008	xxx.	0	0	0	0	0	0	0	0	0	0	0
4. 2009	xxx	xxx	0	0	0	0	0	0	0	0	0	0
5. 2010	xxx	xxx	xxx	0	0	0	0	0	0	0	0	0
6. 2011	xxx	xxx	xxx	XXX	0	0	0	0	0	0	0	0
7. 2012	xxx	xxx	xxx	xxx	xxx	0	0	0	0	0	0	0
8. 2013	xxx	xxx	xxx	XXX	xxx	xxx	0	0	0	0	0	0
9. 2014	xxx	xxx	xxx	xxx	xxx	xxx	xxx	0	0	0	0	0
10. 2015	xxx	xxx	xxx	xxx	xxx	xxx	xxx	xxx	0	0	0	xxx
11. 2016	xxx	XXX	xxx	XXX	XXX	XXX	XXX	ххх	XXX	0	xxx	xxx
										12. Totals	0	0

SCHEDULE P - PART 2O - REINSURANCE Nonproportional Assumed Liability

1. Prior .			189,447				192,511		157 , 586	157 , 446	(140)	(3,408)
2. 2007 .	0	0	0	0	0	0	0	0	0	0	0	0
3. 2008.		0	0	0	0	0	0	0	0	0	0	0
4. 2009.	xxx	xxx	0	0	0	0	0	0	0	0	0	0
5. 2010.		xxx	xxx	0	0	0	0	0	0	0	0	0
6. 2011.		xxx	xxx	xxx	0	0	0	0	0	0	0	0
7. 2012.		xxx	xxx	xxx	xxx	0	0	0	0	0	0	0
8. 2013.		xxx	xxx	xxx	xxx	xxx	0	0	0	0	0	0
9. 2014 .	xxx	xxx	xxx	xxx	xxx	xxx	xxx	0	0	0	0	0
10. 2015	xxx	xxx	xxx	xxx	xxx	xxx	xxx	xxx	0	0	0	xxx
11. 2016	xxx	xxx	xxx	xxx	xxx	xxx	xxx	xxx	xxx	0	xxx	ххх
										12. Totals	(140)	(3,408)

SCHEDULE P - PART 2P - REINSURANCE Nonproportional Assumed Financial Lines

1. Prior	0	0	0	0	0	0	0	0	0	0	0	0
2. 2007	0	0	0	0	0	0	0	0	0	0	0	0
3. 2008	xxx	0	0	0	0	0	0	0	0	0	0	0
4. 2009	xxx		0	0	0	0	0	0	0	0	0	0
5. 2010	xxx	xxx	xxx			0		0	0	0	0	0
6. 2011	xxx		xxx	xxx		N		0	0	0	0	0
7. 2012	xxx		xxx	xxx				0	0	0	0	0
8. 2013	xxx	XXX	xxx.	XXX		xxx	0	0	0	0	0	0
	XXX		xxx				xxx	0	0	0	0	0
	xxx						xxx		0	0	0	XXX
11. 2016	XXX	XXX	XXX	XXX	XXX	XXX	xxx	XXX	xxx	0	XXX	XXX
2010	~~~	~~~	~~~	~~~	~~~	~~~		~~~	~~~	0		
12. Totals												0

	INCURRED I	NET LOSSES	S AND DEFEN	SE AND COS	ST CONTAINI	MENT EXPEN	ISES REPOF	RTED AT YEA	R END (\$000	OMITTED)	DEVELC	PMENT
ears in Which	1	2	3	4	5	6	7	8	9	10	11	12
Losses Were Incurred	2007	2008	2009	2010	2011	2012	2013	2014	2015	2016	One Year	Two Yea
1. Prior		652	1,724	25							0	
2. 2007	0	0	0	0	0	0	0	0	0	0	0	
3. 2008	xxx	0	0	0	0	0	0	0	0	0	0	
4. 2009	XXX	XXX	0	0	0	0	0	0	0	0	0	
5. 2010	XXX	XXX	XXX	0	0	0	0	0	0	0	0	
6. 2011	xxx	XXX	xxx	xxx	0	0	0	0	0	0	0	
7. 2012	xxx	XXX	XXX	XXX	XXX	0	0	0	0	0	0	
8. 2013	xxx	XXX	XXX	XXX	XXX	XXX	0	0	0	0	0	
9. 2014	xxx	XXX	XXX	XXX	XXX	XXX	XXX	0	0	0	0	
10. 2015	xxx	XXX	xxx	xxx	XXX	XXX	XXX	XXX	0	0	0	xxx.
11. 2016	XXX	xxx	XXX	xxx	XXX	xxx	xxx	XXX	xxx	0	XXX	XXX

SCHEDULE P - PART 2R - SECTION 2 - PRODUCTS LIABILITY - CLAIMS-MADE

1. Prior	0	0	0	0	0	0	0	0	0	0	0	0
2. 2007	0	0	0	0	0	0	0	0	0	0	0	0
3. 2008	xxx	0	0	0	0	0	0	0	0	0	0	0
4. 2009	xxx	XXX	0	0	0	0	0	0	0	0	0	0
5. 2010	xxx	XXX	XXX	0	0	0	0	0	0	0	0	0
6. 2011	xxx	XXX	XXX		0			0	0	0	0	0
7. 2012	xxx	XXX	XXX	XXX	XXX	0		0	0	0	0	0
8. 2013	xxx	XXX	XXX	XXX	XXX	xxx	0	0	0	0	0	0
9. 2014	xxx	XXX	XXX	XXX	XXX	xxx	XXX	0	0	0	0	0
10. 2015	xxx	XXX	XXX	XXX	XXX	xxx	XXX	xxx	0	0	0	XXX
11. 2016	xxx	ххх	xxx	xxx	xxx	ххх	xxx	ххх	xxx	0	xxx	xxx
										12. Totals	0	0

SCHEDULE P - PART 2S - FINANCIAL GUARANTY/MORTGAGE GUARANTY

1. Prior	xxx	xxx	xxx	xxx	xxx	xxx	xxx	0	0	0	0	0
2. 2015		xxx	XXX	xxx				XXX	0	0	0	xxx
3. 2016	xxx	xxx	xxx	xxx	XXX		xxx	xxx	xxx	0	xxx	xxx
										4. Totals	0	0

SCHEDULE P - PART 2T – WARRANTY

1. Prior XXX XXX XXX XXX XXX 0 2. 2015 XXX XXX XXX XXX XXX XXX 0			
	0 0	0	
3. 2016 XXX XXX XXX XXX XXX XXX XXX XXX XXX X	«	xxx	XXX
	4. Totals		

SCHEDULE P - PART 3A - HOMEOWNERS/FARMOWNERS

12

11

Γ

Т

						(\$000 OI	VITTED)						Number of
		1	2	3	4	5	6	7	8	9	10	Number of	Claims
Vaara	in Which											Claims	Closed
	es Were											Closed With Loss	Without Loss
	urred	2007	2008	2009	2010	2011	2012	2013	2014	2015	2016	Payment	Payment
1.	Prior	000	631	1,072	1 , 105	1,203	1,253	1,259	1,263	1,271	1,271		14
2.	2007	2	(6)	(6)	(6)	(6)	(6)	(6)	(6)	(6)	(6)	17	4
3.	2008	XXX	(5)	(5)	(5)	(5)	(5)	(5)	(5)	(5)	(5)	6	3
4.	2009	XXX	XXX	0	0	0	0	0	0	0	0	0	0
5.	2010	XXX	XXX	XXX	0	0	0	0	0	0	0	0	0
6.	2011	XXX	XXX	XXX	XXX	0	0	0	0	0	0	0	0
7.	2012	XXX	XXX	XXX	XXX	XXX	0	0	0	0	0	0	0
8.	2013	XXX	XXX	XXX	XXX	XXX	XXX	0	0	0	0	0	0
9.	2014	XXX	XXX	XXX	XXX	XXX	XXX	XXX	0	0	0	0	0
10.	2015	XXX	XXX	XXX	XXX	XXX	XXX	XXX	XXX	0	0	0	0
11.	2016	XXX	XXX	XXX	XXX	XXX	XXX	XXX	XXX	XXX	0	0	0

SCHEDULE P - PART 3B - PRIVATE PASSENGER AUTO LIABILITY/MEDICAL

1.	Prior	000				1,205	1,218	1,215	1,216	1,215	1,214	80	
2.	2007	0	0	0	0	0	0	0	0	0	0	0	1
3.	2008	XXX	0	0	0	0	0	0	0	0	0	0	0
4.	2009	XXX	XXX	0	0	0	0	0	0	0	0	0	0
5.	2010	XXX	XXX	XXX	0	0	0	0	0	0	0	0	0
6.	2011	XXX	XXX	XXX	XXX	0	0	0	0	0	0	0	0
7.	2012	xxx	XXX	XXX	XXX	XXX	0	0	0	0	0	0	0
8.	2013	XXX	XXX	XXX	XXX	XXX	xxx	0	0	0	0	0	0
9.	2014	xxx	XXX	xxx		XXX	xxx	XXX	0	0	0	0	0
10.	2015	XXX	XXX	XXX	XXX	XXX	xxx	XXX	XXX	0	0	0	0
11.	2016	XXX	XXX	XXX	XXX	XXX	XXX	XXX	XXX	XXX	0	0	0

SCHEDULE P - PART 3C - COMMERCIAL AUTO/TRUCK LIABILITY/MEDICAL

1.	Prior	000		3,665	4 ,015	4,444	4 , 440	4,463	4,442	4,436	4 , 525		
2.	2007	15		45	53		61	61	61	61	61	0	0
3.	2008	XXX	0	0	0	0	0	0	0	0	0	0	0
4.	2009	XXX	XXX	0	0	0	0	0	0	0	0	0	0
5.	2010	XXX	XXX	XXX	0	0	0	0	0	0	0	0	0
6.	2011	XXX	XXX	XXX	XXX	0	0	0	0	0	0	0	0
7.	2012	XXX	XXX	XXX	XXX	XXX	0	0	0	0	0	0	0
8.	2013	XXX	XXX	XXX	XXX	XXX	XXX	0	0	0	0	0	0
9.	2014	XXX	XXX	XXX	XXX	XXX	XXX	XXX	0	0	0	0	0
10.	2015	XXX	XXX	XXX	XXX	XXX	XXX	XXX	xxx	0	0	0	0
11.	2016	XXX	XXX	XXX	XXX	XXX	XXX	XXX	XXX	XXX	0	0	0

SCHEDULE P - PART 3D - WORKERS' COMPENSATION (EXCLUDING EXCESS WORKERS' COMPENSATION)

				· · ·						· ·			
1.	Prior		2,171	2,514	4 , 101	5,464	10,051			7,632	7 ,809		107
2.	2007	0	0	0	0	0	0	0	0	0	0	0	0
3.	2008	XXX	0	0	0	0	0	0	0	0	0	0	0
4.	2009	XXX	XXX	0	0	0	0	0	0	0	0	0	0
5.	2010	XXX	XXX	XXX	0	0	0	0	0	0	0	0	0
6.	2011	XXX	XXX	XXX	xxx	0	0	0	0	0	0	0	0
7.	2012	xxx	xxx	XXX	xxx	xxx	0	0	0	0	0	0	0
8.	2013	XXX	xxx	XXX	xxx	XXX	xxx	0	0	0	0	0	0
9.	2014	XXX	XXX	xxx	xxx	XXX	xxx	xxx	0	0	0	0	0
10.	2015	XXX	XXX	xxx	xxx	XXX	xxx	XXX	xxx	0	0	0	0
11.	2016	XXX	XXX	XXX	XXX	XXX	XXX	XXX	XXX	XXX	0	0	0

SCHEDULE P - PART 3E - COMMERCIAL MULTIPLE PERIL

1.	Prior	000		9,320	11,593	13,310	13,744	14,632					
2.	2007	0	0	0	0	0	0	0	0	0	0	0	0
3.	2008	XXX	0	0	0	0	0	0	0	0	0	0	0
4.	2009	XXX	XXX	0	0	0	0	0	0	0	0	0	0
5.	2010	XXX	XXX	XXX	0	0	0	0	0	0	0	0	0
6.	2011	XXX	XXX	XXX	XXX	0	0	0	0	0	0	0	0
7.	2012	XXX	XXX	XXX	XXX	XXX	0	0	0	0	0	0	0
8.	2013	XXX	XXX	XXX	XXX	XXX	XXX	0	0	0	0	0	0
9.	2014	XXX	XXX	XXX	XXX	XXX	XXX	XXX	0	0	0	0	0
10.	2015	XXX	XXX	XXX	XXX	XXX	XXX	XXX	XXX	0	0	0	0
11.	2016	XXX	XXX	XXX	XXX	XXX	XXX	XXX	XXX	XXX	0	0	0

SCHEDULE P - PART 3F - SECTION 1 - MEDICAL PROFESSIONAL LIABILITY - OCCURRENCE

٦

12

11

CUMULATIVE PAID NET LOSSES AND DEFENSE AND COST CONTAINMENT EXPENSES REPORTED AT YEAR END

Т

					(\$000 OI							Niversia and
		-	-		· · ·	VIITED)	_	-	-			Number of
	1	2	3	4	5	6	7	8	9	10	Number of	Claims
											Claims	Closed
Years in Which											Closed With	Without
Losses Were											Loss	Loss
Incurred	2007	2008	2009	2010	2011	2012	2013	2014	2015	2016	Payment	Payment
1. Prior	000	0	0			0		0	0	0	0	0
2. 2007	0	0	0	N			0	0	0	0	0	0
3. 2008	XXX	0	0				0	0	0	0	0	0
4. 2009	XXX	XXX	0			0	<u>م</u>	0	0	0	0	0
5. 2010	XXX	XXX	XXX	0	0	0	0	0	0	0	0	0
6. 2011	XXX	XXX	XXX	XXX	0	0	0	0	0	0	0	0
7. 2012	XXX	XXX	XXX	XXX	XXX	0	0	0	0	0	0	0
8. 2013	XXX	XXX	XXX	XXX	XXX	XXX	0	0	0	0	0	0
9. 2014	XXX	XXX	XXX	XXX	XXX	XXX	XXX	0	0	0	0	0
10. 2015	XXX	XXX	XXX	XXX	XXX	XXX	XXX	XXX	0	0	0	0
11. 2016	XXX	XXX	XXX	XXX	XXX	XXX	XXX	XXX	XXX	0	0	0

SCHEDULE P - PART 3F - SECTION 2 - MEDICAL PROFESSIONAL LIABILITY - CLAIMS-MADE

1. Prior		0	0	0	0	0	0	0	0	0	0	0
2. 2007		0	0	0	0	0	0	0	0	0	0	0
3. 2008		0	0	0	0	0	0	0	0	0	0	0
4. 2009			0	^				0	0	0	0	0
5. 2010			XXX	N				0	0	0	0	0
6. 2011			XXX	XXX			0	0	0	0	0	0
7. 2012		XXX	XXX	XXX.				0	0	0	0	0
8. 2013			XXX	XXX	XXX	XXX	0	0	0	0	0	0
9. 2014		XXX	XXX	XXX	XXX	XXX	XXX	0	0	0	0	0
10. 2015		XXX	XXX	XXX	XXX	XXX	XXX	XXX	0	0	0	0
11. 2016	XXX	XXX	XXX	XXX	XXX	XXX	XXX	XXX	XXX	0	0	0

SCHEDULE P - PART 3G - SPECIAL LIABILITY (OCEAN MARINE, AIRCRAFT (ALL PERILS), BOILER AND MACHINERY)

1.	Prior		(11)	(30)	(30)	(30)	(30)	(30)	(30)	(30)	(30)	XXX	XXX
2.	2007	0	0	0	0	0	0	0	0	0	0	XXX	XXX
3.	2008	XXX	0	0	0	0	0	0	0	0	0	XXX	XXX
4.	2009	XXX	XXX	0	0	0	0	0	0	0	0	XXX	XXX
5.	2010	XXX	XXX	XXX	0	0	0	0	0	0	0	XXX	XXX
6.	2011	XXX	XXX	XXX	XXX	0	0	0	0	0	0	XXX	XXX
7.	2012	XXX	XXX	XXX	XXX	XXX	0	0	0	0	0	XXX	XXX
8.	2013	XXX	XXX	XXX	XXX	XXX	XXX	0	0	0	0	XXX	XXX
9.	2014	XXX	XXX	XXX	XXX	XXX	xxx	XXX	0	0	0	XXX	XXX
10.	2015	XXX	XXX	XXX	XXX	XXX	XXX	XXX	XXX	0	0	XXX	XXX
11.	2016	XXX	XXX	XXX	XXX	XXX	XXX	XXX	XXX	XXX	0	XXX	XXX

SCHEDULE P - PART 3H - SECTION 1 - OTHER LIABILITY - OCCURRENCE

1.	Prior	000		(15,997)	5,042		21,887	25,378				132	
2.	2007	0	0	0	0	0	0	0	0	0	0	0	0
3.	2008	xxx	0	0	0	0	0	0	0	0	0	0	0
4.	2009	xxx	XXX	0	0	0	0	0	0	0	0	0	0
5.	2010	xxx	XXX	XXX	0	0	0	0	0	0	0	0	0
6.	2011	XXX	XXX	XXX	XXX	0	0	0	0	0	0	0	0
7.	2012	XXX	XXX	XXX	XXX	XXX	0	0	0	0	0	0	0
8.	2013	xxx	XXX	xxx	XXX	xxx	xxx	0	0	0	0	0	0
9.	2014	xxx	XXX	XXX	XXX	xxx	xxx	xxx	0	0	0	0	0
10.	2015	xxx	XXX	XXX	XXX	XXX	xxx	XXX	xxx	0	0	0	0
11.	2016	XXX	XXX	XXX	XXX	XXX	XXX	XXX	XXX	XXX	0	0	0

SCHEDULE P - PART 3H - SECTION 2 - OTHER LIABILITY - CLAIMS-MADE

1.	Prior	000	0	(1)	(1)	(1)	(1)	(1)	(1)	(1)	(1)	0	0
2.	2007	0	0	0	0	0	0	0	0	0	0	0	0
3.	2008	XXX	0	0	0	0	0	0	0	0	0	0	0
4.	2009	XXX	XXX	0	0	0	0	0	0	0	0	0	0
5.	2010	XXX	XXX	XXX	0	0	0	0	0	0	0	0	0
6.	2011	XXX	XXX	XXX	XXX	0	0	0	0	0	0	0	0
7.	2012	XXX	XXX	XXX	XXX	XXX	0	0	0	0	0	0	0
8.	2013	XXX	XXX	XXX	XXX	XXX	XXX	0	0	0	0	0	0
9.	2014	xxx	XXX	XXX	XXX	XXX	xxx	XXX	0	0	0	0	0
10.	2015	xxx	XXX	XXX	XXX	XXX	XXX	XXX	XXX	0	0	0	0
11.	2016	XXX	XXX	XXX	XXX	XXX	XXX	XXX	XXX	XXX	0	0	0

SCHEDULE P - PART 3I - SPECIAL PROPERTY (FIRE, ALLIED LINES, INLAND MARINE, EARTHQUAKE, BURGLARY, AND THEFT)

	CUMUL	ATIVE PAID	NET LOSSES	AND DEFEN			MENT EXPE	NSES REPOR	RTED AT YEA	REND	11	12
					(\$000 O	MITTED)						Number of
	1	2	3	4	5	6	7	8	9	10	Number of	Claims
											Claims	Closed
Years in Which							Closed With	Without				
Losses Were							Loss	Loss				
Incurred	2007	2008	2009	2010	2011	2012	2013	2014	2015	2016	Payment	Payment
1. Prior	XXX	XXX	XXX	XXX	XXX	XXX	XXX		0	0	XXX	xxx
2. 2015	XXX	XXX	XXX	XXX	XXX	XXX	XXX	XXX	0	0	XXX	
3. 2016	XXX	XXX	XXX	XXX	XXX	XXX	XXX	XXX	xxx	0	XXX	xxx

SCHEDULE P - PART 3J - AUTO PHYSICAL DAMAGE

1. Prio				xxx	xxx	xxx	xxx		(1)	(2)	0	0
2. 201				xxx	xxx	xxx		xxx	0	0	0	0
3. 2016	xxx	xxx	xxx	xxx	xxx	xxx	xxx	xxx	xxx	0	0	0

SCHEDULE P - PART 3K - FIDELITY/SURETY

1. Prior			xxx	xxx	xxx	xxx	xxx		12		XXX	
2. 2015	xxx		xxx						0	0	xxx	xxx
3. 2016	xxx	xxx	xxx	xxx	xxx	xxx	xxx	xxx	xxx	0	xxx	xxx

SCHEDULE P - PART 3L - OTHER (INCLUDING CREDIT, ACCIDENT AND HEALTH)

1. Prior	xxx	xxx	xxx		××					0	xxx	xxx
2. 2015	XXX	xxx				XXX			0	0	xxx	xxx
3. 2016	XXX	XXX	xxx	xxx	XXX	XXX	XXX	xxx	xxx	0	XXX	xxx

SCHEDULE P - PART 3M - INTERNATIONAL

	1											
1. Prior		0	0	0	0	0	0	0	0	0	xxx	xxx
2. 2007	0	0	0	0	0	0	0	0	0	0	xxx	xxx
3. 2008		0	0	0	0	0	0	0	0	0		
4. 2009	xxx	xxx	0	0	0	0	0	0	0	0	xxx	xxx
5. 2010	xxx	xxx	xxx	N				0	0	0	xxx	xxx
6. 2011		xxx	xxx	xxx			0	0	0	0	xxx	xxx
7. 2012		xxx	xxx	xxx		-	0	0	0	0	xxx	xxx
8. 2013	xxx	xxx	xxx	xxx	xxx	xxx	0	0	0	0	xxx	xxx
9. 2014		xxx	xxx	xxx	xxx	xxx	xxx	0	0	0	xxx	xxx
10. 2015	xxx		xxx		xxx		xxx		0	0		xxx
11. 2016	xxx	xxx	xxx	xxx	xxx	xxx	xxx	xxx	xxx	0	xxx	xxx

SCHEDULE P - PART 3N - REINSURANCE NONPROPORTIONAL ASSUMED PROPERTY

	CUMUL	ATIVE PAID	NET LOSSES	AND DEFEN	SE AND CO	ST CONTAIN	MENT EXPE	NSES REPOR	RTED AT YEA	R END	11	12
		-			(\$000 OI	/		-	-			Number of
	1	2	3	4	5	6	7	8	9	10	Number of Claims	Claims Closed
Years in Which Losses Were Incurred	2007	2008	2009	2010	2011	2012	2013	2014	2015	2016	Closed With Loss Payment	Without Loss Payment
incuireu	2007	2000	2009	2010	2011	2012	2013	2014	2013	2010	Fayment	Fayment
1. Prior		(113)	(271)	(271)	(271)	(271)	(271)	(271)	(271)	(271)	xxx	xxx
2. 2007	0	0	0	0	0	0	0	0	0	0	xxx	xxx
3. 2008	xxx	0	0	0	0	0	0	0	0	0	xxx	xxx
4. 2009	xxx	xxx	0	0	0	0	0	0	0	0	xxx	xxx
5. 2010	xxx	xxx	xxx.	0	0	0	0	0	0	0	xxx	xxx
6. 2011	XXX	xxx	xxx.	xxx	0	0	0	0	0	0	xxx	xxx
7. 2012	XXX	xxx	xxx.	xxx	XXX	0	0	0	0	0	xxx	xxx
8. 2013	xxx	xxx	xxx.	xxx	XXX	xxx.	0	0	0	0	xxx	xxx
9. 2014	xxx	xxx	xxx.	xxx	XXX	xxx.	XXX	0	0	0	xxx	xxx
10. 2015	xxx	xxx	xxx	xxx	xxx	xxx	xxx.	xxx.	0	0	xxx	XXX
11. 2016	xxx	xxx	xxx	xxx	xxx	xxx	xxx	xxx	xxx	0	xxx	xxx

SCHEDULE P - PART 30 - REINSURANCE NONPROPORTIONAL ASSUMED LIABILITY

1. Pr	rior		37 ,755	77 , 434	87,685		115,905	137,710	128,322	130,704	131,042	xxx	XXX
2. 20	007	0	0	0	0	0	0	0	0	0	0	xxx	xxx
3. 20	008		0	0	0	0	0	0	0	0	0	xxx	xxx
4. 20	009			0	0	0	0	0	0	0	0	xxx	xxx
5. 20	010			xxx	0	0	0	0	0	0	0		xxx
6. 20	011	xxx		xxx	xxx	0	0	0	0	0	0	xxx	xxx
7. 20	012	xxx.	xxx	xxx	xxx	xxx	0	0	0	0	0	xxx	xxx
8. 20	013	xxx	xxx	xxx	xxx	xxx	xxx	0	0	0	0	xxx	xxx
9. 20	014	xxx	xxx	xxx	xxx	xxx	xxx	xxx	0	0	0	xxx	xxx
10. 20	015	xxx	xxx	xxx	xxx	xxx	xxx	xxx	xxx	0	0	xxx	xxx
11. 20	016	xxx	xxx	xxx	xxx	xxx	xxx	xxx	xxx	xxx	0	xxx	xxx

SCHEDULE P - PART 3P - REINSURANCE NONPROPORTIONAL ASSUMED FINANCIAL LINES

1.	Prior	000	0	0	0	0	0	0	0	0	0	XXX	XXX
2.	2007	0	0	0	0	0	0	0	0	0	0	xxx	xxx
3.	2008	xxx	0	0	0	0	0	0	0	0	0	xxx	xxx
4.	2009	xxx	XXX	0	0	0	0	0	0	0	0	xxx	xxx
5.	2010	xxx	XXX	XXX	N			0	0	0	0	xxx	xxx
6.	2011	xxx	xxx.	XXX	xxx.			0	0	0	0	xxx	xxx
7.	2012	XXX	XXX	XXX	xxx			0	0	0	0	xxx	xxx
8.	2013	xxx	xxx.	XXX	xxx	xxx	xxx.	0	0	0	0	xxx	xxx
9.	2014	xxx	xxx.	XXX	xxx	xxx	xxx.	xxx	0	0	0	xxx	xxx
10.	2015	xxx	xxx.	xxx.	xxx.	xxx	xxx.	xxx	xxx	0	0	xxx	xxx
11.	2016	xxx	xxx	xxx	xxx	xxx	xxx	xxx	xxx	xxx	0	xxx	xxx

	CUMUL		NET LOSSES	AND DEFEN	(\$000 ON			ISES REPOR	IED AT YEA	R END	11	12 Number o
Years in Which Losses Were Incurred	1 2007	2 2008	3 2009	4 2010	5 2011	6 2012	7 2013	8 2014	9 2015	10 2016	Number of Claims Closed With Loss Payment	Claims Closed Without Loss Payment
1. Prior		0										
2. 2007	0	0	0	0	0	0	0	0	0	0	0	
3. 2008	xxx	0	0	0	0	0	0	0	0	0	0	(
4. 2009	xxx	xxx	0	0	0	0	0	0	0	0	0	
5. 2010	xxx	XXX	xxx	0	0	0	0	0	0	0	0	(
6. 2011	xxx	xxx	xxx	xxx	0	0	0	0	0	0	0	
7. 2012	xxx	xxx	xxx	xxx	xxx	0	0	0	0	0	0	
8. 2013	xxx	xxx	xxx	xxx	xxx	XXX	0	0	0	0	0	
9. 2014	xxx	XXX	xxx	XXX	XXX	XXX	xxx	0.	0	0	0	
10. 2015	xxx	XXX	xxx	XXX	XXX	XXX	XXX	XXX	0	0	0	
11. 2016	xxx	xxx	xxx	xxx	xxx	xxx	xxx	XXX	xxx	0	0	(

SCHEDULE P - PART 3R - SECTION 2 - PRODUCTS LIABILITY - CLAIMS-MADE

1.	Prior	000	0	0	0	0	0	0	0	0	0	0	0
2.	2007	0	0	0	0	0	0	0	0	0	0	0	0
3.	2008	xxx	0	0	0	0	0	0	0	0	0	0	0
4.	2009	xxx	xxx	0	0	0	0	0	0	0	0	0	0
5.	2010	xxx	xxx	xxx			N		0	0	0	0	0
6.	2011	XXX	XXX	xxx	xxx	0		0	0	0	0	0	0
7.	2012	XXX	XXX	xxx	xxx	XXX	0	0	0	0	0	0	0
8.	2013	xxx	xxx	xxx	xxx	xxx	xxx	0	0	0	0	0	0
9.	2014	xxx	xxx	xxx	xxx	xxx	xxx	xxx	0	0	0	0	0
10.	2015	xxx	xxx	xxx	xxx	xxx	xxx	xxx	xxx	0	0	0	0
11.	2016	xxx	XXX	xxx	xxx	xxx	XXX	xxx	xxx	xxx	0	0	0

SCHEDULE P - PART 3S - FINANCIAL GUARANTY/MORTGAGE GUARANTY

1. Prior			xxx						0	0		xxx
2. 2015	xxx	xxx	xxx	xxx.				xxx	0	0	xxx	xxx
3. 2016	XXX	xxx	XXX	xxx	XXX	XXX	XXX	XXX	XXX	0	xxx	xxx

SCHEDULE P - PART 3T - WARRANTY

1.	Prior	xxx		xxx	xxx		XX			0	0	0	0
2.	2015	xxx			xxx.				xxx	0	0	0	0
	2016	xxx	xxx	xxx	XXX	XXX	XXX	xxx	XXX	xxx	0	0	0

SCHEDULE P - PART 4A - HOMEOWNERS/FARMOWNERS

	BULK AND IE	BNR RESERVES	S ON NET LOSS	SES AND DEFE	NSE AND COST	CONTAINMEN	IT EXPENSES F	REPORTED AT	YEAR END (\$00	00 OMITTED)
Years in Which	1	2	3	4	5	6	7	8	9	10
Losses Were				0010						0010
Incurred	2007	2008	2009	2010	2011	2012	2013	2014	2015	2016
1. Prior			69	4		66	15	0	0	0
2. 2007		(1)	(1)	0	0	0	0	0	0	0
3. 2008	XXX	0	0	0	0	0	0	0	0	0
4. 2009	XXX	XXX	0	0	0	0	0	0	0	0
5. 2010	XXX	XXX	XXX	0	0	0	0	0	0	0
6. 2011	XXX	XXX	XXX	XXX	0	0	0	0	0	0
7. 2012	XXX	XXX	XXX	XXX	XXX	0	0	0	0	0
8. 2013	XXX	XXX	XXX	XXX	XXX	XXX	0	0	0	0
9. 2014	xxx	XXX	XXX	XXX	XXX	XXX	xxx	0	0	0
10. 2015	XXX	XXX	xxx	XXX	XXX	XXX	xxx	XXX	0	0
11. 2016	XXX	XXX	XXX	XXX	XXX	XXX	XXX	XXX	XXX	0

SCHEDULE P - PART 4B - PRIVATE PASSENGER AUTO LIABILITY/MEDICAL

1. Prior		158	106	0	72	0	0	0	0	0
2. 2007		0	0	0	0	0	0	0	0	0
3. 2008		0	0	0	0	0	0	0	0	0
4. 2009		xxx	0	0	0	0	0	0	0	0
5. 2010		xxx	XXX	0	0	0	0	0	0	0
6. 2011		XXX	XXX	XXX	0	0	0	0	0	0
7. 2012		xxx	XXX	XXX		0	0	0	0	0
8. 2013		XXX	XXX	XXX	XXX	XXX	0	0	0	0
9. 2014		xxx	XXX	XXX	xxx	XXX	xxx	0	0	0
10. 2015		xxx	xxx	XXX	xxx	XXX		XXX	0	0
11. 2016	XXX	XXX	XXX	XXX	XXX	XXX	XXX	XXX	XXX	0

SCHEDULE P - PART 4C - COMMERCIAL AUTO/TRUCK LIABILITY/MEDICAL

1.	Prior	8,777	654	204		271	18	11	7	9	0
2.	2007	30	14	7	3	1	0	0	0	0	0
3.	2008	XXX	0	0	0	0	0	0	0	0	0
4.	2009	XXX	XXX	0	0	0	0	0	0	0	0
5.	2010	XXX	XXX	XXX	0	0	0	0	0	0	0
6.	2011	XXX	XXX	XXX	XXX	0	0	0	0	0	0
7.	2012	XXX	XXX	XXX	XXX		0	0	0	0	0
8.	2013	XXX	XXX	xxx	xxx		XXX	0	0	0	0
9.	2014	XXX	XXX	XXX	XXX	XXX	XXX		0	0	0
10.	2015	xxx	XXX	xxx	xxx	xxx	XXX		xxx	0	0
11.	2016	XXX	XXX	XXX	XXX	XXX	XXX	XXX	XXX	XXX	0

SCHEDULE P - PART 4D - WORKERS' COMPENSATION

1.	Prior			13,949	14,757	10 , 561			11,607	6,970	1,396
2.	2007	0	0	0	0	0	0	0	0	0	0
3.	2008	XXX	0	0	0	0	0	0	0	0	0
4.	2009	XXX	XXX	0	0	0	0	0	0	0	0
5.	2010	XXX	XXX	XXX	0	0	0	0	0	0	0
6.	2011	XXX	XXX	XXX	XXX	0	0	0	0	0	0
7.	2012	XXX	XXX	XXX	XXX		0	0	0	0	0
8.	2013	XXX	XXX	XXX	XXX	xxx	XXX	0	0	0	0
9.	2014	XXX	XXX	XXX	XXX	XXX	XXX		0	0	0
10.	2015	XXX	XXX	XXX	XXX	xxx	XXX	xxx	XXX	0	0
11.	2016	XXX	XXX	XXX	XXX	XXX	XXX	XXX	XXX	XXX	0

SCHEDULE P - PART 4E - COMMERCIAL MULTIPLE PERIL

1.	Prior		11 , 184		4,041	2,085		619		2,132	2,227
2.	2007	0	0	0	0	0	0	0	0	0	0
3.	2008	XXX	0	0	0	0	0	0	0	0	0
4.	2009		XXX	0	0	0	0	0	0	0	0
5.	2010	XXX	XXX	XXX	0	0	0	0	0	0	0
6.	2011		XXX	xxx	XXX	0	0	0	0	0	0
7.	2012	XXX	XXX	XXX	XXX	XXX	0	0	0	0	0
8.	2013	xxx	XXX	xxx	XXX	XXX	XXX	0	0	0	0
9.	2014	XXX	XXX	XXX	XXX	XXX	XXX	XXX	0	0	0
10.	2015		XXX	XXX	XXX	XXX	XXX		XXX	0	0
11.	2016	XXX	XXX	XXX	XXX	XXX	XXX	XXX	XXX	XXX	0

SCHEDULE P - PART 4F - SECTION 1 - MEDICAL PROFESSIONAL LIABILITY - OCCURRENCE

	BULK AND I	BNR RESERVES	S ON NET LOSS	SES AND DEFE	NSE AND COST	CONTAINMEN	IT EXPENSES F	REPORTED AT	YEAR END (\$00	0 OMITTED)
Years in Which	1	2	3	4	5	6	7	8	9	10
Losses Were Incurred	2007	2008	2009	2010	2011	2012	2013	2014	2015	2016
1. Prior	0	0	0	0	0	0	0	0	0	0
2. 2007		.0			.0	0	0	0		
3. 2008	xxx	0	0			0	0	0	0	0
4. 2009		XXX	0				0	0	0	0
5. 2010	XXX	XXX	XXX			0	0	0	0	0
6. 2011	XXX	XXX	XXX		0	0	0	0	0	0
7. 2012	XXX	XXX	XXX	XXX	XXX	0	0	0	0	0
8. 2013	XXX	XXX	XXX	XXX	XXX	XXX	0	0	0	0
9. 2014	XXX	XXX	XXX	XXX	XXX	XXX	xxx	0	0	0
10. 2015	XXX	XXX	XXX	XXX	XXX	XXX		XXX	0	0
11. 2016	XXX	XXX	XXX	XXX	XXX	XXX	XXX	XXX	XXX	0

SCHEDULE P - PART 4F - SECTION 2 – MEDICAL PROFESSIONAL LIABILITY - CLAIMS-MADE

				-			-			
1. Pric	or0	0	0	0	0	0	0	0	0	0
2. 200		0	0	0	0	0	0	0	0	0
3. 200	8XXX	0	0	0	0	0	0	0	0	0
4. 200	9		0		0	0	0	0	0	0
5. 201	0					0	0	0	0	0
6. 201	1XXX		XXX			0	0	0	0	0
7. 201	2XXX				XXX	0	0	0	0	0
8. 201	3XXX	XXX	XXX	XXX	XXX	XXX	0	0	0	0
9. 201	4			XXX	xxx			0	0	0
10. 201	5XXX			XXX	xxx			XXX	0	0
11. 201	6 XXX	XXX	XXX	XXX	XXX	XXX	XXX	XXX	XXX	0

SCHEDULE P - PART 4G - SPECIAL LIABILITY (OCEAN MARINE, AIRCRAFT (ALL PERILS), BOILER AND MACHINERY)

1. Prior	1	1	0	(0	0	0	0	0	0
2. 2007	0	0	0	(0	0	0	0	0	0
3. 2008	XXX	0	0	(0	0	0	0	0	0
4. 2009	XXX	XXX	0	(0	0	0	0	0	0
5. 2010	XXX	XXX	XXX	(0	0	0	0	0	0
6. 2011	XXX	XXX	XXX	XXX	0	0	0	0	0	0
7. 2012	XXX	XXX	XXX	XXX		0	0	0	0	0
8. 2013	XXX	XXX	XXX	XXX	xxx	XXX	0	0	0	0
9. 2014	XXX	XXX	XXX	XXX	xxx	XXX		0	0	0
10. 2015	xxx	xxx	xxx	XXX		xxx		xxx	0	0
11. 2016	XXX	XXX	XXX	XXX	XXX	XXX	XXX	XXX	XXX	0

SCHEDULE P - PART 4H - SECTION 1 - OTHER LIABILITY - OCCURRENCE

1.	Prior			<u>5</u> ,774							4,301
2.	2007	0	0	0	0	0	0	0	0	0	0
3.	2008	XXX	0	0	0	0	0	0	0	0	0
4.	2009	XXX	XXX	0	0	0	0	0	0	0	0
5.	2010	XXX	XXX	XXX	0	0	0	0	0	0	0
6.	2011	XXX	XXX	XXX	XXX	0	0	0	0	0	0
7.	2012	XXX	XXX	XXX	XXX	XXX	0	0	0	0	0
8.	2013	XXX	XXX	XXX	XXX	XXX	XXX	0	0	0	0
9.	2014	XXX	XXX	XXX	XXX	XXX	XXX	xxx	0	0	0
10.	2015	XXX	XXX	XXX	XXX	XXX	XXX		XXX	0	0
11.	2016	XXX	XXX	XXX	XXX	XXX	XXX	XXX	XXX	XXX	0

SCHEDULE P - PART 4H - SECTION 2 - OTHER LIABILITY - CLAIMS-MADE

1.	Prior	0	0	0	0	0	0	0	0	0	0
2.	2007	0	0	0	0	0	0	0	0	0	0
3.	2008	XXX	0	0	0	0	0	0	0	0	0
4.	2009		XXX	0	0	0	0	0	0	0	0
5.	2010	XXX	XXX	XXX	0	0	0	0	0	0	0
6.	2011		xxx	XXX	XXX	0	0	0	0	0	0
7.	2012	XXX	XXX	XXX	XXX	XXX	0	0	0	0	0
8.	2013		XXX	xxx	XXX	XXX	XXX	0	0	0	0
9.	2014	xxx	XXX	XXX	XXX	XXX	XXX	XXX	0	0	0
10.	2015	xxx	XXX	xxx	XXX	XXX	xxx	xxx	xxx	0	0
11.	2016	XXX	XXX	XXX	XXX	XXX	XXX	XXX	XXX	XXX	0

SCHEDULE P - PART 4I - SPECIAL PROPERTY (FIRE, ALLIED LINES, INLAND MARINE, EARTHQUAKE, BURGLARY AND THEFT)

	BULK AND I	BNR RESERVES	S ON NET LOSS	SES AND DEFE	NSE AND COST	F CONTAINMEN	IT EXPENSES F	REPORTED AT	YEAR END (\$00	0 OMITTED)
Years in Which	1	2	3	4	5	6	7	8	9	10
Losses Were										
Incurred	2007	2008	2009	2010	2011	2012	2013	2014	2015	2016
1. Prior	XXX	XXX	XXX	XXX	XXX	XXX	XXX	0	0	0
2. 2015	XXX	XXX	XXX	XXX	xxx	XXX	xxx	XXX	0	0
010										
3. 2016	XXX	XXX	xxx	xxx	xxx	xxx	xxx	xxx	xxx	<u>م</u>
J. 2010	~~~	~~~		~~~		~~~		~~~		0

SCHEDULE P - PART 4J - AUTO PHYSICAL DAMAGE

1. Prior								0	0	0
2. 2015		xxx							0	0
3. 2016	xxx	xxx	xxx	xxx	xxx	xxx	xxx	xxx	xxx	0

SCHEDULE P - PART 4K - FIDELITY/SURETY

1. Prior		xxx		XXX		xxx	xxx	0	0	0
2. 2015		xxx			xxx	xxx	xxx	xxx	0	0
3. 2016	xxx	xxx	xxx	xxx	xxx	xxx	xxx	xxx	xxx	0

SCHEDULE P - PART 4L - OTHER (INCLUDING CREDIT, ACCIDENT AND HEALTH)

1. Prior XXX XXX XXX XXX XXX 0 0 0 2. 2015 XXX XXX XXX XXX XXX XXX 0 0 2. 2015 XXX XXX XXX XXX XXX XXX 0 0 2. 2015 XXX XXX XXX XXX XXX 0 0											
2. 2015 XXX XXX XXX XXX XXX XXX XXX 0 0 0	1. Prior	xxx	XXX	xxx	xx			xxx	0	0	0
			xxx				(XX	xxx	xxx	0	0
	3. 2016	xxx	XXX	XXX		XXX	XXX	XXX	XXX	XXX	0

SCHEDULE P - PART 4M - INTERNATIONAL

1. Prior	0	0	0	0	0	0	0	0	0	0
2. 2007	0	0	0	0	0	0	0	0	0	0
3. 2008		0	0	0	0	0	0	0	0	0
4. 2009	xxx	xxx	0	0	0	0	0	0	0	0
5. 2010	xxx	xxx	xxx			0	0	0	0	0
6. 2011	xxx	xxx	xxx		0	0	0	0	0	0
7. 2012	xxx	xxx	xxx			0	0	0	0	0
8. 2013	xxx	xxx	xxx	xxx	xxx	xxx	0	0	0	0
9. 2014	xxx	xxx	xxx	xxx	xxx	xxx	xxx	0	0	0
10. 2015	xxx	xxx	xxx	xxx	xxx	xxx	xxx	xxx	0	0
11. 2016	xxx	xxx	xxx	xxx	xxx	xxx	xxx	xxx	xxx	0

SCHEDULE P - PART 4N - REINSURANCE NONPROPORTIONAL ASSUMED PROPERTY

	BULK AND IE	BNR RESERVES	S ON NET LOSS	SES AND DEFE	NSE AND COST	CONTAINMEN	NT EXPENSES F	REPORTED AT	YEAR END (\$00	0 OMITTED)
Years in Which Losses Were	1	2	3	4	5	6	7	8	9	10
Incurred	2007	2008	2009	2010	2011	2012	2013	2014	2015	2016
1. Prior	450	253	288		184	0	0	0	0	0
2. 2007	0	0	0	0	0	0	0	0	0	0
3. 2008	XXX	0	0	0	0	0	0	0	0	0
4. 2009	xxx.	xxx	0	0	0	0	0	0	0	0
5. 2010	xxx	xxx	xxx	0	0	0	0	0	0	0
6. 2011	xxx	xxx	xxx	xxx	0	0	0	0	0	0
7. 2012	xxx	xxx	xxx	xxx	xxx	0	0	0	0	0
8. 2013	xxx	xxx	xxx	xxx	xxx	xxx	0	0	0	0
9. 2014	xxx	xxx	xxx	xxx	xxx	xxx	xxx	0	0	0
9. 2015	xxx	xxx	xxx	xxx	xxx	xxx	xxx	xxx	0	0
11. 2016	XXX	XXX	XXX	XXX	XXX	ХХХ	XXX	XXX	xxx	0

SCHEDULE P - PART 40 - REINSURANCE NONPROPORTIONAL ASSUMED LIABILITY

1. Prior	75,211	64 , 166		54,110		46,383		22,385	17 , 491	17 , 503
2. 2007	0	0	0	0	0	0	0	0	0	0
3. 2008	xxx	0	0	0	0	0	0	0	0	0
4. 2009	xxx	xxx	0	0	0	0	0	0	0	0
5. 2010	xxx	xxx	xxx	0	0	0	0	0	0	0
6. 2011	xxx	xxx	xxx	xxx	0	0	0	0	0	0
7. 2012	xxx	xxx	xxx	xxx	xxx	0	0	0	0	0
8. 2013	xxx	xxx	xxx	xxx	xxx	xxx	0	0	0	0
9. 2014	xxx	xxx	xxx	xxx	xxx	xxx	xxx	0	0	0
9. 2015	xxx	xxx	xxx	xxx	xxx	xxx	xxx	xxx	0	0
11. 2016	xxx	xxx	xxx	xxx	xxx	xxx	xxx	xxx	xxx	0

SCHEDULE P - PART 4P - REINSURANCE NONPROPORTIONAL ASSUMED FINANCIAL LINES

1. Prior	0	0	0	0	0	0	0	0	0	0
2. 2007	0	0	0	0	0	0	0	0	0	0
3. 2008	xxx	0	0	0	0	0	0	0	0	0
4. 2009	xxx	xxx	0	0	0	0	0	0	0	0
5. 2010	xxx	xxx	xxx	NI1	N	0	0	0	0	0
6. 2011	xxx	xxx	xxx			0	0	0	0	0
7. 2012	xxx	xxx	xxx			0	0	0	0	0
8. 2013	xxx	xxx	xxx	xxx	xxx	xxx	0	0	0	0
9. 2014	xxx	xxx	xxx	xxx	xxx	xxx	xxx	0	0	0
9. 2015	xxx	xxx	xxx	xxx	xxx	xxx	xxx	xxx	0	0
11. 2016	xxx	xxx	xxx	XXX	xxx	xxx	xxx	xxx	xxx	0

SCHE	DULE F	- PA R	T 4R - S	ECTION	1 - PR(ODUCT	S LIABI	LITY - O	CCURR	RENCE
	BULK AND IB	NR RESERVES	6 ON NET LOSS	SES AND DEFEN	NSE AND COST	CONTAINMEN	IT EXPENSES F	REPORTED AT	YEAR END (\$00	0 OMITTED)
Years in Which Losses Were	1	2	3	4	5	6	7	8	9	10
Incurred	2007	2008	2009	2010	2011	2012	2013	2014	2015	2016
1. Prior		0	1,308	0	0	0	0	0	0	0
2. 2007	0	0	0	0	0	0	0	0	0	0
3. 2008	xxx	0	0	0	0	0	0	0	0	0
4. 2009	xxx	xxx	0	0	0	0	0	0	0	0
5. 2010	xxx	xxx	xxx	0	0	0	0	0	0	0
6. 2011	xxx	xxx	xxx	xxx	0	0	0	0	0	0
7. 2012	xxx	xxx	xxx	xxx	xxx	0	0	0	0	0
8. 2013	xxx	xxx	xxx	xxx	xxx	xxx	0	0	0	0
9. 2014	xxx	xxx	xxx	xxx	xxx	xxx	xxx	0	0	0
10. 2015	xxx	xxx	xxx	xxx	xxx	xxx	xxx	xxx	0	0
11. 2016	xxx	xxx	ххх	ххх	ххх	xxx	XXX	xxx	XXX	0

SCHEDULE P - PART 4R - SECTION 2 - PRODUCTS LIABILITY - CLAIMS-MADE

1. Prior	0	0	0	0	0	0	0	0	0	0
2. 2007	0	0	0	0	0	0	0	0	0	0
3. 2008	xxx	0	0	0	0	0	0	0	0	0
4. 2009	xxx	xxx	0	0	0	0	0	0	0	0
5. 2010	xxx	xxx	xxx	NIY		0	0	0	0	0
6. 2011	xxx	xxx	xxx			0	0	0	0	0
7. 2012	xxx	xxx	xxx	xxx		0	0	0	0	0
8. 2013	xxx	xxx	xxx	xxx	xxx	xxx	0	0	0	0
9. 2014	xxx	xxx	xxx	xxx	xxx	xxx	xxx	0	0	0
10. 2015	xxx	xxx	xxx	xxx	xxx		xxx	xxx	0	0
11. 2016	xxx	XXX	xxx	xxx	ххх	xxx	xxx	xxx	xxx	0

SCHEDULE P - PART 4S - FINANCIAL GUARANTY/MORTGAGE GUARANTY

1. Prior				N xx				0	0	0
									0	0
3. 2016	xxx	xxx	xxx	xxx	xxx	xxx	xxx	xxx	xxx	0

SCHEDULE P - PART 4T - WARRANTY

1. Prior			xxx	xx	x×			0	0	0
2. 2015									0	0
3. 2016	xxx	xxx	xxx	XXX	xxx	XXX	xxx	XXX	xxx	0

SCHEDULE P - PART 5A - HOMEOWNERS/FARMOWNERS

		CUMULA	TIVE NUMBER	OF CLAIMS CL	OSED WITH LC	SS PAYMENT	DIRECT AND A	SSUMED AT YE	AR END	
Years in Which	1	2	3	4	5	6	7	8	9	10
Premiums Were Earned and Losses Were Incurred	2007	2008	2009	2010	2011	2012	2013	2014	2015	2016
1. Prior	21		7	3	2	2	2	1	0	0
2. 2007	5		16	17	17	17	17	17	17	17
3. 2008	xxx	4	5	6	6	6	6	6	6	6
4. 2009	xxx	XXX	0	0	0	0	0	0	0	0
5. 2010	xxx	xxx	xxx	0	0	0	0	0	0	0
6. 2011	xxx	xxx	xxx	XXX	0	0	0	0	0	0
7. 2012	XXX	xxx	xxx	XXX	XXX	0	0	0	0	0
8. 2013	xxx	XXX	xxx.	XXX	XXX	XXX	0	0	0	0
9. 2014	xxx	XXX	XXX	XXX	XXX	XXX	xxx	0	0	0
10. 2015	XXX	XXX	XXX	XXX	XXX	XXX	xxx	XXX	0	0
11. 2016	XXX	XXX	XXX	XXX	XXX	XXX	XXX	XXX	XXX	0

					SECTION 2					
			NUMBER	R OF CLAIMS O	UTSTANDING [DIRECT AND AS	SSUMED AT YE	AR END		-
Years in Which Premiums Were Earned and Losses	1	2	3	4	5	6	7	8	9	10
Were Incurred	2007	2008	2009	2010	2011	2012	2013	2014	2015	2016
1. Prior	37		28	10	7	3	1	0	0	0
2. 2007	11	11	1	0	0	0	0	0	0	0
3. 2008	XXX	0	1	0	0	0	0	0	0	0
4. 2009	XXX	XXX	0	0	0	0	0	0	0	0
5. 2010	XXX	XXX	XXX	0	0	0	0	0	0	0
6. 2011	XXX	XXX	XXX	XXX	0	0	0	0	0	0
7. 2012	XXX	XXX	XXX	XXX	XXX	0	0	0	0	0
8. 2013	XXX		XXX				0	0	0	0
9. 2014	XXX	XXX	XXX	XXX	XXX			0	0	0
10. 2015	XXX	XXX		XXX	XXX			XXX		0
11. 2016	XXX	XXX	XXX	XXX	XXX	XXX	XXX	XXX	XXX	0

					SECTION 3					
				NUMBER OF C	LAIMS REPOR	TED DIRECT A	ND ASSUMED A			
Years in Which Premiums	1	2	3	4	5	6	7	8	9	10
Were Earned										
and Losses Were Incurred	2007	2008	2009	2010	2011	2012	2013	2014	2015	2016
1. Prior	5	16	1	(10)	0	0	0	0	0	0
2. 2007			21	21	21	21	21	21	21	21
3. 2008	xxx	7	9	9	9	9	9	9	9	9
4. 2009	xxx	xxx	0	0	0	0	0	0	0	0
5. 2010	xxx	xxx	XXX	0	0	0	0	0	0	0
6. 2011	xxx	xxx	XXX	XXX	0	0	0	0	0	0
7. 2012	xxx	xxx	xxx	xxx		0	0	0	0	0
8. 2013	xxx	xxx	XXX	XXX	XXX	XXX	0	0	0	0
9. 2014	xxx	xxx	xxx	XXX	xxx		xxx	0	0	0
10. 2015	xxx	xxx	xxx	XXX	xxx	XXX	xxx	xxx	0	0
11. 2016	XXX	XXX	xxx	XXX	XXX	XXX	XXX	XXX	XXX	0

SCHEDULE P - PART 5B - PRIVATE PASSENGER AUTO LIABILITY/MEDICAL

SECTION 1 CUMULATIVE NUMBER OF CLAIMS CLOSED WITH LOSS PAYMENT DIRECT AND ASSUMED AT YEAR END

					SECTION I					
		CUMULA	ATIVE NUMBER	OF CLAIMS CL	OSED WITH LC	SS PAYMENT	DIRECT AND A	SSUMED AT YE	AR END	
Years in	1	2	3	4	5	6	7	8	9	10
Which										
Premiums Were Earned										
and Losses										
Were Incurred	2007	2008	2009	2010	2011	2012	2013	2014	2015	2016
1. Prior		40	15	10	10	2	2	0	1	0
2. 2007	0	0	0	0	0	0	0	0	0	0
3. 2008	xxx	0	0	0	0	0	0	0	0	0
4. 2009	xxx	XXX	0	0	0	0	0	0	0	0
5. 2010	xxx	XXX	XXX	0	0	0	0	0	0	0
6. 2011	xxx	XXX	XXX	XXX	0	0	0	0	0	0
7. 2012	xxx	XXX	XXX	XXX	XXX	0	0	0	0	0
8. 2013	xxx	XXX	XXX	XXX	XXX	XXX	0	0	0	0
9. 2014	xxx	XXX	XXX	XXX	XXX	XXX	xxx	0	0	0
10. 2015	xxx	XXX	XXX	XXX	XXX	XXX	XXX	XXX	0	0
11. 2016	XXX	XXX	XXX	XXX	XXX	XXX	XXX	XXX	XXX	0

					SECTION 2					
			NUMBEF	R OF CLAIMS O	UTSTANDING [DIRECT AND AS	SSUMED AT YE	AR END		
Years in Which Premiums Were Earned and Losses	1	2	3	4	5	6	7	8	9	10
Were Incurred	2007	2008	2009	2010	2011	2012	2013	2014	2015	2016
1. Prior	83	81	29	17	8	3	1	1	0	0
2. 2007	1	1	0	0	0	0	0	0	0	0
3. 2008	xxx	0	0	0	0	0	0	0	0	0
4. 2009	xxx		0	0	0	0	0	0	0	0
5. 2010	xxx	XXX	xxx	0	0	0	0	0	0	0
6. 2011	xxx	XXX	XXX	XXX	0	0	0	0	0	0
7. 2012	xxx	XXX	xxx	xxx	XXX	0	0	0	0	0
8. 2013	xxx	XXX	xxx	XXX	XXX	XXX	0	0	0	0
9. 2014	xxx	XXX	xxx	XXX	XXX	XXX	xxx	0	0	0
10. 2015	xxx	XXX	XXX	XXX	XXX	XXX	xxx	xxx	0	0
11. 2016	XXX	XXX	XXX	XXX	XXX	XXX	XXX	XXX	XXX	0

					SECTION 3					
			CUMULATIVE	NUMBER OF C	LAIMS REPOR	TED DIRECT A	ND ASSUMED A	AT YEAR END		
Years in	1	2	3	4	5	6	7	8	9	10
Which										
Premiums										
Were Earned										
and Losses										
Were Incurred	2007	2008	2009	2010	2011	2012	2013	2014	2015	2016
1. Prior	2	41	(36)	1	1	0	0	0	0	0
2. 2007	1	2	1	1	1	1	1	1	1	1
3. 2008	XXX	0	0	0	0	0	0	0	0	0
4. 2009	XXX	XXX	0	0	0	0	0	0	0	0
5. 2010	XXX	xxx	xxx	0	0	0	0	0	0	0
6. 2011	XXX	xxx	xxx	XXX	0	0	0	0	0	0
7. 2012	xxx	xxx	xxx	XXX	XXX	0	0	0	0	0
8. 2013	xxx	xxx.	xxx		xxx	XXX	0	0	0	0
9. 2014	xxx	xxx	xxx	XXX	xxx	XXX	xxx	0	0	0
10. 2015	xxx	xxx	xxx	XXX	XXX	XXX	xxx	XXX	0	0
11. 2016	XXX	XXX	XXX	XXX	XXX	XXX	xxx	XXX	XXX	0

SECTION 3

SCHEDULE P - PART 5C - COMMERCIAL AUTO/TRUCK LIABILITY/MEDICAL

Г

Т

SECTION 1 CUMULATIVE NUMBER OF CLAIMS CLOSED WITH LOSS PAYMENT DIRECT AND ASSUMED AT YEAR END

٦

		CONOLF		OI CLAINS CL		33 FATMENT	DIRECT AND A			
Years in	1	2	3	4	5	6	7	8	9	10
Which										
Premiums										
Were Earned										
and Losses										
Were Incurred	2007	2008	2009	2010	2011	2012	2013	2014	2015	2016
1. Prior	94	40	22	3	4	0	3	0	0	1
2. 2007	0	0	0	0	0	0	0	0	0	0
3. 2008	xxx	0	0	0	0	0	0	0	0	0
4. 2009	xxx	xxx	0	0	0	0	0	0	0	0
5. 2010	xxx	XXX	xxx	0	0	0	0	0	0	0
6. 2011	xxx	XXX	XXX	XXX	0	0	0	0	0	0
7. 2012	xxx	XXX	XXX	XXX	XXX	0	0	0	0	0
8. 2013	xxx	XXX	XXX	XXX	XXX	XXX	0	0	0	0
9. 2014	xxx	XXX	XXX	XXX	XXX	XXX	xxx	0	0	0
10. 2015	xxx		xxx	XXX	XXX	XXX	xxx	XXX	0	0
11. 2016	XXX	XXX	XXX	XXX	XXX	XXX	XXX	XXX	XXX	0

					SECTION 2					
			NUMBEF	R OF CLAIMS O	UTSTANDING [DIRECT AND AS	SSUMED AT YE	AR END		
Years in Which Premiums Were Earned and Losses	1	2	3	4	5	6	7	8	9	10
Were Incurred	2007	2008	2009	2010	2011	2012	2013	2014	2015	2016
1. Prior			19		11	4	0	0	1	1
2. 2007	0	1	0	0	0	0	0	0	0	0
3. 2008	XXX	0	0	0	0	0	0	0	0	0
4. 2009	XXX	XXX	0	0	0	0	0	0	0	0
5. 2010	XXX	XXX	xxx.	0	0	0	0	0	0	0
6. 2011			xxx	XXX	0	0	0	0	0	0
7. 2012	xxx	xxx	xxx	xxx	xxx	0	0	0	0	0
8. 2013	xxx	xxx	xxx	XXX	xxx	XXX	0	0	0	0
9. 2014	xxx	xxx	xxx	xxx	xxx	XXX	xxx	0	0	0
10. 2015	XXX	xxx	xxx	xxx	XXX	xxx	xxx	xxx	0	0
11. 2016	XXX	XXX	xxx	XXX	XXX	XXX	XXX	ХХХ	xxx	0

					SECTION 3					
			CUMULATIVE	NUMBER OF C	LAIMS REPOR	TED DIRECT A	ND ASSUMED A	AT YEAR END		
Years in Which Premiums Were Earned and Losses	1	2	3	4	5	6	7	8	9	10
Were Incurred	2007	2008	2009	2010	2011	2012	2013	2014	2015	2016
1. Prior	(73)		(32)	7	1	0	0	0	1	1
2. 2007	0	1	0	0	0	0	0	0	0	0
3. 2008	XXX	0	0	0	0	0	0	0	0	0
4. 2009	xxx	XXX	0	0	0	0	0	0	0	0
5. 2010	xxx	XXX	XXX	0	0	0	0	0	0	0
6. 2011	xxx	xxx	XXX	XXX	0	0	0	0	0	0
7. 2012	xxx	xxx	XXX	xxx	XXX	0	0	0	0	0
8. 2013	xxx	xxx	xxx	xxx			0	0	0	0
9. 2014	xxx	xxx	xxx	xxx	XXX	xxx	xxx	0	0	0
10. 2015	xxx	xxx	xxx	xxx	xxx		xxx	xxx	0	0
11. 2016	xxx	XXX	XXX	XXX	XXX	XXX	xxx	XXX	XXX	0

SECTION 3

SCHEDULE P - PART 5D - WORKERS' COMPENSATION (EXCLUDING EXCESS WORKERS' COMPENSATION)

SECTION 1 CUMULATIVE NUMBER OF CLAIMS CLOSED WITH LOSS PAYMENT DIRECT AND ASSUMED AT YEAR END

Т

٦

		CONIDE/								
Years in	1	2	3	4	5	6	7	8	9	10
Which										
Premiums										
Were Earned										
and Losses										
Were Incurred	2007	2008	2009	2010	2011	2012	2013	2014	2015	2016
were incurred	2007	2000	2003	2010	2011	2012	2013	2014	2013	2010
1. Prior	77	63	74	43				32	23	12
2. 2007	0	0	0	0	0	0	0	0	0	0
3. 2008	XXX	0	0	0	0	0	0	0	0	0
4. 2009	xxx	xxx	0	0	0	0	0	0	0	0
5. 2010	xxx	xxx	xxx	0	0	0	0	0	0	0
6. 2011	xxx	xxx	xxx	xxx	0	0	0	0	0	0
7. 2012	xxx	xxx	xxx	xxx	xxx	0	0	0	0	0
8. 2013	xxx	xxx	xxx	xxx		xxx	0	0	0	0
9. 2014	xxx	xxx	xxx.	xxx		xxx	xxx	0	0	0
10. 2015	xxx		xxx	XXX			xxx	xxx	0	0
11. 2016	xxx	XXX	xxx	xxx	XXX	XXX	xxx	XXX	xxx	0

					SECTION 2					
			NUMBER	R OF CLAIMS O	UTSTANDING [DIRECT AND AS	SSUMED AT YE	AR END		
Years in Which Premiums Were Earned and Losses	1	2	3	4	5	6	7	8	9	10
Were Incurred	2007	2008	2009	2010	2011	2012	2013	2014	2015	2016
1. Prior						318		242	204	201
2. 2007	0	0	0	0	0	0	0	0	0	0
3. 2008	xxx	0	0	0	0	0	0	0	0	0
4. 2009	xxx	XXX	0	0	0	0	0	0	0	0
5. 2010	XXX	XXX	XXX	0	0	0	0	0	0	0
6. 2011	XXX	XXX	XXX	XXX	0	0	0	0	0	0
7. 2012	xxx	XXX	xxx	xxx	XXX	0	0	0	0	0
8. 2013	xxx	XXX	xxx	XXX	XXX	XXX	0	0	0	0
9. 2014	xxx	XXX	XXX	XXX	XXX	XXX	XXX	0	0	0
10. 2015	xxx	XXX	XXX	XXX	XXX	XXX	XXX	XXX	0	0
11. 2016	XXX	XXX	XXX	XXX	XXX	XXX	XXX	XXX	XXX	0

					SECTION 3					
			CUMULATIVE	NUMBER OF C	LAIMS REPOR	TED DIRECT A	ND ASSUMED A	AT YEAR END		
Years in Which Premiums Were Earned and Losses	1	2	3	4	5	6	7	8	9	10
Were Incurred	2007	2008	2009	2010	2011	2012	2013	2014	2015	2016
1. Prior	12	46	210	40	29	22	15	8	5	30
2. 2007	0	0	0	0	0	0	0	0	0	0
3. 2008	xxx	0	0	0	0	0	0	0	0	0
4. 2009	xxx	XXX	0	0	0	0	0	0	0	0
5. 2010	xxx	XXX	xxx	0	0	0	0	0	0	0
6. 2011	xxx		xxx	xxx	0	0	0	0	0	0
7. 2012	xxx		xxx	xxx		0	0	0	0	0
8. 2013	xxx		xxx	xxx	xxx		0	0	0	0
9. 2014	xxx		xxx	XXX	xxx	XXX	xxx	0	0	0
10. 2015	xxx		xxx	XXX	xxx	XXX	xxx	xxx	0	0
11. 2016	xxx	XXX	xxx	XXX	XXX	XXX	xxx	XXX	XXX	0

SCHEDULE P - PART 5E - COMMERCIAL MULTIPLE PERIL SECTION 1

		CUMULA	TIVE NUMBER	OF CLAIMS CL	OSED WITH LC	SS PAYMENT	DIRECT AND A	SSUMED AT YE	AR END	
Years in	1	2	3	4	5	6	7	8	9	10
Which Premiums										
Were Earned										
and Losses										
Were Incurred	2007	2008	2009	2010	2011	2012	2013	2014	2015	2016
1. Prior	89	66	40	20	28	3	11	25	7	3
2. 2007	0	0	0	0	0	0	0	0	0	0
3. 2008	xxx	0	0	0	0	0	0	0	0	0
4. 2009	xxx	XXX	0	0	0	0	0	0	0	0
5. 2010	xxx		xxx	0	0	0	0	0	0	0
6. 2011	xxx	XXX	xxx	XXX	0	0	0	0	0	0
7. 2012	xxx	XXX	XXX	XXX	XXX	0	0	0	0	0
8. 2013	xxx	XXX	XXX	XXX	XXX	XXX	0	0	0	0
9. 2014	xxx	XXX	XXX	XXX	xxx	XXX	xxx	0	0	0
10. 2015	xxx	XXX	xxx	XXX	xxx.	XXX	xxx	XXX	0	0
11. 2016	XXX	XXX	XXX	XXX	XXX	XXX	XXX	XXX	XXX	0

	-				SECTION 2					
			NUMBER	R OF CLAIMS O	UTSTANDING [DIRECT AND AS	SSUMED AT YE	AR END		
Years in Which Premiums Were Earned and Losses	1	2	3	4	5	6	7	8	9	10
Were Incurred	2007	2008	2009	2010	2011	2012	2013	2014	2015	2016
1. Prior			222			110	96	76	70	71
2. 2007	0	0	0	0	0	0	0	0	0	0
3. 2008	xxx	0	0	0	0	0	0	0	0	0
4. 2009	xxx	XXX	0	0	0	0	0	0	0	0
5. 2010	xxx	XXX	XXX	0	0	0	0	0	0	0
6. 2011	xxx	XXX	XXX	XXX	0	0	0	0	0	0
7. 2012	xxx	XXX	XXX	XXX	XXX	0	0	0	0	0
8. 2013	xxx	XXX	XXX	XXX	XXX	XXX	0	0	0	0
9. 2014	xxx	XXX	XXX	XXX	XXX	XXX	xxx	0	0	0
10. 2015	xxx	XXX	XXX	XXX	XXX	XXX	xxx	xxx	0	0
11. 2016	XXX	XXX	XXX	XXX	XXX	XXX	XXX	XXX	XXX	0

					SECTION 3					
			CUMULATIVE	NUMBER OF C		TED DIRECT A	ND ASSUMED A			
Years in Which Premiums	1	2	3	4	5	6	7	8	9	10
Were Earned and Losses										
Were Incurred	2007	2008	2009	2010	2011	2012	2013	2014	2015	2016
1. Prior	60		96	7	15	7		9	3	13
2. 2007	0	0	0	0	0	0	0	0	0	0
3. 2008	xxx	0	0	0	0	0	0	0	0	0
4. 2009	xxx	xxx	0	0	0	0	0	0	0	0
5. 2010	xxx	XXX	xxx	0	0	0	0	0	0	0
6. 2011	xxx	XXX	xxx	XXX	0	0	0	0	0	0
7. 2012	XXX	XXX	xxx	XXX	xxx	0	0	0	0	0
8. 2013	XXX	xxx	xxx	XXX	XXX	XXX	0	0	0	0
9. 2014	xxx	XXX	xxx	XXX	xxx	xxx	xxx	0	0	0
10. 2015	xxx	XXX	xxx	XXX	xxx	xxx	xxx	xxx	0	0
11. 2016	XXX	XXX	XXX	XXX	XXX	XXX	xxx	XXX	XXX	0

Schedule P - Part 5F- SN1A

Schedule P - Part 5F- SN2A

Schedule P - Part 5F- SN3A

Schedule P - Part 5F- SN1B

Schedule P - Part 5F- SN2B

Schedule P - Part 5F- SN3B

SCHEDULE P - PART 5H - OTHER LIABILITY - OCCURRENCE

		CUMULA	TIVE NUMBER	OF CLAIMS CL	OSED WITH LC	SS PAYMENT	DIRECT AND A	SSUMED AT YE	AR END	
Years in Which Premiums	1	2	3	4	5	6	7	8	9	10
Were Earned and Losses Were Incurred	2007	2008	2009	2010	2011	2012	2013	2014	2015	2016
1. Prior	68		32	11		13	23	20	8	1
2. 2007	0	0	0	0	0	0	0	0	0	0
3. 2008	xxx	0	0	0	0	0	0	0	0	0
4. 2009	xxx	XXX	0	0	0	0	0	0	0	0
5. 2010	xxx	XXX	xxx	0	0	0	0	0	0	0
6. 2011	xxx	XXX	xxx	XXX	0	0	0	0	0	0
7. 2012	xxx	xxx	xxx	XXX	xxx	0	0	0	0	0
8. 2013	xxx	XXX	xxx	xxx	xxx	xxx	0	0	0	0
9. 2014	xxx	xxx	xxx	XXX	xxx	XXX	xxx	0	0	0
10. 2015	xxx	xxx	xxx	XXX	xxx	XXX	xxx	xxx	0	0
11. 2016	xxx	xxx	xxx	XXX	xxx	XXX	xxx	xxx	xxx	0

						SECTION 2A					
	L	<u> </u>		NUMBEF	R OF CLAIMS O	UTSTANDING E		SUMED AT YE			
Years Whic Premiu Were Ea and Los	ch ums arned	1	2	3	4	5	6	7	8	9	10
Were Inc		2007	2008	2009	2010	2011	2012	2013	2014	2015	2016
1. P	rior					258			140		149
2. 2	007	0	0	0	0	0	0	0	0	0	0
3. 20	800	xxx	0	0	0	0	0	0	0	0	0
4. 20	009	xxx	xxx	0	0	0	0	0	0	0	0
5. 20	010	xxx	xxx	xxx.	0	0	0	0	0	0	0
6. 20	011	XXX	xxx	xxx	XXX	0	0	0	0	0	0
7. 2	012	XXX	xxx	xxx.	xxx	xxx	0	0	0	0	0
8. 20	013	XXX	xxx	xxx.	XXX	XXX	xxx	0	0	0	0
9. 20	014	XXX	xxx	xxx	XXX	XXX	xxx	XXX	0	0	0
10. 20	015	XXX	xxx	xxx	XXX	XXX	xxx	XXX	XXX	0	0
11. 20	016	XXX	XXX	XXX	XXX	XXX	XXX	XXX	XXX	XXX	0

					SECTION 3A					
			CUMULATIVE	NUMBER OF C	CLAIMS REPOR	TED DIRECT A	ND ASSUMED A	AT YEAR END		
Years in Which Premiums Were Earned and Losses	1	2	3	4	5	6	7	8	9	10
Were Incurred	2007	2008	2009	2010	2011	2012	2013	2014	2015	2016
1. Prior		63	138			62	23	13	16	
2. 2007	0	0	0	0	0	0	0	0	0	0
3. 2008	xxx	0	0	0	0	0	0	0	0	0
4. 2009	xxx	XXX	0	0	0	0	0	0	0	0
5. 2010	xxx	XXX	xxx	0	0	0	0	0	0	0
6. 2011	xxx	xxx	XXX	XXX	0	0	0	0	0	0
7. 2012	xxx	xxx	xxx	xxx	xxx	0	0	0	0	0
8. 2013	xxx	xxx	xxx	xxx	xxx	xxx	0	0	0	0
9. 2014	xxx	XXX	xxx.	xxx	xxx	xxx	xxx	0	0	0
10. 2015	xxx	XXX	xxx	xxx	xxx	xxx	xxx	xxx	0	0
11. 2016	xxx	XXX	XXX	XXX	XXX	XXX	XXX	XXX	XXX	0

SCHEDULE P - PART 5H - OTHER LIABILITY - CLAIMS-MADE

		CUMULA	TIVE NUMBER	OF CLAIMS CL	OSED WITH LC	SS PAYMENT	DIRECT AND A	SSUMED AT YE	AR END	
Years in	1	2	3	4	5	6	7	8	9	10
Which										
Premiums Were Earned										
and Losses										
Were Incurred	2007	2008	2009	2010	2011	2012	2013	2014	2015	2016
1. Prior	0	0	0	0	0	0	0	0	0	0
2. 2007	0	0	0	0	0	0	0	0	0	0
3. 2008	XXX	0	0			0	0	0	0	0
4. 2009	XXX	XXX	0			0	0	0	0	0
5. 2010	xxx	xxx	XXX	0	0	0	0	0	0	0
6. 2011	XXX	XXX	XXX	XXX	0	0	0	0	0	0
7. 2012	XXX	XXX	XXX	XXX	xxx	0	0	0	0	0
8. 2013	XXX	XXX	XXX	XXX	xxx	XXX	0	0	0	0
9. 2014	XXX	XXX	XXX	XXX	xxx	XXX	xxx	0	0	0
10. 2015	XXX	XXX	XXX	XXX	xxx	XXX	xxx	xxx	0	0
11. 2016	XXX	XXX	XXX	XXX	XXX	XXX	XXX	XXX	XXX	0

					SECTION 2B					
			NUMBER	R OF CLAIMS C	UTSTANDING I	DIRECT AND AS	SSUMED AT YE	AR END		
Years in Which Premiums Were Earned and Losses	1	2	3	4	5	6	7	8	9	10
Were Incurred	2007	2008	2009	2010	2011	2012	2013	2014	2015	2016
1. Prior	0	0	0	0	0	0	0	0	0	0
2. 2007	0	0	0	0	0	0	0	0	0	0
3. 2008	XXX	0	0	- N/		0	0	0	0	0
4. 2009	XXX	XXX	0			0	0	0	0	0
5. 2010	XXX	XXX	XXX	0			0	0	0	0
6. 2011	XXX	XXX	XXX	XXX	0	0	0	0	0	0
7. 2012	XXX	XXX	XXX	XXX	xxx	0	0	0	0	0
8. 2013	XXX	XXX	XXX	XXX	xxx	XXX	0	0	0	0
9. 2014	XXX	XXX	XXX	XXX	xxx	XXX	xxx	0	0	0
10. 2015	XXX	XXX	XXX	XXX	xxx	XXX	xxx	XXX	0	0
11. 2016	XXX	XXX	XXX	XXX	xxx	XXX	XXX	XXX	XXX	0

					SECTION 3B					
			CUMULATIVE	NUMBER OF C	CLAIMS REPOR	TED DIRECT A	ND ASSUMED A			
Years in Which Premiums	1	2	3	4	5	6	7	8	9	10
Were Earned and Losses										
Were Incurred	2007	2008	2009	2010	2011	2012	2013	2014	2015	2016
1. Prior	0	0	0	0	0	0	0	0	0	0
2. 2007	0	0	0	0	0	0	0	0	0	0
3. 2008	xxx	0	0	N		0	0	0	0	0
4. 2009	xxx	xxx	0				0	0	0	0
5. 2010	xxx	xxx	xxx			0	0	0	0	0
6. 2011	xxx	xxx	xxx	XXX	0	0	0	0	0	0
7. 2012	xxx		xxx	XXX	xxx	0	0	0	0	0
8. 2013	XXX		xxx	XXX	xxx	XXX	0	0	0	0
9. 2014	xxx.	XXX	xxx	xxx	xxx	XXX	xxx	0	0	0
10. 2015	xxx	xxx	xxx	xxx	xxx	XXX	xxx	xxx	0	0
11. 2016	XXX	XXX	XXX	XXX	XXX	XXX	XXX	XXX	XXX	0

SCHEDULE P - PART 5R - PRODUCTS LIABILITY - OCCURRENCE SECTION 1A

		CUMULA	ATIVE NUMBER	OF CLAIMS CL	OSED WITH LC	SS PAYMENT	DIRECT AND AS	SSUMED AT YE	AR END	
Years in	1	2	3	4	5	6	7	8	9	10
Which										
Premiums Were Earned										
and Losses										
Were Incurred	2007	2008	2009	2010	2011	2012	2013	2014	2015	2016
1. Prior	5	7	1	1	5	4	8	0	1	2
2. 2007	0	0	0	0	0	0	0	0	0	0
3. 2008	xxx	0	0	0	0	0	0	0	0	0
4. 2009	xxx	xxx	0	0	0	0	0	0	0	0
5. 2010	xxx	XXX	xxx	0	0	0	0	0	0	0
6. 2011	XXX	XXX	xxx	XXX	0	0	0	0	0	0
7. 2012	xxx	XXX	xxx	XXX	XXX	0	0	0	0	0
8. 2013	xxx	XXX	xxx	XXX	XXX	XXX	0	0	0	0
9. 2014	xxx	XXX	xxx	XXX	XXX	XXX	xxx	0	0	0
10. 2015	xxx	XXX	xxx	XXX	xxx	XXX	xxx	XXX	0	0
11. 2016	XXX	XXX	xxx	XXX	XXX	XXX	XXX	XXX	XXX	0

					SECTION 2A					
			NUMBER	R OF CLAIMS O	UTSTANDING [SSUMED AT YE	r		
Years in Which Premiums Were Earned and Losses	1	2	3	4	5	6	7	8	9	10
Were Incurred	2007	2008	2009	2010	2011	2012	2013	2014	2015	2016
1. Prior	55		63	45	27	25	15	19	17	21
2. 2007	0	0	0	0	0	0	0	0	0	0
3. 2008	xxx	0	0	0	0	0	0	0	0	0
4. 2009	xxx	xxx	0	0	0	0	0	0	0	0
5. 2010	XXX	xxx	xxx	0	0	0	0	0	0	0
6. 2011	xxx	XXX	xxx	XXX	0	0	0	0	0	0
7. 2012	XXX	XXX	XXX	XXX	XXX	0	0	0	0	0
8. 2013	XXX	XXX	XXX	XXX	XXX	XXX	0	0	0	0
9. 2014	XXX	XXX	XXX	XXX	XXX	XXX	XXX	0	0	0
10. 2015	XXX	XXX	XXX	XXX	XXX	XXX	XXX	XXX	0	0
11. 2016	XXX	XXX	XXX	XXX	XXX	XXX	XXX	XXX	xxx	0

					SECTION 3A					
			CUMULATIVE	NUMBER OF C		TED DIRECT A	ND ASSUMED A			
Years in Which Premiums	1	2	3	4	5	6	7	8	9	10
Were Earned and Losses										
Were Incurred	2007	2008	2009	2010	2011	2012	2013	2014	2015	2016
1. Prior		6	66	11	21	4	2	5	0	
2. 2007	0	0	0	0	0	0	0	0	0	0
3. 2008	xxx.	0	0	0	0	0	0	0	0	0
4. 2009	xxx	xxx	0	0	0	0	0	0	0	0
5. 2010	xxx	xxx	xxx	0	0	0	0	0	0	0
6. 2011	xxx	xxx	xxx	xxx	0	0	0	0	0	0
7. 2012	xxx	xxx	XXX	xxx	xxx	0	0	0	0	0
8. 2013	xxx	xxx	XXX	XXX	xxx	XXX	0	0	0	0
9. 2014	xxx	xxx	xxx	xxx	xxx	xxx	xxx	0	0	0
10. 2015	xxx	xxx	xxx	xxx	xxx	xxx	xxx	xxx	0	0
11. 2016	XXX	XXX	XXX	XXX	XXX	XXX	XXX	XXX	XXX	0

81

Schedule P - Part 5R- SN1B

Schedule P - Part 5R- SN2B

Schedule P - Part 5R- SN3B

Schedule P - Part 5T- SN1

Schedule P - Part 5T- SN2

Schedule P - Part 5T- SN3

SCHEDULE P - PART 6C - COMMERCIAL AUTO/TRUCK LIABILITY/MEDICAL SECTION 1

					SECTION	1					
		CUMU	LATIVE PREM	IUMS EARNI	ED DIRECT A	ND ASSUME	D AT YEAR EI	ND (\$000 OMI	TTED)		11
Years in Which	1	2	3	4	5	6	7	8	9	10	Current
Premiums Were											Year
Earned and Losses											Premiums
Were Incurred	2007	2008	2009	2010	2011	2012	2013	2014	2015	2016	Earned
1. Prior	(77)	(39)	(6)			0	14	0	0	0	0
2. 2007	0	0	0	0	0	0	0	0	0	0	0
3. 2008	XXX	0	0	0	0	0	0	0	0	0	0
4. 2009	XXX	XXX	0	0	0	0	0	0	0	0	0
5. 2010	XXX	XXX	XXX	0	0	0	0	0	0	0	0
6. 2011	XXX	XXX	XXX	XXX	0	0	0	0	0	0	0
7. 2012	XXX	XXX	XXX	XXX	XXX	0	0	0	0	0	0
8. 2013	XXX	XXX	XXX	XXX	XXX	XXX	0	0	0	0	0
9. 2014	XXX	XXX	XXX	XXX	XXX	XXX	XXX	0	0	0	0
10. 2015	XXX	XXX	XXX	XXX	XXX	XXX	XXX	XXX	0	0	0
11. 2016	XXX	XXX	XXX	XXX	XXX	XXX	XXX	XXX	XXX	28	28
12. Total	XXX	XXX	XXX	XXX	XXX	XXX	XXX	XXX	XXX	XXX	28
13. Earned											
Premiums											
(Sc P-Pt 1)	(77)	(39)	(6)	35	103	0	14	0	0	28	XXX

					SECTION	2					
			CUMULATI	/E PREMIUM	S EARNED CI	EDED AT YEA	AR END (\$000	OMITTED)			11
Years in Which	1	2	3	4	5	6	7	8	9	10	Current
Premiums Were											Year
Earned and Losses											Premiums
Were Incurred	2007	2008	2009	2010	2011	2012	2013	2014	2015	2016	Earned
1. Prior	29			(54)	(13)	(39)	1	(17)	0	0	0
2. 2007	0	0	0	0	0	0	0	0	0	0	0
3. 2008	XXX	0	0	0	0	0	0	0	0	0	0
4. 2009	XXX	XXX	0	0	0	0	0	0	0	0	0
5. 2010	XXX	XXX	XXX	0	0	0	0	0	0	0	0
6. 2011	XXX	XXX	XXX	XXX	0	0	0	0	0	0	0
7. 2012	XXX	XXX	XXX	XXX	XXX	0	0	0	0	0	0
8. 2013	XXX	XXX	XXX	XXX	XXX	XXX	0	0	0	0	0
9. 2014	XXX	XXX	XXX	XXX	XXX	XXX	XXX	0	0	0	0
10. 2015	XXX	XXX	XXX	XXX	XXX	XXX	XXX	XXX	0	0	0
11. 2016	XXX	XXX	XXX	XXX	XXX	XXX	XXX	XXX	XXX	0	0
12. Total	XXX	XXX	XXX	XXX	XXX	XXX	XXX	XXX	XXX	XXX	0
13. Earned Premiums											
(Sc P-Pt 1)	29	93	77	(54)	(13)	(39)	1	(17)	0	0	XXX

SCHEDULE P - PART 6D - WORKERS' COMPENSATION (EXCLUDING EXCESS WORKERS' COMPENSATION) SECTION 1

					SECTION	•					
		CUMU	LATIVE PREM	/IUMS EARNI	ED DIRECT A	ND ASSUME	D AT YEAR EN	ND (\$000 OMI	TTED)		11
Years in Which	1	2	3	4	5	6	7	8	9	10	Current
Premiums Were											Year
Earned and Losses											Premiums
Were Incurred	2007	2008	2009	2010	2011	2012	2013	2014	2015	2016	Earned
1. Prior	2	8	1	1	0	0	(1)	0	0	0	0
2. 2007	0	0	0	0	0	0	0	0	0	0	0
3. 2008	XXX	0	0	0	0	0	0	0	0	0	0
4. 2009	XXX	XXX	0	0	0	0	0	0	0	0	0
5. 2010	XXX	XXX	XXX	0	0	0	0	0	0	0	0
6. 2011	XXX	XXX	XXX	XXX	0	0	0	0	0	0	0
7. 2012	XXX	XXX	XXX	XXX	XXX	0	0	0	0	0	0
8. 2013	XXX	XXX	XXX	XXX	XXX	XXX	0	0	0	0	0
9. 2014	XXX	XXX	XXX	XXX	XXX	XXX	XXX	0	0	0	0
10. 2015	XXX	XXX	XXX	XXX	XXX	XXX	XXX	XXX	0	0	0
11. 2016	XXX	XXX	XXX	XXX	XXX	XXX	XXX	XXX	XXX	0	0
12. Total	XXX	XXX	XXX	XXX	XXX	XXX	XXX	XXX	XXX	XXX	0
13. Earned											
Premiums											
(Sc P-Pt 1)	2	8	1	1	0	0	(1)	0	0	0	XXX

					SECTION	2					
			CUMULATI	/E PREMIUM	S EARNED CI	EDED AT YEA	AR END (\$000	OMITTED)			11
Years in Which	1	2	3	4	5	6	7	8	9	10	Current
Premiums Were											Year
Earned and Losses				0040		0010				0010	Premiums
Were Incurred	2007	2008	2009	2010	2011	2012	2013	2014	2015	2016	Earned
1. Prior	5	172	149	(175)	(33)	(99)	(220)	(44)	(56)	0	
2. 2007	0	0	0	0	0	0		0	0	0	
3. 2008	XXX	0	0	0	0	0	0	0	0	0	
4. 2009	XXX	XXX	0	0	0	0	0	0	0	0	
5. 2010	XXX	XXX	XXX	0	0	0	0	0	0	0	(
6. 2011	XXX	XXX	XXX	XXX	0	0	0	0	0	0	(
7. 2012	XXX	XXX	XXX	XXX	XXX	0	0	0	0	0	
8. 2013	XXX	XXX	XXX	XXX	XXX	XXX	0	0	0	0	
9. 2014	XXX	XXX		XXX	XXX	XXX	XXX	0	0	0	
10. 2015	XXX	XXX	XXX		XXX	XXX	XXX	XXX	0	0	
11. 2016	XXX	XXX	XXX	XXX	XXX	XXX	XXX	XXX	XXX	18,445	18,445
12. Total	XXX	XXX	XXX	XXX	XXX	XXX	XXX	XXX	XXX	XXX	18,445
13. Earned											
Premiums											
(Sc P–Pt 1)	13	174	149	(175)	(33)	(99)	(220)	(44)	(56)	18,445	XXX

SCHEDULE P - PART 6E - COMMERCIAL MULTIPLE PERIL SECTION 1

		CUMU	LATIVE PREM	IUMS EARNE	ED DIRECT A	ND ASSUME	D AT YEAR EI	ND (\$000 OM	ITTED)		11
Years in Which	1	2	3	4	5	6	7	8	9	10	Current
Premiums Were											Year
Earned and Losses											Premiums
Were Incurred	2007	2008	2009	2010	2011	2012	2013	2014	2015	2016	Earned
1. Prior	0	3	0	0	0	0	0	0	0	0	0
2. 2007	0	0	0	0	0	0	0	0	0	0	0
3. 2008	XXX	0	0	0	0	0	0	0	0	0	0
4. 2009	XXX	XXX	0	0	0	0	0	0	0	0	0
5. 2010	XXX	XXX	XXX	0	0	0	0	0	0	0	0
6. 2011	XXX	XXX	XXX	XXX	0	0	0	0	0	0	0
7. 2012	XXX	XXX	XXX	XXX	XXX	0	0	0	0	0	0
8. 2013	XXX	XXX	XXX	XXX	XXX	XXX	0	0	0	0	0
9. 2014	XXX	XXX	XXX	XXX	XXX	XXX	XXX	0	0	0	0
10. 2015	XXX	XXX	XXX	XXX	XXX	XXX	XXX	XXX	0	0	0
11. 2016	XXX	XXX	XXX	XXX	XXX	XXX	XXX	XXX	XXX	0	0
12. Total	XXX	XXX	XXX	XXX	XXX	XXX	XXX	XXX	XXX	XXX	0
13. Earned											
Premiums											
(Sc P-Pt 1)	0	3	0	0	0	0	0	0	0	0	XXX

					SECTION	2					
			CUMULATI	VE PREMIUM	S EARNED CI	EDED AT YEA	R END (\$000	OMITTED)			11
Years in Which	1	2	3	4	5	6	7	8	9	10	Current
Premiums Were											Year
Earned and Losses											Premiums
Were Incurred	2007	2008	2009	2010	2011	2012	2013	2014	2015	2016	Earned
1. Prior				(184)	(37)	(113)	(252)	(50)	(113)	0	0
2. 2007		0	0	0	0	0	0	0	0	0	0
3. 2008	XXX	0	0	0	0	0	0	0	0	0	0
4. 2009	XXX	XXX	0	0	0	0	0	0	0	0	0
5. 2010	XXX	XXX	XXX	0	0	0	0	0	0	0	0
6. 2011	XXX	XXX	XXX	XXX	0	0	0	0	0	0	0
7. 2012	XXX	XXX	XXX	XXX	XXX	0	0	0	0	0	0
8. 2013	XXX	XXX	XXX	XXX	XXX	XXX	0	0	0	0	0
9. 2014	XXX	XXX	XXX	XXX	XXX	XXX	XXX	0	0	0	0
10. 2015	XXX	XXX	XXX	XXX	XXX	XXX	XXX	XXX	0	0	0
11. 2016	XXX	XXX	XXX	XXX	XXX	XXX	XXX	XXX	XXX	0	0
12. Total	XXX	XXX	XXX	XXX	XXX	XXX	XXX	XXX	XXX	XXX	0
13. Earned											
Premiums											
(Sc P-Pt 1)	33	223	187	(184)	(37)	(113)	(252)	(50)	(113)	0	XXX

SCHEDULE P - PART 6H - OTHER LIABILITY - OCCURRENCE

					SECTION	1 A					
		CUMU	LATIVE PREM	/IUMS EARNI	ED DIRECT A	ND ASSUME	D AT YEAR EI	ND (\$000 OM	ITTED)		11
Years in Which	1	2	3	4	5	6	7	8	9	10	Current
Premiums Were											Year
Earned and Losses											Premiums
Were Incurred	2007	2008	2009	2010	2011	2012	2013	2014	2015	2016	Earned
1. Prior	3	(6)	0	1	0	0	0	0	0	0	0
2. 2007	0	0	0	0	0	0	0	0	0	0	0
3. 2008	XXX	0	0	0	0	0	0	0	0	0	0
4. 2009	XXX	XXX	0	0	0	0	0	0	0	0	0
5. 2010	XXX	XXX	XXX	0	0	0	0	0	0	0	0
6. 2011	XXX	XXX	XXX	XXX	0	0	0	0	0	0	0
7. 2012	XXX	XXX	XXX	XXX	XXX	0	0	0	0	0	0
8. 2013	XXX	XXX	XXX	XXX	XXX	XXX	0	0	0	0	0
9. 2014	XXX	XXX	XXX	XXX	XXX	XXX	XXX	0	0	0	0
10. 2015	XXX	XXX	XXX	XXX	XXX	XXX	XXX	XXX	0	0	0
11. 2016	XXX	XXX	XXX	XXX	XXX	XXX	XXX	XXX	XXX	0	0
12. Total	XXX	XXX	XXX	XXX	XXX	XXX	XXX	XXX	XXX	XXX	0
13. Earned											
Premiums											
(Sc P-Pt 1)	3	(7)	0	1	0	0	0	0	0	0	XXX

					SECTION	2A					
			CUMULATI	/E PREMIUM	S EARNED C	EDED AT YEA	AR END (\$000	OMITTED)			11
Years in Which	1	2	3	4	5	6	7	8	9	10	Current
Premiums Were											Year
Earned and Losses											Premiums
Were Incurred	2007	2008	2009	2010	2011	2012	2013	2014	2015	2016	Earned
1. Prior	0	0	0	0	0	0	(89)	0	(100)	0	0
2. 2007	0	0	0	0	0	0	0	0	0	0	0
3. 2008	XXX	0	0	0	0	0	0	0	0	0	0
4. 2009	XXX	XXX	0	0	0	0	0	0	0	0	0
5. 2010	XXX	XXX	XXX	0	0	0	0	0	0	0	0
6. 2011	XXX	XXX	XXX	XXX	0	0	0	0	0	0	0
7. 2012	XXX	XXX	XXX	XXX	XXX	0	0	0	0	0	0
8. 2013	XXX	XXX	XXX	XXX	XXX	XXX	0	0	0	0	0
9. 2014	XXX	XXX	XXX	XXX	XXX	XXX	XXX	0	0	0	0
10. 2015	XXX	XXX	XXX	XXX	XXX	XXX	XXX	XXX	0	0	0
11. 2016	XXX	XXX	XXX	XXX	XXX	XXX	XXX	XXX	XXX	0	0
12. Total	XXX	XXX	XXX	XXX	XXX	XXX	XXX	XXX	XXX	XXX	0
13. Earned											
Premiums											
(Sc P-Pt 1)	0	0	0	0	0	0	(89)	0	(100)	0	XXX

SCHEDULE P - PART 6H - OTHER LIABILITY - CLAIMS-MADE SECTION 1B

		CUMU	LATIVE PREM	/IUMS EARNI	ED DIRECT A	ND ASSUME	D AT YEAR EI	ND (\$000 OM	ITTED)		11
Years in Which	1	2	3	4	5	6	7	8	9	10	Current
Premiums Were											Year
Earned and Losses											Premiums
Were Incurred	2007	2008	2009	2010	2011	2012	2013	2014	2015	2016	Earned
1. Prior	0	0	0	0	0	0	0	0	0	0	0
2. 2007	0	0	0	0	0	0	0	0	0	0	0
3. 2008	XXX	0	0			·····	0	0	0	0	0
4. 2009	XXX	XXX	0				0	0	0	0	0
5. 2010	XXX	XXX	XXX				0	0	0	0	0
6. 2011	XXX	XXX	XXX	X.N			0	0	0	0	0
7. 2012	XXX	XXX	XXX		XX.			0	0	0	0
8. 2013	XXX	XXX	XXX	XXX	XXX	XXX	0	0	0	0	0
9. 2014	XXX	XXX	XXX	XXX	XXX	XXX	XXX	0	0	0	0
10. 2015	XXX	XXX	XXX	XXX	XXX	XXX	XXX	XXX	0	0	0
11. 2016	XXX	XXX	XXX	XXX	XXX	XXX	XXX	XXX	XXX	0	0
12. Total	XXX	XXX	XXX	XXX	XXX	XXX	XXX	XXX	XXX	XXX	0
13. Earned											
Premiums											
(Sc P-Pt 1)	0	0	0	0	0	0	0	0	0	0	XXX

					SECTION	2B					
			CUMULATI	VE PREMIUM	S EARNED C	EDED AT YEA	AR END (\$000	OMITTED)			11
Years in Which	1	2	3	4	5	6	7	8	9	10	Current
Premiums Were											Year
Earned and Losses											Premiums
Were Incurred	2007	2008	2009	2010	2011	2012	2013	2014	2015	2016	Earned
1. Prior	0	0	0	0	0	0	0	0	0	0	0
2. 2007	0	0	0	0	0	0	0	0	0	0	0
3. 2008	XXX	0	0	0	0	0	0	0	0	0	0
4. 2009	XXX	XXX	0				0	0	0	0	0
5. 2010	XXX	XXX	XXX				0	0	0	0	0
6. 2011	XXX	XXX	XXX				0	0	0	0	0
7. 2012	XXX	XXX	XXX	XX	XX X		0	0	0	0	0
8. 2013	XXX	XXX	XXX	XXX	XXX	XXX		0	0	0	0
9. 2014	XXX	XXX	XXX	XXX	XXX	XXX	XXX	0	0	0	0
10. 2015	XXX	XXX	XXX	XXX	XXX	XXX	XXX	XXX	0	0	0
11. 2016	XXX	XXX	XXX	XXX	XXX	XXX	XXX	XXX	XXX	0	0
12. Total	XXX	XXX	XXX	XXX	XXX	XXX	XXX	XXX	XXX	XXX	0
13. Earned Premiums							0				
(Sc P-Pt 1)	0	0	0	0	0	0	0	0	0	0	XXX

SCHEDULE P - PART 6M - INTERNATIONAL SECTION 1

					SECTION						
		CUMU	LATIVE PREM	/IUMS EARN	ED DIRECT A	ND ASSUME	D AT YEAR EI	ND (\$000 OM	ITTED)		11
Years in Which	1	2	3	4	5	6	7	8	9	10	Current
Premiums Were											Year
Earned and Losses											Premiums
Were Incurred	2007	2008	2009	2010	2011	2012	2013	2014	2015	2016	Earned
1. Prior	0	0	0	0	0	0	0	0	0	0	0
2. 2007	0	0	0	0	0	0	0	0	0	0	0
3. 2008	XXX	0	0			0	0	0	0	0	0
4. 2009	XXX	XXX	0				0	0	0	0	0
5. 2010	XXX	XXX	XXX					0	0	0	0
6. 2011	XXX	XXX	XXX	X.N			0	0	0	0	0
7. 2012	XXX	xxx	xxx		XX			0	0	0	0
8. 2013		XXX	xxx	xxx	XXX	XXX	0	0	0	0	0
9. 2014	XXX	xxx	xxx		XXX	XXX	xxx	0	0	0	0
10. 2015	XXX	xxx	xxx			XXX	xxx	xxx	0	0	0
11. 2016	XXX	XXX	XXX	XXX	XXX	XXX	XXX	XXX	XXX	0	0
12. Total	XXX	XXX	XXX	XXX	XXX	XXX	XXX	XXX	XXX	XXX	0
13. Earned											
Premiums (Sc P-Pt 1)	0	0	0	0	0	0	0	0	0	0	XXX

					SECTION	2					
			CUMULATI	VE PREMIUM	S EARNED C	EDED AT YEA	AR END (\$000	OMITTED)			11
Years in Which	1	2	3	4	5	6	7	8	9	10	Current
Premiums Were											Year
Earned and Losses											Premiums
Were Incurred	2007	2008	2009	2010	2011	2012	2013	2014	2015	2016	Earned
1. Prior	0	0	0	0	0	0	0	0	0	0	0
2. 2007	0	0	0	0	0	0	0	0	0	0	0
3. 2008	XXX	0	0	0	0	0	0	0	0	0	0
4. 2009	XXX	XXX	0					0	0	0	0
5. 2010	XXX	XXX	XXX	0			0	0	0	0	0
6. 2011	XXX	XXX	XXX				0	0	0	0	0
7. 2012	XXX	XXX	XXX	XX	X X	0	0	0	0	0	0
8. 2013	XXX	XXX	XXX	 XXX .		XXX	0	0	0	0	0
9. 2014	XXX	XXX	XXX	XXX	XXX	XXX	XXX	0	0	0	0
10. 2015	XXX	XXX	XXX	XXX	XXX	XXX	XXX	XXX	0	0	0
11. 2016	XXX	XXX	XXX	XXX	XXX	XXX	XXX	XXX	XXX	0	0
12. Total	XXX	XXX	XXX	XXX	XXX	XXX	XXX	XXX	XXX	XXX	0
13. Earned											
Premiums											1
(Sc P-Pt 1)	0	0	0	0	0	0	0	0	0	0	XXX

SCHEDULE P - PART 6N - REINSURANCE - NONPROPORTIONAL ASSUMED PROPERTY SECTION 1

					SECTION						
		CUMU	LATIVE PREM	/IUMS EARNI	ED DIRECT A	ND ASSUME	D AT YEAR EN	ND (\$000 OMI	TTED)		11
Years in Which	1	2	3	4	5	6	7	8	9	10	Current
Premiums Were											Year
Earned and Losses											Premiums
Were Incurred	2007	2008	2009	2010	2011	2012	2013	2014	2015	2016	Earned
1. Prior	0	0	0	0	0	0	0	0	0	0	0
2. 2007	0	0	0	0	0	0	0	0	0	0	0
3. 2008	XXX	0	0				0	0	0	0	0
4. 2009	XXX	XXX	0				0	0	0	0	0
5. 2010	XXX	XXX	XXX				0	0	0	0	0
6. 2011	XXX	XXX	XXX	X.N			0	0	0	0	0
7. 2012	XXX	XXX	XXX	XXX	XXX I			0	0	0	0
8. 2013	XXX	XXX	XXX	XXX	XXX	XXX	0	0	0	0	0
9. 2014	XXX	XXX	XXX	XXX	XXX	XXX	XXX	0	0	0	0
10. 2015	XXX	XXX	XXX	XXX	XXX	XXX	XXX	XXX	0	0	0
11. 2016	XXX	XXX	XXX	XXX	XXX	XXX	XXX	XXX	XXX	0	0
12. Total	XXX	XXX	XXX	XXX	XXX	XXX	XXX	XXX	XXX	XXX	0
13. Earned											
Premiums											
(Sc P-Pt 1)	0	0	0	0	0	0	0	0	0	0	XXX

					SECTION	2					
			CUMULATI	VE PREMIUM	S EARNED C	EDED AT YEA	AR END (\$000	OMITTED)			11
Years in Which	1	2	3	4	5	6	7	8	9	10	Current
Premiums Were											Year
Earned and Losses											Premiums
Were Incurred	2007	2008	2009	2010	2011	2012	2013	2014	2015	2016	Earned
1. Prior	0	0	0	0	0	0	0	0	0	0	0
2. 2007	0	0	0	0	0	0	0	0	0	0	0
3. 2008	XXX	0	0	0	0	0	0	0	0	0	0
4. 2009	XXX	XXX	0					0	0	0	0
5. 2010	XXX	XXX	XXX				0	0	0	0	0
6. 2011	XXX	XXX	XXX				0	0	0	0	0
7. 2012	XXX	XXX	XXX	XX	Х [,] Х	0	0	0	0	0	0
8. 2013	XXX	XXX	XXX	XXX	XXX	XXX	0	0	0	0	0
9. 2014	XXX	XXX	XXX	XXX	XXX	XXX	XXX	0	0	0	0
10. 2015	XXX	XXX	XXX	XXX	XXX	XXX	XXX	XXX	0	0	0
11. 2016	XXX	XXX	XXX	XXX	XXX	XXX	XXX	XXX	XXX	0	0
12. Total	XXX	XXX	XXX	XXX	XXX	XXX	XXX	XXX	XXX	XXX	0
13. Earned Premiums											
(Sc P-Pt 1)	0	0	0	0	0	0	0	0	0	0	XXX

SCHEDULE P - PART 60 - REINSURANCE NONPROPORTIONAL ASSUMED LIABILITY

					SECTION	1					
		CUMU	LATIVE PREM	/IUMS EARNI	ED DIRECT A	ND ASSUME	D AT YEAR EI	ND (\$000 OMI	TTED)		11
Years in Which	1	2	3	4	5	6	7	8	9	10	Current
Premiums Were											Year
Earned and Losses											Premiums
Were Incurred	2007	2008	2009	2010	2011	2012	2013	2014	2015	2016	Earned
1. Prior	0	15	5	0	0	0	0	0	0	0	0
2. 2007	0	0	0	0	0	0	0	0	0	0	0
3. 2008	XXX	0	0	0	0	0	0	0	0	0	0
4. 2009	XXX	XXX	0	0	0	0	0	0	0	0	0
5. 2010	XXX	XXX	XXX	0	0	0	0	0	0	0	0
6. 2011	XXX	XXX	XXX	XXX	0	0	0	0	0	0	0
7. 2012	XXX	XXX	XXX	XXX	XXX	0	0	0	0	0	0
8. 2013	XXX	XXX	XXX	XXX	XXX	XXX	0	0	0	0	0
9. 2014	XXX	XXX	XXX	XXX	XXX	XXX	XXX				0
10. 2015	XXX	XXX	XXX	XXX	XXX	XXX	XXX	XXX	0	0	0
11. 2016	XXX	XXX	XXX	XXX	XXX	XXX	XXX	XXX	XXX	0	0
12. Total	XXX	XXX	XXX	XXX	XXX	XXX	XXX	XXX	XXX	XXX	0
13. Earned											
Premiums											
(Sc P-Pt 1)	1	14	5	2	0	0	2	26	0	0	XXX

					SECTION	2					
			CUMULATI	/E PREMIUM	S EARNED C	EDED AT YEA	AR END (\$000	OMITTED)			11
Years in Which	1	2	3	4	5	6	7	8	9	10	Current
Premiums Were											Year
Earned and Losses											Premiums
Were Incurred	2007	2008	2009	2010	2011	2012	2013	2014	2015	2016	Earned
1. Prior	0	0	0	0	0	0	0	0	0	0	0
2. 2007	0	0	0	0	0	0	0	0	0	0	0
3. 2008	XXX	0	0	0	0	0	0	0	0	0	0
4. 2009	XXX	XXX	0	0	0	0	0	0	0	0	0
5. 2010	XXX	XXX	XXX	0	0	0	0	0	0	0	0
6. 2011	XXX	XXX	XXX	XXX	0	0	0	0	0	0	0
7. 2012	XXX	XXX	XXX	XXX	XXX	0	0	0	0	0	0
8. 2013	XXX	XXX	XXX	XXX	XXX	XXX	0	0	0	0	0
9. 2014	XXX	XXX	XXX	XXX	XXX	XXX	XXX	0	0	0	0
10. 2015	XXX	XXX	XXX	XXX	XXX	XXX	XXX	XXX	0	0	0
11. 2016	XXX	XXX	XXX	XXX	XXX	XXX	XXX	XXX	XXX	0	0
12. Total	XXX	XXX	XXX	XXX	XXX	XXX	XXX	XXX	XXX	XXX	0
13. Earned Premiums											
(Sc P–Pt 1)	0	0	0	0	0	0	0	0	0	0	XXX

SCHEDULE P - PART 6R - PRODUCTS LIABILITY - OCCURRENCE

SECTION 1A

		CUMU	LATIVE PREM	IUMS EARNI	ED DIRECT A	ND ASSUMED	D AT YEAR EI	ND (\$000 OM	ITTED)		11
Years in Which	1	2	3	4	5	6	7	8	9	10	Current
Premiums Were											Year
Earned and Losses											Premiums
Were Incurred	2007	2008	2009	2010	2011	2012	2013	2014	2015	2016	Earned
1. Prior	1	0	0	0	0	0	0	0	0	0	0
2. 2007	0	0	0	0	0	0	0	0	0	0	0
3. 2008	XXX	0	0	0	0	0	0	0	0	0	0
4. 2009	XXX	XXX	0	0	0	0	0	0	0	0	0
5. 2010	XXX	XXX	XXX	0	0	0	0	0	0	0	0
6. 2011	XXX	XXX	XXX	XXX	0	0	0	0	0	0	0
7. 2012	XXX	XXX	XXX	XXX	XXX	0	0	0	0	0	0
8. 2013	XXX	XXX	XXX	XXX	XXX	XXX	0	0	0	0	0
9. 2014	XXX	XXX	XXX	XXX	XXX	XXX	XXX	0	0	0	0
10. 2015	XXX	XXX	XXX	XXX	XXX	XXX	XXX	XXX	0	0	0
11. 2016	XXX	XXX	XXX	XXX	XXX	XXX	XXX	XXX	XXX	0	0
12. Total	XXX	XXX	XXX	XXX	XXX	XXX	XXX	XXX	XXX	XXX	0
13. Earned											
Premiums											
(Sc P-Pt 1)	1	0	0	0	0	0	0	0	0	0	XXX

					SECTION	2A					
			CUMULATI	/E PREMIUM	S EARNED C	EDED AT YEA	AR END (\$000	OMITTED)			11
Years in Which	1	2	3	4	5	6	7	8	9	10	Current
Premiums Were											Year
Earned and Losses											Premiums
Were Incurred	2007	2008	2009	2010	2011	2012	2013	2014	2015	2016	Earned
1. Prior	0	0	0	0	0	0	0	0	0	0	0
2. 2007	0	0	0	0	0	0	0	0	0	0	0
3. 2008	XXX	0	0	0	0	0	0	0	0	0	0
4. 2009	XXX	XXX	0	0	0	0	0	0	0	0	0
5. 2010	XXX	XXX	XXX	0	0	0	0	0	0	0	0
6. 2011	XXX	XXX	XXX	XXX	0	0	0	0	0	0	0
7. 2012	XXX	XXX	XXX	XXX	XXX	0	0	0	0	0	0
8. 2013	XXX	XXX	XXX	XXX	XXX	XXX	0	0	0	0	0
9. 2014	XXX	XXX	XXX	XXX	XXX	XXX	XXX	0	0	0	0
10. 2015	XXX	XXX	XXX	XXX	XXX	XXX	XXX	XXX	0	0	0
11. 2016	XXX	XXX	XXX	XXX	XXX	XXX	XXX	XXX	XXX	0	0
12. Total	XXX	XXX	XXX	XXX	XXX	XXX	XXX	XXX	XXX	XXX	0
13. Earned Premiums											
(Sc P-Pt 1)	0	0	0	0	0	0	0	0	0	0	XXX

SCHEDULE P - PART 6R - PRODUCTS LIABILITY - CLAIMS-MADE

					SECTION	18					
		CUMU	LATIVE PREM	/IUMS EARN	ED DIRECT A	ND ASSUME	D AT YEAR EI	ND (\$000 OMI	TTED)		11
Years in Which	1	2	3	4	5	6	7	8	9	10	Current
Premiums Were											Year
Earned and Losses											Premiums
Were Incurred	2007	2008	2009	2010	2011	2012	2013	2014	2015	2016	Earned
1. Prior	0	0	0	0	0	0	0	0	0	0	0
2. 2007	0	0	0	0	0	0	0	0	0	0	0
3. 2008	XXX	0	0				0	0	0	0	0
4. 2009	XXX	XXX	0	0			0	0	0	0	0
5. 2010	XXX	XXX	XXX					0	0	0	0
6. 2011	XXX	XXX	XXX	X.N			0	0	0	0	0
7. 2012	XXX	XXX	XXX		XX		0	0	0	0	0
8. 2013	XXX	XXX	XXX	XXX	XXX	XXX	0	0	0	0	0
9. 2014	XXX	XXX	XXX	XXX	XXX	XXX	XXX	0	0	0	0
10. 2015	XXX	XXX	XXX	XXX	XXX	XXX	XXX	XXX	0	0	0
11. 2016	XXX	XXX	XXX	XXX	XXX	XXX	XXX	XXX	XXX	0	0
12. Total	XXX	XXX	XXX	XXX	XXX	XXX	XXX	XXX	XXX	XXX	0
13. Earned											
Premiums											
(Sc P-Pt 1)	0	0	0	0	0	0	0	0	0	0	XXX

					SECTION 2	2B					
			CUMULATI	VE PREMIUM	S EARNED C	EDED AT YEA	AR END (\$000	OMITTED)			11
Years in Which	1	2	3	4	5	6	7	8	9	10	Current
Premiums Were											Year
Earned and Losses											Premiums
Were Incurred	2007	2008	2009	2010	2011	2012	2013	2014	2015	2016	Earned
1. Prior	0	0	0	0	0	0	0	0	0	0	0
2. 2007	0	0	0	0	0	0	0	0	0	0	0
3. 2008	XXX	0	0	0	0	0	0	0	0	0	0
4. 2009	XXX	XXX	0					0	0	0	0
5. 2010	XXX	XXX	XXX	0			0	0	0	0	0
6. 2011	XXX	XXX	XXX				0	0	0	0	0
7. 2012	XXX	XXX	XXX	XX	У/Х	0	0	0	0	0	0
8. 2013	XXX	XXX	XXX			XXX	0	0	0	0	0
9. 2014	XXX	XXX	XXX	XXX	XXX	XXX	XXX	0	0	0	0
10. 2015	XXX	XXX	XXX	XXX	XXX	XXX	XXX	XXX	0	0	0
11. 2016	XXX	XXX	XXX	XXX	XXX	XXX	XXX	XXX	XXX	0	0
12. Total	XXX	XXX	XXX	XXX	XXX	XXX	XXX	XXX	XXX	XXX	0
13. Earned											
Premiums											1
(Sc P–Pt 1)	0	0	0	0	0	0	0	0	0	0	XXX

SCHEDULE P - PART 7A - PRIMARY LOSS SENSITIVE CONTRACTS (\$000 OMITTED)

	SECTION 1												
		1 Total Net Losses	2 Net Losses and Expenses Unpaid	3 Loss Sensitive	4 Total Net	5 Net Premiums	6 Loss Sensitive						
	Schedule P - Part 1	and Expenses Unpaid	on Loss Sensitive Contracts	as Percentage of Total	Premiums Written	Written on Loss Sensitive Contacts	as Percentage of Total						
1.	Homeowners/Farmowners	0		0.0	0		0.0						
2.	Private Passenger Auto Liability/Medical			0.0	0								
3.	Commercial Auto/Truck Liability/Medical	3		0.0									
4.	Workers' Compensation			0.0	(18,445)		0.0						
5.	Commercial Multiple Peril			0.0	0		0.0						
6.	Medical Professional Liability-Occurrence	0		0.0	0		0.0						
	Medical Professional Liability -Claims- Made				0		0.0						
	Special Liability												
	Other Liability-Occurrence												
	Other Liability-Claims-Made												
	Special Property												
	Auto Physical Damage												
	Fidelity/Surety												
	Other				0		0.0						
15.	International	0		0.0	0		0.0						
16.	Reinsurance-Nonproportional Assumed Property	XXX	XXX	xxx	XXX		XXX						
17.	Reinsurance-Nonproportional Assumed Liability	XXX	XXX	xxx	XXX		XXX						
18.	Reinsurance-Nonproportional Assumed Financial Lines	XXX	XXX	xxx	XXX	xxx	xxx						
19.	Products Liability-Occurrence				0		0.0						
20.	Products Liability-Claims-Made	0			0		0.0						
21.	Financial Guaranty/Mortgage Guaranty	0		0.0	0		0.0						
22.	Warranty	0		0.0	0		0.0						
23.	Totals	18,410	0	0.0	(18,417)	0	0.0						

					SECTION 2					
		INCURRED LO	SSES AND DEF	ENSE AND CO	ST CONTAINM	ENT EXPENSE	S REPORTED A	T YEAR END (\$	000 OMITTED)	
Years in Which Policies	1	2	3	4	5	6	7	8	9	10
Were Issued	2007	2008	2009	2010	2011	2012	2013	2014	2015	2016
1. Prior	0	0	0	0	0	0	0	0	0	
2. 2007	0	0	0	<u></u> 0		<u></u> 0	0	0	0	
3. 2008		0	0			0	0	0	0	
4. 2009		xxx	0				0	0	0	
5. 2010	xxx	xxx	xxx	0	.0		0	0	0	
6. 2011	xxx	xxx	xxx	xxx	0	0	0	0	0	
7. 2012		xxx	xxx	xxx	xxx	0	0	0	0	
8. 2013	xxx	xxx	xxx	xxx	xxx	xxx	0	0	0	
9. 2014	XXX	XXX	XXX	XXX	XXX	xxx		0	0	
10. 2015	xxx	xxx	xxx	xxx	xxx	xxx	xxx	xxx	0	
11. 2016	xxx	xxx	xxx	xxx	XXX	xxx	XXX	xxx	XXX	

					SECTION 3					
	BULK AND INC	CURRED BUT N	IOT REPORTE	D RESERVES F	OR LOSSES AN OMIT		ND COST CONT	AINMENT EXPE	ENSES AT YEAF	R END (\$000
Years in Which	1	2	3	4	5	6	7	8	9	10
Policies Were Issued	2007	2008	2009	2010	2011	2012	2013	2014	2015	2016
1. Prior	0	0	0	0	0	0		0	0	
2. 2007		0	0			. 0 .	0	0	0	
3. 2008	xxx	0	0			0	0	0	0	
4. 2009	xxx		0				0	0	0	
5. 2010	xxx	xxx	xxx				0	0	0	
6. 2011	xxx		xxx	xxx	0	0	0	0	0	
7. 2012	xxx	xxx	XXX	xxx	xxx	0	0	0	0	
8. 2013		xxx		xxx	XXX	xxx	0	0	0	
9. 2014	xxx	xxx	xxx	xxx	xxx	xxx	xxx	0	0	
10. 2015	xxx	xxx	XXX	xxx	xxx	xxx	xxx	xxx	0	
11. 2016	XXX	xxx	xxx	xxx	xxx	xxx	XXX	xxx	xxx	

SCHEDULE P - PART 7A - PRIMARY LOSS SENSITIVE CONTRACTS (continued) SECTION 4

			NET	EARNED PREM	IUMS REPORT	ED AT YEAR E	ND (\$000 OMITT	ED)		
Years in Which Policies	1	2	3	4	5	6	7	8	9	10
Were Issued	2007	2008	2009	2010	2011	2012	2013	2014	2015	2016
1. Prior	0	0	0	0	0	0	0	0	0	
2. 2007	0	0	0	0	0	0	0	0	0	
3. 2008	xxx	0	0	0	0	0	0	0	0	
4. 2009	xxx	xxx	0	- N		0	0	0	0	
5. 2010	xxx	xxx	xxx			0	0	0	0	
6. 2011	xxx	xxx	xxx	xxx	0	0	0	0	0	
7. 2012	xxx	xxx	xxx	xxx	xxx	0	0	0	0	
8. 2013	xxx	xxx	xxx	xxx.	xxx	xxx	0	0	0	
9. 2014	xxx	xxx	xxx	xxx.	xxx	xxx.	xxx	0	0	
10. 2015	xxx	xxx	xxx	xxx	xxx	xxx	xxx	xxx	0	
11. 2016	xxx	xxx	xxx	xxx	xxx	xxx	xxx	xxx	xxx	

	NE	T RESERVE FO	R PREMIUM A		SECTION 5 AND ACCRUED	RETROSPECT	IVE PREMIUMS	AT YEAR END	(\$000 OMITTE))
Years in Which Policies	1	2	3	4	5	6	7	8	9	10
Were Issued	2007	2008	2009	2010	2011	2012	2013	2014	2015	2016
1. Prior	0	0	0	0	0	0	0	0	0	
2. 2007	0	0	0	0	0	0	0 .	0	0	
3. 2008	xxx	0	0	0	0	0	0	0	0	
4. 2009	xxx	xxx	0	N 9			0	0	0	
5. 2010	xxx	xxx	xxx			0	0	0	0	
6. 2011		xxx	xxx		0	0	0	0	0	
7. 2012		xxx	xxx	xxx	xxx	0	0.	0	0	
8. 2013	xxx	xxx	xxx	xxx	xxx	xxx	0	0	0	
9. 2014	xxx	xxx	xxx	xxx	xxx	xxx	xxx	0	0	
10. 2015	xxx	xxx	xxx	xxx	xxx	xxx	xxx	xxx	0	
11. 2016	xxx	xxx	xxx	xxx	xxx	xxx	xxx	xxx	xxx	

SCHEDULE P - PART 7B - REINSURANCE LOSS SENSITIVE CONTRACTS (\$000 OMITTED)

SECTION 1												
	1	2	3	4	5	6						
Schedule P - Part 1	Total Net Losses and Expenses Unpaid	Net Losses and Expenses Unpaid on Loss Sensitive Contracts	Loss Sensitive as Percentage of Total	Total Net Premiums Written	Net Premiums Written on Loss Sensitive Contacts	Loss Sensitive as Percentage of Total						
1. Homeowners/Farmowners	0		0.0	0								
2. Private Passenger Auto Liability/Medical			0.0	0								
3. Commercial Auto/Truck Liability/Medical			0.0									
4. Workers' Compensation			0.0	(18,445)								
5. Commercial Multiple Peril			0.0	0		0.0						
6. Medical Professional Liability-Occurrence				0								
 Medical Professional Liability -Claims- Made 			0.0	0		0.0						
8. Special Liability	0		0.0	0		0.0						
9. Other Liability-Occurrence				0		0.0						
10. Other Liability-Claims-made	0		0.0	0								
11. Special Property	0		0.0	0		0.0						
12. Auto Physical Damage	0		0.0	0		0.0						
13. Fidelity/Surety	0		0.0	0								
14. Other			0.0	0								
15. International	0		0.0	0								
16. Reinsurance-Nonproportional Assumed Property	0		0.0	0		0.0						
17. Reinsurance-Nonproportional Assumed Liability			0.0	0		0.0						
18. Reinsurance-Nonproportional Assumed Financial Lines	0			0		0.0						
19. Products Liability-Occurrence			0.0	0								
20. Products Liability-Claims-Made	0		0.0	0								
21. Financial Guaranty/Mortgage Guaranty	0		0.0	0		0.0						
22. Warranty	0		0.0	0		0.0						
23. Totals	46,448	0	0.0	(18,417)	0	0.0						

SECTION 2

		INCURRED LO	SSES AND DEF	ENSE AND CO	ST CONTAINM	ENT EXPENSE	S REPORTED A	T YEAR END (\$	6000 OMITTED)	
Years in	1	2	3	4	5	6	7	8	9	10
Which Policies Were Issued	2007	2008	2009	2010	2011	2012	2013	2014	2015	2016
1. Prior	0	0	0	0	0	0	0	0	0	
2. 2007	0	0	0	0	0	0	0	0	0	
3. 2008	xxx	0	0		0	0	0	0	0	
4. 2009	xxx	xxx	0			0	0	0	0	
5. 2010	xxx	xxx	xxx			0	0	0	0	
6. 2011	xxx	xxx	xxx		0	0	0	0	0	
7. 2012	xxx	xxx	xxx	xxx	xxx	0	0	0	0	
8. 2013	xxx	xxx	xxx	xxx	xxx		0	0	0	
9. 2014	xxx	xxx	xxx		XXX			0	0	
10. 2015	xxx	xxx	xxx	xxx	xxx			xxx	0	
11. 2016	XXX	XXX	XXX	XXX	XXX	XXX	XXX	XXX	XXX	

					SECTION 3					
	BULK AND IN	ICURRED BUT	NOT REPORTE	D RESERVES F	OR LOSSES AN OMIT		ND COST CON	TAINMENT EXP	PENSES AT YEA	AR END (\$000
Years in Which Policies	1	2	3	4	5	6	7	8	9	10
Were Issued	2007	2008	2009	2010	2011	2012	2013	2014	2015	2016
1. Prior	0	0	0	0	0	0	0	0	0	
2. 2007	0	0	0	0	.0	<u>.</u> 0	0	0	0	
3. 2008	xxx	0	0			0	0	0	0	
4. 2009		XXX	0				0	0	0	
5. 2010	xxx	XXX	XXX	0			0	0	0	
6. 2011	XXX	XXX	XXX	XXX	0	0	0	0	0	
7. 2012	XXX	XXX	XXX	XXX	XXX	0	0	0	0	
8. 2013	XXX	XXX	XXX	XXX	XXX	XXX	0	0	0	
9. 2014	xxx	XXX	XXX	XXX	XXX	xxx	XXX	0	0	
10. 2015	XXX	XXX	XXX	XXX	XXX	XXX	XXX	XXX	0	
11. 2016	XXX	XXX	XXX	XXX	XXX	XXX	XXX	XXX	XXX	

SCHEDULE P - PART 7B - REINSURANCE LOSS SENSITIVE CONTRACTS (continued) SECTION 4

			NET	EARNED PREM	IIUMS REPORT	ED AT YEAR E	ND (\$000 OMIT	TED)		
Years in	1	2	3	4	5	6	7	8	9	10
Which Policies										
Were Issued	2007	2008	2009	2010	2011	2012	2013	2014	2015	2016
1. Prior	0	0	0	0	0	0	0	0	0	
2. 2007	0	0	0	0	0	0	0	0	0	
3. 2008	XXX	0	0				0	0	0	
4. 2009	XXX	XXX	0				0	0	0	
5. 2010	XXX	XXX	xxx.			0	0	0	0	
6. 2011	XXX	XXX	xxx.	XXX	0	0	0	0	0	
7. 2012	XXX	XXX	xxx.	XXX	XXX	0	0	0	0	
8. 2013	xxx	XXX	xxx.	XXX	XXX		0	0	0	
9. 2014	XXX	XXX		XXX	XXX	XXX		0	0	
10. 2015	xxx	XXX	xxx	xxx	XXX	XXX	xxx	XXX	0	
11. 2016	XXX	XXX	XXX	XXX	XXX	XXX	XXX	XXX	XXX	

					SECTION 5					
	NE	ET RESERVE F	OR PREMIUM A	DJUSTMENTS	AND ACCRUED	RETROSPECT	TIVE PREMIUM	S AT YEAR ENI	D (\$000 OMITTE	ED)
Years in	1	2	3	4	5	6	7	8	9	10
Which Policies Were Issued	2007	2008	2009	2010	2011	2012	2013	2014	2015	2016
1. Prior	0	0	0	0	0	0	0	0	0	
2. 2007	0	0	0	0	0	0	0	0	0	
3. 2008	xxx	0	0				0	0	0	
4. 2009		xxx	0				0	0	0	
5. 2010		xxx	XXX			0	0	0	0	
6. 2011	xxx	xxx	xxx		0	0	0	0	0	
7. 2012		xxx	xxx		xxx	0	0	0	0	
8. 2013		xxx	xxx		xxx		0	0	0	
9. 2014	xxx	xxx	xxx	XXX	xxx		xxx	0	0	
10. 2015	xxx	xxx	xxx	XXX	XXX		xxx	XXX	0	
11. 2016	XXX	XXX	XXX	XXX	XXX	XXX	XXX	XXX	XXX	

					SECTION 6 OMMISSIONS F					
Years in	1	2	3	4	5	6	7	8	9	10
Which Policies Were Issued	2007	2008	2009	2010	2011	2012	2013	2014	2015	2016
1. Prior	0	0	0	0	0	0	0	0	0	
2. 2007	0	0	0	0	0	0	0	0	0	
3. 2008	xxx	0	0				0	0	0	
4. 2009	xxx	xxx	0				0	0	0	
5. 2010	xxx		xxx			0	0	0	0	
6. 2011	xxx	XXX	xxx			0	0	0	0	
7. 2012	xxx	xxx	xxx	xxx		0	0	0	0	
8. 2013	xxx	xxx	xxx	xxx		xxx	0	0	0	
9. 2014	xxx	xxx	xxx	xxx		xxx	xxx	0	0	
10. 2015	xxx	xxx	xxx	xxx		xxx	xxx		0	
11. 2016	XXX	XXX	xxx	xxx	XXX	xxx	XXX	xxx	XXX	

					SECTION 7					
			RESERVI	ES FOR COMM	ISSION ADJUST	MENTS AT YE	AR END (\$000 C	OMITTED)		
Years in	1	2	3	4	5	6	7	8	9	10
Which Policies										
Were Issued	2007	2008	2009	2010	2011	2012	2013	2014	2015	2016
1. Prior	0	0	0	0	0	0	0	0	0	
2. 2007	0	0	0	0	0	0	0	0	0	
3. 2008	xxx	0	0			b	0	0	0	
4. 2009	xxx	xxx	0				0	0	0	
5. 2010			xxx			0	0	0	0	
6. 2011		XXX	xxx			0	0	0	0	
7. 2012		XXX	xxx	XXX	XXX	0	0	0	0	
8. 2013			xxx		XXX		0	0	0	
9. 2014	XXX		XXX	XXX		XXX		0	0	
10. 2015			xxx		xxx				0	
11. 2016	XXX	XXX	XXX	XXX	XXX	XXX	XXX	XXX	XXX	

SCHEDULE P INTERROGATORIES

The following questions relate to yet-to-be-issued Extended Reporting Endorsements (EREs) arising from Death, Disability, or Retirement (DDR) provisions in Medical Professional Liability Claims Made insurance policies. EREs provided for reasons other than DDR are not to be included. 1.

1.1	Does the company issue Medical Professional Liability Claims Made insurance policies that provide tail (also known as an extended reporting endorsement, or "ERE") benefits in the event of Death, Disability, or Retirement (DDR) at a reduced charge or at no additional		Yes [r	1 No	- F V 1
	cost? If the answer to question 1.1 is "no", leave the following questions blank. If the answer to question 1.1 is "yes", please answer the following questions:	ng	ies [1] INC	o [X]
1.2	What is the total amount of the reserve for that provision (DDR Reserve), as reported, explicitly or not, elsewhere in this statement (in dollars)?	\$				
1.3	Does the company report any DDR reserve as Unearned Premium Reserve per SSAP #65?		Yes [[] No	o [X]
1.4	Does the company report any DDR reserve as loss or loss adjustment expense reserve?		Yes [[] No	5 [X]
1.5	If the company reports DDR reserve as Unearned Premium Reserve, does that amount match the figure on the Underwriting and Investment Exhibit, Part 1A – Recapitulation of all Premiums (Page 7) Column 2, Lines 11.1 plus 11.2?	Yes [] No [[] N/A	A [X]
1.6	If the company reports DDR reserve as loss or loss adjustment expense reserve, please complete the following table corresponding to where these reserves are reported in Schedule P:					
			1			

		DDR Reserve Included in Schedule P, Part 1F, Medical Professional Liability Column 24: Total Net Losses and Expenses Unpaid								
Ye	ears in Which Premiums Were Earned and Losses Were Incurred	1 Section 1: Occurrence	2 Section 2: Claims-Made							
1.601	Prior									
1.602	2007									
1.603	2008									
1.604	2009									
1.605	2010									
1.606	2011									
1.607	2012	1								
1.608	2013									
1.609	2014									
1.610	2015									
1.611	2016									
1.612	Totals	0	0							

2.	The definition of allocated loss adjustment expenses (ALAE) and, therefore, unallocated loss adjustment expenses (ULAE) was changed effective January 1, 1998. This change in definition applies to both paid and unpaid expenses. Are these expenses (now reported as "Defense and Cost Containment" and "Adjusting and Other") reported in compliance with these definitions in this statement?	[X]	No [
3	The Adjusting and Other expense payments and reserves should be allocated to the years in which the losses were incurred based on		

]

Yes [X] No []

3.	The Adjusting and Other expense payments and reserves should be allocated to the years in which the losses we the number of claims reported, closed and outstanding in those years. When allocating Adjusting and Other expense companies in a group or a pool, the Adjusting and Other expense should be allocated in the same percentage us and the claim counts. For reinsurers, Adjusting and Other expense assumed should be reported according to the For Adjusting and Other expense incurred by reinsurers, or in those situations where suitable claim count inform. Adjusting and Other expense absuld be allocated by a graph by and dotter index of the appropriate of the appropriat	ense between ed for the loss amounts e reinsurance contract. ation is not available,				
	Adjusting and Other expense should be allocated by a reasonable method determined by the company and desc below. Are they so reported in this Statement?:	nbed in interrogatory 7,	Yes	[X]	No []
4.	Do any lines in Schedule P include reserves that are reported gross of any discount to present value of future pareported net of such discounts on Page 10?	ayments, and that are	Yes	[X]	No []
	If yes, proper disclosure must be made in the Notes to Financial Statements, as specified in the Instructions. Als be reported in Schedule P - Part 1, Columns 32 and 33.	o, the discounts must				
	Schedule P must be completed gross of non-tabular discounting. Work papers relating to discount calculations r examination upon request.	nust be available for				
	Discounting is allowed only if expressly permitted by the state insurance department to which this Annual Statem	ent is being filed.				
5.	What were the net premiums in force at the end of the year for: (in thousands of dollars)					
		5.1 Fidelity \$				
		5.2 Surety \$				
6.	Claim count information is reported per claim or per claimant. (indicate which) If not the same in all years, explain in Interrogatory 7.				CLAIMA	NT
7.1	The information provided in Schedule P will be used by many persons to estimate the adequacy of the current lo					

reserves, among other things. Are there any especially significant events, coverage, retention or accounting changes that have occurred that must be considered when making such analyses?

7.2

An extended statement may be attached. Throughout the years, the Company has entered into various retroactive reinsurance agreements and recorded retroactive assumed and ceded reserves that are not reported in Schedule P. Please refer to Notes to Financial Statement #23F for additional information. Effective January 1, 2016, the Company entered into a 100% net QS reinsurance agreement whereby, Fitzwilliam Re Ltd cell #30, an affiliate, reinsurers the its direct WC business....

SCHEDULE T – PART 2 INTERSTATE COMPACT – EXHIBIT OF PREMIUMS WRITTEN Allocated By States and Territories

Allocated By States and Territories Direct Business Only											
	1 Life	2	3 Disability Income	4 Long-Term Care	5	6					
States, Etc.	(Group and Individual)	Annuities (Group and Individual)	(Group and Individual)	(Group and Individual)	Deposit-Type Contracts	Totals					
1. AlabamaAL			·····	·····							
2. AlaskaAK											
3. ArizonaAZ											
4. ArkansasAR											
5. CaliforniaCA											
6. Colorado											
7. Connecticut											
8. Delaware											
9. District of ColumbiaDC											
9. District of Columbia											
5											
12. Hawaii											
13. IdahoID											
14. Illinois IL											
15. IndianaIN											
16. lowa											
17. KansasKS											
18. KentuckyKY											
19. LouisianaLA											
20. Maine											
21. MarylandMD											
22. Massachusetts											
23. MichiganMI											
24. MinnesotaMN											
25. Mississippi											
26. Missouri											
27. MontanaMT			·····								
28. NebraskaNE											
29. NevadaNV											
30. New HampshireNH											
31. New JerseyNJ											
32. New Mexico											
33. New YorkNY											
34. North CarolinaNC											
35. North DakotaND											
36. Ohio OH											
37. OklahomaOK											
38. OregonOR											
39. PennsylvaniaPA											
40. Rhode Island		+									
41. South Carolina											
42. South DakotaSD											
43. TennesseeTN											
44. Texas											
45. UtahUT											
46. Vermont											
47. Virginia											
48. WashingtonWA											
49. West VirginiaWV .											
50. Wisconsin											
51. Wyoming											
52. American SamoaAS											
53. Guam											
54. Puerto RicoPR											
55. US Virgin IslandsVI											
56. Northern Mariana IslandsMP											
57. CanadaCAN											
58. Aggregate Other AlienOT											
	0	0	0	0	0	1					

1	2	3	4	5	6	7 Name of	8	9	10	11	12 Type of Control	13	14	15	16
Group Code	Group Name	NAIC Company Code	ID Number	Federal RSSD	СІК	Securities Exchange if Publicly Traded (U.S. or International)	Names of Parent, Subsidiaries or Affiliates	Domiciliary Location	Relationship to Reporting Entity	Directly Controlled by (Name of Entity/Person)	(Ownership, Board, Management, Attorney-in-Fact, Influence, Other)	If Control is Ownership Provide Percentage	Ultimate Controlling Entity(ies)/Person(s)		*
					-	,					Ownership, Board,				
00000						NASDAQ	Enstar Group Limited		UIP		Management			N	0
											Ownership,				
00000							Cumberland Holdings Ltd	BMU	NIA	Enstar Group Limited	Board, Management	100 0	Enstar Group Limited	N	0
00000											Ownership,				
00000		00000					Enstar Australia Holdings Pty	4110	NUA	Cumber Lend Heldinger, Ltd.	Board,	100.0	Enstar Group	N	0
00000		00000					Limited	AUS	NIA	Cumberland Holdings Ltd	Management Ownership,		Limited	N	0
										Enstar Australia Holdings Pty	Board,		Enstar Group		
00000		00000					AG Australia Holdings Limited	AUS	NIA	Limited	Management		Limited	N	0
											Ownership, Board,		Enstar Group		
00000		00000					Kenmare Holdings Ltd	BMU	NIA	Enstar Group Limited	Management		Limited	N	0
											Ownership,		F		
00000		00000					Shelbourne Group Limited	GBR	NIA	Kenmare Holdings Ltd	Board, Management	100 0	Enstar Group Limited	N	0
00000											Ownership,				
											Board,		Enstar Group		
00000		00000					B.H. Acquisition Limited	BMU	NIA	Enstar USA, Inc	Management Ownership,		Limited	N	0
											Board,		Enstar Group		
00000		00000					B.H. Acquisition Limited	BMU	NIA	Enstar Limited	Management		Limited	N	0
											Ownership, Board,		Enstar Group		
00000							Paget Holdings GmbH Limited	AUT	NIA	B.H. Acquisition Limited	Management		Limited	N	0
											Ownership,				
00000		00000					Bantry Holdings Ltd	BMU	NIA	Enstar Limited	Board, Management	50.0	Enstar Group Limited	N	0
00000											Ownership,				
00000		00000						DMU	NU A		Board,	200.0	Enstar Group		0
00000		00000					Blackrock Holdings Ltd	BMU	NIA	Bantry Holdings Ltd	Management Ownership,		Limited	N	0
											Board,		Enstar Group		
00000		00000					Laguna Life Holdings Limited	BMU	NIA	Enstar Group Limited	Management		Limited	N	0
											Ownership, Board,		Enstar Group		
00000							Laguna Life Holdings SARL	LUX	NIA	Laguna Life Holdings Limited.	Management		Limited	N	0
							, č			Ť	Ownership,				
04725	Enstar Grp		6-0927525				Pavonia Holdings (US), Inc	DE		Laguna Life Holdings SARL	Board, Management	100.0	Enstar Group Limited	N	n
04120	ιμισται υιμ	40000 4	·U-UJZI JZJ							Laguna LITE NOTUTINGS SAILL	Ownership,				
								000			Board,	400 -	Enstar Group		_
00000		00000					Enstar (EU) Holdings Limited	GBR	NIA	Enstar Limited	Management		Limited	N .	0

1	2	3	4	5	6	7	8	9	10	11	12 T 12	13	14	15	16
						Name of Securities					Type of Control (Ownership,				
						Exchange if	Newson		Relationship		Board,	If Control is		Is an SCA	
Group		NAIC Company	ID	Federal		Publicly Traded (U.S. or	Names of Parent, Subsidiaries	Domiciliary	to Reporting	Directly Controlled by	Management, Attorney-in-Fact,	Ownership Provide	Ultimate Controlling	Filing Required?	
Code	Group Name	Code	Number	RSSD	CIK	International)	or Affiliates	Location	Entity	(Name of Entity/Person)	Influence, Other)	Percentage	Entity(ies)/Person(s)) (Y/N)	*
											Ownership, Board,		Enstar Group		
00000							Courtenay Holdings Ltd	BMU	NIA	Kenmare Holdings Ltd	Management	100 0	Limited	N	0
00000											Ownership,		211111100	1	
											Board,		Enstar Group		
00000		00000					.Rombalds Run-Off Limited	GBR	NIA	Courtenay Holdings Ltd	. Management Ownership,		Limited	N .	0
											Board,		Enstar Group	1	
00000							Enstar Acquisitions Limited	GBR	NIA	Courtenay Holdings Ltd	Management		Limited	N	0
											Ownership,				
00000							Rovston Holdings Limited	BMU	NLA	Courtenay Holdings Ltd	Board, Management	100.0	Enstar Group Limited	N	0
00000							I ROYSTON HOTOTINGS LIMITED	ÐIVIU	NIA	Courtenay Hordings Ltd	Ownership,				
											Board,		Enstar Group	1	
00000							Royston Run-off Limited	GBR	NIA	Royston Holdings Limited	Management		Limited	N .	0
											Ownership, Board,		Enstar Group	1	
00000							Hillcot Holdings Ltd.	BMU	NIA	Enstar Group Limited	Management	100 0	Limited	N	0
00000											Ownership,		L 1111 1 00	· ·····/	
											Board.		Enstar Group	1	
00000		00000					. Oceania Holdings Ltd	BMU	NIA	Kenmare Holdings Ltd	Management		Limited	N	0
											Ownership, Board,		Enstar Group	1	
00000							Inter-Ocean Holdings Ltd	BMU	NIA	Oceania Holdings Ltd	Management		Limited	Ν	0
							0				Ownership,				
00000		00000					Comey Haldings I to	DML	NLA	Konnere Heldinge Ltd	Board,	100.0	Enstar Group		0
00000		00000					. Comox Holdings Ltd	BMU	NIA	Kenmare Holdings Ltd	. Management Ownership,		Limited		0
											Board,		Enstar Group	1	
00000		00000					.Revir Limited	BMU	NIA	Kenmare Holdings Ltd	Management		Limited	N .	0
											Ownership,		Enstar Group	1	
00000							Cavell Holdings Limited	GBR	NIA	Kenmare Holdings Ltd	Board, Management	100 0	Limited	N	0
00000											Ownership,			1	
											Board,		Enstar Group		
00000		00000					Northshore Holdings Limited	BMU	NIA	North Bay Holdings Limited	Management		Limited	N .	0
											Ownership, Board,		Enstar Group	1	
00000							Enstar Asia Holdings Limited	GBR	NIA	Kenmare Holdings Ltd	Management		Limited	N	0
											Ownership,				
00000		00000					Kaasten Haldinge Limited	000	NLA	Konnere Heldinge Ltd	Board,	100.0	Enstar Group		
00000		00000					.Knapton Holdings Limited	GBR	NIA	Kenmare Holdings Ltd	. Management Ownership,		Limited	N.	0
											Board,		Enstar Group		
00000			<u></u>				Flatts Limited	GBR	NIA	Kenmare Holdings Ltd	Management		Limited	N .	0

1	2	3	4	5	6	7 Name of	8	9	10	11	12 Type of Control	13	14	15	16
Group		NAIC Company	, ID	Federal		Securities Exchange if Publicly Traded (U.S. or	Names of Parent, Subsidiaries	Domiciliary	Relationship to Reporting	Directly Controlled by	(Ownership, Board, Management, Attorney-in-Fact,	If Control is Ownership Provide	Ultimate Controlling	Is an SCA Filing Required?	
Code	Group Name	Code	Number	RSSD	CIK	International)	or Affiliates	Location	Éntity	(Name of Entity/Person)		Percentage	Entity(ies)/Person(s)) (Ý/N)	*
										Court La Day Dainaurana	Ownership,		Frater Crews	1	
00000							Chatsworth Limited	BMU	NLA	Cavello Bay Reinsurance Limited	Board, Management	100 0	Enstar Group Limited	N	0
00000								DIVIU	NTA		Ownership,				0
											Board,		Enstar Group	1 1	
00000		00000					Harper Holding SARL	LUX	NIA	Kenmare Holdings Ltd	Management		Limited	N .	0
											Ownership,				
00000		00000					Goshawk Insurance Holdings	000	NU A		Board,	00.4	Enstar Group		0
00000		00000					Limited	<u></u> GBR	NIA	Enstar Acquisitions Limited	Management Ownership,		Limited		0
							Goshawk Insurance Holdings				Board,		Enstar Group	1 1	
00000		00000					Limited	GBR.	NIA	Kenmare Holdings Ltd	Management	10 1	Limited	N	0
											Ownership,				
							Goshawk Holdings (Bermuda)			Goshawk Insurance Holdings	Board,		Enstar Group	1 1	
00000		00000					Limited	BMU	NIA	Limited	Management		Limited	N .	0
											Ownership,		Enstar Group	1 1	
00000							Unionamerica Holdings Limited	GBR	NLA	Royston Run-off Limited	Board, Management	100 0	Limited	N	0
00000											Ownership,				0
							Unionamerica Acquisition Co.				Board,		Enstar Group	1	
00000		00000					Limited	GBR	NIA	Unionamerica Holdings Limited	Management		Limited	N .	0
											Ownership,				
00000		00000	00 0000070				Frankright Lines (UO) Las	DE	NU A	Hanna Halding OADI	Board,	100.0	Enstar Group		0
00000		00000	. 20-0683870				Enstar Holdings (US) Inc	DE	NIA	Harper Holdings SARL	Management Ownership,		Limited	N .	0
											Board.		Enstar Group	1	
00000		00000	63-0590560				Enstar USA, Inc	GA	NIA	Enstar Group Limited	Management	100.0	Limited	N	0
											Ownership,				
											Board,		Enstar Group		
00000		00000	. 59-2686314				Enstar Financial Services, Inc	FL	NIA	Enstar USA, Inc	Management		Limited	N	0
										Enstar Australia Holdings Pty	Ownership, Board,		Enstar Group	1	
00000		00000					Enstar Australia Limited	AUS		Limited	Management	100 0	Limited	N	0
											Ownership,		211111000		
											Board,		Enstar Group	1 1	
00000		00000					Cranmore Australia Pty Limited	AUS	NIA	Enstar Australia Limited	Management		Limited	N .	0
											Ownership,		Easter Oran	1	
00000		00000					Shelbourne Syndicate Services	GBR	NLA	Shelbourne Group Limited	Board, Management	100 0	Enstar Group Limited	N	0
			1						NTA		Ownership,				0
									1		Board,		Enstar Group		
00000		00000					Enstar Limited	BMU	NIA	Enstar Group Limited	Management		Limited	N .	0
											Ownership,				
00000		00000					Enstar Investment Management	BMU	NIL A	Enotor Limited	Board,	400.0	Enstar Group		0
00000							Ltd.	BIVIU	NIA	Enstar Limited	Management		Limited	N .	0

1	2	3	4	5	6	7	8	9	10	11	12	13	14	15	16
						Name of					Type of Control				
						Securities Exchange if			Relationship		(Ownership, Board,	If Control is		Is an SCA	
		NAIC				Publicly	Names of		to		Management,	Ownership		Filing	
Group		Company		Federal		Traded (U.S. or	Parent, Subsidiaries	Domiciliary	Reporting	Directly Controlled by	Attorney-in-Fact,	Provide	Ultimate Controlling	Required?	
Code	Group Name	Code	Number	RSSD	CIK	International)	or Affiliates	Location	Entity	(Name of Entity/Person)		Percentage	Entity(ies)/Person(s)) (Y/N)	*
							Forter lange Manager				Ownership,		Easter Oran		
00000		00000					Enstar Insurance Management Services Ireland Limited	IRL	NIA	Enstar Limited	Board, Management	100 0	Enstar Group Limited	N	0
00000		00000					Cranmore Insurance &	INL			Ownership,		Limited		0
							Reinsurance Management Services				Board,		Enstar Group		
00000		00000					Europe Ltd.	IRL	NIA	Enstar Limited	Management		Limited	N	0
											Ownership,				
										L	Board,		Enstar Group		
00000		00000					Cranmore (Bermuda) Limited	BMU	NIA	Enstar Limited	Management		Limited	N	0
											Ownership, Board,		Enstar Group		
00000		00000					Castlewood Limited	BMU.	NIA	Enstar Limited	Management	100 0	Limited	N	0
00000		00000									Ownership,				
											Board,		Enstar Group		
00000		00000					Enstar (EU) Finance Limited	GBR	NIA	Enstar (EU) Holdings Limited.	Management		Limited	N	0
											Ownership,				
00000		00000					Enstar (EU) Limited	GBR	NIA	Enstar (EU) Holdings Limited.	Board, Management	100 0	Enstar Group Limited	N	0
00000		00000					Elistal (EU) L'imiteu			Elistal (EU) Horuthigs Elilitted.	Ownership,				0
											Board.		Enstar Group		
00000		00000					Cranmore (UK) Limited	GBR	NIA	Enstar (EU) Holdings Limited.	Management		Limited	N	0
											Ownership,				
											Board,	400.0	Enstar Group		
00000		. 00000					Cranmore (Asia) Limited	BMU	NIA	Cranmore (Bermuda) Limited	Management		Limited Enstar Group	N	0
00000		00000					Cranmore (Asia) Pte. Limited	SGP	NIA	Cranmore (Asia) Limited		100 0	Limited	N	0
00000		00000									Ownership,				0
											Board,		Enstar Group		
00000		00000					Kinsale Brokers Limited	GBR	NIA	Enstar (EU) Holdings Limited.	Management		Limited	N	0
											Ownership,				
00000		00000					Regis Agencies Limited	GBR	NIA	Revir Limited	Board, Management	100 0	Enstar Group Limited	N	0
00000		00000					Regis Agencies Limited				Ownership,				0
											Board,		Enstar Group		
00000		00000					Enstar Financing Ltd	BMU	NIA	Kenmare Holdings Ltd	Management		Limited	N	0
							Ĭ			ľ	Ownership,				
00000		00000	00 000070					55			Board,	400.0	Enstar Group		-
00000		. 00000	. 20 - 0683870				Enstar (US) Inc	DE	NIA	Enstar Holdings (US) Inc	Management		Limited	N	0
											Ownership, Board,		Enstar Group		
00000		00000	20-0683950				Cranmore (US) Inc	DE	NIA	Enstar Holdings (US) Inc	Management	100 0	Limited	N	0
											Ownership,				
											Board,		Enstar Group		
00000		00000					SGL No. 3 Limited	GBR	I A	Shelbourne Group Limited	Management		Limited	N	0

1	2	3	4	5	6	7	8	9	10	11	12 Turna of Constant	13	14	15	16
						Name of Securities					Type of Control (Ownership,				
		NAIC				Exchange if Publicly	Names of		Relationship to		Board, Management,	If Control is Ownership		Is an SCA Filing	
Group		Company	ID	Federal		Traded (U.S. or	Parent, Subsidiaries	Domiciliary	Reporting	Directly Controlled by	Attorney-in-Fact,	Provide	Ultimate Controlling	Required?	
Code	Group Name	Code	Number	RSSD	CIK	International)	or Affiliates	Location	Entity	(Name of Entity/Person)	Influence, Other)	Percentage	Entity(ies)/Person(s)	(Ý/N)	*
											Ownership, Board,		Enstar Group		
00000							SGL No. 1 Limited	GBR	IA	Shelbourne Group Limited	Management		Limited	N.	0
											Ownership,		Frankan Crawn		
00000							Gordian Runoff Limited	AUS	I A	AG Australia Holdings Limited	Board, Management	100 0	Enstar Group Limited	N	0
											Ownership,				
00000							Daittenu lanuaren Comonu ltd	BMU	IA	B.H. Acquisition Limited	Board,	100.0	Enstar Group Limited	N	0
00000							Brittany Insurance Company Ltd.	DIVIU	IA		Management Ownership,			N .	
							Brampton Insurance Company				Board,		Enstar Group		
00000		00000					Limited	GBR	I A	Hillcot Holdings Ltd	Management		Limited	N .	۵
							Inter-Ocean Reinsurance				Ownership, Board.		Enstar Group		
00000							(Ireland) Limited	IRL	IA	Inter-Ocean Holdings Ltd	Management		Limited	N.	0
							Inter-Ocean Reinsurance			Later Oren Deineurone	Ownership,		Frankan Crawn		
00000							(Ireland) Limited	IRL	IA	Inter-Ocean Reinsurance Company Ltd	Board, Management	90.0	Enstar Group Limited	N	0
											Ownership,				
00000		00000					Inter-Ocean Reinsurance Company	DMU			Board,	100.0	Enstar Group		0
00000		00000					. Ltd	BMU	I A	. Inter-Ocean Holdings Ltd	. Management Ownership,		Limited	N .	0
											Board,		Enstar Group		
00000		00000					Bosworth Run-off Limited	GBR	IA	Comox Holdings Ltd	Management		Limited	N.	0
							River Thames Insurance Company				Ownership, Board,		Enstar Group		
00000							Limited	GBR	IA	Revir Limited	. Management		Limited	N.	0
							Overseas Reinsurance				Ownership,		Frankan Crawn		
00000							Corporation Limited	BMU	IA	Revir Limited	Board, Management	100 0	Enstar Group Limited	N	0
											Ownership,				
00000							Knapton Insurance Limited	GBR	IA	Knapton Holdings Limited	Board, Management	100.0	Enstar Group Limited	N	0
00000								UDN	IA	Inited	Ownership,				
											Board,		Enstar Group		
00000		00000					Laguna Life DAC	IRL	IA	Laguna Life Holdings Limited.	Management Ownership,		Limited	N .	0
											Board,		Enstar Group		
00000							Guillamene Holdings Limited	IRL	IA	Laguna Life Holdings Limited	Management		Limited	N .	0
											Ownership, Board		Enstar Crown		
00000]	Copper Coast Funds ICAV	IRL	NIA	Laguna Life Holdings Limited.	Board, Management	100.0	Enstar Group Limited	N	
]					Ownership,				
00000							.Dunmore LLLP	DE	I A	Coppor Coast Funds ICAV	Board,	100.0	Enstar Group	N	0
00000		00000							IA	Copper Coast Funds ICAV	Management		Limited	N .	U

1	2	3	4	5	6	7 Name of	8	9	10	11	12 Type of Control	13	14	15	16
Group Code	Group Name	NAIC Company Code	ID Number	Federal RSSD	СІК	Securities Exchange if Publicly Traded (U.S. or International)	Names of Parent, Subsidiaries or Affiliates	Domiciliary Location	Relationship to Reporting Entity	Directly Controlled by (Name of Entity/Person)	(Ownership, Board, Management, Attorney-in-Fact, Influence, Other)	If Control is Ownership Provide Percentage	Ultimate Controlling Entity(ies)/Person(s		*
											Ownership,				
00000		00000					Woodstown LLLP	DE	IA	Copper Coast Funds ICAV	Board, Management Ownership,		Enstar Group Limited	N.	0
00000		00000					.Laguna Life (UK) Limited	GBR	I A	Laguna Life Holdings Limited	Board, Management Ownership,		Enstar Group Limited	N .	0
00000		00000					Fitzwilliam Insurance Limited	BMU	IA	Kenmare Holdings Ltd	Board, Management Ownership,		Enstar Group Limited	N.	0
00000		00000					Mercantile Indemnity Company Limited	GBR	I A	Kenmare Holdings Ltd	Board, Management		Enstar Group Limited	N.	0
00000		00000					Marlon Insurance Company Limited	<u>.</u> GBR	I A	Flatts Limited	Ownership, Board, Management		Enstar Group Limited	N .	0
00000							Goshawk Dedicated Limited	GBR		Goshawk Insurance Holdings Limited	Ownership, Board, Management		Enstar Group Limited	N	0
00000		00000					Unionamerica Insurance Company Limited	GBR.		Unionamerica Acquisition Company Limited	Ownership, Board, Management	100.0	Enstar Group Limited	N	0
00000		00000					Harper Insurance Limited	CHE]	Harper Holding SARL	Ownership, Board, Management		Enstar Group Limited	N	0
			50,0000045				Clarendon National Insurance				Ownership, Board,		Enstar Group		
	instar Grp		. 52-0266645				Company Providence Washington Insurance	IL		Enstar Holdings (US) Inc	Management Ownership, Board,		Limited Enstar Group	N .	0
04725 E	instar Grp	24295	05-0204450				. Company	RI	RE	Enstar Holdings (US) Inc	Management Ownership, Board,		Limited Enstar Group	N .	0
00000		00000					Sussex Holdings, Inc	DE	NIA	Enstar Holdings (US) Inc	Management Ownership,		Limited	N .	0
04725 E	nstar Grp	12157	57 - 0768836				Sussex Insurance Company	IL	I A	Sussex Holdings, Inc	Board, Management Ownership,		Enstar Group Limited	N .	0
04725E	nstar Grp	15563	43-1436329				SeaBright Insurance Company	TX	IA	Enstar Holdings (US) Inc	Board, Management Ownership,		Enstar Group Limited	N.	0
00000		00000	. 33-0904816				Paladin Managed Care Services, Inc	CA	NIA	Enstar Holdings (US) Inc	Board, Management Ownership,		Enstar Group Limited	N .	0
00000		00000	91 - 1373479				PointSure Insurance Services, Inc	WA	NIA	Enstar Holdings (US) Inc	Board, Management		Enstar Group Limited		0

1	2	3	4	5	6	7 Name of	8	9	10	11	12 Type of Control	13	14	15	16
Group		NAIC Company		Federal		Securities Exchange if Publicly Traded (U.S. or	Names of Parent, Subsidiaries	Domiciliary	Relationship to Reporting	Directly Controlled by	(Ownership, Board, Management, Attorney-in-Fact,	If Control is Ownership Provide	Ultimate Controlling		
Code	Group Name	Code	Number	RSSD	CIK	International)	or Affiliates	Location	Entity	(Name of Entity/Person)		Percentage	Entity(ies)/Person(s)) (Y/N)	*
04725	Enstar Grp	93777	.38-2341728				Pavonia Life Insurance Company of Michigan	MI	I A	Pavonia Holdings (US), Inc	Ownership, Board, Management		Enstar Group Limited	N.	0
04725	Enstar Grp		. 13-2686783				Pavonia Life Insurance Company of New York	NY		Pavonia Life Insurance Company of Michigan	Ownership, Board, Management		Enstar Group Limited	N .	0
00000							DLCM No. 1 Limited	GBR	IA	Kenmare Holdings Ltd	Ownership, Board, Management		Enstar Group Limited	N	0
00000		00000					DLCM No. 2 Limited	GBR		Kenmare Holdings Ltd	Ownership, Board, Management		Enstar Group Limited	N	
00000							DLCM No. 3 Limited	GBR		Kenmare Holdings Ltd	Ownership, Board, Management		Enstar Group Limited	N	0
00000		00000					Global Legacy Acquisition L.P			Cavello Bay Reinsurance	Ownership, Board, Management		Enstar Group Limited	N	0
00000		00000									Ownership, Board,		Enstar Group		
							Global Legacy Acquisition L.P StarStone Specialty Holdings	BMU]	Chatsworth Limited	Management Ownership, Board,		Limited Enstar Group	N .	
00000		00000					Limited	BMU		North Bay Holdings Limited	Management Ownership, Board,		Limited Enstar Group	N .	0
00000		00000					Alopuc Limited Atrium Underwriting Group	GBR	NIA	Northshore Holdings Limited	Management Ownership, Board,		Limited Enstar Group	N .	0
00000		00000					Limited Atrium Risk Management Services	GBR		Alopuc Limited Atrium Underwriting Group	Management Ownership, Board,		Limited Enstar Group	N .	0
00000		00000					(Washington) Limited	WA	I A	Limited	Management Ownership,		Limited	N .	0
00000		00000					Atrium Risk Management Services (British Columbia) Ltd	CAN	I A	Atrium Underwriting Group Limited	Board, Management Ownership,		Enstar Group Limited	N .	0
00000		00000					Atrium Insurance Agency (Asia) Pte Ltd	SGP	IA	Atrium Underwriting Group Limited	Board, Management Ownership,		Enstar Group Limited	N .	0
00000		00000					Atrium 5 Limited	GBR	I A	Atrium Underwriting Group Limited	Board, Management Ownership,		Enstar Group Limited	N .	0
00000		00000					Atrium Insurance Agency Limited.	GBR		Atrium Underwriting Group Limited	Board, Management		Enstar Group Limited		0

1	2	3	4	5	6	7	8	9	10	11	12	13	14	15	16
						Name of Securities					Type of Control (Ownership,				
		NAIO				Exchange if	Alexand f		Relationship		Board,	If Control is		Is an SCA	
Group		NAIC Company	ID	Federal		Publicly Traded (U.S. or	Names of Parent, Subsidiaries	Domiciliary	to Reporting	Directly Controlled by	Management, Attorney-in-Fact,	Ownership Provide	Ultimate Controlling	Filing Required?	
Code	Group Name	Code	Number	RSSD	CIK	International)	or Affiliates	Location	Entity	(Name of Entity/Person)	Influence, Other)	Percentage	Entity(ies)/Person(s)	(Y/N)	*
										Atrium Underwriting Group	Ownership, Board,		Enstar Group		
00000		. 00000					Atrium Group Services Limited		IA	Limited	Management.	100.0	Limited	N	0
											Ownership,				
00000		00000					Advisor the design of the set of the the d	000	1.4	Atrium Underwriting Group	Board,	400.0	Enstar Group		0
00000		. 00000					Atrium Underwriters Limited	GBR	I A	Limited	Management Ownership,		Limited	N .	0
							Atrium Underwriting Holdings			Atrium Underwriting Group	Board,		Enstar Group		
00000		. 00000					Limited	GBR	IA	Limited	Management		Limited	N.	0
										Atrium Underwriting Holdings	Ownership, Board,		Enstar Group		
00000		. 00000					Atrium 1 Limited	GBR	IA	Limited	Management	100.0	Limited	N	0
											Ownership,				
00000		. 00000					Atrium 2 Limited	GBR	IA	Atrium Underwriting Holdings Limited	Board, Management	100 0	Enstar Group Limited	N	0
00000		. 00000					Alrium Z Limited	GBK	I A		Ownership,			N .	0
										Atrium Underwriting Holdings	Board,		Enstar Group		
00000		. 00000					Atrium 3 Limited	GBR	IA	Limited	Management		Limited	N.	0
										Atrium Underwriting Holdings	Ownership, Board,		Enstar Group		
00000		. 00000					Atrium 4 Limited	GBR	IA	Limited.	Management	100.0	Limited	N	0
											Ownership,				
00000		00000					Ataiwa C Linited	000	1.4	Atrium Underwriting Holdings	Board,	100 0	Enstar Group		0
00000		. 00000					Atrium 6 Limited	GBR	I A	Limited	Management Ownership,		Limited	N .	0
										Atrium Underwriting Holdings	Board,		Enstar Group		
00000		. 00000					Atrium 7 Limited	GBR	I A	Limited	Management		Limited	N .	0
										Atrium Underwriting Holdings	Ownership, Board,		Enstar Group		
00000		. 00000					Atrium 8 Limited	GBR	I A	Limited.	Management.	100.0	Limited	N	
											Ownership,				
00000		. 00000					Atrium 9 Limited	GBR	IA	Atrium Underwriting Holdings Limited	Board, Management	100 0	Enstar Group Limited	N	0
00000								וטט			Ownership,				
											Board,		Enstar Group		
00000		. 00000					Atrium 10 Limited	GBR	I A	Limited	Management		Limited	N .	۵
											Ownership, Board,		Enstar Group		
00000		. 00000					Atrium Nominees Limited	GBR	IA	Atrium Group Services Limited	Management		Limited	Ν.	0
											Ownership,				
00000		00000					609 Capital Limited	GBR	IA	Atrium Underwriting Holdings Limited	Board, Management	100 0	Enstar Group Limited	N	0
00000		. 00000					uus vapitai Limiteu	UDK	I A	.	Ownership,			N .	
											Board,		Enstar Group		
04725	Enstar Grp	. 00000	36-4769080				Enstar Life (US), Inc	DE	NIA	Pavonia Holdings (US), Inc	Management		Limited	N.	0

1	2	3	4	5	6	7	8	9	10	11	12	13	14	15	16
						Name of Securities					Type of Control				
						Exchange if			Relationship		(Ownership, Board.	If Control is		Is an SCA	
		NAIC				Publicly	Names of		to		Management,	Ownership		Filing	
Group		Company	ID	Federal		Traded (U.S. or	Parent, Subsidiaries	Domiciliary		Directly Controlled by	Attorney-in-Fact,	Provide	Ultimate Controlling	Required?	
Code	Group Name	Code	Number	RSSD	CIK	International)	or Affiliates	Location	Entity	(Name of Entity/Person)		Percentage	Entity(ies)/Person(s) (Y/N)	*
											Ownership,		Easter Oran		
00000		00000					Cavello Bay Holdings Limited	BMU	NIA	Kenmare Holdings Ltd	Board, Management	100 0	Enstar Group Limited	N	0
00000		00000					Leaverro bay hordings Limited	DIVIU	NTA	Remare Hordings Ltd.	Ownership,			N .	0
											Board,		Enstar Group		
00000		00000					Cavello Bay Reinsurance Limited.	BMU	ΙΑ	. Cavello Bay Holdings Limited.	Management	100.0	Limited	N	0
										g	Ownership,				
							Hong Kong Reinsurance Company				Board,		Enstar Group		
00000		00000					Limited	HKG	IA	Kenmare Holdings Ltd	Management		Limited	N	0
											Ownership,				
00000		00000					East Point Reinsurance Company		1.4	Karnana Haldinaa Ltd	Board,	100.0	Enstar Group		0
00000		00000					of Hong Kong Limited	HKG	I A	. Kenmare Holdings Ltd	Management Ownership,		Limited	N .	υ
											Board,		Enstar Group		
00000		00000					KaylaRe Holdings Ltd	BMU	NIA	Kenmare Holdings Ltd	Management	48.4	Limited	N	0
00000		00000									Ownership,				
											Board,		Enstar Group		
00000		00000					KaylaRe Ltd.	BMU	IA	KaylaRe Holdings Ltd	Management		Limited	N	0
											Ownership,				
											Board,		Enstar Group		
00000		00000					Arden Reinsurance Company Ltd	BMU	NIA	Northshore Holdings Limited	Management		Limited	N .	0
							StarStone Corporate Capital 2			StarStone Insurance Bermuda	Ownership, Board,		Enstar Group		
00000		00000					Ltd.	GBR	NIA	Limited	Management	100 0	Limited	N	0
00000											Ownership,				0
										StarStone Insurance Bermuda	Board,		Enstar Group		
00000		. 00000					StarStone Underwriting Limited	GBR	NIA	Limited	Management		Limited	N .	0
											Ownership,				
							StarStone Corporate Capital			StarStone Insurance Bermuda	Board,		Enstar Group		
00000		00000					Limited	IRL	NIA	Limited	Management		Limited	N .	0
							StarStone Corporate Capital 4			StarStone Insurance Bermuda	Ownership, Board,		Enstar Group		
00000		00000					Limited	GBR	NIA	Limited	Management	100 0	Limited	N	0
00000		00000									Ownership,	1	E min tou		0
							StarStone Corporate Capital 5			StarStone Insurance Bermuda	Board,		Enstar Group		
00000		. 00000					Limited	GBR	NIA	Limited	Management		Limited	N .	0
									1		Ownership,				
00000		00000					StarStone Corporate Capital 1	000		StarStone Insurance Bermuda	Board,		Enstar Group		-
00000		00000					Limited	<u></u> GBR	NIA	Limited	Management		Limited	N.	0
							Torus Bermuda Intermediaries			StarStone Insurance Bermuda	Ownership, Board,		Enstar Group		
00000		00000					Ltd.	BMU	NIA	Limited	Management	100 0	Limited	N	٥
00000											Ownership,		L mint 00		
									1	StarStone Insurance Bermuda	Board,		Enstar Group		
00000		00000					Torus Bermuda Services Limited	BMU	NIA	Limited	Management		Limited	N	0

1	2	3	4	5	6	7 Name of	8	9	10	11	12 Type of Control	13	14	15	16
Group		NAIC Company		Federal		Securities Exchange if Publicly Traded (U.S. or	Names of Parent, Subsidiaries	Domiciliary		Directly Controlled by (Name of Entity/Person)	(Ownership, Board, Management, Attorney-in-Fact,	If Control is Ownership Provide	Ultimate Controlling		*
Code	Group Name	Code	Number	RSSD	CIK	International)	or Affiliates	Location	Entity	(Name of Entity/Person)	Ownership.	Percentage	Entity(ies)/Person(s)) (Y/N)	
00000		00000					StarStone Insurance SE	GBR		StarStone Insurance Bermuda Limited	Board, Management		Enstar Group Limited	N.	0
00000		00000					StarStone Insurance Bermuda Limited	BMU	UDP	StarStone Specialty Holdings Ltd	Ownership, Board, Management		Enstar Group Limited	N.	0
00000		00000					StarStone Insurance Europe AG	LIE		StarStone Insurance Bermuda Limited	Ownership, Board, Management		Enstar Group Limited	N	0
00000		00000					Torus Business Solutions Private Limited	IND		StarStone Insurance Services Limited	Ownership, Board, Management		Enstar Group Limited	N	0
00000		00000					Torus Business Solutions Private Limited	IND		StarStone Finance Limited	Ownership, Board, Management		Enstar Group Limited	N	
00000		00000					StarStone Finance Limited	GBR	UDP.	StarStone Insurance Bermuda Limited	Ownership, Board, Management		Enstar Group Limited	N	0
00000		00000					StarStone US Holdings Inc	DF	UDP	StarStone Finance Limited	Ownership, Board, Management		Enstar Group Limited	N	0
00000		00000					Torus Specialty Insurance Company Escritorio de Representagao no Brasil Ltda	BRA		StarStone US Holdings Inc	Ownership, Board, Management		Enstar Group Limited	N	0
00000		00000					Torus Specialty Insurance Company Escritorio de Representagao no Brasil Ltda	BRA		StarStone Specialty Insurance	Ownership,		Enstar Group Limited	N	
	nstar Grp		. 51-0335732				StarStone Specialty Insurance	DE		StarStone US Holdings Inc	Ownership, Board, Management		Enstar Group Limited	v	
							StarStone National Insurance	DE		StarStone Specialty Insurance	Ownership, Board,		Enstar Group		
	nstar Grp		.95-1429618				. Company			Company	Management Ownership, Board,		Limited Enstar Group		
00000		00000					StarStone US Services, Inc StarStone US Intermediaries	NJ	NIA	StarStone US Holdings Inc	Management Ownership, Board,		Limited Enstar Group	N .	0
00000		00000					Inc StarStone Insurance Services	NJ	1	StarStone US Services, Inc StarStone Insurance Bermuda	Management Ownership, Board,		Limited	N.	0
00000		00000					Limited	GBR		Limited	Management Ownership,		Limited	N .	0
00000		00000					StarStone Underwriting Australia PTY	AUS	I A	StarStone Insurance Services Limited	Board, Management		Enstar Group Limited	N.	0

1	2	3	4	5	6	7	8	9	10	11	12	13	14	15	16
						Name of Securities					Type of Control (Ownership,				
						Exchange if			Relationship		Board.	If Control is		Is an SCA	
		NAIC				Publicly	Names of		to		Management,	Ownership		Filing	
Group		Company	ID	Federal		Traded (U.S. or	Parent, Subsidiaries	Domiciliary	Reporting	Directly Controlled by	Attorney-in-Fact,	Provide	Ultimate Controlling	Required?	
Code	Group Name	Code	Number	RSSD	CIK	International)	or Affiliates	Location	Entity	(Name of Entity/Person)		Percentage	Entity(ies)/Person(s) (Ý/N)	*
										StarStone Insurance Services	Ownership, Board,		Enstar Group		
00000							Objective Underwriting Limited	HKG	NIA	Limited	Management	28.5	Limited	N	0
00000											Ownership,	20.0	L 1111 COU		
										StarStone Insurance Services	Board,		Enstar Group		
00000		00000					Vander Haeghen & Co SA	BEL	NIA	Limited	Management		Limited	N	C
											Ownership,				
										StarStone Insurance Services	Board,		Enstar Group		
00000		00000					Arena SA	<u>B</u> EL	NIA	Limited	Management		Limited	N	0
											Ownership,		Factor Crown		
00000							Poseidon Insurance Co Pty Ltd	AUS	IA	Kenmare Holdings Ltd	Board, Management	100.0	Enstar Group Limited	N	C
00000		00000		-			Poserdon insurance to Pty Ltd	AUS	I A	Relinare Hordings Ltd	Ownership,			N	······
											Board.		Enstar Group		
00000		00000					Point Bay Insurance Limited	IMN	IA	Kenmare Holdings Ltd	Management	100.0	Limited	N	0
											Ownership,				
											Board,		Enstar Group		
00000		00000					North Bay Holdings Limited	BMU	NIA	Kenmare Holdings Ltd.	Management		Limited	N	
											Ownership,				
								551			Board,		Enstar Group		
00000		00000					Alpha Insurance SA	BEL	I A	Harper Holdings SARL	. Management		Limited	N	0
											Ownership, Board,		Enstar Group		
00000							Alpha Insurance SA	BEL	IA	Cavello Bay Holdings Limited.	Management	1.0	Limited	N	C C
								DLL		loaverro bay norunigs chinted.	Ownership,				
							Monument Insurance Group				Board,		Enstar Group		
00000		00000					Limited	BMU	IA	Kenmare Holdings Ltd	Management		Limited	N	
										<u> </u>	Ownership,				
											Board,		Enstar Group		
00000		00000					Dana Companies LLC	VA	NIA	Enstar Holdings (US) Inc	Management		Limited	N	0
											Ownership,				
00000							Resource Development Gas Partners 1986–1 L.P.	СТ	NIA	EFMG LLC	Board,	20.2	Enstar Group Limited	N	0
00000							Partners 1900-1 L.P.		NTA		Management Ownership,			N	U
											Board,		Enstar Group		
00000		00000					Flight Operations, Inc	DE	NIA	Dana Companies, LLC	Management	100 0	Limited	N	C
											Ownership,		E min cou		
											Board,		Enstar Group		
00000		00000					CP Product, LLC	VA	NIA	Dana Companies, LLC	Management		Limited	N	0
											Ownership,				
											Board,		Enstar Group		
00000		00000		-			Hose and Tubing Products, LLC	VA	NIA	Dana Companies, LLC	. Management		Limited	N	۱۵
											Ownership,		Easter Crew		
00000							Reinz Wisconsin Gasket LLC	DE	NLA	Dana Companios LLC	Board, Management	100.0	Enstar Group	N	
00000		00000					Inemiz Wisconstn Gasket LLC		NTA	Dana Companies, LLC	. wanayement		Limited	N	l

1	2	3	4	5	6	7	8	9	10	11	12	13	14	15	16
						Name of Securities					Type of Control (Ownership,				
						Exchange if			Relationship		(Ownership, Board.	If Control is		Is an SCA	
		NAIC				Publicly	Names of		to		Management,	Ownership		Filing	
Group		Company	ID	Federal		Traded (U.S. or	Parent, Subsidiaries	Domiciliary		Directly Controlled by	Attorney-in-Fact,	Provide	Ultimate Controlling	Required?	
Code	Group Name	Code	Number	RSSD	CIK	International)	or Affiliates	Location	Entity	(Name of Entity/Person)		Percentage	Entity(ies)/Person(s)) (Ý/N)	*
							Termin Treation Menufacturing				Ownership,		Factor Crown	1 1	
00000		. 00000					Torque-Traction Manufacturing Technologies LLC	DE.	NIA	Dana Companies, LLC	Board, Management	100.0	Enstar Group Limited	N	0
00000		. 00000									Ownership,	1			0
											Board,		Enstar Group	1 1	
00000		. 00000					Glacier Vandervell LLC	MI	NIA	Dana Companies, LLC	Management		Limited	N .	0
											Ownership,				
00000		00000					Dava Atlantia 110	DE			Board,	100.0	Enstar Group		0
00000		. 00000					Dana Atlantic LLC		NIA	Glacier Vandervell LLC	. Management Ownership,		Limited		0
											Board,		Enstar Group	1 1	
00000		. 00000					BWDAC, Inc	DE	NIA	Dana Companies, LLC	Management	95.0	Limited	N	0
		11-								,,,,	Ownership,				
											Board,		Enstar Group		
00000		. 00000					BWDAC, Inc	DE	NIA	EFMG LLC	Management		Limited	N.	0
											Ownership, Board,		Enstar Group	1	
00000		. 00000					EFMG LLC	VA	NIA	Dana Companies, LLC	Management	100.0	Limited	N	0
00000											Ownership,		L 1111 COU	· · · · · · · · · · · · · · · · · · ·	
											Board,		Enstar Group	1 1	
00000		. 00000					Friction Material, Inc	МА	NIA	EFMG LLC	. Management		Limited	N .	0
											Ownership,			1	
00000		00000					Friction , Inc.	DE	NIA	Friction Material, Inc	Board, Management	100.0	Enstar Group Limited	N	0
00000		. 00000							NTA		Ownership,	1			0
											Board,		Enstar Group	1 1	
00000		. 00000					Brake Systems, Inc	DE	NIA	Friction, Inc	Management		Limited	N .	0
											Ownership,				
00000		00000						0.4		Establish has	Board,	100.0	Enstar Group		0
00000		. 00000					EPE, Inc	CA	NIA	Friction, Inc	. Management Ownership,		Limited	N	0
											Board,		Enstar Group		
00000		. 00000					Prattville Mfg., Inc	DE	NIA	Friction, Inc	Management		Limited	N	0
											Ownership,				
							_				Board,		Enstar Group		
00000		. 00000					Echlin-Ponce, Inc	DE	NIA	EFMG LLC	. Management		Limited	N .	0
											Ownership, Board,		Enstar Group		
00000		. 00000					ERS LLC	VA	NIA	EFMG LLC	Management	100 0	Limited	N	0
											Ownership,				
											Board,		Enstar Group		
00000		. 00000					United Brake Systems, Inc	DE	NIA	EFMG LLC	. Management		Limited		0
											Ownership,		Factor Crown		
00000		00000					Echlin Argentina S.A	ARG	NIA	Kenmare Holdings Ltd	Board, Management	00 0	Enstar Group Limited	N	0
00000							LEGITTI ALGENTINA S.A.	ANO	NTA	Inclinate noturitys Ltu	. manayement			N .	U

SCHEDULE Y PART 1A – DETAIL OF INSURANCE HOLDING COMPANY SYSTEM

1	2	3	4	5	6	7 Name of Securities	8	9	10	11	12 Type of Control	13	14	15	16
Group		NAIC Company	ID	Federal		Exchange if Publicly Traded (U.S. or	Names of Parent, Subsidiaries		Relationship to Reporting	Directly Controlled by	(Ownership, Board, Management, Attorney-in-Fact,	If Control is Ownership Provide	Ultimate Controlling	Is an SCA Filing Required?	
Code	Group Name	Code	Number	RSSD	CIK	International)	or Affiliates	Location	Entity	(Name of Entity/Person)	Influence, Other)	Percentage	Entity(ies)/Person(s)	(Y/N)	*
00000		00000					Lipe Corporation	DE	NIA	EFMG LLC	Ownership, Board, Management	100 0	Enstar Group Limited	N	0
							Lipe Rollway Mexicana S.A. de				Ownership, Board,		Enstar Group		
00000		00000					. C . V	MEX		Kenmare Holdings Ltd	Management Ownership, Board,		Limited Enstar Group	N	0
00000		. 00000					Midland Brake, Inc	DE	NIA		Management Ownership,	100.0	Limited	N	0
00000		. 00000					Enstar Asia Pacific Pty Ltd	AUS	NIA	Enstar Asia Holdings Limited	Board, Management		Enstar Group Limited	N	0
										· · · · · · · · · · · · · · · · · · ·					

Asterisk

Explanation

SCHEDULE Y

PART 2 - SUMMARY OF INSURER'S TRANSACTIONS WITH ANY AFFILIATES

1	2	3	4	5	6	7 Income/	8	9	10	11	12	13
NAIC Company Code	ID Number	Names of Insurers and Parent. Subsidiaries or Affiliates	Shareholder Dividends	Capital Contributions	Purchases, Sales or Exchanges of Loans, Securities, Real Estate, Mortgage Loans or Other Investments	(Disbursements) Incurred in Connection with Guarantees or Undertakings for the Benefit of any Affiliate(s)	Management Agreements and Service Contracts	Income/ (Disbursements) Incurred Under Reinsurance Agreements	*	Any Other Material Activity Not in the Ordinary Course of the Insurer's Business	Totals	Reinsurance Recoverable/ (Payable) on Losses and/or Reserve Credit Taken/(Liability)
	AA-3191307	CAVELLO BAY RE	0	0	0	0	0	1,865,606		0	1,865,606	
20532	52-0266645	CLARENDON NATIONAL INSURANCE CO		0	0	0	(9,414,563)			0	(108 750 443)	(551,228,222)
00000	20-0683870	ENSTAR US INC	0	0	0	0				0		0
00000	20-0684031	ENSTAR HOLDING (US) INC.		0	0		0	Ũ		. Ő		Õ
00000	AA-3191178	FITZWILLIAM INSÙRAŃCE LIMITED	0	0	0	0	0			0	53.366.585	
00000	33-0904816	PALADIN MANAGED CARE SERVICES	0	0	0	0	6, 426, 599	0		0		(555,900)
93777	38-2341728	PAVONIA LIFE INS CO OF MICHIGAN	0	0	0	0		0		0		0
79340	13-2686783	PAVONIA LIFE INS CO OF MICHIGAN PAVONIA LIFE INS CO OF NEW YORK POINTSURE INSURANCE CARE SERVICES	0	0	0	0		0		0		0
00000	91 - 1373479	POINTSURE INSURANCE CARE SERVICES	0	0	0	0	(26,162)	0		0		0
24295	05-0204450	PROVIDENCE WASHINGTON INSURANCE CO	(18,132,009)	0	0	0		(12,719,410)		0		
15563	43-1436329	SEABRIGHT INSURANCE COMPANY.	0	0	0	0	(1,213,116)			0		
00000	AA-3190972	STARSTONE INSURANCE (BERMUDA) LIMITED	0	0	0	0	0			0		(309,681,289)
00000	AA-1120093	STARSTONE INSURANCE (UK) LIMITED. STARSTONE NATIONAL INSURANCE COMPANY	0	0	0	0	0			0	1,317,109	(11,059,822)
25496	95-1429618	STARSTONE NATIONAL INSURANCE COMPANY	0	0	0	0	(44,215,607)	(23,130,948)		0		193,779,085
	51-0335732	STARSTONE SPECIALTY INSURANCE COMPANY	0	0	0	0				0	(10,099,535)	
12157	57 -0768836	SUSSEX INSURANCE COMPANY	0	0	0	0	(25,281,640)	(2,267,944)	·····*	0		(177,057,450)
											0	
									•			
									•			
					+				•			
					1							
					1				1			
					1				1			
					1				1			
					1				1			
					1				1			
]							
0000000												
9999999	Control Totals		0	0	0	0	0	0	XXX	0	0	0

SUPPLEMENTAL EXHIBITS AND SCHEDULES INTERROGATORIES

The following supplemental reports are required to be filed as part of your statement filing unless specifically waived by the domiciliary state. However, in the event that your domiciliary state waives the filing requirement, your response of **WAIVED** to the specific interrogatory will be accepted in lieu of filing a "NONE" report and a bar code will be printed below. If the supplement is required of your company but is not being filed for whatever reason enter **SEE EXPLANATION** and provide an explanation following the interrogatory questions.

	MARCH FILING	RESPONSES
1.	Will an actuarial opinion be filed by March 1?	YES
2.	Will the Supplemental Compensation Exhibit be filed with the state of domicile by March 1?	YES
3.	Will the confidential Risk-based Capital Report be filed with the NAIC by March 1?	YES
4.	Will the confidential Risk-based Capital Report be filed with the state of domicile, if required, by March 1?	YES
	APRIL FILING	
5.	Will the Insurance Expense Exhibit be filed with the state of domicile and the NAIC by April 1?	YES
6.	Will Management's Discussion and Analysis be filed by April 1?	YES
7.	Will the Supplemental Investment Risks Interrogatories be filed by April 1?	YES
	MAY FILING	
8.	Will this company be included in a combined annual statement that is filed with the NAIC by May 1?	YES
9.	JUNE FILING Will an audited financial report be filed by June 1?	YES
10.	Will Accountants Letter of Qualifications be filed with the state of domicile and electronically with the NAIC by June 1?	YES
	AUGUST FILING	
11.	Will the regulator-only (non-public) Communication of Internal Control Related Matters Noted in Audit be filed with the state of domicile and	WAIVED
	electronically with the NAIC (as a regulator-only non-public document) by August 1?	
	The following supplemental reports are required to be filed as part of your statement filing. However, in the event that your company does not transact the type of business for which the special report must be filed, your response of NO to the specific interrogatory will be accepted in lieu of filing a "NONE" report and a bar code will be printed below. If the supplement is required of your company but is not being filed for whatever reason enter SEE EXPLANATION and provide an explanation following the interrogatory questions.	
	MARCH FILING	
12.		N0
13.	Will the Financial Guaranty Insurance Exhibit be filed by March 1?	NO
14.	Will the Medicare Supplement Insurance Experience Exhibit be filed with the state of domicile and the NAIC by March 1?	N0
15.	Will Supplement A to Schedule T (Medical Professional Liability Supplement) be filed by March 1?	NO
16.	Will the Trusteed Surplus Statement be filed with the state of domicile and the NAIC by March 1?	NO
17.	Will the Premiums Attributed to Protected Cells Exhibit be filed by March 1?	N0
18.	Will the Reinsurance Summary Supplemental Filing for General Interrogatory 9 be filed with the state of domicile and the NAIC by March 1?	NO
19.	Will the Medicare Part D Coverage Supplement be filed with the state of domicile and the NAIC by March 1?	N0
20	Will the confidential Actuarial Opinion Summary be filed with the state of domicile, if required, by March 15 (or the date otherwise specified)?	YES
_0.		
21.	Will the Reinsurance Attestation Supplement be filed with the state of domicile and the NAIC by March 1?	YES

23.	Will the Bail Bond Supplement be filed with the state of domicile and the NAIC by March 1?	N0
24.	Will the Director and Officer Insurance Coverage Supplement be filed with the state of domicile and the NAIC by March 1?	N0
25.	Will an approval from the reporting entity's state of domicile for relief related to the five-year rotation requirement for lead audit partner be filed electronically with the NAIC by March 1?	N0
26.	Will an approval from the reporting entity's state of domicile for relief related to the one-year cooling off period for independent CPA be filed electronically with the NAIC by March 1?	N0
27.	Will an approval from the reporting entity's state of domicile for relief related to the Requirements for Audit Committees be filed electronically with the NAIC by March 1?	N0

.NO...

22. Will the Exceptions to the Reinsurance Attestation Supplement be filed with the state of domicile by March 1?

SUPPLEMENTAL EXHIBITS AND SCHEDULES INTERROGATORIES

28. Will the Supplemental Schedule for Reinsurance Counterparty Reporting Exception – Asbestos and Pollution Contracts be filed with the state of domicile and the NAIC by March 1?

	APRIL FILING	
29.	Will the Credit Insurance Experience Exhibit be filed with the state of domicile and the NAIC by April 1?	N0
30.	Will the Long-term Care Experience Reporting Forms be filed with the state of domicile and the NAIC by April 1?	NO
31.	Will the Accident and Health Policy Experience Exhibit be filed by April 1?	N0
32.	Will the Supplemental Health Care Exhibit (Parts 1, 2 and 3) be filed with the state of domicile and the NAIC by April 1?	NO
33.	Will the regulator only (non-public) Supplemental Health Care Exhibit's Allocation Report be filed with the state of domicile and the NAIC by April 1?	N0
34.	Will the Cybersecurity and Identity Theft Insurance Coverage Supplement be filed with the state of domicile and the NAIC by April 1?	N0
	AUGUST FILING	
35.	Will Management's Report of Internal Control Over Financial Reporting be filed with the state of domicile by August 1?	N0

Explanation:

12.			
13.			
14.			
15.			
16.			
17.			
18.			
19.			
22.			
23.			
24.			
25.			
26.			
27.			
29.			
30.			
31.			
32.			
33.			
34.			
35.			

99.1

$11. \qquad 11.

	SUPPLEMENTAL EXHIBITS AND SCHEDULES INTERROGATORIES
12.	
13.	
14.	
15.	
16.	
17.	
18.	
19.	
22.	
23.	
24.	
25.	
26.	
27.	
29.	
30.	
31.	
32.	
33.	
34.	
35.	
JJ.	_ ¬ _ U U _ U U _ L U U U U U U U

SUPPLEMENTAL EXHIBITS AND SCHEDULES INTERROGATORIES

OVERFLOW PAGE FOR WRITE-INS

P003 Additional Aggregate Lines for Page 3 Line 25. *LIAB - Liabilities

	1	2
	Current Year	Prior Year
2504. ACCOUNTS PAYABLE		
2505. OTHER LIABILITIES		
2506. RETROACTIVE LIABILITIES	1,619,846	0
2507. DIRECT PAYABLE EQUITIES & DEPOSITS		0
2508.		0
2597. Summary of remaining write-ins for Line 25 from page 3	1,626,285	194,636

P004 Additional Aggregate Lines for Page 4 Line 14. *STMTINCOME - Statement of Income

	1	2
	Current Year	Prior Year
1404. BAD DEBT - REINSURANCE		0
1405.		0
1406.		0
1407.		0
1408.		0
1497. Summary of remaining write-ins for Line 14 from page 4	765,000	0

ANNUAL STATEMENT BLANK

Assets	2
Cash Flow	5
Exhibit of Capital Gains (Losses)	12
Exhibit of Net Investment Income	12
Exhibit of Nonadmitted Assets	13
Exhibit of Premiums and Losses (State Page)	19
Five-Year Historical Data	17
General Interrogatories	15
Jurat Page	1
Liabilities, Surplus and Other Funds	3
Notes To Financial Statements	14
Overflow Page For Write-Ins	100
Schedule A – Part 1	E01
Schedule A – Part 2	E02
Schedule A – Part 3	E03
Schedule A – Verification Between Years	SI02
Schedule B – Part 1	E04
Schedule B – Part 2	E05
Schedule B – Part 3	E06
Schedule B – Verification Between Years	SI02
Schedule BA – Part 1	E07
Schedule BA – Part 2	E08
Schedule BA – Part 3	E09
Schedule BA – Verification Between Years	SI03
Schedule D – Part 1	E10
Schedule D – Part 1A – Section 1	SI05
Schedule D – Part 1A – Section 2	SI08
Schedule D – Part 2 – Section 1	E11
Schedule D – Part 2 – Section 2	E12
Schedule D – Part 3	E13
Schedule D – Part 4	E14
Schedule D – Part 5	E15
Schedule D – Part 6 – Section 1	E16
Schedule D – Part 6 – Section 2	E16
Schedule D – Summary By Country	SI04
Schedule D – Verification Between Years	SI03
Schedule DA – Part 1	E17

Schedule DA – Verification Between Years	SI10
Schedule DB – Part A – Section 1	E18
Schedule DB – Part A – Section 2	E19
Schedule DB – Part A – Verification Between Years	SI11
Schedule DB – Part B – Section 1	E20
Schedule DB – Part B – Section 2	E21
Schedule DB – Part B – Verification Between Years	SI11
Schedule DB – Part C – Section 1	SI12
Schedule DB – Part C – Section 2	SI13
Schedule DB – Part D – Section 1	E22
Schedule DB – Part D – Section 2	E23
Schedule DB – Verification	SI14
Schedule DL – Part 1	E24
Schedule DL – Part 2	E25
Schedule E – Part 1 – Cash	E26
Schedule E – Part 2 – Cash Equivalents	E27
Schedule E – Part 3 – Special Deposits	E28
Schedule E – Verification Between Years	SI15
Schedule F – Part 1	20
Schedule F – Part 2	21
Schedule F – Part 3	22
Schedule F – Part 4	23
Schedule F – Part 5	24
Schedule F – Part 6 – Section 1	25
Schedule F – Part 6 – Section 2	26
Schedule F – Part 7	27
Schedule F – Part 8	28
Schedule F – Part 9	29
Schedule H – Accident and Health Exhibit – Part 1	30
Schedule H – Part 2, Part 3, and Part 4	31
Schedule H – Part 5 – Health Claims	32
Schedule P – Part 1 – Summary	33
Schedule P – Part 1A – Homeowners/Farmowners	35
Schedule P – Part 1B – Private Passenger Auto Liability/Medical	36
Schedule P – Part 1C – Commercial Auto/Truck Liability/Medical	37
Schedule P – Part 1D – Workers' Compensation (Excluding Excess Workers' Compensation)	38

Schedule P – Part 1E – Commercial Multiple Peril	39
Schedule P – Part 1F – Section 1 – Medical Professional Liability – Occurrence	40
Schedule P – Part 1F – Section 2 – Medical Professional Liability – Claims-Made	40 41
Schedule P – Part 1G – Special Liability (Ocean, Marine, Aircraft (All Perils), Boiler and	
Machinery)	42
Schedule P – Part 1H – Section 1 – Other Liability–Occurrence	43
Schedule P – Part 1H – Section 2 – Other Liability – Claims-Made	44
Schedule P – Part 1I – Special Property (Fire, Allied Lines, Inland Marine, Earthquake, Burglary & Theft)	45
Schedule P – Part 1J – Auto Physical Damage	46
Schedule P – Part 1K – Fidelity/Surety	47
Schedule P – Part 1L – Other (Including Credit, Accident and Health)	48
Schedule P – Part 1M – International	49
Schedule P – Part 1N – Reinsurance – Nonproportional Assumed Property	50
Schedule P – Part 1O – Reinsurance – Nonproportional Assumed Liability	51
Schedule P – Part 1P – Reinsurance – Nonproportional Assumed Financial Lines	52
Schedule P – Part 1R – Section 1 – Products Liability – Occurrence	53
Schedule P – Part 1R – Section 2 – Products Liability – Claims – Made	54
Schedule P – Part 1S – Financial Guaranty/Mortgage Guaranty	55
Schedule P – Part 1T – Warranty	56
Schedule P – Part 2, Part 3 and Part 4 – Summary	34
Schedule P – Part 2A – Homeowners/Farmowners	57
Schedule P – Part 2B – Private Passenger Auto Liability/Medical	57
Schedule P – Part 2C – Commercial Auto/Truck Liability/Medical	57
Schedule P – Part 2D – Workers' Compensation (Excluding Excess Workers' Compensation)	57
Schedule P – Part 2E – Commercial Multiple Peril	57
Schedule P – Part 2F – Section 1 – Medical Professional Liability – Occurrence	58
Schedule P – Part 2F – Section 2 – Medical Professional Liability – Claims – Made	58
Schedule P – Part 2G – Special Liability (Ocean Marine, Aircraft (All Perils), Boiler and Machinery)	58
Schedule P – Part 2H – Section 1 – Other Liability – Occurrence	58
Schedule P – Part 2H – Section 2 – Other Liability – Claims – Made	58
Schedule P – Part 2I – Special Property (Fire, Allied Lines, Inland Marine, Earthquake, Burglary, and Theft)	59
Schedule P – Part 2J – Auto Physical Damage	59
Schedule P – Part 2K – Fidelity, Surety	59
Schedule P – Part 2L – Other (Including Credit, Accident and Health)	59
Schedule P – Part 2M – International	59
Schedule P – Part 2N – Reinsurance – Nonproportional Assumed Property	60
Schedule P – Part 2O – Reinsurance – Nonproportional Assumed Liability	60
Schedule P – Part 2P – Reinsurance – Nonproportional Assumed Financial Lines	60
Schedule P – Part 2R – Section 1 – Products Liability – Occurrence	61
Schedule P – Part 2R – Section 2 – Products Liability – Claims-Made	61
Schedule P – Part 2S – Financial Guaranty/Mortgage Guaranty	61
Schedule P – Part 2T – Warranty	61
Schedule P – Part 3A – Homeowners/Farmowners	62

Schedule P – Part 3B – Private Passenger Auto Liability/Medical	62
Schedule P – Part 3C – Commercial Auto/Truck Liability/Medical	62
Schedule P – Part 3D – Workers' Compensation (Excluding Excess Workers' Compensation)	62
Schedule P – Part 3E – Commercial Multiple Peril	62
Schedule P – Part 3F – Section 1 – Medical Professional Liability – Occurrence	63
Schedule P – Part 3F – Section 2 – Medical Professional Liability – Claims-Made	63
Schedule P – Part 3G – Special Liability (Ocean Marine, Aircraft (All Perils), Boiler and Machinery)	63
Schedule P – Part 3H – Section 1 – Other Liability – Occurrence	63
Schedule P – Part 3H – Section 2 – Other Liability – Claims-Made	63
Schedule P – Part 3I – Special Property (Fire, Allied Lines, Inland Marine, Earthquake, Burglary, and Theft)	64
Schedule P – Part 3J – Auto Physical Damage	64
Schedule P – Part 3K – Fidelity/Surety	64
Schedule P – Part 3L – Other (Including Credit, Accident and Health)	64
Schedule P – Part 3M – International	64
Schedule P – Part 3N – Reinsurance – Nonproportional Assumed Property	65
Schedule P – Part 3O – Reinsurance – Nonproportional Assumed Liability	65
Schedule P – Part 3P – Reinsurance – Nonproportional Assumed Financial Lines	65
Schedule P – Part 3R – Section 1 – Products Liability – Occurrence	66
Schedule P – Part 3R – Section 2 – Products Liability – Claims-Made	66
Schedule P – Part 3S – Financial Guaranty/Mortgage Guaranty	66
Schedule P – Part 3T – Warranty	66
Schedule P – Part 4A – Homeowners/Farmowners	67
Schedule P – Part 4B – Private Passenger Auto Liability/Medical	67
Schedule P – Part 4C – Commercial Auto/Truck Liability/Medical	67
Schedule P – Part 4D – Workers' Compensation (Excluding Excess Workers' Compensation)	67
Schedule P – Part 4E – Commercial Multiple Peril	67
Schedule P – Part 4F – Section 1 – Medical Professional Liability – Occurrence	68
Schedule P – Part 4F – Section 2 – Medical Professional Liability – Claims-Made	68
Schedule P – Part 4G – Special Liability (Ocean Marine, Aircraft (All Perils), Boiler and Machinery)	68
Schedule P – Part 4H – Section 1 – Other Liability – Occurrence	68
Schedule P – Part 4H – Section 2 – Other Liability – Claims-Made	68
Schedule P – Part 4I – Special Property (Fire, Allied Lines, Inland Marine, Earthquake, Burglary and Theft)	69
Schedule P – Part 4J – Auto Physical Damage	69
Schedule P – Part 4K – Fidelity/Surety	69
Schedule P – Part 4L – Other (Including Credit, Accident and Health)	69
Schedule P – Part 4M – International	69
Schedule P – Part 4N – Reinsurance – Nonproportional Assumed Property	70
Schedule P – Part 4O – Reinsurance – Nonproportional Assumed Liability	70
Schedule P – Part 4P – Reinsurance – Nonproportional Assumed Financial Lines	70
Schedule P – Part 4R – Section 1 – Products Liability – Occurrence	71
Schedule P – Part 4R – Section 2 – Products Liability – Claims-Made	71

Schedule P – Part 4S – Financial Guaranty/Mortgage Guaranty	71
Schedule P – Part 4T – Warranty	71
Schedule P – Part 5A – Homeowners/Farmowners	72
Schedule P – Part 5B – Private Passenger Auto Liability/Medical	73
Schedule P – Part 5C – Commercial Auto/Truck Liability/Medical	74
Schedule P – Part 5D – Workers' Compensation (Excluding Excess Workers' Compensation)	75
Schedule P – Part 5E – Commercial Multiple Peril	76
Schedule P – Part 5F – Medical Professional Liability – Claims-Made	78
Schedule P – Part 5F – Medical Professional Liability – Occurrence	77
Schedule P – Part 5H – Other Liability – Claims-Made	80
Schedule P – Part 5H – Other Liability – Occurrence	79
Schedule P – Part 5R – Products Liability – Claims-Made	82
Schedule P – Part 5R – Products Liability – Occurrence	81
Schedule P – Part 5T – Warranty	83
Schedule P – Part 6C – Commercial Auto/Truck Liability/Medical	84
Schedule P – Part 6D – Workers' Compensation (Excluding Excess Workers' Compensation)	84
Schedule P – Part 6E – Commercial Multiple Peril	85
Schedule P – Part 6H – Other Liability – Claims-Made	86
Schedule P – Part 6H – Other Liability – Occurrence	85
Schedule P – Part 6M – International	86
Schedule P – Part 6N – Reinsurance – Nonproportional Assumed Property	87
Schedule P – Part 6O – Reinsurance – Nonproportional Assumed Liability	87
Schedule P – Part 6R – Products Liability – Claims-Made	88
Schedule P – Part 6R – Products Liability – Occurrence	88
Schedule P – Part 7A – Primary Loss Sensitive Contracts	89
Schedule P – Part 7B – Reinsurance Loss Sensitive Contracts	91
Schedule P Interrogatories	93
Schedule T – Exhibit of Premiums Written	94
Schedule T – Part 2 – Interstate Compact	95
Schedule Y – Information Concerning Activities of Insurer Members of a Holding Company Group	96
Schedule Y – Part 1A – Detail of Insurance Holding Company System	97
Schedule Y – Part 2 – Summary of Insurer's Transactions With Any Affiliates	98
Statement of Income	4
Summary Investment Schedule	SI01
Supplemental Exhibits and Schedules Interrogatories	99
Underwriting and Investment Exhibit Part 1	6
Underwriting and Investment Exhibit Part 1A	7
Underwriting and Investment Exhibit Part 1B	8
Underwriting and Investment Exhibit Part 2	9
Underwriting and Investment Exhibit Part 2A	10
Underwriting and Investment Exhibit Part 3	11

INDEX8