

QUARTERLY STATEMENT

AS OF MARCH 31, 2017 OF THE CONDITION AND AFFAIRS OF THE

NAIC Group Code	04725 , (Current Period)	04725 (Prior Period)	NAIC Company	Code	24295	_ Employer's ID N	umber	05-0204450	
Organized under the La	aws of	Rhode Is	land	, State	of Domicile or F	Port of Entry	Rh	ode Island	
Country of Domicile				Unite	d States				
Incorporated/Organized	1	01/05/1799		_ Comm	enced Business	i	02/01/17	799	
Statutory Home Office		475 Kilvert Str			_, Warwick, RI, US 02886 (City or Town, State, Country and Zip Code)				
Main Administrative Off	ice 475	(Street and 5 Kilvert Street, S (Street and Numbe	uite 330	(City	Warwick, RI, U	JS 02886		Zip Code) 401-453-7000 Code) (Telephone Numbe	
Mail Address		vert Street, Suite	330	,		Warwick, RI, US ity or Town, State, Countri	6 02886		
Primary Location of Boo	oks and Records _	475 Kilvert	Kilvert Street, Suite 330 Warwick, RI, US 02886 401-49					401-453-7101 Code) (Telephone Number	
Statutory Statement Co		Tere	esa Marie Reali	www.ei	stargroup.com	401-45	3-7101		
te	(Name) teresa.reali@enstargroup.com (E-Mail Address)					(Area Code) (Telephor 401-453-7354 (Fax Number)	e Number) (I	Extension)	
	(E-IVIAII Address)	OFFIC	EDG		(Pax Number)			
Name		Title		LNJ	Name			Title	
PAUL MICHAEL BROCKMA		President / CEC) / Chairman	тно)MAS JOHN BA		Corpo	ate Secretary	
TERESA MARIE		Treasurer and V			JENNIFER MIL			inancial Officer	
RICHARD SEEL		Senior Vice I	OTHER OF		RS NTHONY SCIAF		Sonior Via	e President - Tax	
ROBERT FRANCIS		Senior Vice I			DJA STAVENHA			ant Secretary	
RICHARD SEEL		DIF TERESA MAR		R TRU	STEES	J RO	DBERT FF	RANCIS REDPATH	
BROCKMA									
State of	Rhode Island								
County of									
The officers of this reporting	na entity beina duly si	worn each denose	and say that they are	the descri	hed officers of sai	d reporting entity and	that on th	e reporting period sta	
above, all of the herein de									

and have been completed in accordance with the NAIC Annual statement instructions and Accounting Practices and Procedures manual except to the extent that: (1) state law may differ; or, (2) that state rules or regulations require differences in reporting not related to accounting practices and procedures, according to the best of their information, knowledge and belief, respectively. Furthermore, the scope of this attestation by the described officers also includes the related corresponding electronic filing with the NAIC, when required, that is an exact copy (except for formatting differences due to electronic filing) of the enclosed statement. The electronic filing may be requested by various regulators in lieu of or in addition to the enclosed statement.

PAUL MICHAEL JAMES BROCKMAN President / CEO / Chairman	THOMAS JOHN BALKAN Corporate Secretary	TERESA MAR Treasurer and Vi	
		a. Is this an original filing?	Yes [X] No []
Subscribed and sworn to before me this		b. If no:1. State the amendment number	

2. Date filed

3. Number of pages attached

Deborah Marquis, Notary February 17, 2019

		SSEIS			
			Current Statement Date	9	4
		1	2	3	D
				Net Admitted Assets	December 31 Prior Year Net
		Assets	Nonadmitted Assets	(Cols. 1 - 2)	Admitted Assets
1.	Bonds				
2.	Stocks:				
	2.1 Preferred stocks			0	0
	2.2 Common stocks				
3.	Mortgage loans on real estate:				
	3.1 First liens			0	0
	3.2 Other than first liens			0	0
4.	Real estate:				
	4.1 Properties occupied by the company (less				
	\$			0	0
	4.2 Properties held for the production of income				
	(less \$ encumbrances)			0	0
	4.3 Properties held for sale (less				
				0	0
	\$ encumbrances)				0
5.	Cash (\$				
	cash equivalents (\$0)	4 000 405		4 000 405	4 0 4 4 0 0 0
	and short-term investments (\$4,813,744)				
	Contract loans (including \$ premium notes)				0
	Derivatives				0
	Other invested assets	, ,		, , ,	
	Receivables for securities				
	Securities lending reinvested collateral assets				0
11.	Aggregate write-ins for invested assets	0	0	0	0
12.	Subtotals, cash and invested assets (Lines 1 to 11)		0		
13.	Title plants less \$				
	only)			0	0
14.	Investment income due and accrued				
i	Premiums and considerations:			,	
	15.1 Uncollected premiums and agents' balances in the course of				
	collection	42 851			42 805
	15.2 Deferred premiums, agents' balances and installments booked but				
	deferred and not yet due (including \$earned				
				0	0
	but unbilled premiums)			0	0
	15.3 Accrued retrospective premiums (\$			0	0
10	contracts subject to redetermination (\$)			0	0
16.	Reinsurance:	0.050.447		0.050.447	0.005.400
	16.1 Amounts recoverable from reinsurers			2,956,147	
	16.2 Funds held by or deposited with reinsured companies				
	16.3 Other amounts receivable under reinsurance contracts				0
	Amounts receivable relating to uninsured plans				0
	Current federal and foreign income tax recoverable and interest thereon				0
18.2	2 Net deferred tax asset			1,921,267	1,921,267
19.	Guaranty funds receivable or on deposit			0	0
20.	Electronic data processing equipment and software			0	0
21.	Furniture and equipment, including health care delivery assets				
	(\$)			0	0
22.	Net adjustment in assets and liabilities due to foreign exchange rates				0
	Receivables from parent, subsidiaries and affiliates				
	Health care (\$				0
	Aggregate write-ins for other-than-invested assets				
	Total assets excluding Separate Accounts, Segregated Accounts and				
_0.	Protected Cell Accounts (Lines 12 to 25)	188,996,357	10,813,739	178,182,618	188,433,818
27	From Separate Accounts, Segregated Accounts and Protected		10,010,700		.55, 155, 010
<u></u>				^	n
20	Cell Accounts	188,996,357	10 010 700	170 100 610	100 100 010
<u></u> 28.	Total (Lines 26 and 27)	100,990,307	10,813,739	178,182,618	188,433,818
	DETAILS OF WRITE-INS				
1			1		
1103.					
1	Summary of remaining write-ins for Line 11 from overflow page	0	0	0	
1199.	Totals (Lines 1101 through 1103 plus 1198) (Line 11 above)	0	0	0	0
2501.	EQUITIES AND DEPOSITS IN POOLS AND ASSOCIATIONS				
1	RECOVERABLE ON RETROACTIVE REINSURANCE-CEDED			6,401,760	
2503.				0	
	Summary of remaining write-ins for Line 25 from overflow page		0	0	
2090.	, <u></u>	6,470,378	0	6.470.378	7,814,094

ASSETS

LIABILITIES, SURPLUS AND OTHER FUNDS

		1 Current Statement Date	2 December 31, Prior Year
1.	Losses (current accident year \$		
2.	Reinsurance payable on paid losses and loss adjustment expenses		4,478,110
3.	Loss adjustment expenses		
4.	Commissions payable, contingent commissions and other similar charges		0
5.	Other expenses (excluding taxes, licenses and fees)		
6.	Taxes, licenses and fees (excluding federal and foreign income taxes)		
7.1	Current federal and foreign income taxes (including \$		Ω
7.2	Net deferred tax liability		
8.	Borrowed money \$ and interest thereon \$		
9.	Unearned premiums (after deducting unearned premiums for ceded reinsurance of \$ and		
	including warranty reserves of \$		
	including \$		
10.	Advance premium		(
	Dividends declared and unpaid:		
	11.1 Stockholders		(
	11.2 Policyholders		
12	Ceded reinsurance premiums payable (net of ceding commissions)		
	Funds held by company under reinsurance treaties		
	Amounts withheld or retained by company for account of others		
	Remittances and items not allocated		
	Provision for reinsurance (including \$ certified)		
	Net adjustments in assets and liabilities due to foreign exchange rates		
	Drafts outstanding		
	Payable to parent, subsidiaries and affiliates		
20.	Derivatives	0	
21.	Payable for securities		
22.	Payable for securities lending		
23.	Liability for amounts held under uninsured plans		!
24.	Capital notes \$and interest thereon \$		
25.	Aggregate write-ins for liabilities	2,569,367	
26.	Total liabilities excluding protected cell liabilities (Lines 1 through 25)		
27.	Protected cell liabilities		!
28.	Total liabilities (Lines 26 and 27)		
29.	Aggregate write-ins for special surplus funds	0	
30.	Common capital stock		
31.	Preferred capital stock		
32.	Aggregate write-ins for other than special surplus funds	0	
33.	Surplus notes		(
34.	Gross paid in and contributed surplus		
	Unassigned funds (surplus)		
	Less treasury stock, at cost:	(, , , , , , , ,	(,,
	36.1		(
	36.2		(
	Surplus as regards policyholders (Lines 29 to 35, less 36)		56,729,82
38.	Totals (Page 2, Line 28, Col. 3)	178,182,618	188,433,818
0504	DETAILS OF WRITE-INS RETROACTIVE REINSURANCE RESERVES ASSUMED	116 140 560	110 709 00
	RETROACTIVE REINSURANCE RESERVES CEDED	· · · · · · · · · · · · · · · · · · ·	
	BAD DEBT PROVISION REINSURANCE		
	Summary of remaining write-ins for Line 25 from overflow page		
	Totals (Lines 2501 through 2503 plus 2598) (Line 25 above)	2,569,367	4,455,49
2902.			
2998.	Summary of remaining write-ins for Line 29 from overflow page	0	
2999.	Totals (Lines 2901 through 2903 plus 2998) (Line 29 above)	0	
8201.			
3202.			
8203.			
3298.	Summary of remaining write-ins for Line 32 from overflow page	0	
200	Totals (Lines 3201 through 3203 plus 3298) (Line 32 above)	0	(

STATEMENT OF INCOME

		1 Current Year	2 Prior Year	3 Prior Year Ended
	UNDERWRITING INCOME	to Date	to Date	December 31
1.	Premiums earned:			
	1.1 Direct (written \$0)			0
	1.3 Ceded (written \$			
	1.4 Net (written \$		0	
	DEDUCTIONS:			(, , , ,
2.	Losses incurred (current accident year \$):			
	2.1 Direct			
	2.2 Assumed			
	2.3 Ceded		· · · · ·	, ,
3.	Loss adjustment expenses incurred			
4.	Other underwriting expenses incurred			
5.	Aggregate write-ins for underwriting deductions		0	0
6.	Total underwriting deductions (Lines 2 through 5)			
7.	Net income of protected cells	. (707.070)	0	0
8.	Net underwriting gain (loss) (Line 1 minus Line 6 + Line 7)		(1,875,539)	(10,429,835
	INVESTMENT INCOME			
9.	Net investment income earned			
10.	Net realized capital gains (losses) less capital gains tax of \$		(93,590)	
11.	Net investment gain (loss) (Lines 9 + 10)			
	OTHER INCOME			
12.	Net gain or (loss) from agents' or premium balances charged off			
	(amount recovered \$)		0	0
	Finance and service charges not included in premiums			0
	Aggregate write-ins for miscellaneous income		7,698	2,324,472
	Total other income (Lines 12 through 14)	. (245,684)	7,698	2,324,472
16.	Net income before dividends to policyholders, after capital gains tax and before all other federal and foreign income taxes (Lines 8 + 11 + 15)	(215, 813)	(1 125 728)	(1 832 723
17	Dividends to policyholders			
	Net income after dividends to policyholders, after capital gains tax and before all other federal			
	and foreign income taxes (Line 16 minus Line 17)		(1, 125, 728)	
19.	Federal and foreign income taxes incurred		0	(100,651
20.	Net income (Line 18 minus Line 19)(to Line 22)	. (215,813)	(1,125,728)	(4,732,072
01	CAPITAL AND SURPLUS ACCOUNT Surplus as regards policyholders, December 31 prior year	56 700 001	75 164 900	75 164 001
21.	Net income (from Line 20)	(215, 813)		(4 732 072) (4 732 072)
	Net transfers (to) from Protected Cell accounts.			
	Change in net unrealized capital gains or (losses) less capital gains tax of			
	\$			
25.	Change in net unrealized foreign exchange capital gain (loss)		0	0
	Change in net deferred income tax			
	Change in nonadmitted assets Change in provision for reinsurance			
	Change in provision for reinsurance			
	Surplus (contributed to) withdrawn from protected cells			0
	Cumulative effect of changes in accounting principles			0
32.	Capital changes:			
	32.1 Paid in			0
	32.2 Transferred from surplus (Stock Dividend)			0
22	32.3 Transferred to surplus			0
55.	Surplus adjustments: 33.1 Paid in		0	0
	33.2 Transferred to capital (Stock Dividend)			0
	33.3 Transferred from capital			0
34.	Net remittances from or (to) Home Office		0	0
	Dividends to stockholders			
	Change in treasury stock			0 2 070 475
	Aggregate write-ins for gains and losses in surplus		(1 012 605)	3,078,475
	Change in surplus as regards policyholders (Lines 22 through 37) Surplus as regards policyholders, as of statement date (Lines 21 plus 38)	185,492 56,915,323	(1,012,695) 74,152,195	1 · · ·
59.	DETAILS OF WRITE-INS	50,315,525	14,102,100	JU, I ZU, OJ I
0501.				0
	Summary of remaining write-ins for Line 5 from overflow page		0	0
U599.	TOTALS (Lines 0501 through 0503 plus 0598) (Line 5 above)	0	0	0
	RETROACTIVE REINSURANCE RESERVE - CEDED RETROACTIVE REINSURANCE RESERVE-ASSUMED		0 	
	Summary of remaining write-ins for Line 14 from overflow page			
	TOTALS (Lines 1401 through 1403 plus 1498) (Line 14 above)	(245,684)	7 ,698	2,324,472
	CHANGE IN ADDITIONAL PENSION LIABILITY,			
3702.				0
3703.			0	0
	Summary of remaining write-ins for Line 37 from overflow page		0	0
	TOTALS (Lines 3701 through 3703 plus 3798) (Line 37 above)	0	0	3,078,475

CASH FLOW

			0	0
		1 Current Year	2 Prior Year	3 Prior Year Ended
		To Date	To Date	December 31
	Cash from Operations			
1.	Premiums collected net of reinsurance.	(46)	610	(18,415,499)
	Net investment income		.920,539	
	Miscellaneous income	(292,062)	7,363	2,346,380
	Total (Lines 1 to 3)	553,743	928,512	(12,368,021)
	Benefit and loss related payments	(238,774)		1,687,229
	Net transfers to Separate Accounts, Segregated Accounts and Protected Cell Accounts.		0	0
7.	Commissions, expenses paid and aggregate write-ins for deductions		1,018,575	
8.	Dividends paid to policyholders	0	0	0
	Federal and foreign income taxes paid (recovered) net of \$ tax on capital			
	gains (losses)	. 0	0	2,598,027
10.	Total (Lines 5 through 9)	217,040	1,231,986	15,172,790
11.	Net cash from operations (Line 4 minus Line 10)	336,703	(303,474)	(27,540,811)
	Cash from Investments			
12.	Proceeds from investments sold, matured or repaid:			
	12.1 Bonds			
	12.2 Stocks		0	0
	12.3 Mortgage loans		0	0
	12.4 Real estate	0	0	0
	12.5 Other invested assets		0	
	12.6 Net gains or (losses) on cash, cash equivalents and short-term investments		0	1,859
	12.7 Miscellaneous proceeds	9,705	16,511,991	4,463
	12.8 Total investment proceeds (Lines 12.1 to 12.7)		29 , 119 , 460	
13.	Cost of investments acquired (long-term only):	44,000,045	10 171 000	00 000 110
	13.1 Bonds			
	13.2 Stocks		0	
	13.3 Mortgage loans		0	0
	13.4 Real estate	(08.061)	0 0	0
	13.5 Other invested assets		0	
			12,171,634	51,197,298
11	13.7 Total investments acquired (Lines 13.1 to 13.6)	· · · · · · · · · · · · · · · · · · ·	12,171,034	01,107,200
	Net increase (or decrease) in contract loans and premium notes	9.554.391	16,947,826	1,305,508
15.	Net cash from investments (Line 12.8 minus Line 13.7 and Line 14)	9,004,091	10,947,020	1,303,300
16	Cash from Financing and Miscellaneous Sources			
10.	Cash provided (applied): 16.1 Surplus notes, capital notes	0	0	0
	16.2 Capital and paid in surplus, less treasury stock.	0	0	0
	16.3 Borrowed funds		0	0
	16.4 Net deposits on deposit-type contracts and other insurance liabilities		0	0
	16.5 Dividends to stockholders			
	16.6 Other cash provided (applied)	(9,135,468)	53,773	22,059,373
17.	Net cash from financing and miscellaneous sources (Line 16.1 through Line 16.4 minus Line 16.5			_,,.,
	plus Line 16.6)	(9,135,468)	53,773	3,927,364
	RECONCILIATION OF CASH, CASH EQUIVALENTS AND SHORT-TERM INVESTMENTS			
18.	Net change in cash, cash equivalents and short-term investments (Line 11, plus Lines 15 and 17)			
19.	Cash, cash equivalents and short-term investments:			
	19.1 Beginning of year			
	19.2 End of period (Line 18 plus Line 19.1)	4,800,435	43,050,872	4,044,809

NOTES TO FINANCIAL STATEMENTS These items are based on illustrations taken from the NAIC Annual Statement Instructions

1. Summary of Significant Accounting Policies and Going Concern

A. Accounting Practices

The financial statements of Providence Washington Insurance Company are presented on the basis of accounting practices prescribed or permitted by the Rhode Island Insurance Department.

The Rhode Island Insurance Department recognizes only statutory accounting practices prescribed or permitted by the state of Rhode Island for determining and reporting the financial condition and results of operations of an insurance company, for determining its solvency under Rhode Island Insurance Law. The National Association of Insurance Commissioners' (NAIC) Accounting Practices and Procedures Manual version effective January 1, 2001, (NAIC SAP) has been adopted as a component of prescribed or permitted practices by the state of Rhode Island. The Rhode Island Insurance Department has the right to permit specific practices that deviate from prescribed practices.

Reconciliations of the Company's net income and capital and surplus between NAIC SAP and practices prescribed and permitted by the state of Rhode Island for the three months ending March 31, 2017 and December 31, 2016 are shown below:

	SSAP #	F/S <u>Page</u>	F/S Line #	<u>2017</u>	2016
<u>NET INCOME</u> (1) Company state basis (Page 4, Line 20, Columns 1 & 2)	XXX	XXX	XXX	\$ (215,813)	\$(4,732,077)
(2) State Prescribed Practices that are an increase/(decrease) NAIO SAP:	C 			\$	\$
(3) State Permitted Practices that are an increase/(decrease) NAIC SAP:				\$	\$
(4) NAIC SAP (1-2-3=4)	XXX	XXX	xxx	\$(215,813)	\$(4,732,077)
SURPLUS (5) Company state basis (Page 3, Line 37, Columns 1 & 2)	XXX	XXX	XXX	\$56,915,323	\$56,729,827
(6) State Prescribed Practices that are an increase/(decrease) NAI SAP:				\$	\$
(7) State Permitted Practices that are an increase/(decrease) NAIC SAP:				¢	¢
(8) NAIC SAP (5-6-7=8)	XXX	XXX	XXX	\$\$\$56,915,323_	\$\$56,729,827

C. Accounting Policy

Loan-backed bonds and structured securities are stated at either amortized cost or the lower of amortized cost or fair market value. The constant yield scientific method including anticipated prepayment assumptions is used to value all securities. Changes in current prepayment assumptions are accounted for using the prospective method.

2. Accounting Changes and Corrections of Errors

Not Applicable

3. Business Combinations and Goodwill

Not Applicable

4. Discontinued Operations

Not Applicable

5. Investments A. Mor

- Mortgage Loans, including Mezzanine Real Estate Loans
- Not Applicable
- B. Debt Restructuring Not Applicable
- C. Reverse Mortgages
 - Not Applicable
- D. Loan-Backed Securities
 - (2)
 - (3)
 - (4)
- a. The aggregate amount of unrealized losses:
- b. The aggregate related fair value of securities with unrealized losses:
- E. Repurchase Agreements and/or Securities Lending Transactions

Not Applicable

- (3) Collateral Received
 - b. The fair value of that collateral and of the portion of that collateral that it has sold or repledged \$
- H. Restricted Assets
 - (1) Restricted Assets (Including Pledged)
 - No Material Change

Less than 12 Months
 12 Months or Longer

1. 2.

Less than 12 Months 12 Months or Longer \$.....206,351 \$.....16,328

\$.....15,821,786 \$.....1.940,916

- Detail of Assets Pledged as Collateral Not Captured in Other Categories (Contracts that Share Similar Characteristics, Such as Reinsurance and Derivatives, Are Reported in the Aggregate) (2) Not Applicable
- (3) Detail of Other Restricted Assets (Contracts that Share Similar Characteristics, Such as Reinsurance and Derivatives, Are Reported in the Aggregate) Not Applicable
- (4) Collateral Received and Reflected as Assets Within the Reporting Entity's Financial Statements

Not Applicable

Working Capital Finance Investments Not Applicable

- Offsetting and Netting of Assets and Liabilities J.
- Not Applicable к Structured Notes

I.

- Not Applicable
- 5* Securities L.
 - Not Applicable

М. Short Sales

- Not Applicable
- N. Prepayment Penalty and Acceleration Fees Not Applicable
- 6. Joint Ventures, Partnerships and Limited Liability Companies

Not Applicable

- 7. Investment Income Not Applicable
- 8. Derivative Instruments
- Not Applicable
- 9. Income Taxes No Material Change
- 10. Information Concerning Parent, Subsidiaries, Affiliates and Other Related Parties
 - No Material Change
- 11. Debt

Not Applicable

- B. FHLB (Federal Home Loan Bank) Agreements
 - Not Applicable
- 12. Retirement Plans, Deferred Compensation, Postemployment Benefits and Compensated Absences and Other Postretirement Benefit Plans.

No Material Change

- 13. Capital and Surplus, Dividend Restrictions and Quasi-Reorganizations
- No Material Change
- 14. Liabilities, Contingencies and Assessments
- No Material Change

15. Leases

No Material Change

16. Information About Financial Instruments With Off-Balance-Sheet Risk And Financial Instruments With Concentrations of Credit Risk

Not Applicable

17. Sale, Transfer and Servicing of Financial Assets and Extinguishments of Liabilities Not Applicable

- 18. Gain or Loss to the Reporting Entity from Uninsured Plans and the Uninsured Portion of Partially Insured Plans Not Applicable
- 19. Direct Premium Written/Produced by Managing General Agents/Third Party Administrators

(1) Fair Value Measurements at Reporting Date

Not Applicable

20. Fair Value Measurements

Α.

 Description for each class of asset or liability	(Level 1)	(Level 2)	(Level 3)	Total
Assets at fair value Bonds Common Stock Short-term Investments Other Invested Assets Total assets at fair value	\$	\$	\$ \$ \$	\$

(2) Fair Value Measurements in (Level 3) of the Fair Value Hierarchy

Description	Beginning Balance as of Prior Quarter End	Transfers into Level 3	Transfers out of Level 3	Total gains and (losses) included in Net Income	Total gains and (losses) included in Surplus	Purchases	Issuances	Sales	Settlements	Ending Balance for Current Quarter End
a. Assets:										
Other Invested										
Assets	16,469,753	1,035,786		(91,446)	389,780			588,667		17,215,206
Total Assets	16,469,753	1,035,786		(91,446)	389,780			588,667		17,215,206

C.

Type of Financial Instrument	Aggregate Fair Value	Admitted Assets	(Level 1)	(Level 2)	(Level 3)	Not Practicable (Carrying Value)
Bonds	\$ 143,597,257	\$ 143,480,010	\$ 	\$ 143,597,257	\$ 	\$
Common Stock	\$ 	\$ 16,522	\$ 16,522	\$ 	\$ 	\$
Short-term Investments	\$ 4,813,735	\$ 4,813,744	\$ 4,613,805	\$ 199,931	\$ 	\$
Other Invested Assets	\$ 17,078,639	\$ 17,215,205	\$ 	\$ 	\$ 17,078,639	\$

D. Not Practicable to Estimate Fair Value

21. Other Items

No Material Change

22. Events Subsequent

No Change

23. Reinsurance No Material Change

24. Retrospectively Rated Contracts & Contracts Subject to Redetermination No Material Change

F. Risk-Sharing Provisions of the Affordable Care Act (ACA) Not Applicable

25. Changes in Incurred Losses and Loss Adjustment Expenses

No Material Change

- 26. Intercompany Pooling Arrangements
 Not Applicable
- 27. Structured Settlements No Material Change
- 28. Health Care Receivables
- Not Applicable
- 29. Participating Policies Not Applicable
- 30. Premium Deficiency Reserves No Material Change

31. High Deductibles

No Material Change

32. Discounting of Liabilities for Unpaid Losses or Unpaid Loss Adjustment Expenses No Material Change

33. Asbestos/Environmental Reserves

No Material Change

34. Subscriber Savings Accounts

Not Applicable

- 35. Multiple Peril Crop Insurance
 Not Applicable
- 36. Financial Guaranty Insurance

Not Applicable

GENERAL INTERROGATORIES

PART 1 - COMMON INTERROGATORIES GENERAL

1.1	Did the reporting entity ex Domicile, as required by the second	perience any material tra	ansactions requiring the filing of Disclosur	e of Mater	ial Transactio	ns with the S	tate of	Yes	s []	No [X]
1.2			y state?					Yes	3[]	No []
2.1 2.2	reporting entity?		s statement in the charter, by-laws, article							No [X]
2.2	in yes, date of change									
3.1			lolding Company System consisting of two					Yes	3 [X]	No []
	If yes, complete Schedule	e Y, Parts 1 and 1A.								
3.2	Have there been any sub	stantial changes in the o	rganizational chart since the prior quarter	end?				Yes	;[]	No [X]
3.3	If the response to 3.2 is y	es, provide a brief descri	ption of those changes.							
4.1	Has the reporting entity b	een a party to a merger o	or consolidation during the period covered	by this st	atement?			Yes	s []	No [X]
4.2	If yes, provide the name of ceased to exist as a result		Code, and state of domicile (use two lette idation.	er state ab	breviation) for	any entity th	at has			
			1 Name of Entity	NAIC Co	2 ompany Code	3 State of I				
5.		t, have there been any si	agreement, including third-party administr gnificant changes regarding the terms of t					Yes [] No	5 [X]	NA []
6.1	State as of what date the	latest financial examinat	ion of the reporting entity was made or is	being mad	le					31/2013
6.2	State the as of date that t	he latest financial exami	nation report became available from eithe ince sheet and not the date the report was	r the state	of domicile or	r the reporting	a entity.			
6.3	State as of what date the or the reporting entity. Th	latest financial examinat is is the release date or o	ion report became available to other state completion date of the examination report	s or the p and not th	ublic from eith ne date of the	er the state of examination	of domicile (balance			
6.4	By what department or de									
	Rhode Island Department	of Insurance								
6.5			e latest financial examination report been					Yes [X] No	o []	NA []
6.6	Have all of the recommer	ndations within the latest	financial examination report been complie	d with?				Yes [X] No) []	NA []
7.1			thority, licenses or registrations (including during the reporting period?					Yes	s []	No [X]
7.2	If yes, give full information									
8.1			npany regulated by the Federal Reserve E					Yes	3[]	No [X]
8.2	If response to 8.1 is yes,	please identify the name	of the bank holding company.							
8.3			thrifts or securities firms?					Yes	s []	No [X]
8.4	federal regulatory service	s agency [i.e. the Federa	names and location (city and state of the al Reserve Board (FRB), the Office of the curities Exchange Commission (SEC)] an	Comptrolle	er of the Curre	ency (OČC), t	he Federal			
	1		2		3	4	5	6	1	
	Affiliate	Name	Location (City, State)		FRB	000	FDIC	SEC		

GENERAL INTERROGATORIES

9.1	Are the senior officers (principal executive officer, principal financial officer, principal accounting officer or controller, or persons performing similar functions) of the reporting entity subject to a code of ethics, which includes the following standards?	Yes [X]	No []
	 (a) Honest and ethical conduct, including the ethical handling of actual or apparent conflicts of interest between personal and professional relationships; (b) Full, fair, accurate, timely and understandable disclosure in the periodic reports required to be filed by the reporting entity; (c) Compliance with applicable governmental laws, rules and regulations; (d) The prompt internal reporting of violations to an appropriate person or persons identified in the code; and 		
	(e) Accountability for adherence to the code.		
9.11	If the response to 9.1 is No, please explain:		
9.2	Has the code of ethics for senior managers been amended?	Yes []	No [X]
9.21	If the response to 9.2 is Yes, provide information related to amendment(s).		
9.3	Have any provisions of the code of ethics been waived for any of the specified officers?	Yes []	No [X]
9.31	If the response to 9.3 is Yes, provide the nature of any waiver(s).		
	FINANCIAL		
10.1	Does the reporting entity report any amounts due from parent, subsidiaries or affiliates on Page 2 of this statement?	Yes [X]	No []
10.2	If yes, indicate any amounts receivable from parent included in the Page 2 amount:\$		
	INVESTMENT		
11.1	Were any of the stocks, bonds, or other assets of the reporting entity loaned, placed under option agreement, or otherwise made available for use by another person? (Exclude securities under securities lending agreements.)	Yes []	No [X]
11.2	If yes, give full and complete information relating thereto:		
12.	Amount of real estate and mortgages held in other invested assets in Schedule BA:		
13.	Amount of real estate and mortgages held in short-term investments:		
14.1	Does the reporting entity have any investments in parent, subsidiaries and affiliates?	Yes []	No [X]
14.2	If yes, please complete the following:		
	1 2 Prior Year-End Current Quarter Book/Adjusted Book/Adjusted Carrying Value Carrying Value		
	14.21 Bonds \$ \$ \$ 14.22 Preferred Stock \$ \$ \$		
	14.23 Common Stock \$ \$		
	14.24 Short-Term Investments \$		
	14.25 Mortgage Loans on Real Estate \$ \$ 14.26 All Other \$ \$		
	14.27 Total Investment in Parent, Subsidiaries and Affiliates (Subtotal Lines 14.21 to 14.26)		
	14.28 Total Investment in Parent included in Lines 14.21 to 14.26 above		
	above \$		

Yes [] No [X] 15.1 Has the reporting entity entered into any hedging transactions reported on Schedule DB? 15.2 If yes, has a comprehensive description of the hedging program been made available to the domiciliary state? Yes [] No []

If no, attach a description with this statement.

GENERAL INTERROGATORIES

16 For the reporting entity's security lending program, state the amount of the following as of the current statement date:

16.1 Total fair value of reinvested collateral assets reported on Schedule DL, Parts 1 and 2

16.2 Total book adjusted/carrying value of reinvested collateral assets reported on Schedule DL, Parts 1 and 2

16.3 Total payable for securities lending reported on the liability page

- 17. Excluding items in Schedule E Part 3 Special Deposits, real estate, mortgage loans and investments held physically in the reporting entity's offices, vaults or safety deposit boxes, were all stocks, bonds and other securities, owned throughout the current year held pursuant to a custodial agreement with a qualified bank or trust company in accordance with Section 1, III General Examination Considerations, F. Outsourcing of Critical Functions, Custodial or Safekeeping Agreements of the NAIC Financial Condition Examiners Handbook?
- 17.1 For all agreements that comply with the requirements of the NAIC *Financial Condition Examiners Handbook*, complete the following:

1	2							
Name of Custodian(s)	Custodian Address							
	BNY Mellon Center, 500 Grant St, Pittsburgh, PA							
Bank of New York Mellon	15258							

17.2 For all agreements that do not comply with the requirements of the NAIC *Financial Condition Examiners Handbook*, provide the name, location and a complete explanation:

1	2	3
Name(s)	Location(s)	Complete Explanation(s)

17.3 Have there been any changes, including name changes, in the custodian(s) identified in 17.1 during the current quarter?

17.4 If yes, give full and complete information relating thereto:

1	2	3	4
Old Custodian	New Custodian	Date of Change	Reason

17.5 Investment management – Identify all investment advisors, investment managers, broker/dealers, including individuals that have the authority to make investment decisions on behalf of the reporting entity. For assets that are managed internally by employees of the reporting entity, note as such. ["...that have access to the investment accounts"; "...handle securities"]

1	2
Name of Firm or Individual	Affiliation
Conning Asset Management	U.
5	

17.5097 For those firms/individuals listed in the table for Question 17.5, do any firms/individuals unaffiliated with the reporting entity (i.e., designated with a "U") manage more than 10% of the reporting entity's assets?

17.5098 For firms/individuals unaffiliated with the reporting entity (i.e., designated with a "U") listed in the table for Question 17.5, does the total assets under management aggregate to more than 50% of the reporting entity's assets?

17.6 For those firms or individuals listed in the table for 17.5 with an affiliation code of "A" (affiliated) or "U" (unaffiliated), provide the information for the table below.

1 Central Registration Depository Number	2 Name of Firm or Individual	3 Legal Entity Identifier (LEI)	4 Registered With	5 Investment Management Agreement (IMA) Filed
107423	Conning Inc		Securities Exchange Commission	N0

 18.1 Have all the filing requirements of the Purposes and Procedures Manual of the NAIC Investment Analysis Office been followed?
 Yes [X] No []

 18.2 If no, list exceptions:
 Yes [X] No []

7.2

\$.....0 \$....0 \$....0

Yes [X] No []

Yes [] No [

Yes [] No [

1

1

Yes [] No [X]

GENERAL INTERROGATORIES PART 2 - PROPERTY & CASUALTY INTERROGATORIES

1.	If the reporting entity is a member of a pooling arrangement, did the agreement or the reporting entity's participation change?	Yes [] No [X] NA []
	If yes, attach an explanation.	
2.	Has the reporting entity reinsured any risk with any other reporting entity and agreed to release such entity from liability, in whole or in part, from any loss that may occur on the risk, or portion thereof, reinsured?	Yes [] No [X]
	If yes, attach an explanation.	
3.1	Have any of the reporting entity's primary reinsurance contracts been canceled?	Yes [] No [X]
3.2	If yes, give full and complete information thereto.	

4.1 Are any of the liabilities for unpaid losses and loss adjustment expenses other than certain workers' compensation tabular reserves (see Annual Statement Instructions pertaining to disclosure of discounting for definition of "tabular reserves,") discounted at a rate of interest greater than zero?

Yes [] No [X]

4.2 If yes, complete the following schedule:

				TOTAL D	ISCOUNT		DISCOUNT TAKEN DURING PERIOD				
1	2	3	4	5	6	7	8	9	10	11	
Line of Business	Maximum Interest	Discount Rate	Unpaid Losses	Unpaid LAE	IBNR	TOTAL	Unpaid Losses	Unpaid LAE	IBNR	TOTAL	
		TOTAL	0	0	0	0	0	0	0	0	

5.	Operating Percentages:	
	5.1 A&H loss percent	%
	5.2 A&H cost containment percent	%
	5.3 A&H expense percent excluding cost containment expenses	%
6.1	Do you act as a custodian for health savings accounts?	Yes [] No [X]
6.2	If yes, please provide the amount of custodial funds held as of the reporting date	5
6.3	Do you act as an administrator for health savings accounts?	Yes [] No [X]
6.4	If yes, please provide the balance of the funds administered as of the reporting date	5

SCHEDULE F - CEDED REINSURANCE

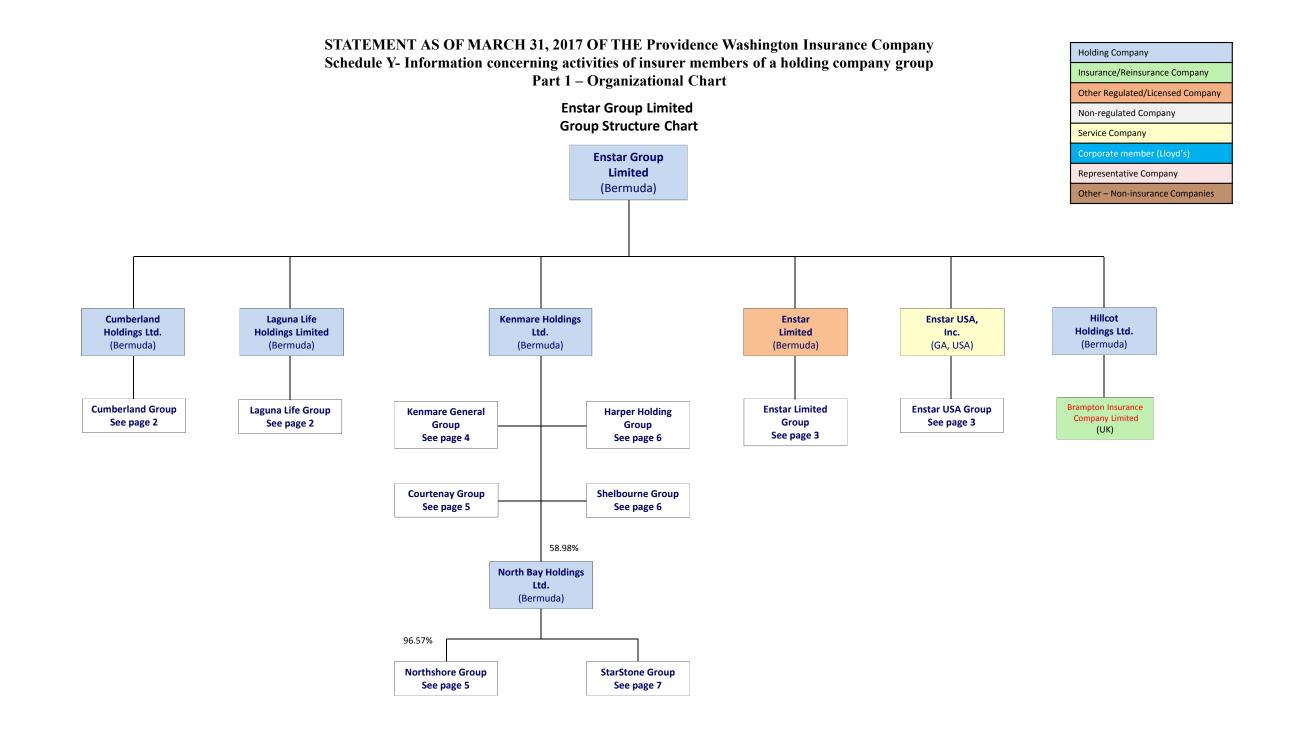
Showing All New Reinsurers - Current Year to Date

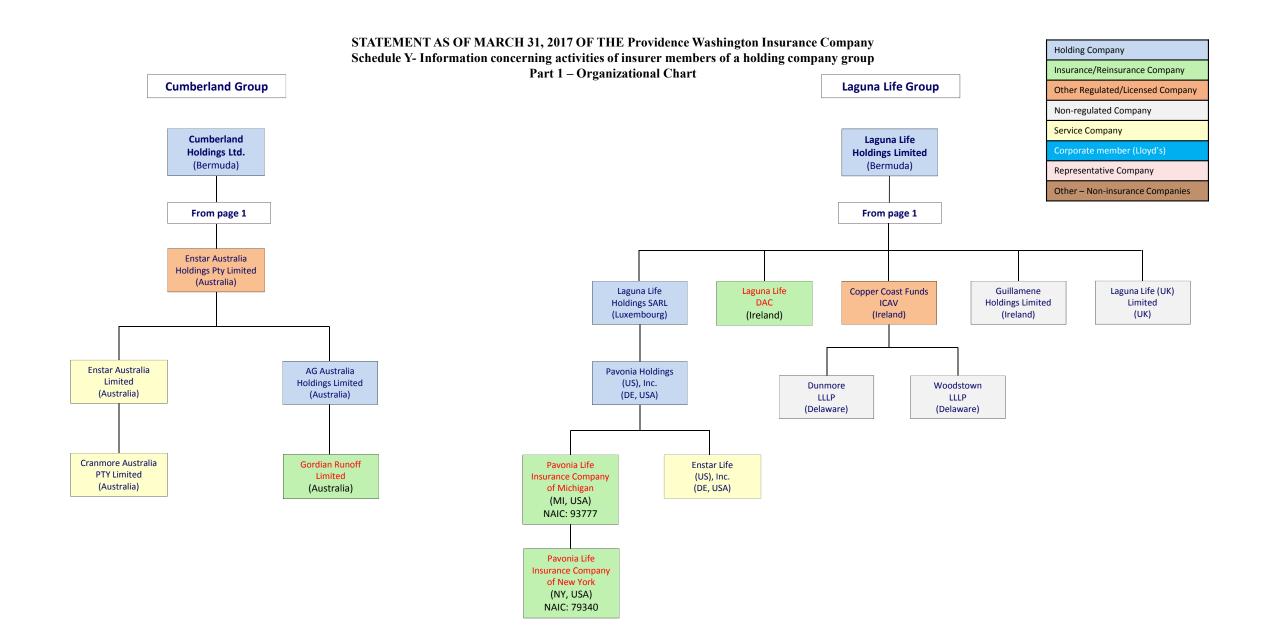
· · · · · · · · · · · · · · · · · · ·		Showing All Ne	w Reinsurers - Current Year to Date			
1	2	3	4	5	6 Certified	7
					Certified	Effective Date
NAIC Company Code					Reinsurer Rating (1 through 6)	of Certified
Company Code	ID Number	Name of Reinsurer	Domiciliary Jurisdiction	Type of Reinsurer	(1 through 6)	Reinsurer Rating
Company Code		Name of Keinsulei	Domiciliary Jurisdiction		(Tunough o)	Reinsuler Rating
-						
-						
L						
· · · · · · · · · · · · · · · · · · ·						
L				1	l	I
				Ι		1
-				1		
-						
l				L		
[]				1		1
-						
		NON				
[·····				1		
				+	<u> </u>	+
J				.		
<u> </u>			l	<u> </u>		
				1		1
-				+		
I				l		
[T		1
				t		1
				+		
				.		
[]						
-				1		
				+		
			l	+		
<u> </u>			l	<u> </u>		
1						
[]				1		1
				+		
1					1	1

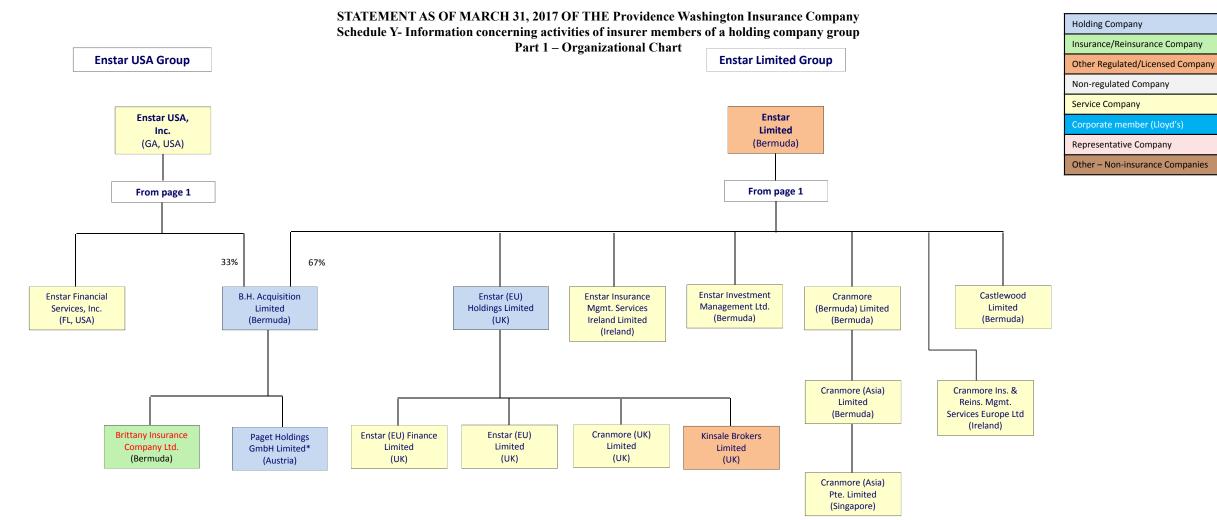
SCHEDULE T - EXHIBIT OF PREMIUMS WRITTEN

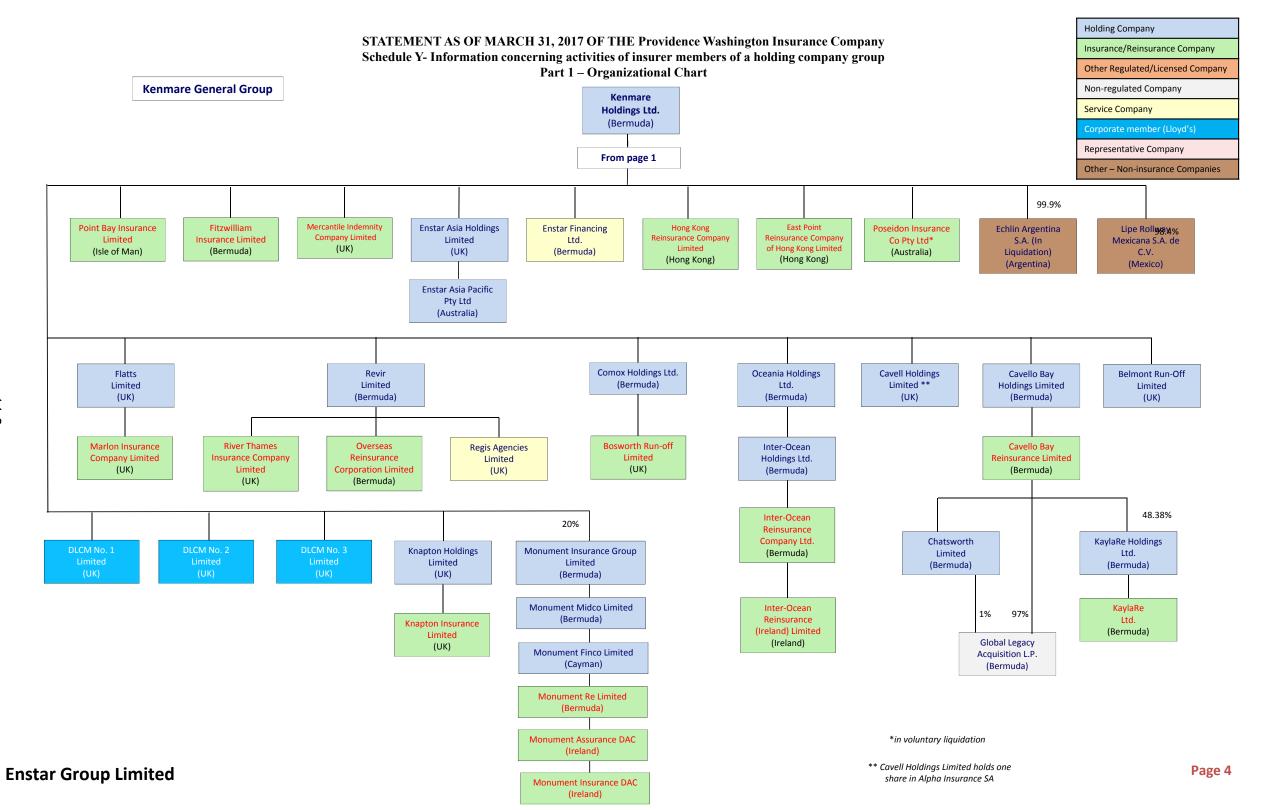
					by States and Territo		Direct	
		1	Direct Prem	iums Written 3	Direct Losses Paid	(Deducting Salvage) 5	Direct Losse	es Unpaid 7
	States, etc.	Active Status	Current Year To Date	Prior Year To Date	Current Year To Date	Prior Year To Date	Current Year To Date	Prior Year To Date
1.	Alabama AL.	L		0				
	Alaska AK.	L		0				5,651,308
	Arizona AZ.	Ļ		0	6,129	9,746	1,729,337	2,120,216
	Arkansas AR			0	17.348	0 212.629		
	California CA. Colorado CO							
	Connecticut CT.			0	(74)	0		
	Delaware DE	L		0		0		
	Dist. Columbia DC	L		0		0		0
10.	Florida FL.	L		0		0		
11.	Georgia GA	L		0	(5,357)			
12.	Hawaii HI	N		0		0		0
	Idaho ID	L		0		0		0
	Illinois IL			0		4,964		
	Indiana IN.			0	1,567			
	lowa IA. Kansas KS.			0		0		U
	Kentucky KY.	.		D	662	2.566		
	Louisiana LA.	L		0				
	Maine ME							
	Maryland MD			0				(4,755
	Massachusetts MA			0				
	Michigan MI.	L		0		0		
	Minnesota MN			0		0		0
	Mississippi MS			0				
	Missouri MO	L		0		0		0
	Montana MT			0		0		4 , 139
	Nebraska NE.			0		0		0
	Nevada NV. New Hampshire NH.				243	0 1.156	.30.728	
	New Jersey NH.	LL		0		47 740		
	New Mexico NM			0		17 ,718 . 0		،، ۱ , ۲ , ۵۵ , ۱۵۲
	New York NY.			0			10,400,442	
	No. Carolina NC.	L		0		.2,562		
35.	No. Dakota ND.	L		0	· · · · · · · · · · · · · · · · · · ·	0		0
36.	Ohio OH	L		0		(47)		
	Oklahoma OK	L		0		0		0
	Oregon OR			0	(1,134)			
	PennsylvaniaPA	L		0		(53,533)		2,125,260
	Rhode IslandRl			0				
	So. Carolina SC. So. Dakota SD.			0		0		140,512
	So. Dakota SD. Tennessee TN.			0	5.103	0 		
	Texas TX.			0		60 , 308 20 , 795		2,865,093
	Utah UT.	N.		0	181			
	Vermont VT.			0				
	VirginiaVA.			0		0		C
48.	Washington WA	L		0				
	West Virginia WV			0		0		0
	Wisconsin WI.			0		0		0
	Wyoming WY					0		0
	American Samoa AS.			0		0		0
	Guam GU			0 ^		0		0
	Puerto Rico PR.	1		0		0		l
	U.S. Virgin Islands			0		0 0		ال م
	Canada CAl			0 0		0		L
	Aggregate Other Alien OT.		0	0	0	0		 ۲
	Totals	(a) 48	0	0	310,331	829,872	56,955,987	59,832,286
	DETAILS OF WRITE-INS				2.0,001			, 302,200
58001.								
58002.		ХХХ						
58003		ХХХ						
58998.	Summary of remaining write- ins for Line 58 from overflow							
	page	ХХХ	0	0	0	0	0	
58999.	TOTALS (Lines 58001 through							
	58003 plus 58998) (Line 58 above)	ХХХ	0	0	0	0	0	(
	abuve)	ΛΛΛ	0	UU	0	0	U	

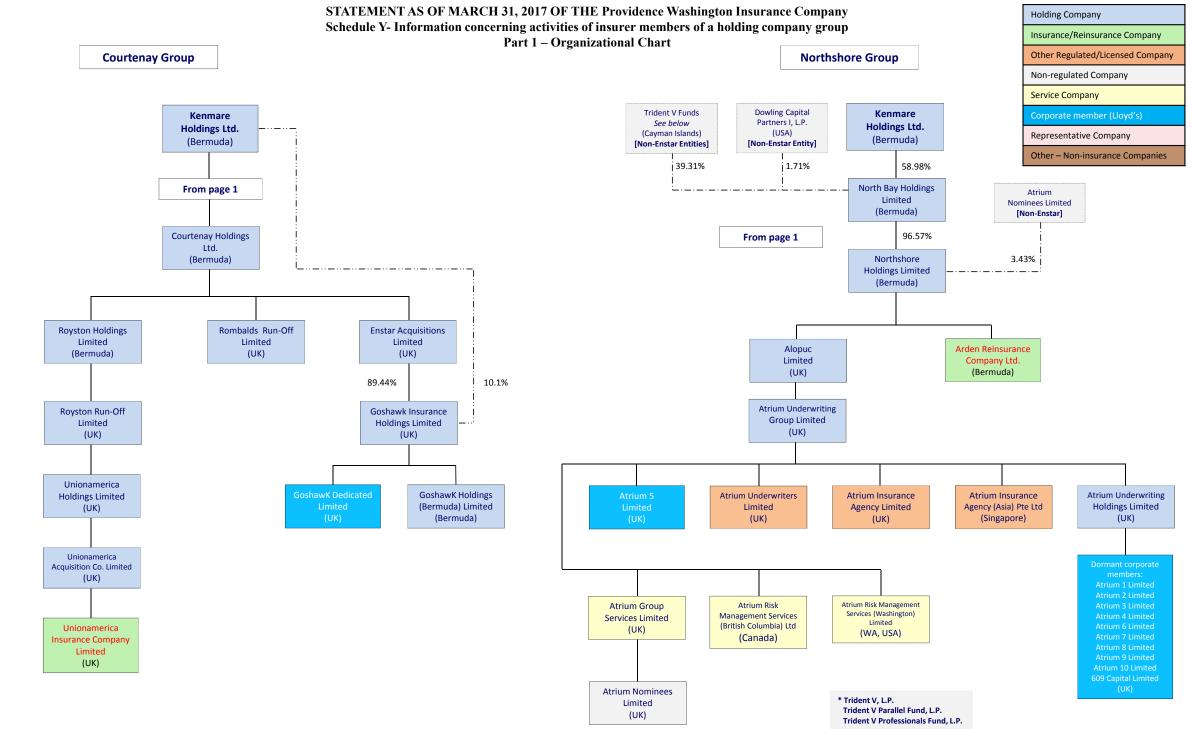
(L) Licensed or Chartered - Licensed Insurance Carrier or Domiciled RRG; (R) Registered - Non-domiciled RRGs; (Q) Qualified - Qualified or Accredited Reinsurer; (E) Eligible -Reporting Entities eligible or approved to write Surplus Lines in the state (other than their state of domicile – see DSLI); (D) DSLI – Domestic Surplus Lines Insurer (DSLI) – Reporting entities authorized to write Surplus Lines in the state of domicile; (N) None of the above - Not allowed to write business in the state. (a) Insert the number of D and L responses except for Canada and Other Alien.





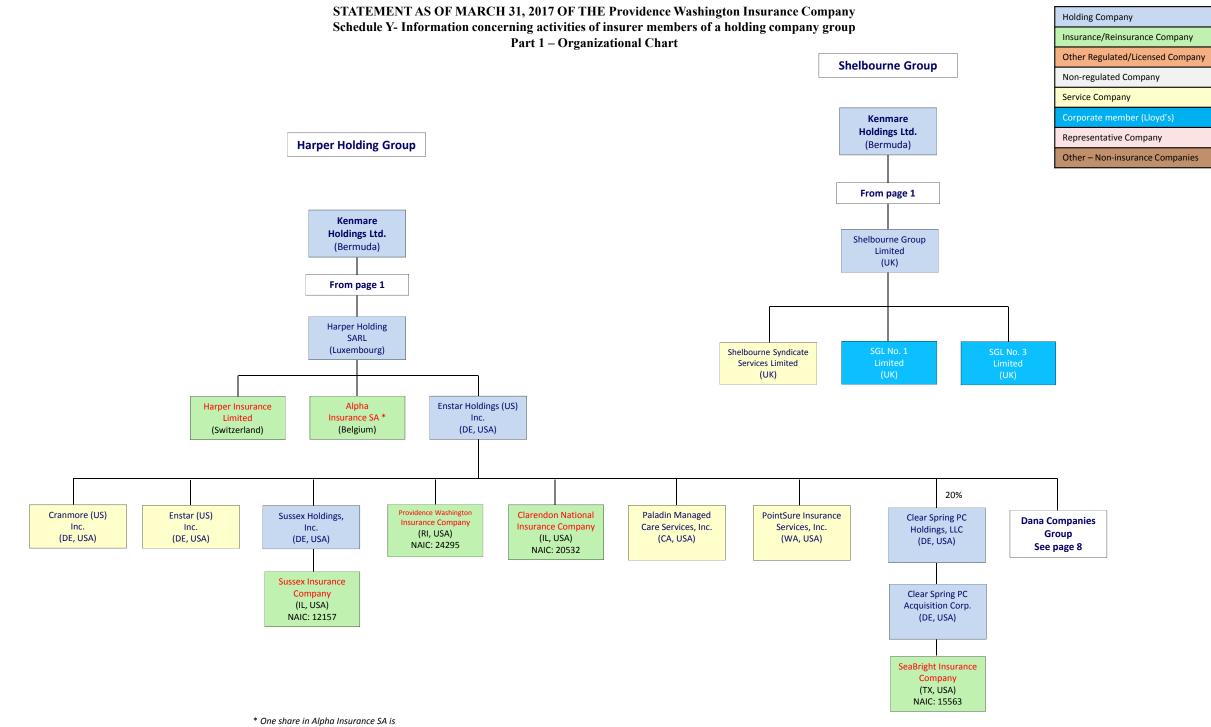






11.4

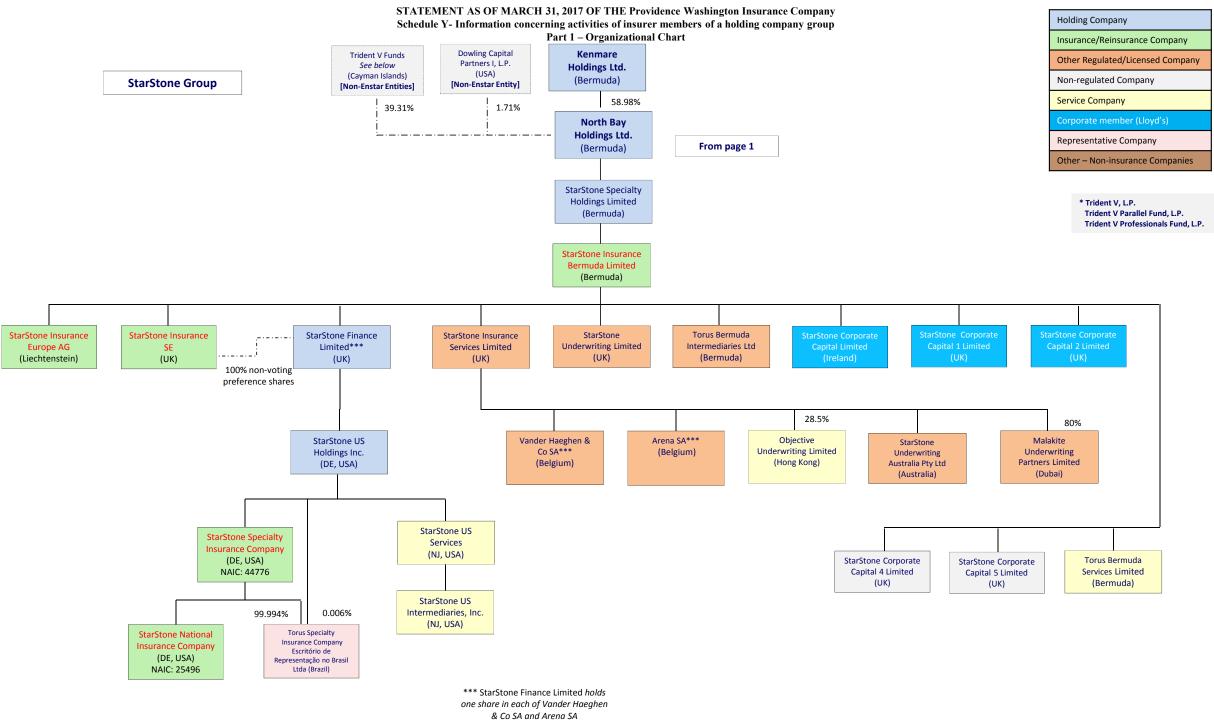
Enstar Group Limited



Enstar Group Limited

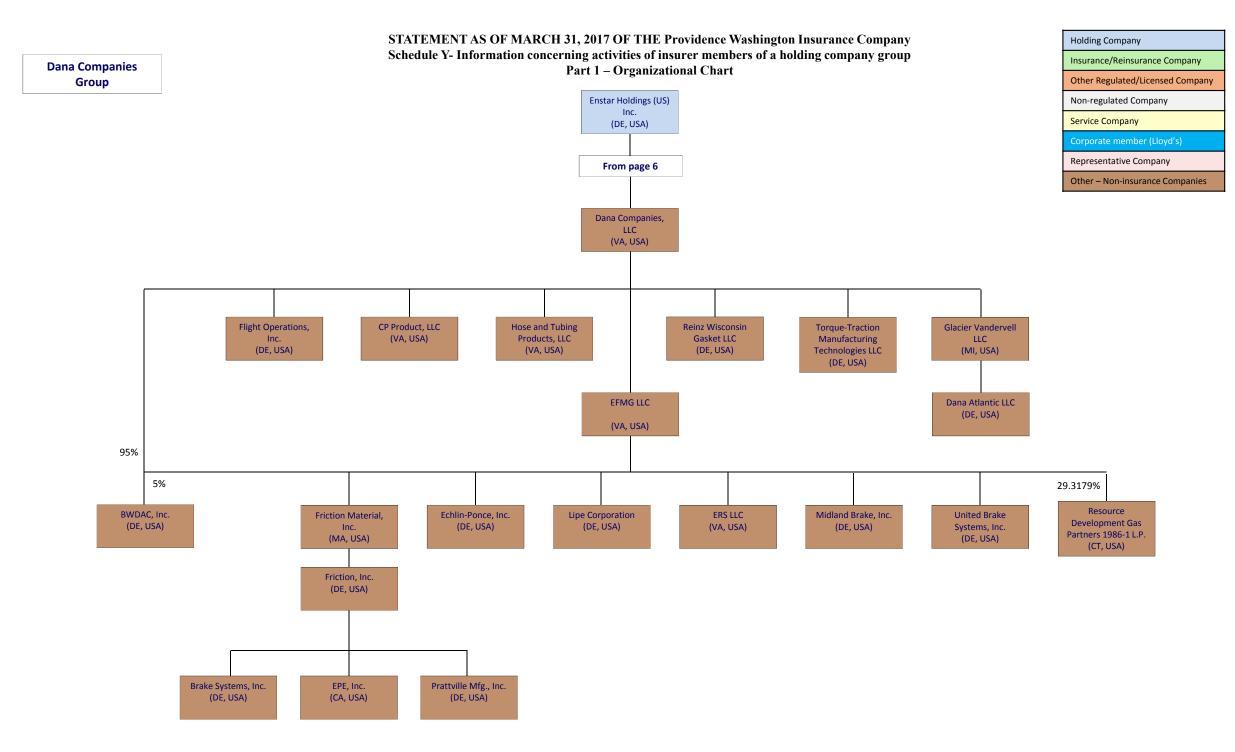
One share in Alpha Insurance SA is held by Cavell Holdings Limited

Page 6



Enstar Group Limited

Page 7



Enstar Group Limited

1	2	3	4	5	6	7 Name of	8	9	10	11	12 Type of Control	13	14	15	16
Group Code	Group Name	NAIC Company Code	ID Number	Federal RSSD	СІК	Securities Exchange if Publicly Traded (U.S. or International)	Names of Parent, Subsidiaries or Affiliates	Domiciliary Location	Relationship to Reporting Entity	Directly Controlled by (Name of Entity/Person)	(Ownership, Board, Management, Attorney-in-Fact, Influence, Other)	If Control is Ownership Provide Percentage		Is an SCA Filing Required? (Y/N)	*
0000				11000	0.11			Loodaton	Lindy		Ownership,	l oroontago		/ ()	
00000		00000				NASDAQ	Enstar Group Limited	BMU	UIP		Board, Management Ownership,			N	0
											Board,		Enstar Group		
00000		00000					Cumberland Holdings Ltd	BMU	NIA	Enstar Group Limited	Management Ownership,		Limited	N	0
							Enstar Australia Holdings Pty				Board,		Enstar Group		
00000		00000					Limited	AUS	NIA	Cumberland Holdings Ltd	Management Ownership,		Limited	N	0
										Enstar Australia Holdings Pty	Board,		Enstar Group		
00000		00000					.AG Australia Holdings Limited	AUS	N A	Limited	Management Ownership,		Limited	N	0
											Board,		Enstar Group		
00000		00000					Kenmare Holdings Ltd	BMU	NIA	Enstar Group Limited	Management Ownership,		Limited	N	0
											Board,		Enstar Group		
00000		00000					Shelbourne Group Limited	GBR	NIA	Kenmare Holdings Ltd	Management		Limited	N	0
											Ownership, Board,		Enstar Group		
00000		00000					B.H. Acquisition Limited	BMU	NIA	Enstar USA, Inc	Management		Limited	N	0
											Ownership, Board,		Enstar Group		
00000		00000					B.H. Acquisition Limited	BMU	NIA	Enstar Limited	Management		Limited	N	0
							Paget Holdings GmbH Limited in				Ownership, Board,		Enstar Group		
00000		00000					liquidation	AUT	NIA	B.H. Acquisition Limited	Management		Limited	N	0
											Ownership,				
00000							Laguna Life Holdings Limited	BMU	NIA	Enstar Group Limited	Board, Management	100 0	Enstar Group Limited	N	0
											Ownership,				
00000							Laguna Life Holdings SARL	LUX	NIA	Laguna Life Holdings Limited.	Board, Management	100 0	Enstar Group Limited	N	0
00000										Euguna Erro norarngo Ermitoa.	Ownership,				
04725	Enstar Grp		6-0927525				Pavonia Holdings (US), Inc	DE	NIA	Laguna Life Holdings SARL	Board, Management	100 0	Enstar Group Limited	N	0
04723	ciistai orp	00000 4	0-092/020				Pavoiria Hordrings (03), The		IN I A	Layuna Lite Horunnys SARL	Ownership,				
00000		00000						000			Board,	100.0	Enstar Group		0
00000		00000					Enstar (EU) Holdings Limited	<u>.</u> GBR	NIA	Enstar Limited	Management Ownership,		Limited	N	0
											Board,		Enstar Group		
00000		00000					Courtenay Holdings Ltd	BMU	NIA	Kenmare Holdings Ltd	Management Ownership,		Limited	N	0
											Board,		Enstar Group		
00000		00000					Rombalds Run-Off Limited	GBR	NIA	Courtenay Holdings Ltd	Management		Limited	N	0

1	2	3	4	5	6	7 Nome of	8	9	10	11	12 Type of Control	13	14	15	16
						Name of Securities					(Ownership,				
		NAIC				Exchange if Publicly	Names of		Relationship to		Board, Management,	If Control is Ownership		Is an SCA Filing	
Group		Company	ID	Federal		Traded (U.S. or	Parent, Subsidiaries	Domiciliary	Reporting	Directly Controlled by	Attorney-in-Fact,	Provide	Ultimate Controlling	Required?	
Code	Group Name	Code	Number	RSSD	CIK	International)	or Affiliates	Location	Entity	(Name of Entity/Person)	Influence, Other) Ownership,	Percentage	Entity(ies)/Person(s)) (Y/N)	*
											Board,		Enstar Group		
00000		00000					Enstar Acquisitions Limited	GBR	NIA	Courtenay Holdings Ltd	Management		Limited	N.	0
											Ownership,		Frankra Crawa		
00000		00000					Royston Holdings Limited	BMU.	NIA	Courtenay Holdings Ltd	Board, Management	100 0	Enstar Group Limited	N	0
00000											Ownership,				
								000			Board,	100.0	Enstar Group		
00000		00000					Royston Run-off Limited	GBR	NIA	Royston Holdings Limited	Management Ownership,		Limited	N .	0
											Board,		Enstar Group		
00000		00000					Hillcot Holdings Ltd	BMU	NIA	Enstar Group Limited	Management		Limited	N .	0
											Ownership,		Frankra Crawa		
00000							Oceania Holdings Ltd	BMU	NIA	Kenmare Holdings Ltd	Board, Management	100 0	Enstar Group Limited	N	0
											Ownership,			1	
00000								DMU			Board,	400.0	Enstar Group		
00000		00000					Inter-Ocean Holdings Ltd	BMU	NIA	Oceania Holdings Ltd	Management Ownership,		Limited	N.	0
											Board,		Enstar Group	1	
00000		00000					Comox Holdings Ltd	BMU	NIA	Kenmare Holdings Ltd	Management		Limited	N .	0
											Ownership, Board,		Enstar Group		
00000							Revir Limited	BMU	NIA	Kenmare Holdings Ltd	Management	100 0	Limited	N	0
											Ownership,				
00000		00000					Court L. Undings Limited	000	ALL A	Kannana Haldinaa Ltd	Board,	100.0	Enstar Group	N	0
00000		00000					Cavell Holdings Limited	GBR	NIA	Kenmare Holdings Ltd	Management Ownership,		Limited	N .	
											Board,		Enstar Group	1	
00000		00000					Northshore Holdings Limited	BMU	NIA	North Bay Holdings Limited	Management Ownership,		Limited	N .	0
											Board,		Enstar Group		
00000		00000					Enstar Asia Holdings Limited	GBR	NIA	Kenmare Holdings Ltd	Management		Limited	N .	0
											Ownership,				
00000		00000					Knapton Holdings Limited	GBR	NIA	Kenmare Holdings Ltd	Board, Management	100 0	Enstar Group Limited	N	0
00000											Ownership,				
											Board,	100 -	Enstar Group		
00000		00000					Flatts Limited	GBR	NIA	Kenmare Holdings Ltd	Management Ownership,		Limited	N.	0
										Cavello Bay Reinsurance	Board,		Enstar Group		
00000		00000					Chatsworth Limited	BMU		Limited	Management		Limited	N .	0
											Ownership, Board,		Enstar Group		
00000		00000					Harper Holding SARL	LUX	NIA	Kenmare Holdings Ltd	Management	100 0	Limited	N	0

1	2	3	4	5	6	7 Name of	8	9	10	11	12 Type of Control	13	14	15	16
						Securities					(Ownership,				
		NAIC				Exchange if Publicly	Names of		Relationship to		Board, Management,	If Control is Ownership		Is an SCA Filing	
Group Code	Group Name	Company Code	/ ID Number	Federal RSSD	СІК	Traded (U.S. or International)	Parent, Subsidiaries or Affiliates	Domiciliary	Reporting Entity	Directly Controlled by (Name of Entity/Person)	Attorney-in-Fact, Influence, Other)	Provide	Ultimate Controlling Entity(ies)/Person(s)	Required?	*
Code	Group Name	Code	Number	RSSD	CIK	International)	or Amiliates	Location	Entity	(Name of Entity/Person)	Ownership,	Percentage	Entity(les)/Person(s)	(Y/N)	
							Goshawk Insurance Holdings				Board,		Enstar Group		
00000		. 00000					Limited	GBR	NIA	Enstar Acquisitions Limited	Management Ownership,		Limited	N	0
							Goshawk Insurance Holdings				Board,		Enstar Group		
00000							Limited	GBR	NIA	Kenmare Holdings Ltd	. Management		Limited	N	0
							Goshawk Holdings (Bermuda)			Goshawk Insurance Holdings	Ownership, Board,		Enstar Group		
00000		. 00000					Limited	BMU	NIA	Limited	Management		Limited	ΝΝ	0
											Ownership,		Frates Crown		
00000		00000					Unionamerica Holdings Limited	GBR	NIA	Royston Run-off Limited	Board, Management	100 0	Enstar Group Limited	N	0
							Ŭ				Ownership,				
00000		. 00000					Unionamerica Acquisition Co. Limited	GBR	NIA	Unionamerica Holdings Limited	Board,	100.0	Enstar Group Limited	N	0
00000									NTA		Ownership,				0
			~~~~~~					25			Board,	100.0	Enstar Group	l	
00000		. 00000	20-0683870				Enstar Holdings (US) Inc	DE	NIA	Harper Holdings SARL	Management Ownership,		Limited	N	0
											Board,		Enstar Group		
00000			. 63-0590560				Enstar USA, Inc	GA	NIA	Enstar Group Limited	. Management		Limited	N	0
											Ownership, Board.		Enstar Group		
00000		. 00000	59-2686314				Enstar Financial Services, Inc.	FL	NIA	Enstar USA, Inc	Management		Limited	N	0
										Enstar Australia Holdings Pty	Ownership,		Enstar Group		
00000		. 00000					Enstar Australia Limited	AUS.		Limited.	Board, Management	100.0	Limited	N	0
		1									Ownership,				
00000		00000					Cranmore Australia Pty Limited	AUS	NIA	Enstar Australia Limited	Board, Management	100 0	Enstar Group Limited	N	0
											Ownership,				0
00000		00000					Shelbourne Syndicate Services	000			Board,	100.0	Enstar Group		
00000							Limited	GBR	NIA	Shelbourne Group Limited	Management Ownership,		Limited	N	0
											Board,		Enstar Group		
00000							Enstar Limited	BMU	NIA	Enstar Group Limited	. Management		Limited	N	۵
							Enstar Investment Management				Ownership, Board,		Enstar Group		
00000		. 00000					Ltd.	BMU	NIA	Enstar Limited	Management		Limited	N	0
							Enstar Insurance Management				Ownership, Board,		Enstar Group		
00000		. 00000					Services Ireland Limited	IRL	NIA	Enstar Limited	Management		Limited	ΝΝ	0
							Cranmore Insurance &				Ownership,				
00000		00000					Reinsurance Management Services Europe Ltd.	IRL	NIA	Enstar Limited	Board, Management	100 0	Enstar Group Limited	N	
								INL	NIA	בווסומו בווווונכע				N	U

1	2	3	4	5	6	7	8	9	10	11	12	13	14	15	16
						Name of					Type of Control				
						Securities			B. I. P		(Ownership,	16 0 1 1 1 1			
		NAIC				Exchange if Publicly	Names of		Relationship to		Board, Management,	If Control is Ownership		Is an SCA Filing	
Group		Company	ID	Federal		Traded (U.S. or	Parent, Subsidiaries	Domiciliary	Reporting	Directly Controlled by	Attorney-in-Fact,	Provide	Ultimate Controlling		
Code	Group Name	Code	Number	RSSD	CIK	International)	or Affiliates	Location	Entity	(Name of Entity/Person)	Influence, Other)		Entity(ies)/Person(s)	(Y/N)	*
									Í	, , , , , , , , , , , , , , , , , , ,	Ownership,	Ŭ			
											Board,		Enstar Group		
00000		00000					Cranmore (Bermuda) Limited	BMU	NIA	Enstar Limited	Management		Limited	N	0
											Ownership,		Frates Crown		
00000		00000					Castlewood Limited	BMU	NIA	Enstar Limited	Board, Management	100.0	Enstar Group Limited	N	0
00000		00000						DIVIU	NTA		Ownership,				u
											Board,		Enstar Group		
00000		00000					Enstar (EU) Finance Limited	GBR	NIA	Enstar (EU) Holdings Limited.	Management		Limited	N	0
											Ownership,				
											Board,		Enstar Group		
00000		00000					Enstar (EU) Limited	GBR	NIA	Enstar (EU) Holdings Limited.	Management		Limited	N	0
											Ownership,		Enstar Group		
00000		00000					Cranmore (UK) Limited	GBR	NIA	Enstar (EU) Holdings Limited.	Board, Management	100 0	Limited	N	0
00000		00000									Ownership,				0
											Board,		Enstar Group		
00000		00000					Cranmore (Asia) Limited	BMU	NIA	Cranmore (Bermuda) Limited	Management		Limited	ΝΝ	0
											-		Enstar Group		
00000		00000					Cranmore (Asia) Pte. Limited	SGP		Cranmore (Asia) Limited			Limited	N	0
											Ownership,		Frates Crown		
00000		00000					Kinsale Brokers Limited	GBR	NIA	Enstar (EU) Holdings Limited.	Board, Management	100.0	Enstar Group Limited	N	0
00000		00000									Ownership,				0
											Board,		Enstar Group		
00000		00000					Regis Agencies Limited	GBR	NIA	Revir Limited	Management		Limited	N	0
											Ownership,				
00000		00000						DMU			Board,	100.0	Enstar Group		0
00000		00000					Enstar Financing Ltd	BMU	NIA	Kenmare Holdings Ltd	Management Ownership,		Limited	N	D
											Board,		Enstar Group		
00000		00000	20-0683870				Enstar (US) Inc	DE	NIA	Enstar Holdings (US) Inc	Management	100.0	Limited	N	0
											Ownership,				
											Board,		Enstar Group		
00000		00000	20 <b>-</b> 0683950				Cranmore (US) Inc	DE	NIA	Enstar Holdings (US) Inc	Management		Limited	N	0
											Ownership,				
00000		00000					SGL No. 3 Limited	GBR	IA	Shelbourne Group Limited	Board, Management	100.0	Enstar Group Limited	N	0
00000		00000					JOL NU. 3 LINITEU		IA		Ownership,			N	0
											Board,		Enstar Group		
00000		00000					SGL No. 1 Limited	GBR	I A	Shelbourne Group Limited	Management		Limited	ΝΝ	0
										· · · · · · · · · · · · · · · · · · ·	Ownership,				
											Board,		Enstar Group		
00000		00000					Gordian Runoff Limited	AUS	I A	AG Australia Holdings Limited	. Management		Limited	N	0

1	2	3	4	5	6	7	8	9	10	11	12	13	14	15	16
						Name of Securities					Type of Control (Ownership,				
						Exchange if			Relationship		Board,	If Control is		Is an SCA	
		NAIC				Publicly	Names of		to		Management,	Ownership		Filing	
Group Code	Group Name	Company Code	ID Number	Federal RSSD	CIK	Traded (U.S. or International)	Parent, Subsidiaries or Affiliates	Domiciliary Location	Reporting Entity	Directly Controlled by (Name of Entity/Person)	Attorney-in-Fact,	Provide	Ultimate Controlling Entity(ies)/Person(s		*
Code	Group Name	Code	Number	K99D	CIK	international)	of Annates	Location	Enuty	(Name of Entity/Person)	Ownership,	Percentage	Enuly(les)/Person(s	) (17/N)	
											Board.		Enstar Group		
00000		00000					Brittany Insurance Company Ltd.	BMU	I A	B.H. Acquisition Limited	Management		Limited	N	C
											Ownership,				
00000							Brampton Insurance Company	GBR	1.4		Board, Management	100.0	Enstar Group		
00000		00000					Limited	GBK	l A	.Hillcot Holdings Ltd	Ownership,		Limited	N	h
							Inter-Ocean Reinsurance			Inter-Ocean Reinsurance	Board,		Enstar Group		
00000							(Ireland) Limited	IRL	I A.	Company Ltd.	Management		Limited	N	C
							· · · · ·				Ownership,				
							Inter-Ocean Reinsurance Company				Board,		Enstar Group		
00000		00000					Ltd	BMU	I A	. Inter-Ocean Holdings Ltd	Management		Limited	N	C
											Ownership, Board,		Enstar Group		
00000		00000					Bosworth Run-off Limited	GBR	IA	Comox Holdings Ltd.	Management	100 0	Limited	N	0
00000											Ownership,		E min tou		
							River Thames Insurance Company				Board,		Enstar Group		
00000		00000					Limited	GBR	I A	Revir Limited	Management		Limited	N	
											Ownership,				
00000							Overseas Reinsurance Corporation Limited	BMU	I A	Revir Limited	Board, Management		Enstar Group Limited	N	0
								DIVIU	I A		Ownership,				u
											Board,		Enstar Group		
00000		00000					Knapton Insurance Limited	GBR	I A	Knapton Holdings Limited	Management		Limited	N	0
											Ownership,				
00000		00000						IDI		Leave 1:6. Ustations that test	Board,	100.0	Enstar Group		
00000		00000					Laguna Life DAC	IRL	l A	.Laguna Life Holdings Limited.	Management Ownership,		Limited	N	۲
											Board.		Enstar Group		
00000		00000					Guillamene Holdings Limited	IRL	I A	Laguna Life Holdings Limited.	Management		Limited	N	
											Ownership,				
00000		00000						101			Board,	100.0	Enstar Group		
00000		00000					Copper Coast Funds ICAV	IRL	NIA	Laguna Life Holdings Limited.	Management Ownership,		Limited	N	C
											Board,		Enstar Group		
00000							Dunmore LLLP	DE	I A	Copper Coast Funds ICAV	Management	100.0	Limited	N	C
											Ownership,				
											Board,		Enstar Group		
00000		00000					Woodstown LLLP	DE	IA	Copper Coast Funds ICAV	Management		Limited	N	C
											Ownership, Boord		Enstar Croup		
00000		00000					Laquna Life (UK) Limited	GBR	IA	Laguna Life Holdings Limited.	Board, Management	100 0	Enstar Group Limited	N	n n
									I n		Ownership,		L I III I UU		
											Board,		Enstar Group		
00000		00000					Fitzwilliam Insurance Limited	BMU	I A	Kenmare Holdings Ltd	Management		Limited	N	lC

1	2	3	4	5	6	7	8	9	10	11	12	13	14	15	16
						Name of Securities Exchange if			Relationship		Type of Control (Ownership, Board,	If Control is		Is an SCA	
Group Code	Group Name	NAIC Company Code	ID Number	Federal RSSD	СІК	Publicly Traded (U.S. or International)	Names of Parent, Subsidiaries or Affiliates	Domiciliary Location		Directly Controlled by (Name of Entity/Person)	Management, Attorney-in-Fact, Influence, Other)	Ownership Provide Percentage	Ultimate Controlling Entity(ies)/Person(s)	Filing Required?	*
0000		0000	Humbor	TROOP	Ont	internationaly		Loouton	Lindy		Ownership,	rereentage		/ (/////	
							Mercantile Indemnity Company				Board,		Enstar Group		
00000		00000					Limited	GBR	IA	Kenmare Holdings Ltd	Management		Limited	N	0
							Marlon Insurance Company				Ownership, Board,		Enstar Group		
00000		00000					Limited	GBR		Flatts Limited	Management	100.0	Limited	N	0
											Ownership,				
										Goshawk Insurance Holdings	Board,		Enstar Group		
00000		00000					Goshawk Dedicated Limited	GBR	IA	Limited	Management		Limited	N	0
							Unionamerica Insurance Company			Unionamerica Acquisition	Ownership, Board,		Enstar Group		
00000		00000					Limited	GBR		Company Limited	Management	100 0	Limited	N	0
											Ownership,				
											Board,		Enstar Group		
00000		00000					Harper Insurance Limited	CHE	IA	Harper Holding SARL	Management		Limited	N	0
							Clarendon National Insurance				Ownership, Board,		Enstar Group		
04725	Enstar Grp		52-0266645				Company	IL	I A.	Enstar Holdings (US) Inc	Management	100 0	Limited	N	0
0.1120			02 02000 10								Ownership,		21		
							Providence Washington Insurance				Board,		Enstar Group		
04725	Enstar Grp	24295	. 05-0204450				Company	RI	RE	Enstar Holdings (US) Inc	. Management		Limited	N	0
											Ownership, Board,		Enstar Group		
00000		00000					Sussex Holdings, Inc	DE	NIA	Enstar Holdings (US) Inc	Management	100 0	Limited	N	0
00000											Ownership,		E 1111 COU		0
											Board,		Enstar Group		
04725	Enstar Grp	12157	. 57 <b>-</b> 0768836				Sussex Insurance Company	IL	I A	Sussex Holdings, Inc	. Management		Limited	N	0
											Ownership, Board,		Enstar Group		
04725	Enstar Grp	15563	43-1436329				SeaBright Insurance Company	ТХ	IA	Enstar Holdings (US) Inc	Management	100 0	Limited	N	0
01120			. 10 1100020				local right mouranee company				Ownership,				
							Paladin Managed Care Services,				Board,		Enstar Group		
00000		00000	33-0904816				Inc	CA	NIA	Enstar Holdings (US) Inc	. Management		Limited	N	0
							PointSure Insurance Services,				Ownership,		Enotor Crown		
00000			91-1373479				Inc	WA	NIA	Enstar Holdings (US) Inc	Board, Management	100 0	Enstar Group Limited	N	0
00000											Ownership,		E min ( 60		
							Pavonia Life Insurance Company				Board,		Enstar Group		
04725	Enstar Grp	93777	38 <b>-</b> 2341728				of Michigan	MI	IA	Pavonia Holdings (US), Inc	Management		Limited	N	0
							Devenie Life Insurance Company			Dovenie Life Jacuarda	Ownership,		Enotor Crown		
04725	Enstar Grp		13-2686783				Pavonia Life Insurance Company of New York	NY	IA	Pavonia Life Insurance Company of Michigan	Board, Management	100 0	Enstar Group Limited	N	Ο
0412J		1 3040	10-2000/03							oompany or mronryan	Ownership,				0
											Board,		Enstar Group		
00000		00000					DLCM No. 1 Limited	GBR	IA	Kenmare Holdings Ltd	Management		Limited	N	0

1	2	3	4	5	6	7	8	9	10	11	12	13	14	15	16
						Name of Securities					Type of Control (Ownership,				
						Exchange if			Relationship		Board,	If Control is		Is an SCA	
		NAIC				Publicly	Names of		to		Management,	Ownership		Filing	
Group	Group Name	Company Code	ID Number	Federal RSSD	CIK	Traded (U.S. or	Parent, Subsidiaries or Affiliates	Domiciliary		Directly Controlled by (Name of Entity/Person)	Attorney-in-Fact, Influence, Other)	Provide	Ultimate Controlling Entity(ies)/Person(s)	Required? (Y/N)	*
Code	Group Name	Code	Number	RSSD	CIK	International)	or Amilates	Location	Entity	(Name of Entity/Person)	Ownership,	Percentage	Entity(les)/Person(s)	(Y/N)	
											Board,		Enstar Group		
00000							DLCM No. 2 Limited	GBR	I A	Kenmare Holdings Ltd	Management		Limited	Ν.	0
											Ownership,				
00000		00000					DLCM No. 2 Limited		1.4	Kaamana Ustalinna Ital	Board,	100.0	Enstar Group		0
		00000					DLCM No. 3 Limited	GBR	I A	.Kenmare Holdings Ltd	. Management Ownership,		Limited	N .	0
										Cavello Bay Reinsurance	Board.		Enstar Group		
00000							Global Legacy Acquisition L.P	BMU	NIA	Limited	Management		Limited.	Ν.	0
											Ownership,				
								-			Board,		Enstar Group		
00000		00000					Global Legacy Acquisition L.P	BMU	NIA	Chatsworth Limited	Management		Limited	N .	0
							StarStone Specialty Holdings				Ownership, Board,		Enstar Group		
00000							Limited	BMU	NIA	North Bay Holdings Limited	Management	100.0	Limited	N	0
											Ownership,				
											Board,		Enstar Group		
00000		00000					Alopuc Limited	GBR	NIA	Northshore Holdings Limited	Management		Limited	.  N .	0
							Atrium Underwriting Croup				Ownership,		Easter Crown		
00000		00000					Atrium Underwriting Group Limited	GBR	IA	Alopuc Limited	Board, Management	100 0	Enstar Group Limited	N	0
00000											Ownership,		E 1111 COU		
							Atrium Risk Management Services			Atrium Underwriting Group	Board,		Enstar Group		
00000		00000					. (Washington) Limited	WA	IA	Limited	Management		Limited	N .	0
							Atrium Risk Management Services			Atrium Underwriting Group	Ownership,		Easter Crown		
00000							. (British Columbia) Ltd	CAN	I A	Limited	Board, Management	100 0	Enstar Group Limited	N	0
00000								U/IN			Ownership,				
							Atrium Insurance Agency (Asia)			Atrium Underwriting Group	Board,		Enstar Group		
00000		00000					Pte Ltd.	SGP	I A	Limited	. Management		Limited	N .	0
										At a jum Underweit jas Creur	Ownership,		Factor Crown		
00000							Atrium 5 Limited	GBR	IA	Atrium Underwriting Group Limited	Board, Management	100 0	Enstar Group Limited	N	0
00000											Ownership,				0
										Atrium Underwriting Group	Board,		Enstar Group		
00000		00000					Atrium Insurance Agency Limited.	GBR	I A	Limited	. Management		Limited	N .	0
											Ownership,		Easter Oran		
00000		00000					Atrium Group Services Limited	GBR	IA	Atrium Underwriting Group Limited	Board, Management	100.0	Enstar Group Limited	N	0
								ועט		.  _ I	Ownership,				0
										Atrium Underwriting Group	Board,		Enstar Group		
00000		00000					Atrium Underwriters Limited	GBR	I A	Limited	Management		Limited	N .	۵
											Ownership,				
00000		00000					Atrium Underwriting Holdings	GBR	1.4	Atrium Underwriting Group	Board,	100 0	Enstar Group		0
00000							Limited	GRK	I A	Limited	Management		Limited	N .	0

1	2	3	4	5	6	7	8	9	10	11	12	13	14	15	16
						Name of Securities					Type of Control (Ownership,				
						Exchange if			Relationship		Board,	If Control is		Is an SCA	
0		NAIC	15	E. d. al		Publicly	Names of	D	to		Management,	Ownership		Filing	
Group Code	Group Name	Company Code	ID Number	Federal RSSD	CIK	Traded (U.S. or International)	Parent, Subsidiaries or Affiliates	Domiciliary Location	Reporting Entity	Directly Controlled by (Name of Entity/Person)	Attorney-in-Fact, Influence, Other)	Provide Percentage	Ultimate Controlling Entity(ies)/Person(s)		*
oouc			Number	ROOD	OIIX	international)	or Annates	Location	Linuty		Ownership,	I crocillage			
										Atrium Underwriting Holdings	Board,		Enstar Group		
00000		. 00000					Atrium 1 Limited	GBR	IA	Limited	Management		Limited	N .	0
										Atrium Underwriting Holdings	Ownership, Board,		Enstar Group		
00000		. 00000					Atrium 2 Limited	GBR	IA	Limited.	Management	100 0	Limited	N	0
00000											Ownership,		211111100		
										Atrium Underwriting Holdings	Board,		Enstar Group		
00000		. 00000					Atrium 3 Limited	GBR	I A	Limited	Management		Limited	.  N .	0
										Atrium Underwriting Holdings	Ownership, Board,		Enstar Group		
00000		. 00000					Atrium 4 Limited	GBR	I A	Limited	Management	100 0	Limited	N	0
00000											Ownership,		L 1111 ( 00		
										Atrium Underwriting Holdings	Board,		Enstar Group		
00000		. 00000					Atrium 6 Limited	GBR	I A	Limited	Management		Limited	N .	0
										Atrium Underwriting Holdings	Ownership, Board,		Enstar Group		
00000		. 00000					Atrium 7 Limited	GBR	IA	Limited	Management	100 0	Limited	N	0
00000											Ownership,		L 1111 COU		
										Atrium Underwriting Holdings	Board,		Enstar Group		
00000		. 00000					Atrium 8 Limited	GBR	I A	Limited	Management		Limited	N .	0
1										Atrium Underwriting Heldinge	Ownership,		Enstar Group		
00000		. 00000					Atrium 9 Limited	GBR	IA	Atrium Underwriting Holdings Limited	Board, Management	100 0	Limited	N	0
00000											Ownership,		L 1111 COU		
1										Atrium Underwriting Holdings	Board,		Enstar Group		
00000		. 00000					Atrium 10 Limited	GBR	I A	Limited	Management		Limited	N .	0
											Ownership, Board.		Enstar Group		
00000		. 00000					Atrium Nominees Limited	GBR	IA	Atrium Group Services Limited		100 0	Limited.	N	0
00000											Ownership,		E 1111 1 00		
i i										Atrium Underwriting Holdings	Board,		Enstar Group		
00000		. 00000					609 Capital Limited	GBR	I A	Limited	Management		Limited	N .	0
											Ownership, Board,		Enstar Group		
04725	Enstar Grp	00000	36-4769080				Enstar Life (US), Inc	DE	NIA	Pavonia Holdings (US), Inc	Management	100 0	Limited	N	0
04720			00 4700000								Ownership,		E 1111 COU		
											Board,		Enstar Group		
00000		. 00000					Cavello Bay Holdings Limited	BMU	NIA	Kenmare Holdings Ltd	Management		Limited	N .	0
											Ownership, Board,		Enstar Group		
00000		. 00000					Cavello Bay Reinsurance Limited.	BMU	I A.	Cavello Bay Holdings Limited.	Management	100 0	Limited	N	0
							a suverie bay norman and Emirita.				Ownership,				
1							Hong Kong Reinsurance Company				Board,		Enstar Group		
00000		. 00000					Limited	HKG	I A	Kenmare Holdings Ltd	Management		Limited	N.	0

1	2	3	4	5	6	7	8	9	10	11	12	13	14	15	16
						Name of					Type of Control				
						Securities Exchange if			Relationship		(Ownership, Board,	If Control is		Is an SCA	
		NAIC				Publicly	Names of		to		Management,	Ownership		Filing	
Group		Company	ID	Federal		Traded (U.S. or	Parent, Subsidiaries	Domiciliary	Reporting	Directly Controlled by	Attorney-in-Fact.	Provide	Ultimate Controlling	Required?	
Code	Group Name	Code	Number	RSSD	CIK	International)	or Affiliates	Location	Entity	(Name of Entity/Person)		Percentage	Entity(ies)/Person(s)	(Y/N)	*
											Ownership,		Easter Oran		
00000		00000					East Point Reinsurance Company of Hong Kong Limited	HKG	IA	Kenmare Holdings Ltd	Board, Management	100.0	Enstar Group Limited	N	0
00000								ЛКО	I A	Reminare Horurnys Ltu.	Ownership,	1			0
											Board.		Enstar Group		
00000		00000					KaylaRe Holdings Ltd	BMU	NIA	Kenmare Holdings Ltd	Management		Limited	N	0
											Ownership,				
00000		00000					Kaula Daulatal	DMU	1.4	Karda Da Hadaliana data	Board,	100.0	Enstar Group		0
00000		00000					KaylaRe Ltd	BMU	I A	KaylaRe Holdings Ltd	. Management Ownership,		Limited	N	0
											Board,		Enstar Group		
00000		00000					Arden Reinsurance Company Ltd	BMU	NIA	Northshore Holdings Limited	Management		Limited	N	0
										0	Ownership,				
							StarStone Corporate Capital 2			StarStone Insurance Bermuda	Board,		Enstar Group		
00000		00000					Ltd	GBR	NIA	Limited	. Management		Limited	N	0
										StarStone Insurance Bermuda	Ownership, Board,		Enstar Group		
00000		00000					StarStone Underwriting Limited	GBR		Limited	Management.	100 0	Limited	N	0
											Ownership,		21111100		
							StarStone Corporate Capital			StarStone Insurance Bermuda	Board,		Enstar Group		
00000		00000					Limited	IRL	NIA	Limited	. Management		Limited	N	0
							CharChara Consider Consider 4			CtarCtara Incurrence Dermude	Ownership,		Factor Crown		
00000							StarStone Corporate Capital 4 Limited	GBR		StarStone Insurance Bermuda Limited	Board, Management	100.0	Enstar Group Limited	N	0
00000											Ownership,	1			0
							StarStone Corporate Capital 5			StarStone Insurance Bermuda	Board,		Enstar Group		
00000		00000					Limited	GBR	NIA	Limited	Management		Limited	N	0
											Ownership,				
00000		00000					StarStone Corporate Capital 1 Limited			StarStone Insurance Bermuda Limited	Board, Management	100.0	Enstar Group Limited	N	0
							L I III I CO				Ownership,				0
							Torus Bermuda Intermediaries			StarStone Insurance Bermuda	Board,		Enstar Group		
00000		00000					Ltd.	BMU		Limited	Management		Limited	N	0
											Ownership,				
00000		00000					Tanua Danmuda Camulana Limitad	DMU		StarStone Insurance Bermuda	Board,	100 0	Enstar Group		
00000		00000					Torus Bermuda Services Limited	BMU	NIA	Limited	. Management Ownership,		Limited	N	0
										StarStone Insurance Bermuda	Board,		Enstar Group		
00000		00000					StarStone Insurance SE	GBR		Limited.	Management		Limited	N	
											Ownership,				
							StarStone Insurance Bermuda			StarStone Specialty Holdings	Board,		Enstar Group		
00000		00000					Limited	BMU	UDP	Ltd	Management		Limited	N	0
										StarStone Insurance Bermuda	Ownership, Board.		Enstar Group		
00000		00000					StarStone Insurance Europe AG	LIE	IA	Limited.	. Management	100 0	Limited	N	0
								······		Limit tou					

1	2	3	4	5	6	7	8	9	10	11	12	13	14	15	16
						Name of					Type of Control				
						Securities			D. L. P. L. L.		(Ownership,	16 0 1 1 1 1			
		NAIC				Exchange if Publicly	Names of		Relationship to		Board, Management,	If Control is Ownership		Is an SCA Filing	
Group		Company	v ID	Federal		Traded (U.S. or	Parent, Subsidiaries	Domiciliary	Reporting	Directly Controlled by	Attorney-in-Fact,	Provide	Ultimate Controlling		
Code	Group Name	Code	Number	RSSD	CIK	International)	or Affiliates	Location	Entity	(Name of Entity/Person)	Influence, Other)		Entity(ies)/Person(s)		*
										(**************************************	Ownership,	l			
										StarStone Insurance Bermuda	Board,		Enstar Group		
00000							StarStone Finance Limited	GBR	UDP	Limited	Management		Limited	N	0
											Ownership,				
											Board,		Enstar Group		
00000		00000	26-3792997				StarStone US Holdings Inc	DE	UDP	StarStone Finance Limited	Management		Limited	N	0
							Torus Specialty Insurance				Ownership,				
00000		00000					Company Escritorio de	554			Board,		Enstar Group		0
00000		00000					Representagao no Brasil Ltda	BRA	NIA	StarStone US Holdings Inc	Management	0.0	Limited	N	0
							Torus Specialty Insurance				Ownership,		Frankan Crawn		
00000							Company Escritorio de Representagao no Brasil Ltda	BRA	NIA	StarStone Specialty Insurance	Board, Management	100 0	Enstar Group Limited	N	0
00000							Representagao no Brasti Lida	ВКА	NTA	Company	Ownership,		Limited	N	D
							StarStone Specialty Insurance				Board.		Enstar Group		
04725	Enstar Grp	. 44776					Company	DE	IA	StarStone US Holdings Inc	Management	100 0	Limited	v	0
04723								⊅∟			Ownership.				0
							StarStone National Insurance			StarStone Specialty Insurance			Enstar Group		
04725	Enstar Grp	25496	95-1429618				Company	DE	IA	Company	Management	100 0	Limited	N	0
01120		20100					company			company	Ownership,		E finit cod	1	
											Board,		Enstar Group		
00000							StarStone US Services, Inc	NJ	NIA	StarStone US Holdings Inc	Management		Limited.	N	0
							···· · · · · · · · · · · · · · · · · ·				Ownership,				
							StarStone US Intermediaries				Board,		Enstar Group		
00000							Inc	NJ	NIA	StarStone US Services, Inc	Management		Limited	N	0
											Ownership,				
							StarStone Insurance Services			StarStone Insurance Bermuda	Board,		Enstar Group		
00000		00000					Limited	GBR	I A	Limited	Management		Limited	N	0
											Ownership,				
00000		00000					StarStone Underwriting	4110		StarStone Insurance Services	Board,	400.0	Enstar Group		0
00000		00000					Australia PTY	AUS	I A	Limited	. Management		Limited	N	0
										StarStone Insurance Services	Ownership, Board.		Enstar Group		
00000							Objective Underwriting Limited	HKG		Limited	Management	28 5	Limited	N	Λ
00000	·		-								Ownership.				0
										StarStone Insurance Services	Board,		Enstar Group		
00000							Vander Haeghen & Co SA	BEL	NIA	Limited	Management	100 0	Limited	N	Λ
		1						·····			Ownership,	1			
										StarStone Insurance Services	Board,		Enstar Group		
00000			<u> </u>				Arena SA	BEL	NIA	Limited	Management		Limited	ΝΝ	0
											Ownership,				
							Poseidon Insurance Co Pty Ltd				Board,		Enstar Group		
00000		00000					in liquidation	AUS	I A	Kenmare Holdings Ltd	Management		Limited	N	0
										-	Ownership,				
											Board,		Enstar Group		
00000							Point Bay Insurance Limited	IMN	I A	Kenmare Holdings Ltd	Management		Limited	N	0

1	2	3	4	5	6	7	8	9	10	11	12	13	14	15	16
						Name of					Type of Control				
						Securities Exchange if			Relationship		(Ownership, Board,	If Control is		Is an SCA	
		NAIC				Publicly	Names of		to	, 	Management,	Ownership		Filing	
Group		Company	ID	Federal		Traded (U.S. or	Parent, Subsidiaries	Domiciliary	Reporting	Directly Controlled by	Attorney-in-Fact,	Provide	Ultimate Controlling		
Code	Group Name	Code	Number	RSSD	CIK	International)	or Affiliates	Location	Éntity	(Name of Entity/Person)		Percentage	Entity(ies)/Person(s)	(Ý/N)	*
											Ownership,		Frank and Annual		
00000		00000					North Bay Holdings Limited	BMU	NIA	Kenmare Holdings Ltd	Board, Management	50.0	Enstar Group Limited	N	0
00000		00000					INOT CIT Day HOTOTOTINGS ETHILTED	DIVIU	NIA	Reminare norurings Ltu.	Ownership,				0
											Board,		Enstar Group		
00000		00000					Alpha Insurance SA	BEL	I A	Harper Holdings SARL	Management		Limited	N .	0
											Ownership,				
00000		00000					Alpha Insurance SA	BEL	IA	Cavello Bay Holdings Limited.	Board, Management	1.0	Enstar Group Limited	N	0
00000		00000						DLL		Caverio Day norunigs Eninted.	Ownership,				0
							Monument Insurance Group				Board,		Enstar Group		
00000		00000					Limited	BMU	I A	Kenmare Holdings Ltd	Management		Limited	N .	0
											Ownership,				
00000		00000					Monument Midco Limited	BMU	IA	Monument Insurance Group Limited	Board, Management	100.0	Enstar Group Limited	N	0
00000		00000					Imonument widdo Limited	DIVIU	I A		Ownership,				0
											Board,		Enstar Group		
00000		00000					Monument Finco Limited	КҮ	I A	Monument Midco Limited	Management		Limited	N .	0
											Ownership,				
00000		00000					Monument Re Limited	BMU	IA	Monument Finco Limited	Board,		Enstar Group Limited		0
00000		00000						DIVIU	I A		Management Ownership,				
											Board,		Enstar Group		
00000		00000					Monument Assurance DAC	IRL	I A	Monument Re Limited	Management		Limited	N .	0
											Ownership,				
00000		00000					Monument Insurance DAC	IRL	I A	Monument Assurance DAC	Board, Management	100.0	Enstar Group Limited	N	0
00000		00000						IKL	I A	MOTUMETT ASSUTATCE DAL	Ownership,				
											Board,		Enstar Group		
00000		00000	45-0587344				Dana Companies LLC	VA	NIA	Enstar Holdings (US) Inc	Management		Limited	N .	0
											Ownership,				
00000		00000	06-1176572				Resource Development Gas Partners 1986–1 L.P.	СТ	NIA	EFMG LLC	Board, Management	20.3	Enstar Group Limited	N	0
00000		00000	00-11/03/2				IT AT LITETS 1900-1 L.F		NIM		Ownership,				
											Board,		Enstar Group		
00000		00000	34 - 1635926				Flight Operations, Inc	DE	NIA	Dana Companies, LLC	Management		Limited	N .	0
											Ownership,				
00000		00000	16-1638371				CP Product, LLC	VA	NIA	Dana Companies, LLC	Board, Management	100.0	Enstar Group Limited	N	0
00000		00000	10-10303/1				UGF FIUUUGI, LLU	VA	JNTA	Dana Companies, LLC	Ownership,			N	
											Board,		Enstar Group		
00000		00000	16 <b>-</b> 1638379				Hose and Tubing Products, LLC	VA	NIA	Dana Companies, LLC	Management		Limited	N .	0
							-				Ownership,				
00000		00000	12 2061467				Painz Wissensin Coskat LLC	DE	N LA	Dana Companies 110	Board,	100 0	Enstar Group		_
00000		00000	13-3061467				Reinz Wisconsin Gasket LLC	DE	NIA	Dana Companies, LLC	Management		Limited	N .	0

1	2	3	4	5	6	7	8	9	10	11	12	13	14	15	16
						Name of Securities					Type of Control (Ownership,				
						Exchange if			Relationship		Board,	If Control is		Is an SCA	
		NAIC				Publicly	Names of		to		Management,	Ownership		Filing	
Group Code	Group Name	Company Code	ID Number	Federal RSSD	СІК	Traded (U.S. or International)	Parent, Subsidiaries or Affiliates	Domiciliary Location	Reporting	Directly Controlled by (Name of Entity/Person)	Attorney-in-Fact, Influence, Other)	Provide	Ultimate Controlling Entity(ies)/Person(s)	Required? (Y/N)	*
Code	Group Name	Code	Number	RSSD	CIK	international)	of Affiliates	Location	Enuty	(Name of Entity/Person)	Ownership,	Percentage	Entity(les)/Person(s)	( ( f / N )	
							Torque-Traction Manufacturing				Board.		Enstar Group		
00000			34-1938661				Technologies LLC.	DE	NIA	Dana Companies, LLC	Management.		Limited	Ν.	0
											Ownership,				
			~~~~~								Board,	100.0	Enstar Group		
00000		00000	38-2962714				.Glacier Vandervell LLC	MI	NIA	Dana Companies, LLC	Management		Limited	N .	0
											Ownership, Board,		Enstar Group		
00000		00000	31-1485053				Dana Atlantic LLC	DE	NIA	Glacier Vandervell LLC	Management	100 0	Limited	N	0
00000											Ownership,		21111100	1	
											Board,		Enstar Group		
00000		00000	06-1043482				BWDAC, Inc	DE	NIA	Dana Companies, LLC	Management		Limited	N .	0
											Ownership,				
00000		00000	06-1043482				BWDAC, Inc	DE	NIA	EFMG LLC.	Board, Management	5.0	Enstar Group Limited	N	0
00000			00-1043402				IDWDAC, INC.	PE			Ownership,				0
											Board,		Enstar Group		
00000			16-1638383				EFMG LLC	VA	NIA	Dana Companies, LLC	Management		Limited	N	0
											Ownership,				
											Board,		Enstar Group		
00000		00000	06-1179038				Friction Material, Inc	МА	NIA	EFMG LLC	Management		Limited	N .	0
											Ownership, Board,		Enstar Group		
00000			06-1248286				Friction, Inc	DE	NIA	Friction Material, Inc	Management	100 0	Limited	N	0
00000			00 12-10200								Ownership,		L 1111 (00		
											Board,		Enstar Group		
00000		00000	06-1121716				Brake Systems, Inc	DE	NIA	Friction, Inc	Management		Limited	N .	0
											Ownership,				
00000			94 - 1529218				EPE, Inc.	CA	NIA	Friction, Inc.	Board, Management	100.0	Enstar Group Limited	N	0
			94-1029210				IEFE, 1110	UA			Ownership,				0
											Board,		Enstar Group		
00000			06-1181144				Prattville Mfg., Inc	DE	NIA	Friction, Inc	Management		Limited	N.	0
							-				Ownership,				
00000		00000					Estation Descent	55	ALL A		Board,	100 0	Enstar Group		
00000		00000					Echlin-Ponce, Inc	DE	NIA	EFMG LLC	Management		Limited	N .	Ω
											Ownership, Board,		Enstar Group		
00000		00000	51-0433617				ERS LLC	VA	NIA	EFMG LLC.	Management.	100 0	Limited	N	0
			0.0100011								Ownership,		tou	1	
											Board,		Enstar Group		
00000		00000	06 - 1188455				United Brake Systems, Inc	DE	NIA	EFMG LLC	Management		Limited	N .	0
											Ownership,		Frank and Annual		
00000							Echlin Argonting S.A.	AR	NLA	Konmara Haldinga Ltd	Board,	00.0	Enstar Group Limited	N	0
00000							Echlin Argentina S.A	Ar	JNTA	Kenmare Holdings Ltd	Management			N .	0

SCHEDULE Y PART 1A – DETAIL OF INSURANCE HOLDING COMPANY SYSTEM

1	2	3	4	5	6	7	8	9	10	11	12	13	14	15	16
						Name of					Type of Control				
						Securities					(Ownership,				
						Exchange if			Relationship		Board,	If Control is		Is an SCA	
		NAIC	15	_		Publicly	Names of	D	to	Discutto Octoberta II. data	Management,	Ownership		Filing	
Group Code	Group Name	Company Code	ID Number	Federal RSSD	CIK	Traded (U.S. or International)	Parent, Subsidiaries or Affiliates	Domiciliary Location	Reporting Entity	Directly Controlled by (Name of Entity/Person)	Attorney-in-Fact,		Ultimate Controlling Entity(ies)/Person(s)	Required? (Y/N)	*
Code	Group Name	Code	Number	R35D	CIK	international)	of Aniliates	Location	Enuty	(Name of Enuty/Person)		Percentage	Enuty(les)/Person(s)	(T/N)	
1 1											Ownership, Board,		Enstar Group		
00000		00000	22-2598656				Lipe Corporation	DE	NIA	EFMG LLC	Management	100 0	Limited	N	0
00000			22-2000000								Ownership,				0
							Lipe Rollway Mexicana S.A. de				Board,		Enstar Group		
00000		00000					C V	MEX	NIA	Kenmare Holdings Ltd	Management	98.4	Limited	N	0
											Ownership,		2 1111 1 0 0		
											Board,		Enstar Group		
00000		00000	62-1141811				Midland Brake, Inc	DE	NIA	EFMG LLC	Management		Limited	N .	0
											Ownership,				
											Board,		Enstar Group		
00000		00000					Enstar Asia Pacific Pty Ltd	AUS	I A	Enstar Asia Holdings Limited.	Management		Limited	N.	0
											Ownership,				
							Malakite Underwriting Partners				Board,		Enstar Group		
00000		00000					Limited	ARE	I A	Limited	Management		Limited	N .	0
											Ownership,		E		
00000		00000					Belmont Run-Off Limited	GBR	IA	Kenmare Holdings Ltd.	Board, Management	100.0	Enstar Group Limited	N	0
00000								GDK	IA	Kenmare Hordings Ltd	Ownership,				0
							Clear Spring PC Acquisition				Board,		Enstar Group		
00000		00000	81-4004263				Corp.	DE	I A	Clear Spring PC Holdings, LLC	Management	100 0	Limited	N	0
00000		00000	01 4004200								Ownership,				
											Board.		Enstar Group		
00000		00000	81-3986786				Clear Spring PC Holdings, LLC	DE	IA		Management	20.0	Limited	N	0
														.	
-															
-												0.0		<u>↓</u>	0
												-		·	
L								1					L	I	

Asterisk Explanation

PART 1 - LOSS EXPERIENCE

			Current Year to Date		4
	Line of Business	1 Direct Premiums Earned	2 Direct Losses Incurred	3 Direct Loss Percentage	Prior Year to Date Direct Loss Percentage
1.	Fire				0.0
2.	Allied lines			0.0	0.0
3.	Farmowners multiple peril			0.0	
4.	Homeowners multiple peril				
5.	Commercial multiple peril		(1,859,583)		
6.	Mortgage guaranty				
8.	Ocean marine				
9.	Inland marine				
10.	Financial guaranty			0.0	
11.1	Medical professional liability -occurrence				
11.2	Medical professional liability -claims made				
12.	Earthquake				
13.	Group accident and health				0.0
14.	Credit accident and health			0.0	0.0
15.	Other accident and health			0.0	0.0
16.	Workers' compensation			0.0	0.0
17.1	Other liability occurrence.			0.0	0.0
17.2	Other liability-claims made				0.0
17.3	Excess Workers' Compensation			0.0	0.0
18.1	Products liability-occurrence			0.0	0.0
18.2	Products liability-claims made			0.0	0.0
	9.2 Private passenger auto liability		(150)	0.0	0.0
10.1,10	9.4 Commercial auto liability		(67)	0.0	0.0
21.	Auto physical damage			0.0	0.0
22.	Auto physical damage Aircraft (all perils)			0.0	0.0
22.	Fidelity			0.0	0.0
23.	5			0.0	0.0
24.	Surety Burglary and theft				0.0
20.	Boiler and machinery			0.0	0.0
27.	Credit			0.0	0.0
20. 29.				0.0	0.0
29. 30.	International				0.0
	Warranty.				
31.	Reinsurance - Nonproportional Assumed Property		······································		XXX
32.	Reinsurance - Nonproportional Assumed Liability				XXX
33.	Reinsurance - Nonproportional Assumed Financial Lines	······		XXX	XXX
34.	Aggregate write-ins for other lines of business	0	0	0.0	0.0
35.	TOTALS	0	(18,388)	0.0	0.0
	ETAILS OF WRITE-INS				
				0.0	
3402					
3403					
3498. St	um. of remaining write-ins for Line 34 from overflow page	0			
3499. To	otals (Lines 3401 through 3403 plus 3498) (Line 34)	0	0	0.0	0.0

PART 2 - DIRECT PREMIUMS WRITTEN

	Line of Business	1 Current Quarter	2 Current Year to Date	3 Prior Year Year to Date
1.	Fire	0		0
2.	Allied lines	0		0
3.	Farmowners multiple peril	0		0
4.	Homeowners multiple peril	0		0
5.	Commercial multiple peril	0		0
6.	Mortgage guaranty	0		0
8.	Ocean marine	0		0
9.	Inland marine	0		0
10.	Financial guaranty	0		0
11.1		0		0
11.2	Medical professional liability-claims made	0		0
12.	Earthquake	0		0
13.	Group accident and health	0		0
14.	Credit accident and health	0		0
15.	Other accident and health	0		0
16.	Workers' compensation	0		0
17.1	Other liability occurrence	Õ		0
17.2	Other liability-claims made	0		0
173	Excess Workers' Compensation	0		0
18.1	Products liability-occurrence. Products liability-claims made. Private passenger auto liability Commercial auto liability	0		0
18.2	Products liability-claims made	Õ		0
19 1 19 2	P Private passenger auto liability	- O		0
19.3.19.4	Commercial auto liability	0		0
21.	Auto physical damage	0		0
22.	Aircraft (all perils)	0		0
23.	Fidelity	0		0
24.	Surety	0		0
26.	Burglary and theft	0 0		0
27.	Boiler and machinery	0 0		0
28.	Credit			0 N
20.	International	0 0		0
30.				
31.	Warranty Reinsurance - Nonproportional Assumed Property		ХХХ.	ХХХ
32.	Reinsurance - Nonproportional Assumed Property			ХХХ.
33.	Reinsurance - Nonproportional Assumed Financial Lines		ХХХ	ХХХ
33. 34.	Aggregate write-ins for other lines of business		۸۸۸ ۸	
		0	0	0
35.	TOTALS TAILS OF WRITE-INS	0	0	0
	AILS OF WRITE-INS			
3498. Sum	n. of remaining write-ins for Line 34 from overflow page	0	0	0
	als (Lines 3401 through 3403 plus 3498) (Line 34)	n N	0 0	0

PART 3 (000 omitted)

LOSS AND LOSS ADJUSTMENT EXPENSE RESERVES SCHEDULE

	1	2	3	4	5	6	7	8	9	10	11	12	13
Years in Which Losses Occurred	Prior Year-End Known Case Loss and LAE Reserves	Prior Year-End IBNR Loss and LAE Reserves	Total Prior Year-End Loss and LAE Reserves (Cols. 1 + 2)	2017 Loss and LAE Payments on Claims Reported as of Prior Year-End	2017 Loss and LAE Payments on Claims Unreported as of Prior Year-End	Total 2017 Loss and LAE Payments (Cols. 4 + 5)	Q.S. Date Known Case Loss and LAE Reserves on Claims Reported and Open as of Prior Year End	Q.S. Date Known Case Loss and LAE Reserves on Claims Reported or Reopened Subsequent to Prior Year End	Q.S. Date IBNR Loss and LAE Reserves	Total Q.S. Loss and LAE Reserves (Cols.7 + 8 + 9)	Prior Year-End Known Case Loss and LAE Reserves Developed (Savings)/ Deficiency (Cols. 4 + 7 minus Col. 1)	Prior Year-End IBNR Loss and LAE Reserves Developed (Savings)/ Deficiency (Cols. 5 + 8 + 9 minus Col. 2)	Prior Year-End Total Loss and LAE Reserve Developed (Savings)/ Deficiency (Cols. 11 + 12)
1. 2014 + Prior					0			0				(2,097)	
2. 2015			0			0				0	0	0	0
3. Subtotals 2015 + prior	13,727				0	670	15,339	0		45,963	2,282	(2,097)	
4. 2016			0			0				0	0	0	0
5. Subtotals 2016 + prior	13,727		46,448	670	0	670		0		45,963	2,282	(2,097)	
6. 2017		XXX	xxx			0	XXX			0	xxx	XXX	XXX
7. Totals	. 13,727	32,721	46,448	670	0	670	15,339	0	30,624	45,963	2,282	(2,097)	185
Prior Year-End 8. Surplus As Regards Policy- holders	- 56,730										Col. 11, Line 7 As % of Col. 1, Line 7	Col. 12, Line 7 As % of Col. 2, Line 7	Col. 13, Line 7 As % of Col. 3, Line 7
											1. 16.6	2. (6.4)	
													Col. 13, Line 7 Line 8
													4. 0.3

SUPPLEMENTAL EXHIBITS AND SCHEDULES INTERROGATORIES

The following supplemental reports are required to be filed as part of your statement filing. However, in the event that your company does not transact the type of business for which the special report must be filed, your response of **NO** to the specific interrogatory will be accepted in lieu of filing a "NONE" report and a bar code will be printed below. If the supplement is required of your company but is not being filed for whatever reason enter **SEE EXPLANATION** and provide an explanation following the interrogatory questions.

		Response
1.	Will the Trusteed Surplus Statement be filed with the state of domicile and the NAIC with this statement?	NO
2.	Will Supplement A to Schedule T (Medical Professional Liability Supplement) be filed with this statement?	NO
3.	Will the Medicare Part D Coverage Supplement be filed with the state of domicile and the NAIC with this statement?	NO
4.	Will the Director and Officer Insurance Coverage Supplement be filed with the state of domicile and the NAIC with this statement?	NO

Explanation:

- 1.
- 2.
- 3.
- 0.
- 4.

Bar Code:

OVERFLOW PAGE FOR WRITE-INS

PQ003 Additional Aggregate Lines for Page 03 Line 25. *LIAB

		Prior Year
2504. AUCUUNIS PATADLE		0
2505. OTHER LIABILITIES		
2506. RETROACTIVE LIABILITIES.	1,734,593	1,619,846
2507 DIRECT PAYABLE FOULTIES & DEPOSITS		0
2508		0
2597. Summary of remaining write-ins for Line 25 from Page 03	(623,051)	1,626,285

PQ004 Additional Aggregate Lines for Page 04 Line 14. *STMTINCOME

	1	2	3
	Current Year	Prior Year	Prior Year Ended
	to Date	to Date	December 31
1404. BAD DEBT - REINSURANCE		0	
1405		0	0
1406.		0	0
1407		0	0
1408.		0	0
1497. Summary of remaining write-ins for Line 14 from Page 04	(395,000)	0	765,000

SCHEDULE A – VERIFICATION

Real Estate

	1 Year To Date	2 Prior Year Ended December 31
1. Book/adjusted carrying value, December 31 of prior year	0	0
2. Cost of acquired:		
Cost of acquired: 2.1 Actual cost at time of acquisition		0
2.2 Additional investment made after acquisition		0
3. Current year change in encumbrances		
4. Total gain (loss) on disposals		
5. Deduct amounts received on disposals		
6. Total foreign exchange change in book/adjusted carrying value		0
7. Deduct current year's other-than-temporary impairment recognized		0
8. Deduct current year's depreciation		0
 Book/adjusted carrying value at the end of current period (Lines 1+2+3+4-5+6-7-8). 	0	0
10. Deduct total nonadmitted amounts	0	0
11. Statement value at end of current period (Line 9 minus Line 10)	0	0

SCHEDULE B – VERIFICATION

Mortgage Loans		
	1	2
		Prior Year Ended
	Year To Date	December 31
1. Book value/recorded investment excluding accrued interest, December 31 of prior year	0	0
2. Cost of acquired:	-	
2.1 Actual cost at time of acquisition		0
2.2 Additional investment made after acquisition		()
3. Capitalized deferred interest and other		0
4. Accrual of discount		0
 Capitalized deferred interest and other. Accrual of discount. Unrealized valuation increase (decrease). Total gain (loss) on disposals. Deduct amounts received on disposals. 		0
6. Total gain (loss) on disposals		0
7. Deduct amounts received on disposals		0
 Deduct amortization of premium and mortgage interest points and commitment rees. 		
 9. Total foreign exchange change in book value/recorded investment excluding accrued interest 10. Deduct current year's other-than-temporary impairment recognized 		0
10. Deduct current year's other-than-temporary impairment recognized.		0
11. Book value/recorded investment excluding accrued interest at end of current period (Lines 1+2+3+4+5+6-7-		
8+9-10)	0	0
12. Total valuation allowance		0
13. Subtotal (Line 11 plus Line 12)		0
14. Deduct total nonadmitted amounts	0	0
15. Statement value at end of current period (Line 13 minus Line 14)	0	0

SCHEDULE BA – VERIFICATION

Other I	ong-Term	Invested	Assets

	1	2
	Year To Date	Prior Year Ended December 31
1. Book/adjusted carrying value, December 31 of prior year	17,505,537	5,324,010
2. Cost of acquired:		
2.1 Actual cost at time of acquisition		
2.1 Actual cost at time of acquisition		1,971,148
3. Capitalized deferred interest and other		0
4. ACCIUAL OT DISCOURT		0
5. Unrealized valuation increase (decrease)		
6. Total gain (loss) on disposals.		
7. Deduct amounts received on disposals	588.667	519.669
8. Deduct amortization of premium and depreciation		0
 Deduct current year's other-than-temporary impairment recognized. Book/adjusted carrying value at end of current period (Lines 1+2+3+4+5+6-7-8+9-10). 		0
10. Deduct current year's other-than-temporary impairment recognized		0
11. Book/adjusted carrying value at end of current period (Lines 1+2+3+4+5+6-7-8+9-10)		
12. Deduct total nonadmitted amounts		0
13. Statement value at end of current period (Line 11 minus Line 12)	17,215,204	17,505,537

SCHEDULE D – VERIFICATION

Bonds and Stocks

	1	2
		Prior Year Ended
	Year To Date	December 31
1. Book/adjusted carrying value of bonds and stocks, December 31 of prior year	152,465,157	
2. Cost of bonds and stocks acquired	11,269,215	
3. Accrual of discount		63,606
4. Unrealized valuation increase (decrease)		
5. Total gain (loss) on disposals		
6. Deduct consideration for bonds and stocks disposed of		
7. Deduct amortization of premium		
8. Total foreign exchange change in book/adjusted carrying value		0
9. Deduct current year's other-than-temporary impairment recognized		0
10. Book/adjusted carrying value at end of current period (Lines 1+2+3+4+5-6-7+8-9)		
11. Deduct total nonadmitted amounts	0	0
12. Statement value at end of current period (Line 10 minus Line 11)	143,496,532	152,465,157

SCHEDULE D - PART 1B

Showing the Acquisitions, Dispositions and Non-Trading Activity During the Current Quarter for all Bonds and Preferred Stock by NAIC Designation

NAIC Designation	1 Book/Adjusted Carrying Value Beginning of Current Quarter	2 Acquisitions During Current Quarter	arter for all Bonds and Pre 3 Dispositions During Current Quarter	4 Non-Trading Activity During Current Quarter	5 Book/Adjusted Carrying Value End of First Quarter	6 Book/Adjusted Carrying Value End of Second Quarter	7 Book/Adjusted Carrying Value End of Third Quarter	8 Book/Adjusted Carrying Value December 31 Prior Year
BONDS								
1. NAIC 1 (a)	125 , 522 , 060	27 , 535 , 283		(3,983,839)	120 , 222 , 912	0	0	
2. NAIC 2 (a)		1 , 419 , 437	<u>5</u> ,458,411			0	0	
3. NAIC 3 (a)						0	0	
4. NAIC 4 (a)	0				0	0	0	0
5. NAIC 5 (a)	0				0	0	0	0
6. NAIC 6 (a)	0				0	0	0	0
7. Total Bonds	157,070,667	28,954,719	34,309,002	(3,424,348)	148,292,035	0	0	157,070,666
PREFERRED STOCK								
8. NAIC 1	0				0	0	0	0
9. NAIC 2	0				0	0	0	0
10. NAIC 3	0				0	0	0	0
11. NAIC 4	0				0	0	0	0
12. NAIC 5	0				0	0	0	0
13. NAIC 6	0				0	0	0	0
14. Total Preferred Stock	0	0	0	0	0	0	0	0
15. Total Bonds & Preferred Stock	157,070,667	28,954,719	34,309,002	(3,424,348)	148,292,035	0	0	157,070,666

SCHEDULE DA - PART 1

Short-Term Investments

	1	2	3	4	5
					Paid for Accrued
	Book/Adjusted			Interest Collected	Interest
	Carrying Value	Par Value	Actual Cost	Year To Date	Year To Date
9199999	4,813,744	xxx	4,813,743	1	

SCHEDULE DA - VERIFICATION

Short-Term Investments

		1	2
		Year To Date	Prior Year Ended December 31
1.	Book/adjusted carrying value, December 31 of prior year		7 ,235 ,024
	Cost of short-term investments acquired		
3.	Accrual of discount	8	5,076
4.	Unrealized valuation increase (decrease)	(588)	
5.	Total gain (loss) on disposals		1,033
6.	Deduct consideration received on disposals	0	
7.	Deduct amortization of premium		
8.	Total foreign exchange change in book/adjusted carrying value		0
9.	Deduct current year's other-than-temporary impairment recognized		0
10.	Book/adjusted carrying value at end of current period (Lines 1+2+3+4+5-6-7+8-9)	4,813,744	4,622,031
11.	Deduct total nonadmitted amounts		0
12.	Statement value at end of current period (Line 10 minus Line 11)	4,813,744	4,622,031

Schedule DB - Part A - Verification

Schedule DB - Part B - Verification

Schedule DB - Part C - Section 1

Schedule DB - Part C - Section 2

Schedule DB - Verification

SCHEDULE E - VERIFICATION

(Cash Equivalents)

		1 Year To Date	2 Prior Year Ended December 31
1.	Book/adjusted carrying value, December 31 of prior year	0	0
2.	Cost of cash equivalents acquired		
3.	Accrual of discount		
4.	Unrealized valuation increase (decrease)		0
5.	Total gain (loss) on disposals		
6.	Deduct consideration received on disposals		
7.	Deduct amortization of premium		
8.	Total foreign exchange change in book/adjusted carrying value		0
9.	Deduct current year's other than temporary impairment recognized		0
10.	Book/adjusted carrying value at end of current period (Lines 1+2+3+4+5-6-7+8-9)	0	0
11.	Deduct total nonadmitted amounts		0
12.	Statement value at end of current period (Line 10 minus Line 11)	0	0

Schedule A - Part 2

Schedule A - Part 3

Schedule B - Part 2

Schedule B - Part 3

SCHEDULE BA - PART 2 Showing Other Long-Term Invested Assets ACQUIRED AND ADDITIONS MADE During the Current Quarter 2 Location 12 1 5 8 10 11 13 6 7 9 3 4 Name Date Originally Acquired Percentage of Type and Actual Commitment Cost at Time of CUSIP for Additional NAIC Vendor or Additional Investment Amount of of Identification Name or Description City State General Partner Designation Strategy Acquisition Made After Acquisition Encumbrances Investment Ownership 4499999 – Subtotals - Unaffiliated 4599999 – Subtotals - Affiliated ХХХ ХХХ 0 0 0 0 4699999 Totals XXX Ω Ω

SCHEDULE BA - PART 3

Showing Other Long-Term Invested Assets DISPOSED, Transferred or Repaid During the Current Quarter

1	2	Loca	ation	5	6	7	8		Chang	e in Book/Adjı	usted Carrying	g Value		15	16	17	18	19	20
		3	4					9	10	11	12	13	14						
							Book/		Current	Current				Book/Adjusted					
							Adjusted		Vear's	Year's		Total	Total	Carrying					
							Carrying	Unrealized	(Depreciation)	Other Than	Capitalized	Change	Foreign	Value		Foreign	Realized	Total	
					Date		Value Less	Valuation	or	Temporary	Deferred	in	Exchange	Less		Exchange	Gain	Gain	
CUSIP	Name or			Name of Purchaser or	Originally	Disposal	Encumbrances		(Amortization)/	Impairment	Interest		Change in	Encumbrances		Gain (Loss)	(Loss) on		Investment
Identification	Description	City	State	Nature of Disposal	Acquired	Date	Prior Year	(Decrease)	Accretion	Recognized	and Other	(9+10-11+12)	B./A.C.V.	on Disposal	Consideration	on Disposal	Disposal	Disposal	Income
Joint, Partnership or L	imited Liability Company Interests that h	ave the Underlying Cha	aracteristics - Other - Una	affiliated															
000000-00-0	. GOLDMAN SACHS VINTAGE FUND VI	New York	NY	Goldman Sachs Vintage Fund VI							(97,941)	(97,941)			498,475		6,615	6,615	
	VARADERO ALTERNATIVE FIXED INCOME,			Varadero Alternative Fixed Income,															
000000-00-0	L.P	Chicago	1L	L.P.	09/30/2016						(120)	(120)						0	
2199999 - Joint, Partn	nership or Limited Liability Company Inter	rests that have the Und	erlying Characteristics -	Other - Unaffiliated			0	0	0	0	(98,061)	(98,061)	0	0		0	6,615	6,615	0
4499999 - Subtotal	ls - Unaffiliated						0	0	0	0	(98,061)	(98,061)	0	0	588.667	0	6.615	6.615	0
4599999 - Subtotal							0	0	0	0	0	0	0	0	0	0	0	0	0
4699999 Totals							0	0	0	0	(98,061)	(98,061)	0	Û	588.667	0	6.615	6.615	0

SCHEDULE D - PART 3

Show All Long-Term Bonds and Stock Acquired During the Current Quarter

1 CUSIP Identification Bonds - U.S. Governments	2 Description	3	4	5	6	7	8	9	10 NAIC
Identification Bonds - U.S. Governments	Description	Franker							
Identification Bonds - U.S. Governments	Description	Familia							
Identification Bonds - U.S. Governments	Description	Familia							Designation or
Bonds - U.S. Governments	Description	F a mailana			Number of	Actual		Paid for Accrued	Market
		Foreian I	Date Acquired	Name of Vendor	Shares of Stock	Cost	Par Value	Interest and Dividends	Indicator (a)
	Ŷ			DEUTSCHE BANK SECURITIES, INC.			.300,000	2.503	1 1
912828-H4-5 UNITED STATES TREASU	Ŷ			Citigroup (SSB)			.306.036	372	
912828-WG-1 UNITED STATES TREASU	Υ			Citigroup (SSB) MORGAN STANLEY CO			.590,000	4,951	
0599999 - Bonds - U.S. Government						1,199,305	1,196,036	7,826	ХХХ
Bonds - All Other Governments					I	, ,,,,,,,	, , , , , , , , , , , , , , , , , , , ,	,,	
	R RECONSTRUCTION AN		01/18/2017	BONY MELLON/BMO CAP MKTS					
1099999 - Bonds - All Other Govern	nents					745,928	750,000	0	XXX
Bonds - U.S. Special Revenue							· · ·		
				PERSHING DIV OF DLJ SEC LNDING.					1 1
31307N-E3-4 FH J31954 - RMBS				MORGAN STANLEY CO		473.318	450,779	1.139	
313382-AX-1 FEDERAL HOME LOAN BAI	KS			WELLS FARGO SECURITIES LLC.			.600,000		
3199999 - Bonds - U.S. Special Rev	nue and Special Assessment and al	II Non-Guarantee	d Obligations of Ac	gencies and Authorities of Governments and Their Political Subdiv	visions	1,467,686	1.448.855	1.942	ХХХ
Bonds - Industrial and Miscellaneous (Ur			<u> </u>			, . ,	, ,,		
023761-AA-7 AMERICAN AIRLINES IN	,		01/04/2017	CREDIT SUISSE SECURITIES (USA)			375.000		1FE
	IT CORP.			MERRILL LYNCH PIERCE FENNER			.470,000		1FE
084670-BJ-6 BERKSHIRE HATHAWAY II	C		01/13/2017	Goldman Sachs		406.732	400,000	5.267	1FE
166764-BG-4 CHEVRON CORP				PERSHING DIV OF DLJ SEC LNDING			.500,000		1FE
20030N-BR-1 COMCAST CORP			01/05/2017	Goldman Sachs			.750,000	7,391	1FE
			01/13/2017	US BANCORP INVESTMENTS INC.			.750,000		1FE
			03/02/2017	JP MORGAN SECURITIES INC.					2FE
			01/13/2017	US BANCORP INVESTMENTS INC.			.850,000		1FE
45866F - AC - 8. INTERCONTINENTAL EXC	ANGE INC		01/13/2017	BB&T SECURITIES, LLC.					
				MORGAN STANLEY CO			.500,000	4,073	1FE
				JP MORGAN SECURITIES INC.		.524.055	.525.000	· · · · · · · · · · · · · · · · · · ·	1FE
718172-AL-3 PHILIP MORRIS INTERN	TIONAL INC			WELLS FARGO SECURITIES LLC		708.652	700,000	3.609	
92343V-DM-3VERIZON COMMUNICATION	S INC.			Unknown				5,176	2FE
3899999 - Bonds - Industrial and Mis	cellaneous (Unaffiliated)		•			7,856,297	7,793,963	50,069	XXX
8399997 - Subtotals - Bonds - Part 3	,					11,269,215	11,188,854	59,837	ХХХ
8399999 - Subtotals - Bonds						11,269,215	11,188,854	59,837	ХХХ
9999999 Totals						11,269,215	XXX	59.837	ХХХ

(a) For all common stock bearing the NAIC market indicator "U" provide: the number of such issues

SCHEDULE D - PART 4

Show All Long-Term Bonds and Stock Sold, Redeemed or Otherwise Disposed of During the Current Quarter

1	2 3	4	5	6	7		9	10	Jiu, Redeeme	Change in F	Book/Adjusted Ca			16	17	18	19	20	21	22
1 '	2 3	' -	3	0	'	ľ	5	10						- '`	17	10	15	20	21	22
									11	12	13	14	15							
	F	:								12	10	1 1 1	10							NAIC
																				Desig-
											Current Year's			Book/				Bond		nation
								Prior Year	Unrealized		Other Than		Total Foreign	Adjusted	Foreign			Interest/Stock	Stated	or
CUSIP				Number of				Book/Adjusted	Valuation	Current Year's	Temporary	Total Change in		Carrying Value	Exchange Gain	Realized Gain	Total Gain	Dividends	Contractual	
Identi-		Disposal		Shares of				Carrying	Increase/	(Amortization)/	Impairment	B./A.C.V.	Change in	at	(Loss) on	(Loss) on	(Loss) on	Received	Maturity	Indicator
fication	Description n	Date	Name of Purchaser	Stock	Consideration	Par Value	Actual Cost	Value	(Decrease)	Accretion	Recognized	(11+12-13)	B./A.C.V.	Disposal Date	Disposal	Disposal	Disposal	During Year	Date	(a)
	.S. Governments			1		1			()			(
	2 GN 595461 - RMBS		Paydown				735			(4)		(4))			0	0	6	11/15/2032	1
36200B-3W-5	5 GN 596713 - RMBS		Paydown			232	248	233		(1)		(1)	(0	(1	11/15/2032	1
36200B-6C-6	6. GN 596767 - RMBS		Paydown							(3)		(3))					1	12/15/2032.	2
36200B-6N-2	2. GN 596777 - RMBS	03/01/2017	Paydown							0		0					0	4	12/15/2032	
36200B-BZ-9	9 GN 595956 - RMBS	03/01/2017	Paydown							0		0				0	0	1	12/15/2032.	
36200D-2B-8 36200E-HZ-7		03/01/201703/01/2017	Paydown Paydown														l		11/15/2032.	
36200E-HZ-7										(3)		(0)	(1	06/15/2032.	
36201P-5K-7	7 GN 589550 - RMBS		Paydown		16	16	17	16		0		0	/	16		0	0	0	12/15/2032	1
36201S-NW-5	5. GN 591805 - RMBS	03/01/2017	Paydown.																12/15/2032.	2
36201V-WZ-	1 GN 594764 - RMBS	03/01/2017	Paydown			6		6		0		0				0		0	12/15/2032	2
36202D-XD-8	8 G2 003376 - RMBS	03/01/2017	Paydown			1,989		2,996								0	Q		04/20/2033.	
36202D-ZC-8 36202E-XB-0		03/01/2017 03/01/2017								(6)		(6)	(.+	+Ç	34	09/20/2018	
36202E-XB-0 36202E-XS-3			Paydown Paydown			9,004 							(l		11/20/2023. 11/20/2038.	
36202E-X3-	1 G2 004299 - RMB5		Paydown							(13)		(13)	(0	r	17	11/20/2038	1
36203L -F8-0	0 GN 352191 - RMBS	03/01/2017	Paydown.					640		(10)		(2)	<u>.</u>					4	05/15/2023.	
36203L-SH-6	6. GN 352520 - RMBS	03/01/2017	Paydown.							(1))	260		0		2	11/15/2023.	3
36203N-6T-0	0GN 354682 - RMBS	03/01/2017	Paydown		1,499			1,511		(12)		(12))	1,499		0		10	11/15/2023	
36204K-FG-3	3 GN 371967 - RMBS 5 GN 418834 - RMBS		Paydown									(61))	6,838					11/15/2023.	
36206K-HK-) GN 418834 - RMBS		Paydown					112 147		0		0					L		03/15/2029	
36208C - FW - 2 36208Y - C6 - 4		03/01/201703/01/2017	Paydown Paydown				213			(2)		(2)					U	1	08/15/2028. 02/15/2029.	
36209F-CW-7	7. GN 469985 - RMBS		Paydown					514		(4)		(4)	{					3	02/15/2029	1
36209H-4E-2					435	435				(5)		(5)	<u> </u>	.435			0	2	04/15/2029	
36210F-D9-4	4 GN 490728 - RMBS	03/01/2017	Paydown							(3)		(3))						10/15/2028	3 1
36212D-5G-0	0GN 531047 - RMBS	03/01/2017	Paydown					5,167		(30)		(30))				Q		11/15/2032.	
36213A-CC-6	6 GN 548267 - RMBS		Paydown			4		4		0		0						00	01/15/2032	
36213E-3U-8 36213J-DP-7		03/01/2017 03/01/2017	Paydown.							(1)		(1))					0	06/15/2032.	
36294N-SC-3			Paydown Paydown		4.379					(28)		(28)		4,379		0		20	06/15/2031	
36294S-Y2-7			Paydown.		2.902	1 818	2 964			(7)		(20)	(2,902			0	13	05/15/2022	· 1
	9. GN 676699 - RMBS		Pavdown									(103)	<u> </u>				0		02/15/2023	
	1 GN 680604 - RMBS	03/01/2017	Paydown.)						12/15/2022	
36296K-K8-4	4 GN 693419 - RMBS	03/01/2017								(106))			0	0		06/15/2023.	
36296X -DV -3		03/01/2017	Paydown							(40)		(40))	6,518 23,797					11/15/2023	
38374L-5G-2 38378B-7C-7			Paydown Paydown							(53)		(03))						02/20/2034.	
912828-H9-4		03/06/2017	MORGAN STANLEY CO		699,754					13		13)3,925	02/15/2018	. 1
912828-HA-	1 UNITED STATES TREASURY	03/06/2017	JP MORGAN SECURITIES INC		1,307,136	1,285,000	1,297,448	1,285,959)	1,285,697			21,439		08/15/2017.	1
912828-NR-7	7 UNITED STATES TREASURY	03/06/2017	VARIOUS)			1,367			07/31/2017	
0599999	9 - Bonds - U.S. Governments			•	3,061,489	3,023,392	3,095,360	3,041,346	0	(2,481)	0	(2,481)) 0	3,038,864	0	22,625	22,625	49,876	XXX	XXX
	II Other Governments										-		-		-				-	
683234-C5-5	5ONTARIO, PROVINCE OF	03/06/2017	BONY MELLON/BMO CAP MKTS							124)	02/14/2018.	31FE
1099999	9 - Bonds - All Other Governme	ents			599,292	600,000	597,247	599,237	0	124	0	124	0	599,361	0	(69)	(69) 4,100	XXX	ХХХ
Bonds - U	.S. Special Revenue and Spec	cial Assessme	nt and all Non-Guaranteed	Obligations of	Agencies and A	uthorities of Go	vernments and	Their Political S	ubdivisions	•					•	•				-
3128DV - DY - 6 3128MD - EE - 9	6. FH D91919 - RMBS	03/01/2017	Paydown			278	291			1		1	·····				0	2	01/01/2018	1
3128MD-EE-9	9 FH G14433 - RMBS		Paydown							(168))						05/01/2027.	′ .
3128MJ-U8-1	1 FH G08606 - RMBS		Paydown							(1,113)		(1,113))				ļQ		09/01/2044	
3128MJ-UW-8 3128MJ-V2-3	8 FH G08596 - RMBS 3 FH G08632 - RMBS	03/01/2017 03/01/2017	Paydown Paydown					10,345 7,727		(718) (430)		(718) (430)	(· · · · · · · · · · · · · · · · · · ·	+		07/01/2044.	
3120MJ-VZ-3			Paydown Paydown															10	07/01/2045	
3128MM-VZ-3			Paydown							(90)			(2,481					02/01/2032	
3128PY-SR-6			Paydown		12,672		13,142					(188)	Ś			0			04/01/2027.	1
31292L-5D-3	3 FH CO4444 - RMBS	03/01/2017	Paydown							(5)				1,055				2	01/01/2043.	3
31292S-BK-5	5 FH C09042 - RMBS	03/01/2017	Paydown							(164)		(5))			0			05/01/2043.	3
31306Y-R3-7	7 FH J21406 - RMBS	03/01/2017	Paydown		1,142		1,192	1,148						1,142			Q	2	12/01/2027.	
31307N-E3-4	4 FH J31954 - RMBS	03/01/2017	Paydown					0.474		(210)			(+č		12/01/2028.	
3132HP - QD - 9 3132J6 - 5D - 2		03/01/2017 03/01/2017	Paydown Paydown				2,258	2,171		(11) (524)		(11)	<[+	(1	11/01/2042.	
3132J8-WR-7	7 FH Q17455 - RMBS		Paydown.	-+						(1,842)		(1,842)	(1	u	92	02/01/2043.	
3132L5-R6-2			Paydown	1		18,421	19.330	19.229					(0	(32	10/01/2043.	1
3132L6-AK-7	7FH V80910 - RMBS	03/01/2017	Paydown		1,310		1,357 4,872			(13)		(13)	j .						12/01/2043.	3
		00/04/0047		1	4,960	4,960	4,872	4,872		88	l			4,960			0	12	10/01/2046	
3132L7-5E-5	5 FH V82645 - RMBS 9 FH Q28299 - RMBS	03/01/2017 03/01/2017	ayuuwii		19.516					(852)		(852)		19.516					09/01/2044	

SCHEDULE D - PART 4

Show All Long-Term Bonds and Stock Sold, Redeemed or Otherwise Disposed of During the Current Quarter

1	2	3 4	5	6	7	8		10		Change in F	ook/Adjusted Ca			16	17	18	19	20	21	22
		ĭ Ť			· ·	0	5									10	13	20	-1	
									11	12	13	14	15							(
		F																		NAIC
		0									Current Year's			Book/				Bond		Desig- nation
		e						Prior Year	Unrealized		Other Than		Total Foreign	Adjusted	Foreign			Interest/Stock	Stated	or
CUSIP		i		Number of				Book/Adjusted	Valuation	Current Year's	Temporary	Total Change in		Carrying Value	Exchange Gain	Realized Gain	Total Gain	Dividends	Contractual	Market
Identi-		g Disposal		Shares of				Carrying	Increase/	(Amortization)/	Impairment	B./A.C.V.	Change in	at	(Loss) on	(Loss) on	(Loss) on	Received	Maturity	Indicator
fication 3132M9-2R-4	Description FH Q29184 - RMBS	n Date	Name of Purchaser	Stock	Consideration 9.580	Par Value 9,580	Actual Cost 10.234	Value	(Decrease)	Accretion	Recognized	(11+12-13)	B./A.C.V.	Disposal Date	Disposal	Disposal	Disposal	During Year	Date	(a)
	FH Q39368 - RMBS	03/01/2017	Paydown Paydown					10 , 128 12 , 114						9,580 11.581		0	0		10/01/2044	1
31335H-GK-3	FH C90202 - RMBS		Paydown														Ö		01/01/2018	1
31371G-GY-0 31371K-MH-1	FN 251415 - RMBS FN 254260 - RMBS	03/01/2017 03/01/2017	Paydown.							0		0					0	0	11/01/2017 04/01/2017	1
			Paydown Paydown							2		2				0	0		04/01/2017	·····
	FEDERAL HOME LOAN																			1
3137EA-DN-6 31388A-RT-3	. MORTGAGE CORP FN 599098 - RMBS	03/06/2017 03/01/2017	MORGAN STANLEY CO			200,000													01/12/2018 12/01/2031	1FE
	FN 599096 - RMB5		Paydown. Paydown							0		0					0	0	10/01/2031	(<u>1</u>
31388Q-KN-8	FN 611501 - RMBS		Paydown									0					0	0	11/01/2031	1
31388U-K6-6 31389F-QB-1	FN 615117 - RMBS FN 624250 - RMBS	03/01/2017 01/25/2017	Paydown							0		0				0	0	0	11/01/2031 01/01/2017	1
3138AW-RQ-8	FN AJ4994 - RMBS		Paydown		3,052	1.525				(169)		(169)		3.052			0			(
3138EJ-RA-8	FN AL2280 - RMBS	03/01/2017	Paydown							(24)				1,796		0	0	5	09/01/2042	1
3138EK - FB - 6 3138EK - HJ - 7	FN AL2861 - RMBS FN AL2932 - RMBS	03/01/2017	Paydown Paydown									(80) (15)		2,985 1,153		0	0		12/01/2042	11
	FN AL3424 - RMBS		Paydown							(13)		(13)		5.833		0	0		01/01/2043	1
3138EM-3Z-2	FN AL5315 - RMBS	03/01/2017	Paydown													0	0	10	06/01/2042	1
	FN AL6223 - RMBS FN AL6625 - RMBS	03/01/2017	Paydown Paydown							(1, 185) (331)		(1, 185) 		13,869 10,156			0		08/01/2044	1
	FN AL8876 - RMBS		Paydown		4,790	4.790	4,985	4,987		(197)		(197)		4,790			0		05/01/2043 10/01/2044	1
3138LS-L7-3	FN A02149 - RMBS	03/01/2017	Paydown			1,546											0		05/01/2042	1
	FN AP8782 - RMBS FN AQ6896 - RMBS	03/01/2017	Paydown Paydown					3,863 30,264		(81)							0		11/01/2042 12/01/2027	·····1····
	FN AQ7923 - RMBS		Paydown		12,887					(443)		(433)		12,887		0	0			í
		03/01/2017.	Paydown					8,182									0		07/01/2043	·1
	FN AS0234 - RMBS	03/01/2017 03/01/2017	Paydown Paydown		1,475 10,345					(19) (848)		(19)		1,475 10.345			0		08/01/2043	·····1
	FN AS3956 - RMBS		Paydown							(344)		(344)				0	0		12/01/2044	í
3138WF - NN - 2	FN AS5796 - RMBS		Paydown		19,340	19,340				(764)		(764)					0		09/01/2030	·1
3138WJ-H2-7 3138WR-JN-1	FN AS8348 - RMBS FN AT3868 - RMBS	03/01/2017 03/01/2017	Paydown Paydown														0		11/01/2036 06/01/2043	1
			Paydown							(133)							0		07/01/2043	í
3138YK-FW-8	FN AY5580 - RMBS		Paydown		12,880		13,361			(422)		(422)					0		06/01/2045	·1
3138YM-JM-2 31390E-HN-5	FN AY7467 - RMBS FN 643837 - RMBS	03/01/2017 03/01/2017	Paydown Paydown		15,420 302			16 , 109 301								0	0		04/01/2045	1
31390L-2E-5	FN 649773 - RMBS		Paydown.		4.960							15		4.960			0		06/01/2017	1
31410L-K3-5	FN 890514 - RMBS	03/01/2017	Paydown							(912)							0			·····1·····
31417B-7A-9	FN AB5388 - RMBS FN AB6317 - RMBS	03/01/2017 03/01/2017	Paydown Paydown							(2,742) (567)		(2,742) (567)				0	0		06/01/2042	·····1····
	FN AB6473 - RMBS		Paydown.							(194)		(194)				0	0			(1
31417D-TR-4	FN AB6859 - RMBS		Paydown				6,993	6,991		(263)							Ö		11/01/2042	1
		03/01/2017	Paydown Paydown		1,360 14,305					(49)		(49)		1,360 14,305			0		12/01/2042	11
	FN AB9151 - RMBS		VARIOUS		919,588											(13,687)	(13,687	8,360	04/01/2043 04/01/2043	1
31417G-Y6-7	FN AB9732 - RMBS	03/01/2017	Paydown													(,,,	0	7	06/01/2028	1
		03/01/2017	Paydown					7,016		(173)				6,843		0	0	14	01/01/2034	1
3199999 -			al Assessment and all Non- s of Governments and Thei																	(L
	Subdivisions			i i onuodi	1,658,161	1,567,907	1,713,396	1,688,014	0	(23,349)	0	(23,349)	0	1,671,561	0	(13,400)	(13,400)	10,780	ХХХ	ХХХ
Bonds - Indu	ustrial and Miscellaneous (Unaffiliated)			,, .		, ,,,,,,	,,.		(. , ,			· · · · ·	1. 1. 1. 1. 1. 1. 1. 1. 1. 1. 1. 1. 1. 1		(. , ,			I	
	. AEP A A4 - ABS	01/01/2017	Paydown							(4,969)		(4,969)					0		01/01/2020	1FE 2FE
00206R-CW-0	AT&I INC	03/06/2017	JP MORGAN SECURITIES INC		701,638												3,238		01/15/2018	2FE
	CORP.		WELLS FARGO SECURITIES LLC													1,515			03/18/2019	1FE
03065D-AB-3		01/13/2017	WELLS FARGO SECURITIES LLC.							0		0							11/08/2019	1FE
03065L - AD - 1	. AMCAR 152 A3 - ABS	01/13/2017	VARIOUS MERRILL LYNCH PIERCE		495,578		495,903									(221)		701	01/08/2020	1FE
04621X-AE-8	ASSURANT INC.		FENNER		352,713		349,463			24		24	L	.349,864		2,848	2,848	4,229	03/15/2018	2FE
	BEAR STEARNS COMPANIES			1																
073902-PR-3		03/06/2017	JP MORGAN SECURITIES INC TORONTO DOMINION SECS USA	+			412,175			(2,611)						1,706	1,706		10/02/2017	1FE
084664-BS-9	BERKSHIRE HATHAWAY FINANCE CORP		INC		150,243		151,672	150,188		(26)		(26)				80	80		05/15/2017	1FE
093662-AF-1	BLOCK FINANCIAL LLC		MORGAN STANLEY CO.				498.370	498.749						498.753					10/01/2020	2FE 1FM
12593A-AW-5	COMM 15CC23 A1 - CMBS	03/01/2017	Paydown				14,181									0	0		05/12/2048	1FM

SCHEDULE D - PART 4

Show All Long-Term Bonds and Stock Sold, Redeemed or Otherwise Disposed of During the Current Quarter

			-		- 3110				Jiu, Reueenie	a or Otherwis						1 10				
1	2 3	4	5	6	7	8	9	10		Change in E	Book/Adjusted Ca	arrying Value		16	17	18	19	20	21	22
										10	10		4-							
	_	.							11	12	13	14	15							
	+	·																		NAIC
	0	2																		Desig-
	r										Current Year's			Book/				Bond		nation
	e e	•						Prior Year	Unrealized		Other Than		Total Foreign	Adjusted	Foreign			Interest/Stock	Stated	or
CUSIP	i			Number of				Book/Adjusted	Valuation	Current Year's	Temporary	Total Change ir		Carrying Value	Exchange Gain	Realized Gain	Total Gain	Dividends	Contractual	Market
Identi-	g	Disposal		Shares of				Carrying	Increase/	(Amortization)/	Impairment	B./A.C.V.	Change in	at	(Loss) on	(Loss) on	(Loss) on	Received	Maturity	Indicator
fication	Description n	Date	Name of Purchaser	Stock	Consideration	Par Value	Actual Cost	Value	(Decrease)	Accretion	Recognized	(11+12-13)	B./A.C.V.	Disposal Date	Disposal	Disposal	Disposal	During Year	Date	(a)
	COMM 12LC4 A2 - CMBS	03/01/2017.	Paydown													0	0		12/12/2044	1FM
12624P-AC-9	COMM 12CRE3 A2 - CMBS	01/18/2017.	VARIOUS							(146))				(1,032)		10/17/2045	1FM
	COMM 13CC10 A1 - CMBS	03/01/2017.	Paydown							2				9,774		0	0		08/10/2046.	1FM
126281-AW-4	CSAIL 15C1 A1 - CMBS		Paydown		5,133							0					0		04/15/2050	1FM
12629N-AA-3	COMM 15DC1 A1 - CMBS	03/01/2017.															0		02/12/2048	1FM
14041N-EU-1	COMET 151A A - ABS	03/06/2017	PERSHING DIV OF DLJ SEC LNDING		259,838		259,963	259,911		14		14		259,925		(88)	(88)		01/15/2021	1FF
1404 IN-EU-1	COMET 131A A - ADS		TORONTO DOMINION SECS USA		209,000		209,903										(00)	045	01/10/2021	· · · · · · · · · · · · · · · · · · ·
14042E-4L-1	CAPITAL ONE NA		INC.				549,890			7		7					138		02/05/2018.	2FE
	CARMX 144 A3 - ABS	03/01/2017.	VARIOUS				296,792			14		14		296,615		(1)	(1)	348	11/15/2019.	1FE
	CARMX 151 A3 - ABS	01/17/2017			231,432	231,415	231,359	231,246		10		10		231,256		176	176			1FE
	CATERPILLAR FINANCIAL																			
14912L-5J-6	SERVICES CORP	01/13/2017.								2							(196)		11/06/2017	1FE
161571-GP-3	CHAIT 146 A - ABS	01/17/2017.								0		0							07/15/2019.	1FE
100704 11 0			PERSHING DIV OF DLJ SEC		171 000	175	175	175 000						175			(0.17)		10/05/06/7	155
166764-AA-8		01/12/2017.	LND I NG	+												(317)	(317)		12/05/2017	1FE
17322M-AS-5	CGCMT 14GC21 A1 - CMBS COMM 15LC19 A1 - CMBS	03/01/2017.	. Paydown Paydown	+	7,238 					1						· · · · · · · · · · · · · · · · · · ·	0		05/10/2047 02/12/2048	1FM 1FM
2004/4-47-2	COMM ISECIS AT - CMB3		PERSHING DIV OF DLJ SEC			0,032	9,301			ź							0		02/12/2040	IF M
20826F-AB-2	CONOCOPHILLIPS CO	03/06/2017	LNDING				348,011			119		119		349,499		(528)		858	12/15/2017	1FE
200201 /10 2			PERSHING DIV OF DLJ SEC				0,011							0.00,100		(020)	(020)			
219350-AY-1	CORNING INC.		LND I NG.		124,991		124,710			11		11		124,959					11/15/2017.	2FE
			PERSHING DIV OF DLJ SEC																	
22160K-AE-5	COSTCO WHOLESALE CORP	01/13/2017.	. LND I NG							1							(377)		12/15/2017	1FE
			US BANCORP INVESTMENTS							_		_								
25468P-CV-6	WALT DISNEY CO	01/12/2017.	INC.		104,906					/								148	12/01/2017	1FE
30040W-AC-2	EVERSOURCE ENERGY	03/06/2017.	TORONTO DOMINION SECS USA		650,091	650,000	649,090					0				1,001	1,001		03/15/2022	2FE
	FMC TECHNOLOGIES INC	03/09/2017		-	198,160	200,000	199,620	199,928		23						(1,790)		1.978	10/01/2022	2FE
	FAMLT 971 A1 - CMO/RMBS							114		20		23					(1,730)	1,570	06/20/2028	
51040L-D5-4	FAMLT 971 A1 -		1 ayuumi																	
31846L-BJ-4	CMBS/CMO/RMBS	02/01/2017.	Paydown.														0	0	06/20/2028	1FM
34530G-AD-4	FORDO 13D A3 - ABS	03/01/2017.			1,873		1,873			1				1,873			0		04/15/2018	1FE
			TORONTO DOMINION SECS USA																	
	GEMNT 126 A - ABS	01/17/2017.	. INC							(67))				(596)		08/17/2020	1FE
	GSMS 12GCJ9 A1 - CMBS		Paydown																11/10/2045	1FM
	GSMS 13GC12 A1 - CMBS				178,680												(541)		06/12/2046	1FM
36248G-AA-8 406216-AV-3	GSMS 13GC16 A1 - CMBS	03/01/2017.											\						11/13/2046 09/15/2018	1FM 2FF
	HART 13A A4 - ABS		. Paydown.							(3,043)		(3,043	/				(29,130)		09/17/2018.	1FE
	HART 13C A4 - ABS		VARIOUS		151,564		153,745			(31)		(31)	151,629		(65)		218	03/15/2019	1FE
			PERSHING DIV OF DLJ SEC							()		(,							
457187-AA-0	INGREDION INC	03/06/2017.	LNDING		275,146		273,733												09/25/2017	2FE
458140-AL-4	INTEL CORP.	01/12/2017.	BARCLAYS CAPITAL INC	. .						(12))				111		12/15/2017	1FE
450000 114 0	INTERNATIONAL BUSINESS	00/00/00/7	TORONTO DOMINION SECS USA		000.040	000 000	000.010	200 007						000 000			10	0.400	00/00/00/0	455
459200 - HK - 0 46644F - AA - 9	MACHINES CORP JPMBB 15C28 A1 - CMBS	03/06/2017.	. INC.	+						+(1)		· · · · · · · · · · · · · · · · · · ·	/					2,198 .18	02/08/2018 10/19/2048	1FE 1FM
40044F-AA-9 47787U-AD-5	JDOT 15 A3 - ABS		. Paydown. BNP Paribas						•••••	5									10/19/2048 06/17/2019	1FM
	JDOT 16B A4 - ABS																	120	05/15/2023	1FE
-1110011-10-0	KONINKLIJKE PHILIPS		, najao tilon t			1				5										····· // E·····
500472-AB-1	ELECTRONICS NV	01/20/2017.	. Call @ 105.098)				(13,154)		03/11/2018	2FE
52108H-YK-4	LBUBS 04C1 A4 - CMBS	03/11/2017.	Paydown		1,667		1,697	1,667						1,667			0		01/15/2031	1FM
	MICROSOFT CORP		. WELLS FARGO SECURITIES LLC.														(11,695)		08/08/2021	1FE
61690G-AA-9	MSBAM 14C14 A1 - CMBS	03/01/2017.											J			+	0		02/15/2047	1FM
61761D-AB-8 61763B-AQ-7	MSBAM 12C6 A2 - CMBS	03/01/2017.								(53))			^			11/17/2045	1FM 1FM
61763B-AQ-7 61764R-BB-3	MSBAM 13C13 A1 - CMBS MSBAM 15C20 A1 - CMBS		Paydown	+	11,683 11,758			11,679 11,755		4						······································	0		11/16/2046 02/18/2048	1FM
61764X-BE-4	MSBAM 15C21 A1 - CMBS		Paydown Paydown			4.842								6.807			0		02/16/2046 03/17/2048	1FM
629491-AB-7	NYSE EURONEXT	01/13/2017		1	376.946	375.000	373.977			13		13		374.817		2.130	2.130	2.167	10/05/2017	1FE
	NATIONAL BANK OF CANADA		Goldman Sachs	1	1,198,716	1,200,000	1,198,828	1,199,770		19		19		1,199,789			(1,073)		11/07/2017	1FE
	PHILIP MORRIS			1						1		1				,	(, , , , , , , , , , , , , , , , , , ,			
718172-BN-8	INTERNATIONAL INC	01/13/2017.	. US Bancorp Piper Jaffray																11/09/2017	1FE
			PERSHING DIV OF DLJ SEC																	
74005P-BC-7	PRAXAIR INC	01/13/2017.	LNDING.							<u>2</u>		2							11/07/2017	1FE
740189-AK-1	PRECISION CASTPARTS CORP		MORGAN STANLEY CO	·[·····						+7								1,594	01/15/2018	1FE
776606 AD 9	ROPER INDUSTRIES INC.		PERSHING DIV OF DLJ SEC		200,442	200,000	199,820	199,968		2				199.969		473	473		11/15/2017	2FF
110030-AD-0	NOTEN INDUSTRIES INC			· [· · · · · · · · · · · · · · · · · ·			199,020			.	·····	44		199,909			4/3			

SCHEDULE D - PART 4

Show All Long-Term Bonds and Stock Sold, Redeemed or Otherwise Disposed of During the Current Quarter

CUSIP Identification F			-			0110		1			a or Otherwise			anone quarte		-		-	-		
UBD UBD Number of Numer of Numer of <th>1</th> <th>2</th> <th>3 4</th> <th>5</th> <th>6</th> <th>7</th> <th>8</th> <th>9</th> <th>10</th> <th></th> <th>Change in B</th> <th>ook/Adjusted Ca</th> <th>arrying Value</th> <th></th> <th>16</th> <th>17</th> <th>18</th> <th>19</th> <th>20</th> <th>21</th> <th>22</th>	1	2	3 4	5	6	7	8	9	10		Change in B	ook/Adjusted Ca	arrying Value		16	17	18	19	20	21	22
UBD UBD Number of Numer of Numer of <td> </td> <td></td> <td>1</td>																					1
NUM Number of Decision Number of Decision <td> </td> <td></td> <td></td> <td></td> <td></td> <td></td> <td></td> <td></td> <td></td> <td>11</td> <td>12</td> <td>13</td> <td>14</td> <td>15</td> <td></td> <td></td> <td></td> <td></td> <td></td> <td></td> <td>1</td>										11	12	13	14	15							1
Burning Image Burning		l I	=																		NAIC
Gene B Deposite Name of purpher Name of p																					Desig-
CUSP Description Descripion Description D			r									Current Year's			Book/				Bond		nation
barry barry <th< td=""><td> </td><td></td><td>el</td><td></td><td></td><td></td><td></td><td></td><td>Prior Year</td><td>Unrealized</td><td></td><td>Other Than</td><td></td><td>Total Foreign</td><td>Adjusted</td><td>Foreign</td><td></td><td></td><td>Interest/Stock</td><td>Stated</td><td>or</td></th<>			el						Prior Year	Unrealized		Other Than		Total Foreign	Adjusted	Foreign			Interest/Stock	Stated	or
barry barry <th< td=""><td>CUSIP</td><td></td><td>i l</td><td></td><td>Number of</td><td></td><td></td><td></td><td>Book/Adjusted</td><td>Valuation</td><td>Current Year's</td><td>Temporary</td><td>Total Change in</td><td>Exchange</td><td>Carrying Value</td><td>Exchange Gain</td><td>Realized Gain</td><td>Total Gain</td><td>Dividends</td><td>Contractual</td><td>Market</td></th<>	CUSIP		i l		Number of				Book/Adjusted	Valuation	Current Year's	Temporary	Total Change in	Exchange	Carrying Value	Exchange Gain	Realized Gain	Total Gain	Dividends	Contractual	Market
fail Decretor None of Purchase Socie Constraint Rescand Backet Unitability Dispose	Identi-		Disposal		Shares of				Carrying	Increase/	(Amortization)/	Impairment	B./A.C.V.	Change in					Received	Maturity	Indicator
Martine With 199 vold R 100001 Optime X 00 X 00 <t< th=""><th>fication</th><th>Description</th><th></th><th>Name of Purchaser</th><th>Stock</th><th>Consideration</th><th>Par Value</th><th>Actual Cost</th><th>Value</th><th>(Decrease)</th><th>Accretion</th><th>Recognized</th><th>(11+12-13)</th><th>B./A.Č.V.</th><th>Disposal Date</th><th></th><th></th><th></th><th>During Year</th><th>Date</th><th>(a)</th></t<>	fication	Description		Name of Purchaser	Stock	Consideration	Par Value	Actual Cost	Value	(Decrease)	Accretion	Recognized	(11+12-13)	B./A.Č.V.	Disposal Date				During Year	Date	(a)
SURPS 0. F-001 J DUTY 0. THE STATE STA		SAN DIEGO GAS & ELECTRIC										0	, , , , , ,						Ŭ		
SURPS 0. F-001 J DUTY 0. THE STATE STA	797440-BT-0	CO		Paydown									0					0		02/01/2022	1FE
Second	80284C-AD-4	SDART 151 A3 - ABS		Paydown														0		02/15/2019	1FE
SPICI-2-1 SPICI-2-1 <t< td=""><td></td><td>SOUTHERN CALIFORNIA</td><td></td><td>L</td><td></td><td></td><td></td><td></td><td></td><td></td><td></td><td></td><td></td><td></td><td></td><td></td><td></td><td></td><td></td><td></td><td>1</td></t<>		SOUTHERN CALIFORNIA		L																	1
State				Paydown									0					0		02/01/2022	1FE
Struct converted in the second seco	86/914-BM-4	SUNTRUST BANKS INC		RAYMOND JAMES & ASSOCIATES.																01/2//2022	12FE
C23/3 - 6. IV. C/0/307. Ivron. IV. IV. IV.				. US bancorp Piper Jattray	·····	04,479, 479		7/4, ٥υ٥,											1,169		™E
BL2 R0 0000.01108 BL2 R0 00000.01108 BL2 R0 00000.01108			02/03/2017	Unknown		175 007	170 000	160,004	160 007		0		0		160,000		5 000	5 000	4 700	00/14/2010	255
V23V/-FA VC V23V/-FA V23V/-FA V23V/-FA V23V/-FA V24V/-FA V24V/-FA V24V/-FA V24V/-FA V24V/-FA V24V/-FA V24V/-FA	32343V DI -0	VERIZON COMMUNICATIONS																		03/ 14/2010	[]
WHI 2XX COMM 01/05 0/07 27 March 0/07 28			02/03/2017	Unknown		395.312	400.000	399,964	399,969		1		1		399 971		(4 659)	(4,659)	5.561	08/15/2019	2FF
22437 (1-3) III. (1-3) III. (1-3) (1-3) IIII. (Τ								1				,,,,,,,,,,,,,,,,,,,,,,,,,,,,,,,,,,,,,,,	(, , , , , , , , , , , , , , , , , , ,	,001		(
92985-4.6 #CM 157 / 4 . 088. 02112071 V&105. 08.0 . 09.75 490.78 4. 09.75 490.78 4. 09.75 4. 08.0 . 00.75 4. 07.9 1. 08.0 . 09.76 4. 09.76	92343V-DM-3	INC.									0		0								2FE
92985-4.6 #CM 157 / 4 . 088. 02112071 V&105. 08.0 . 09.75 490.78 4. 09.75 490.78 4. 09.75 4. 08.0 . 00.75 4. 07.9 1. 08.0 . 09.76 4. 09.76			03/01/2017	Paydown		29.832														09/17/2046	
Subject J Out J Out </td <td>92938G-AA-6</td> <td>WFCM 13C17 A1 - CMBS</td> <td></td> <td>VARIOUS</td> <td></td> <td>(329)</td> <td></td> <td></td> <td>12/17/2046</td> <td></td>	92938G-AA-6	WFCM 13C17 A1 - CMBS		VARIOUS													(329)			12/17/2046	
946984-6.4 #765 19305 // 1 ~ 1085 031/1207, Pajdom 0, 6, 342 0, 6/ 572046 748 0, 6/ 572046 748 0, 6/ 572046 748 0, 6/ 572046 748 0, 6/ 572046 748 0, 6/ 572046 748 0, 6/ 572046 748 0, 6/ 572046 748 0, 6/ 572046 748 0, 6/ 572046 748 0, 6/ 572046 748 0, 6/ 572046 748 0, 6/ 572046 748 0, 6/ 572046 748 0, 6/ 572046 0,	94989D-AS-8	WFRBS 15C27 A1 - CMBS	03/01/2017_	Paydown					6,925		2		2					0		02/18/2048	
38 (50) (-5) (37) 79 (50) (7) 79 (50) (7) 79 (50) (7) 78 (50) (7)	94989E-AA-5	WFRBS 15LC20 A1 - CMBS		Paydown			5,396				2							0		04/15/2050	1 1FM
3899999- Bords - Industrial and Miscellaneous (Uneffinited) 14 807 488 14 807 088 14 807 088 14 807 088 19 702 384 20 488 307 30 48 200 488 307 0 (37 413) 0 (37 413) 0 20 152 802 0 (26 421) 221 284 30 30 303 300 8399997- Subbales - Bonds 20 126 301 19 702 384 20 408 307 19 553 276 0 (37 413) 0 (37 413) 0 20 152 802 0 (26 421) 221 284 300 300 8399979- Subbales - Bonds 20 126 301 19 772 384 20 408 307 19 553 276 0 (37 413) 0 (37 413) 0 (37 413) 0 (26 421) 221 3248 300 300 8399999- Subbales - Bonds 20 126 301 19 772 384 30 408 307 19 553 276 0 (37 413) 0 (37 413) 0 (37 413) 0 (37 413) 0 (26 421) (26 421) (26 421) (26 421) (26 421) (26 421) (26 421) (26 421) (26 421) (26 421) (26 421) (26 421) (26 421) (26 421) (26 421) (26 421) (26 421)				Paydown													0	0		05/15/2048	
8399997 - Subtolate - Bonds - Part 4 20.126.381 19.792.384 20.408.307 19.533.278 0 (37.413) 0 20.152.002 0 (26.421) 213.209 XXX XXX 8399999 - Subtolate - Bonds 20.126.381 19.792.384 20.408.307 19.533.278 0 (37.413) 0 20.152.002 0 (26.421) 213.209 XXX XXX 8399999 - Subtolate - Bonds 20.126.381 19.792.384 20.408.307 19.533.278 0 (37.413) 0 20.152.002 0 (26.421) 213.209 XXX XXX 99999 - Subtolate - Bonds 20.126.381 19.792.384 20.408.307 19.533.278 0 (37.413) 0 20.152.002 0 (26.421) 213.209 XXX XXX 90.100 - 100										0	(11, 700)	0	(11 706)	0		0	(25 577)	(25 577)	140 510		
3399999 - Subtralis - Bonds 20, 128, 321 19, 732, 384 20, 488, 307 19, 533, 278 0 (37, 413) 0 20, 152, 802 0 (26, 421) 213, 289 XX XXX XXX Image: Subtralis - Bonds			cellaneous (On	anniateu)						0		0		0							
999999 Totals 20.165.381 XX 20.406.307 19.533.76 0 (37.413) 0 20.152.82 0 (25.421) 213.269 XXX										0	(0.)	0		U		U					
	8399999 -	Subtotals - Bonds				20,126,381	19,792,384	20,408,307	19,533,278	0	(37,413)	0	(37,413)	0	20,152,802	0	(26,421)	(26,421)	213,269	λλλ	<u> </u>
																					fl
																					[]
																					[
																					[
																					(
]	I								1	1	1						1
																					t
		 																			f!
					.	·							+	l	·	l		l	l		f/
					+																f/
		 -			+						·		+								f
					+																(
			-+	1	t	+							1	1	1						(+
				1	1																()
]	I									I							1
																					4
																					t
	[.	·[l	+				l		f/
					+																[
		· · · ·		4		00,400,004	WWW	00 400 007	40,500,070	^	(07, 440)	^	(07.440)	^	00 450 000	^	(00, 101)	(00, 101)	040,000	VVV	WWW
							XXX	20,408,307	19,533,278	0	(37,413)	0	(37,413)	0	20,152,802	0	(26,421)	(26,421)	213,269	λλλ	XXX

(a) For all common stock bearing the NAIC market indicator "U" provide: the number of such issues

Schedule DB - Part A - Section 1

Schedule DB - Part B - Section 1

Schedule DB - Part D - Section 1

Schedule DB - Part D - Section 2

Schedule DL - Part 1

Schedule DL - Part 2

SCHEDULE E - PART 1 - CASH Month End Depository Balances

	Mont	th End Dep	oository Balance					
1	2	3	4	5	Book E Month	Balance at End of During Current Q	Each uarter	9
		Rate	Amount of Interest Received During Current	Amount of Interest Accrued at Current Statement	6	7	8	
Depository Open Depositories	Code	Interest	Quarter	Date	First Month	Second Month	I nira Month	<u> </u>
Bank of AmericaProvidence, RI BONY Mellon						2,560,084	(105,031)) XXX
BONY Mellon								
0199998 Deposits in depositories that do not exceed the allowable limit in any one depository (See Instructions) - Open Depositories	ХХХ	ххх					1,531	XXX
0199999 Total Open Depositories	XXX	ХХХ	0	0	(1,145,885)	2,560,084	(13,308)	<u>) XXX</u>
						· · · · · · · · · · · · · · · · · · ·		
0399999 Total Cash on Deposit	XXX	XXX	0	0	(1,145,885)	2,560,084	(13,308)	
0499999 Cash in Company's Office 0599999 Total	XXX XXX	XXX XXX	XXX 0	XXX 0	(1,145,885)	2,560,084	(13,308)	XXX) XXX

SCHEDULE E - PART 2 - CASH EQUIVALENTS

Show Investments Owned End of Current Quarter

1	2	3	4	5	6	7	8
Description	Code	Date Acquired	Rate of Interest	Maturity Date	Book/Adjusted Carrying Value	Amount of Interest Due & Accrued	Amount Received During Year
Decemption	0000	710901100	intereet	Bato			Burnig rour
			NON				
8699999 Total Cash Equivalents					0	0	