

QUARTERLY STATEMENT

AS OF JUNE 30, 2017 OF THE CONDITION AND AFFAIRS OF THE

Providence Washington Insurance Company

24205 Fmolover's ID Number _____

Organized under the Laws of Rhode Island State of Domicile or Port of Entry Rhode Island Country of Domicile United States Country of Domicile United States	(Current Perior		iy Code 24295 Employe	er's ID Number05-0204450
Incorporated/Organized 01/05/1799 Commenced Business 02/01/1799 Statutory Home Office 475 Kilvert Street, Suite 330 (Oty or Town, State, Country and 2 pCode) Warnick, RI, US 02886 (Oty or Town, State, Country and 2 pCode) Main Administrative Office 475 Kilvert Street, Suite 330 Warnick, RI, US 02886 (Oty or Town, State, Country and 2 pCode) Mail Address 475 Kilvert Street, Suite 330 Warnick, RI, US 02886 (Oty or Town, State, Country and 2 pCode) Mail Address 475 Kilvert Street, Suite 330 Warnick, RI, US 02886 (Oty or Town, State, Country and 2 pCode) Mail Address 475 Kilvert Street, Suite 330 Warnick, RI, US 02886 (Oty or Town, State, Country and 2 pCode) Mail Address 475 Kilvert Street, Suite 330 (Otion and Number or PC, 10th) Mail Address 475 Kilvert Street, Suite 330 (Otion and Number or PC, 10th) Mail Address 475 Kilvert Street, Suite 330 (Otion and Number or PC, 10th) Mail Address 475 Kilvert Street, Suite 330 (Otion and Number or PC, 10th) Mail Address 515 Address 475 Kilvert Street, Suite 330 (Otion and Number) Mail Address 475 Kilvert Street, Suite 330 (Otion and Number or PC, 10th) Mail Address 475 Kilvert Street, Suite 330 (Otion and Number or PC, 10th) Mail Address 475 Kilvert Street, Suite 330 (Otion and Number or PC, 10th) Mail Address 515 Ad	Organized under the Laws of		, State of Domicile or Port of Entry	y Rhode Island
Statutory Home Office 475 Kilvert Street, Suite 330 (Sired and Number) (Sired and Number) (Sired and Number) (City or Town, State, Country and 2 p Code)	Country of Domicile		United States	
Main Administrative Office 475 Kilvert Street, Suite 330 Warwick, RI, US 02886 401-453-700 (Street and Number) (City or Town, State, Country and 250 Code) (Area Code) (Telephone Number) (City or Town, State, Country) and 250 Code) (Area Code) (Telephone Number) (City or Town, State, Country) and 250 Code) (Area Code) (Telephone Number) (City or Town, State, Country) and 250 Code) (Area Code) (Telephone Number) (City or Town, State, Country) and 250 Code) (Area Code) (Telephone Number) (City or Town, State, Country) and 250 Code) (Area Code) (Telephone Number) (City or Town, State, Country) and 250 Code) (Area Code) (Telephone Number) (City or Town, State, Country) and 250 Code) (Area Code) (Telephone Number) (City or Town, State, Country) and 250 Code) (Area Code) (Telephone Number) (City or Town, State, Country) and 250 Code) (Area Code) (Telephone Number) (City or Town, State, Country) and 250 Code) (Area Code) (Telephone Number) (City or Town, State, Country) and 250 Code) (Area Code) (Telephone Number) (City or Town, State, Country) and 250 Code) (Area Code) (Telephone Number) (City or Town, State, Country) and 250 Code) (Area Code) (Telephone Number) (City or Town, State, Country) and 250 Code) (Area Code) (Telephone Number) (City or Town, State, Country) and 250 Code) (Area Code) (Telephone Number) (City or Town, State, Country) and 250 Code) (Area Code) (Telephone Number) (City or Town, State, Country) and 250 Code) (Area Code) (Telephone Number) (City or Town, State, Country) and 250 Code) (Area Code) (Telephone Number) (Area Code	Incorporated/Organized	01/05/1799	Commenced Business	02/01/1799
Main Administrative Office (Street and Number) (Street and Number) (City or Town, State, Country and Zp Code) Mail Address 475 Kilvert Street, Suite 330 (Varnick, RI, US 02886 40.14-453-700 (Vara Code) (Telephone Number) Mail Address 475 Kilvert Street, Suite 330 (Varnick, RI, US 02886 40.14-453-700 (Vara Code) (Telephone Number) Mail Address (Street and Number or P.O. Box) (Var or Town, State, Country and Zp Code) (Vara Code) (Telephone Number) Marriany Location of Books and Records 475 Kilvert Street, Suite 330 (Varnick, RI, US 02886 40.1-453-7101 (Var or Town, State, Country and Zp Code) (Varea Code) (Telephone Number) Marriany Location of Books and Records 775 Kilvert Street, Suite 330 (Varnick, RI, US 02886 40.1-453-7101 (Var or Town, State, Country and Zp Code) (Varea Code) (Telephone Number) Marriany Location of Books and Records 775 Kilvert Street, Suite 330 (Varnick) (Varnick, RI, US 02886 40.1-453-7101 (Varnick) (Var	Statutory Home Office	475 Kilvert Street. Suite 330	 Wa	rwick. RI. US 02886
Size and Number City or Town, State, Country and Zip Codes C				
Mail Address 475 Kilvert Street, Suite 330 Warwick, Ri, US 02886 Circet and Number or PO. Box) (City or 1own, State, Country and 2p Odde) Primary Location of Books and Records 475 Kilvert Street, Suite 330 Warwick, Ri, US 02886 401-453-7101 (Street and Number) (City or 1own, State, Country and 2p Code) (Rea Odd) (Telephone Number) (Street and Number) (City or 1own, State, Country and 2p Code) (Area Code) (Telephone Number) (Reand) (Area Code) (Telephone Number) (Flamine) (Name) (Area Code) (Telephone Number) (Flamine) (Area Code) (Telephone Number) (Telep	Main Administrative Office	475 Kilvert Street, Suite 330		
Comparison of Books and Records 475 (Rivert Street, Suite 3.30 Warwick, R. IU. 90 (2086) 401-453-7101			(City or Town, State, Country and Zip C	(Area Code) (Telephone Number)
Primary Location of Books and Records A15 Kilvert Street, Suite 330 Warwick, Rt. U. S02886 401-453-7101				
Internet Web Site Address (Sireet and Number) (City or Trom, State, Country and Zip Code) (Area Code) (Telephone Number Wow enstaggroup.com) Value		,		
Internet Web Site Address Statutory Statement Contact Teresa Marie Reali A01-453-7101 (Name) (Nam	Primary Location of Books and Rec		(City or Town State Country and 7	(Area Code) (Telephone Number
teresa.reali@enstargroup.com (E-Mail Address) OFFICERS Name Title PAUL MICHAEL JAMES BROCKMAN President / CEO / Chairman THOMAS JOHN BALKAN Corporate Secretary TERESA MARIE REALI Treasurer and Vice President JENNIFER MIU Chief Financial Officer OTHER OFFICERS RICHARD SEELINGER ROBERT FRANCIS REDPATH JENNY WONG # Senior Vice President DIRECTORS OR TRUSTEES RICHARD SEELINGER RICHAR	Internet Web Site Address	(Street and Number)		(Area Code) (Telephone Number)
teresa.reali@enstargroup.com (E-Mull Address) (Fax Number) OFFICERS Name Title PAUL MICHAEL JAMES BROCKMAN President / CEO / Chairman THOMAS JOHN BALKAN Teresaurer and Vice President JENNIFER MIU Chief Financial Officer OTHER OFFICERS RICHARD SEELINGER Senior Vice President ANTHONY SCIARRA Senior Vice President ANTHONY SCIARRA Senior Vice President JENNY WONG # Senior Vice President NADJA STAVENHAGEN Assistant Secretary DIRECTORS OR TRUSTEES RICHARD SEELINGER RICHARD SEELINGER TERESA MARIE REALI DIRECTORS OR TRUSTEES RICHARD SEELINGER RICHARD SEELINGER FAUL MICHAEL JAMES BROCKMAN State of	Statutory Statement Contact	Teresa Marie Reali		401-453-7101
OFFICERS Name Title Name Title PAUL MICHAEL JAMES BROCKMAN President / CEO / Chairman THOMAS JOHN BALKAN Corporate Secretary TERESA MARIE REALI Treasurer and Vice President JENNIFER MIU Chief Financial Officer OTHER OFFICERS RICHARD SEELINGER Senior Vice President ANTHONY SCIARRA Senior Vice President JENNIFER MIU Senior Vice President ANTHONY SCIARRA Senior Vice President ANTHONY SCIARRA Senior Vice President JENNIFER MIU Assistant Secretary JENNY WONG # Senior Vice President NADJA STAVENHAGEN Assistant Secretary JENNY WONG # Senior Vice President DIRECTORS OR TRUSTEES RICHARD SEELINGER TERESA MARIE REALI JENNIFER MIU ROBERT FRANCIS REDPATH PAUL MICHAEL JAMES BROCKMAN State of Rhode Island Selection Senior Vice President Senior Vice Pres				
Name Title Name Title Name Title Name Title PAUL MICHAEL JAMES BROCKMAN President / CEO / Chairman THOMAS JOHN BALKAN Corporate Secretary TERESA MARIE REALI Treasurer and Vice President JENNIFER MIU Chief Financial Officer OTHER OFFICERS RICHARD SEELINGER Senior Vice President ANTHONY SCIARRA Senior Vice President - Tax ROBERT FRANCIS REDPATH Senior Vice President NADJA STAVENHAGEN Assistant Secretary JENNY WONG # Senior Vice President NADJA STAVENHAGEN Assistant Secretary DIRECTORS OR TRUSTEES RICHARD SEELINGER TERESA MARIE REALI JENNIFER MIU ROBERT FRANCIS REDPATH PAUL MICHAEL JAMES BROCKMAN State of Rhode Island Senior Vice President Senior Vice President Senior Vice President Nadja Statement of all the safet senior vice and clear from any liens or claims thereon, except as herein stated, an intal this statement, together with related exhibits, schedules and explanations therein contained, annexed or referred to, is a full and true statement of all the assets and had the safet reporting entity as of the reporting period state and have been completed in accordance with the NAIC Annual Statement Instructions and Accounting Practices and Procedures manual except to the extent hat. (1) state and way differ, or (2) that state clues or regulations require differences in regulation stream of the sacroscopic of this attended to accounting practices and procedures, according to the best of the network of the condition and addition to the enclosed statement. The electronic filing with the NAIC Annual Statement Instructions and Accounting Practices and procedures manual except to the extent hat. (1) state the NAIC Annual Statement instructions and Accounting Practices and procedures manual except to the extent hat. (1) state the NAIC Annual Statement instructions and Accounting Practices and procedures and procedures, according to the best of the file of the state of the extent hat. (1) state the neighborhood of the state of the ext				
Name Title PAUL MICHAEL JAMES BROCKMAN President / CEO / Chairman THOMAS JOHN BALKAN Corporate Secretary TERESA MARIE REALI Treasurer and Vice President JENNIFER MIU Chief Financial Officer OTHER OFFICERS RICHARD SEELINGER Senior Vice President ANTHONY SCIARRA Senior Vice President - Tax ROBERT FRANCIS REDPATH Senior Vice President NADJA STAVENHAGEN Assistant Secretary JENNY WONG # Senior Vice President NADJA STAVENHAGEN Assistant Secretary DIRECTORS OR TRUSTEES RICHARD SEELINGER TERESA MARIE REALI JENNIFER MIU ROBERT FRANCIS REDPATH PAUL MICHAEL JAMES BROCKMAN State of Kent Senior Vice President Senior Vice President NADJA STAVENHAGEN Assistant Secretary State of Rhode Island Senior Vice President NADJA STAVENHAGEN Assistant Secretary The officers of this reporting entity being duly sworn, each depose and say that they are the described officers of said reporting entity, and that on the reporting period state above, all of the herein described assets were the absolute property of the said reporting entity, free and clear from any liens or claims thereon, except as herein stated, an anther this statement, together with related exhibits, schedules and explanations herein contained, annexed or lient and land true statement of all the assets and have been completed in accordance with the NAIC Annual Statement Instructions and Accounting Practices and Procedures amanual except to the extent that (1) state aw may differ; or, (2) that state rules or regulations require differences in reporting not related to accounting practices and procedures, according to the best of the hormation, knowledge and belief, respectively. Furthermore, the scope of this attestation by the described officers also includes the related corresponding electronic filing with the NAIC Annual statestation by the described officers also includes the related corresponding electronic filing with the AID Annual statestation by the described officers also includes the related of the extent that the analysis of the reporting partices and procedu	(E-Mail	Address)	(Fax Nu	mber)
Name Title PAUL MICHAEL JAMES BROCKMAN President / CEO / Chairman THOMAS JOHN BALKAN Corporate Secretary TERESA MARIE REALI Treasurer and Vice President JENNIFER MIU Chief Financial Officer OTHER OFFICERS RICHARD SEELINGER Senior Vice President ANTHONY SCIARRA Senior Vice President - Tax ROBERT FRANCIS REDPATH Senior Vice President NADJA STAVENHAGEN Assistant Secretary JENNY WONG # Senior Vice President NADJA STAVENHAGEN Assistant Secretary DIRECTORS OR TRUSTEES RICHARD SEELINGER TERESA MARIE REALI JENNIFER MIU ROBERT FRANCIS REDPATH PAUL MICHAEL JAMES BROCKMAN State of Kent Senior Vice President Senior Vice President NADJA STAVENHAGEN Assistant Secretary State of Rhode Island Senior Vice President NADJA STAVENHAGEN Assistant Secretary The officers of this reporting entity being duly sworn, each depose and say that they are the described officers of said reporting entity, and that on the reporting period state above, all of the herein described assets were the absolute property of the said reporting entity, free and clear from any liens or claims thereon, except as herein stated, an anther this statement, together with related exhibits, schedules and explanations herein contained, annexed or lient and land true statement of all the assets and have been completed in accordance with the NAIC Annual Statement Instructions and Accounting Practices and Procedures amanual except to the extent that (1) state aw may differ; or, (2) that state rules or regulations require differences in reporting not related to accounting practices and procedures, according to the best of the hormation, knowledge and belief, respectively. Furthermore, the scope of this attestation by the described officers also includes the related corresponding electronic filing with the NAIC Annual statestation by the described officers also includes the related corresponding electronic filing with the AID Annual statestation by the described officers also includes the related of the extent that the analysis of the reporting partices and procedu		OFFI	CERS	
PAUL MICHAEL JAMES BROCKMAN TERESA MARIE REALI Treasurer and Vice President TERESA MARIE REALI Treasurer and Vice President OTHER OFFICERS RICHARD SELINGER ROBERT FRANCIS REDPATH Senior Vice President NADJA STAVENHAGEN Assistant Secretary DIRECTORS OR TRUSTEES RICHARD SELINGER RICHARD SELINGER TERESA MARIE REALI DIRECTORS OR TRUSTEES RICHARD SELINGER PAUL MICHAEL JAMES BROCKMAN State of Rhode Island State of Rhode Island County of Kent Senior Vice President State of Robert Francis Redeate Ro	Name			Title
TRESA MARIE REALI Treasurer and Vice President TRESA MARIE REALI Treasurer and Vice President JENNIFER MIU Chief Financial Officer OTHER OFFICERS RICHARD SEELINGER Senior Vice President NADJA STAVENHAGEN Assistant Secretary JENNY WONG # Senior Vice President NADJA STAVENHAGEN Assistant Secretary DIRECTORS OR TRUSTEES RICHARD SEELINGER FERSA MARIE REALI JENNIFER MIU ROBERT FRANCIS REDPATH PAUL MICHAEL JAMES BROCKMAN State of				
TERESA MARIE REALI Treasurer and Vice President OTHER OFFICERS RICHARD SEELINGER Senior Vice President Senior Vice President NADJA STAVENHAGEN ASSISTANT Secretary JENNY WONG # Senior Vice President NADJA STAVENHAGEN ASSISTANT Secretary DIRECTORS OR TRUSTEES RICHARD SEELINGER TERESA MARIE REALI JENNIFER MIU ROBERT FRANCIS REDPATH PAUL MICHAEL JAMES BROCKMAN State of		, President / CEO / Chairman	THOMAS JOHN BALKAN	. Corporate Secretary
RICHARD SEELINGER Senior Vice President NADJA STAVENHAGEN Assistant Secretary JENNY WONG # Senior Vice President NADJA STAVENHAGEN Assistant Secretary DIRECTORS OR TRUSTEES RICHARD SEELINGER TERESA MARIE REALI JENNIFER MIU ROBERT FRANCIS REDPATH PAUL MICHAEL JAMES BROCKMAN State of Rhode Island Secretary Secretary The officers of this reporting entity being duly sworn, each depose and say that they are the described officers of said reporting entity, and that on the reporting period state above, all of the herein described assets were the absolute property of the said reporting entity, free and clear from any liens or claims thereon, except as herein stated, an that this statement, together with related exhibits, schedules and explanations therein contained, annexed or referred to, is a full and true statement of all the assets and that when the state rules or regulations regulared inferences in reporting period stated allow, and of its income and deductions therefrom for the period endeand have been completed in accordance with the NAIC Annual Statement Instructions and Accounting Practices and Procedures manual except to the extent that: (1) state way differ; or, (2) that state rules or regulations regulared inferences in reporting not related to accounting practices and procedures according to the best of the information, knowledge and belief, respectively. Furthermore, the scope of this attestation by the described officers also includes the related corresponding electronic filing with the NAIC, when required, that is an exact copy (except for formatting differences due to electronic filing) of the enclosed statement. The electronic filing may be requested to require the same of the same				· · _ · _ · _ · _ · _ · _ · _ · _ ·
RICHARD SEELINGER Senior Vice President NADJA STAVENHAGEN Assistant Secretary JENNY WONG # Senior Vice President NADJA STAVENHAGEN Assistant Secretary DIRECTORS OR TRUSTEES RICHARD SEELINGER TERESA MARIE REALI JENNIFER MIU ROBERT FRANCIS REDPATH PAUL MICHAEL JAMES BROCKMAN State of Rhode Island Secretary Secretary The officers of this reporting entity being duly sworn, each depose and say that they are the described officers of said reporting entity, and that on the reporting period state above, all of the herein described assets were the absolute property of the said reporting entity, free and clear from any liens or claims thereon, except as herein stated, an that this statement, together with related exhibits, schedules and explanations therein contained, annexed or referred to, is a full and true statement of all the assets and that when the state rules or regulations regulared inferences in reporting period stated allow, and of its income and deductions therefrom for the period endeand have been completed in accordance with the NAIC Annual Statement Instructions and Accounting Practices and Procedures manual except to the extent that: (1) state way differ; or, (2) that state rules or regulations regulared inferences in reporting not related to accounting practices and procedures according to the best of the information, knowledge and belief, respectively. Furthermore, the scope of this attestation by the described officers also includes the related corresponding electronic filing with the NAIC, when required, that is an exact copy (except for formatting differences due to electronic filing) of the enclosed statement. The electronic filing may be requested to require the same of the same		OTUED C	AFFICE DO	
ROBERT FRANCIS REDPATH JENNY WONG # Senior Vice President DIRECTORS OR TRUSTEES RICHARD SEELINGER TERESA MARIE REALI JENNIFER MIU ROBERT FRANCIS REDPATH PAUL MICHAEL JAMES BROCKMAN State of Rhode Island County of Kent Session of this reporting entity being duly sworn, each depose and say that they are the described officers of said reporting entity, and that on the reporting period state above, all of the herein described assets were the absolute property of the said reporting entity, free and clear from any liens or claims thereon, except as herein stated, an itabilities and of the condition and affairs of the said reporting entity and of the statement, together with related exhibits, schedules and explanations therein contained, annexed or referred to, is a full and true statement of all the assets an ilabilities and of the condition and affairs of the said reporting entity as of the reporting period stated above, and of its income and deductions therefrom for the period ende and have been completed in accordance with the NAIC Annual Statement Instructions and Accounting Practices and procedures manual except to the extent that: (1) state with explicit when required, that is an exact copy (except for formatting differences due to electronic filling) of the enclosed statement. The electronic filling may be requested to the reporting nearly as a state rules or copy (except for formatting differences due to electronic filling) of the enclosed statement. The electronic filling may be requested by a lability of the except of the	21011122 0551 111052			
DIRECTORS OR TRUSTEES RICHARD SEELINGER TERESA MARIE REALI JENNIFER MIU ROBERT FRANCIS REDPATH PAUL MICHAEL JAMES BROCKMAN State of Rhode Island County of Kent See See See See See See See See See Se				
DIRECTORS OR TRUSTEES RICHARD SEELINGER PAUL MICHAEL JAMES BROCKMAN State of			NADJA STAVENHAGEN	, Assistant Secretary
PAUL MICHAEL JAMES BROCKMAN State of				
State of		IERESA MARIE REALI	JENNIFER MIU	ROBERT FRANCIS REDPATH
County of				
The officers of this reporting entity being duly sworn, each depose and say that they are the described officers of said reporting entity, and that on the reporting period state above, all of the herein described assets were the absolute property of the said reporting entity, free and clear from any liens or claims thereon, except as herein stated, an that this statement, together with related exhibits, schedules and explanations therein contained, annexed or referred to, is a full and true statement of all the assets an iabilities and of the condition and affairs of the said reporting entity as of the reporting period stated above, and of its income and deductions therefrom for the period ender and have been completed in accordance with the NAIC Annual Statement Instructions and Accounting Practices and Procedures manual except to the extent that: (1) state aw may differ; or, (2) that state rules or regulations require differences in reporting not related to accounting practices and procedures, according to the best of the information, knowledge and belief, respectively. Furthermore, the scope of this attestation by the described officers also includes the related corresponding electronic filling with the NAIC, when required, that is an exact copy (except for formatting differences due to electronic filling) of the enclosed statement. The electronic filling may be requested by various regulators in lieu of or in addition to the enclosed statement. PAUL MICHAEL JAMES BROCKMAN President / CEO / Chairman THOMAS JOHN BALKAN Corporate Secretary Teresaurer and Vice President a. Is this an original filling? Yes [X] No [] Subscribed and sworn to before me this 4th day of August, 2017 1. State the amendment number 2. Date filled				
President / CEO / Chairman Corporate Secretary Treasurer and Vice President a. Is this an original filing? Yes [X] No [] Subscribed and sworn to before me this 4th day of August, 2017 1. State the amendment number 2. Date filed	above, all of the herein described assets that this statement, together with relate iabilities and of the condition and affairs and have been completed in accordance aw may differ; or, (2) that state rules information, knowledge and belief, respet the NAIC, when required, that is an example of the state	s were the absolute property of the said reportion of exhibits, schedules and explanations thereing of the said reporting entity as of the reporting ewith the NAIC Annual Statement Instructions or regulations require differences in reporting citively. Furthermore, the scope of this attestation copy (except for formatting differences due to	ing entity, free and clear from any liens or on contained, annexed or referred to, is a f period stated above, and of its income and and Accounting Practices and Procedures on the related to accounting practices and on by the described officers also includes the	claims thereon, except as herein stated, and ull and true statement of all the assets and d deductions therefrom for the period ended s manual except to the extent that: (1) state procedures, according to the best of thei he related corresponding electronic filing with
Subscribed and sworn to before me this 4th day of August, 2017 August, 2017 a. Is this an original filing? b. If no: 1. State the amendment number 2. Date filed				
Subscribed and sworn to before me this 4th day of August, 2017 2. Date filed	President / CEO / Chairn	iaii Corporate	, ,	
4th day of August, 2017 1. State the amendment number 2. Date filed			9	filing? Yes [X] No []
				ndment number
3. Number of pages attached				
			3. Number of pag	es attached
Deborah Marquis, Notary February 17, 2019	·· ···· / ·· · · · · · · · · · · · · ·			

ASSETS

			Current Statement Date	;	4
		1	2	3	•
				Net Admitted Assets	December 31 Prior Year Net
		Assets	Nonadmitted Assets	(Cols. 1 - 2)	Admitted Assets
1.	Bonds	138,912,008		138,912,008	152,448,635
i	Stocks:	, , , , , , , , , , , , , , , , , , , ,		, , , , , , , , , , , , , , , , , , , ,	, ,,,,,
	2.1 Preferred stocks			0	0
	2.2 Common stocks			16,522	
3.	Mortgage loans on real estate:				, ,
	3.1 First liens			0	0
	3.2 Other than first liens			0	0
4	Real estate:				
	4.1 Properties occupied by the company (less				
	\$encumbrances)			0	0
	4.2 Properties held for the production of income				
	·			0	0
	(less \$encumbrances)			U	0
	4.3 Properties held for sale (less				
	\$ encumbrances)			0	0
l	Cash (\$948,164),				
	cash equivalents (\$			_	
l	and short-term investments (\$5,453,534)				
	Contract loans (including \$premium notes)			0	0
	Derivatives			0	0
i	Other invested assets	i	i		
	Receivables for securities				9,704
	Securities lending reinvested collateral assets				0
	Aggregate write-ins for invested assets				
12.	Subtotals, cash and invested assets (Lines 1 to 11)	162,035,755	0	162,035,755	174,025,201
13.	Title plants less \$charged off (for Title insurers				
	only)			0	0
14.	Investment income due and accrued	723,015		723,015	780,237
15.	Premiums and considerations:				
	15.1 Uncollected premiums and agents' balances in the course of				
	collection	44,298		44,298	42,805
	15.2 Deferred premiums, agents' balances and installments booked but				
	deferred and not yet due (including \$earned				
	but unbilled premiums)			0	0
	15.3 Accrued retrospective premiums (\$				
	contracts subject to redetermination (\$)			0	0
16.	Reinsurance:				
	16.1 Amounts recoverable from reinsurers	3.020.789		3.020.789	3.265.128
	16.2 Funds held by or deposited with reinsured companies		i e	′ ′	, ,
	16.3 Other amounts receivable under reinsurance contracts				0
17	Amounts receivable relating to uninsured plans				0
1	Current federal and foreign income tax recoverable and interest thereon				0
	Net deferred tax asset				1,921,267
l	Guaranty funds receivable or on deposit			0	
i	Electronic data processing equipment and software			0	
i	Furniture and equipment, including health care delivery assets				
۱۰ ک	(\$)			0	0
22	Net adjustment in assets and liabilities due to foreign exchange rates				0
	Receivables from parent, subsidiaries and affiliates			563,123	393,492
	Health care (\$				0
	Aggregate write-ins for other-than-invested assets			6 ,697 ,779	
l		0,097,779	J	0,097,779	1 ,014,094
∠0.	Total assets excluding Separate Accounts, Segregated Accounts and	106 016 007	10 010 700	175 000 EE0	100 /00 040
	Protected Cell Accounts (Lines 12 to 25)	186,016,297	10,813,739	175,202,558	188,433,818
27.	From Separate Accounts, Segregated Accounts and Protected			_	_
_	Cell Accounts.	400 010 010	40.010.=11	0	0
28.	Total (Lines 26 and 27)	186,016,297	10,813,739	175,202,558	188,433,818
	DETAILS OF WRITE-INS				
1101.					
1102.		ļ			
ı			ļ		
1198.	Summary of remaining write-ins for Line 11 from overflow page	0	0	0	0
1199.	Totals (Lines 1101 through 1103 plus 1198) (Line 11 above)	0	0	0	0
	EQUITIES AND DEPOSITS IN POOLS AND ASSOCIATIONS			64,261	22,240
2502.	RECOVERABLE ON RETROACTIVE REINSURANCE-CEDED.	6 ,633 ,518		6,633,518	7,791,854
2503.				0	0
2598.	Summary of remaining write-ins for Line 25 from overflow page	0	0	0	0
l	Totals (Lines 2501 through 2503 plus 2598) (Line 25 above)	6,697,779	0	6,697,779	7,814,094
			•		, , , , , , , ,

LIABILITIES, SURPLUS AND OTHER FUNDS

	LIABILITILO, OOKI LOO AIID OTTILITT	1 Current Statement Date	2 December 31, Prior Year
1.	Losses (current accident year \$)	36,348,477	38,300,242
	Reinsurance payable on paid losses and loss adjustment expenses		4,478,110
	Loss adjustment expenses		8,147,491
4.	Commissions payable, contingent commissions and other similar charges		0
5.	Other expenses (excluding taxes, licenses and fees)	11,317,977	10,938,240
6.	Taxes, licenses and fees (excluding federal and foreign income taxes)		90,000
7.1	1Current federal and foreign income taxes (including \$		0
7.2	2 Net deferred tax liability		0
8.	Borrowed money \$ and interest thereon \$		0
9.	Unearned premiums (after deducting unearned premiums for ceded reinsurance of \$ and		
	including warranty reserves of \$ and accrued accident and health experience rating refunds		
	including \$ for medical loss ratio rebate per the Public Health Service Act)		0
10.	Advance premium		0
11.	Dividends declared and unpaid:		
	11.1 Stockholders		0
	11.2 Policyholders		
	Ceded reinsurance premiums payable (net of ceding commissions)		
13.	Funds held by company under reinsurance treaties	50 , 248 , 661	51,741,932
14.	Amounts withheld or retained by company for account of others		0
15.	Remittances and items not allocated		0
16.	Provision for reinsurance (including \$ certified)	1,526,883	1,526,883
17.	Net adjustments in assets and liabilities due to foreign exchange rates		0
	Drafts outstanding		
19.	Payable to parent, subsidiaries and affiliates	2,502,734	11,591,684
20.	Derivatives	0	0
21.	Payable for securities		0
22.	Payable for securities lending.		0
	Liability for amounts held under uninsured plans		
	Capital notes \$and interest thereon \$		
	Aggregate write-ins for liabilities		
26.	Total liabilities excluding protected cell liabilities (Lines 1 through 25)	118 ,890 ,078	131,703,991
	Protected cell liabilities		
	Total liabilities (Lines 26 and 27)		
	Aggregate write-ins for special surplus funds		0
	Common capital stock		5,021,200
	Preferred capital stock		_
	Aggregate write-ins for other than special surplus funds		0
	Surplus notes		
	Gross paid in and contributed surplus		
	Unassigned funds (surplus)	(71,723,625) [(71,306,278
36.	Less treasury stock, at cost:		0
	36.1		
	36.2 shares preferred (value included in Line 31 \$	50.040.400	0
	Surplus as regards policyholders (Lines 29 to 35, less 36)	56,312,480	56,729,827
38.	Totals (Page 2, Line 28, Col. 3)	175,202,558	188,433,818
0504	DETAILS OF WRITE-INS DETACACTIVE DE INCHEANCE DECEDIVES ASSUMED	440 050 400	110 700 000
	RETROACTIVE REINSURANCE RESERVES ASSUMED.		119,708,923
	RETROACTIVE REINSURANCE RESERVES CEDED	, , , , ,	
	BAD DEBT PROVISION REINSURANCE		2,312,766
	Summary of remaining write-ins for Line 25 from overflow page		
	Totals (Lines 2501 through 2503 plus 2598) (Line 25 above)	3,727,382	4,455,490
	Summary of remaining write-ins for Line 29 from overflow page		0
	Totals (Lines 2901 through 2903 plus 2998) (Line 29 above)	0	0
	Summary of remaining write-ins for Line 32 from overflow page		0
3299.	Totals (Lines 3201 through 3203 plus 3298) (Line 32 above)	0	0

STATEMENT OF INCOME

	STATEMENT OF THE	OWL		_
		1 Current Year	2 Prior Year	3 Prior Year Ended
		to Date	to Date	December 31
	UNDERWRITING INCOME	to Date	to Date	December 51
1	Premiums earned:			
	1.1 Direct (written \$	0	0	0
	1.2 Assumed (written \$)			28,383
	1.3 Ceded (written \$)			
	1.4 Net (written \$	90	(18 416 794)	(18 416 531)
	DEDUCTIONS:		(10,110,101,	(10,110,001)
2.	Losses incurred (current accident year \$):			
	2.1 Direct	(117.249)	(387 . 737)	47 . 885
	2.2 Assumed			
	2.3 Ceded			14,859,980
	2.4 Net	(294,731)		
3.	Loss adjustment expenses incurred	5,244	(1,753,318)	
4.	Other underwriting expenses incurred	1,548,583	2,016,795	5,453,855
5.	Aggregate write-ins for underwriting deductions	0	0	0
6.	Total underwriting deductions (Lines 2 through 5)	1,259,096	(15,539,590)	(7,986,696)
7.	Net income of protected cells		0	0
8.	Net underwriting gain (loss) (Line 1 minus Line 6 + Line 7)	(1,259,006)	(2,877,204)	(10,429,835)
	INVESTMENT INCOME			
9.	Net investment income earned	1,663,070	1,796,036	3,175,630
10.	Net realized capital gains (losses) less capital gains tax of \$	(45,055)	(114,977)	97,010
11.	Net investment gain (loss) (Lines 9 + 10)	1 ,618 ,015	1,681,059	3,272,640
	OTHER INCOME			
	Net gain or (loss) from agents' or premium balances charged off			
	(amount recovered \$ amount charged off \$)		0	0
	Finance and service charges not included in premiums		0	0 004 470
	Aggregate write-ins for miscellaneous income		1,489,732	2,324,472
	Total other income (Lines 12 through 14)	148,802	1,489,732	2,324,472
16.	Net income before dividends to policyholders, after capital gains tax and before all other federal	E07 011	293,587	(4 022 722)
17	and foreign income taxes (Lines 8 + 11 + 15)		293,367	(4,832,723)
	Dividends to policyholders		U	U
10.	Net income, after dividends to policyholders, after capital gains tax and before all other federal and foreign income taxes (Line 16 minus Line 17)	507 811	293,587	(4,832,723)
19	Federal and foreign income taxes incurred		0	(100,651)
i	Net income (Line 18 minus Line 19)(to Line 22)	507,811	293,587	(4,732,072)
20.	Net income (Line 10 minus Line 19)(to Line 22)	307,011	200,001	(4,732,072)
	CAPITAL AND SURPLUS ACCOUNT			
21	Surplus as regards policyholders, December 31 prior year	56 729 831	75 164 890	75 164 891
	Net income (from Line 20)			(4,732,072)
23	Net transfers (to) from Protected Cell accounts			0
	Change in net unrealized capital gains or (losses) less capital gains tax of			
	\$	507.077	329.422	742.259
25.	Change in net unrealized foreign exchange capital gain (loss)			0
	Change in net deferred income tax			1,620,332
	Change in nonadmitted assets			
	Change in provision for reinsurance			38,053
29.	Change in surplus notes		0	0
30.	Surplus (contributed to) withdrawn from protected cells		0	0
31.	Cumulative effect of changes in accounting principles		0	0
32.	Capital changes:			
	32.1 Paid in			0
	32.2 Transferred from surplus (Stock Dividend)		0	0
	32.3 Transferred to surplus		0	0
33.	Surplus adjustments:		_	•
	33.1 Paid in			0
	33.2 Transferred to capital (Stock Dividend)			0
24	33.3 Transferred from capital			0
	Net remittances from or (to) Home Office			
	Change in treasury stock			
	Aggregate write-ins for gains and losses in surplus		0 0	3,078,475
	Change in surplus as regards policyholders (Lines 22 through 37)	(417,351)	623,009	
	Surplus as regards policyholders, as of statement date (Lines 21 plus 38)	56,312,480	75,787,900	56,729,831
55.	DETAILS OF WRITE-INS	00,012,400	10,101,000	00,120,001
0501	DETAILS OF WRITE-INS		n	0
			U	U
	Summary of remaining write-ins for Line 5 from overflow page			0
	TOTALS (Lines 0501 through 0503 plus 0598) (Line 5 above)	n l	0	n
1401	OTHER INCOME (EXPENSE)	116 634		97 640
	RETROACTIVE REINSURANCE RESERVE - CEDED		3,538,182	
	RETROACTIVE REINSURANCE RESERVE-ASSUMED.			
	Summary of remaining write-ins for Line 14 from overflow page			
	TOTALS (Lines 1401 through 1403 plus 1498) (Line 14 above)		1,489,732	2,324,472
3701	CHANGE IN ADDITIONAL PENSION LIABILITY,			3,078,475
	PRIOR PERIOD ADJUSTMENT.			0
	THOM FELLOW ADDOCUMENT			0
	Summary of remaining write-ins for Line 37 from overflow page		0	
	TOTALS (Lines 3701 through 3703 plus 3798) (Line 37 above)	(1,432,239)	0	3,078,475
	,	(. , .32 ,200)	Ů	2,3.0,0

CASH FLOW

	CASITI LOW	1 1	2	3
		Current Year	∠ Prior Year	Prior Year Ended
		To Date	To Date	December 31
	Cash from Operations			
1.		(1,403)	(18,415,868)	(18,415,499
	Net investment income	1,888,657	2,115,694	3,701,098
3.	Miscellaneous income	101,840	1,498,364	2,346,380
	Total (Lines 1 to 3)	1,989,094	(14,801,809)	(12,368,021
5.	Benefit and loss related payments		1,310,089	1,687,229
	Net transfers to Separate Accounts, Segregated Accounts and Protected Cell Accounts		0	0
7.	Commissions, expenses paid and aggregate write-ins for deductions	1,824,346	3,013,593	10,887,534
8.	Dividends paid to policyholders	0	0	0
9.	Federal and foreign income taxes paid (recovered) net of \$tax on capital			
	gains (losses)	0	0	2,598,027
10.	Total (Lines 5 through 9)	2,512,229	4,323,682	15,172,790
11.	Net cash from operations (Line 4 minus Line 10)	(523, 135)	(19,125,491)	(27,540,811
	Cash from Investments			
12.	Proceeds from investments sold, matured or repaid:			
	12.1 Bonds		30,739,723	51,976,815
	12.2 Stocks	0	0	0
	12.3 Mortgage loans		0	0
	12.4 Real estate	0	0	0
	12.5 Other invested assets		0	519,669
	12.6 Net gains or (losses) on cash, cash equivalents and short-term investments		0	1,859
	12.7 Miscellaneous proceeds	9,704	13,312	4,463
	12.8 Total investment proceeds (Lines 12.1 to 12.7)	25,903,103	30 , 753 , 035	52,502,806
13.	Cost of investments acquired (long-term only):	44 000 045	10 070 000	00 000 440
	13.1 Bonds		19,878,228	39,023,113
			0	0
	13.3 Mortgage loans		0	0
		0	6,958,226	12 , 174 , 185
	13.6 Miscellaneous applications	0	0,950,220	12, 174, 100
	13.7 Total investments acquired (Lines 13.1 to 13.6)	11.269.215	26.836.455	51.197.298
11		11,203,213	20,030,433	31, 197, 290
	Net increase (or decrease) in contract loans and premium notes	14,633,887	3.916.580	1,305,508
15.	Net cash from investments (Line 12.8 minus Line 13.7 and Line 14)	14,033,007	3,910,300	1,303,300
16	Cash from Financing and Miscellaneous Sources Cash provided (applied):			
10.	1 (11 /	0	٥	
	16.2 Capital and paid in surplus, less treasury stock		0	0
	16.3 Borrowed funds		0	0
	16.4 Net deposits on deposit-type contracts and other insurance liabilities		0	0
	16.5 Dividends to stockholders		0	18,132,009
	16.6 Other cash provided (applied)		14,589,676	22,059,373
17.	Net cash from financing and miscellaneous sources (Line 16.1 through Line 16.4 minus Line 16.5 plus Line 16.6)	(11,753,863)	14,589,676	3,927,364
	RECONCILIATION OF CASH, CASH EQUIVALENTS AND SHORT-TERM INVESTMENTS	, , , , , , , , , , , , , , , , , , , ,	, ,	.,. ,
18.	Net change in cash, cash equivalents and short-term investments (Line 11, plus Lines 15 and 17)	2.356.889	(619,235)	(22.307.939
	Cash, cash equivalents and short-term investments:	, , , , , , , , , , , , , , , , , , , ,	(1:1;200)	
	19.1 Beginning of year.	4,044,809	26,352,747	26,352,747
	19.2 End of period (Line 18 plus Line 19.1)	6,401,698	25,733,512	

1. Summary of Significant Accounting Policies

A. Accounting Practices

The accompanying statutory financial statements of Providence Washington Insurance Company (the "Company") have been prepared in conformity with accounting practices prescribed or permitted by the Rhode Island Insurance Department.

The Rhode Island Insurance Department recognizes only statutory accounting practices prescribed or permitted by the state of Rhode Island for determining and reporting the financial condition and results of operations of an insurance company, for determining its solvency under Rhode Island Insurance Law. The National Association of Insurance Commissioners' (NAIC) Accounting Practices and Procedures Manual version effective January 1, 2001, (NAIC SAP) has been adopted as a component of prescribed or permitted practices by the state of Rhode Island.

The Rhode Island Insurance Department has the right to permit specific practices that deviate from prescribed practices.

Net Income	State of Domicile	June 30, 2017	December 31, 2016
The Company's state basis (page 4, Line 20, Columns 1 & 3)	Rhode Island	507,811	(4,732,077)
State prescribed practices that increase/(decrease) NAIC SAP:	Rhode Island	_	
State prescribed practices that increase/(decrease) NAIC SAP:	Rhode Island	_	_
NAIC SAP (1-2-3=4)	Rhode Island	507,811	(4,732,077)
Surplus	_		
The Company's state basis (page 3, Line 37, Columns 1 & 2)	Rhode Island	56,312,480	56,729,827
State prescribed practices that increase/(decrease) NAIC SAP:	Rhode Island	_	_
State prescribed practices that increase/(decrease) NAIC SAP:	Rhode Island	_	_
NAIC SAP (5-6-7=8)	Rhode Island	56,312,480	56,729,827
	-		

B. Use of estimates in the preparation of the financial statements

No material change

C. Accounting Policy

Loan-backed bonds and structured securities are stated at either amortized cost or the lower of amortized cost or fair market value. The constant yield scientific method including anticipated prepayment assumptions is used to value all securities. Changes in current prepayment assumptions are accounted for using the prospective method.

2. Accounting Changes and Corrections of Errors

Not applicable

3. Business Combinations and Goodwill

Not applicable

4. Discontinued Operations

Not applicable

5. Investments

A. Mortgage Loans

Not applicable

B. Debt Restructuring

Not applicable

C. Reverse Mortgages

Not applicable

D. Loan-Backed and Structured Securities

- (1) Our asset manager uses a proprietary model for loss assumptions and widely accepted models for prepayment assumptions in valuing mortgage-backed and asset-backed securities with inputs from major third party data providers. It combines the effects of interest rates, volatility, and prepayment speeds based on Monte Carlo simulation with credit loss analysis and resulting effective analytics (spreads, duration, and convexity) and cash-flows are reported to clients on a monthly basis. Model assumptions are specific to asset class and collateral types and are regularly evaluated and adjusted where appropriate.
- (2) The Company did not recognize any other-than-temporary-impairment during the current year.
- (3) The Company did not recognize any other-than-temporary-impairment during the current year.
- (4) All impaired securities (fair value is less than cost or amortized cost) for which an other-than-temporary impairment has not been recognized in earnings as a realized loss (including securities with a recognized other-than-temporary impairment for non-interest related declines when a non-recognized interest related impairment remains)

(a) Aggregate amount of unrealized losses:

1.	Less than twelve months	\$ 152,850
2.	Twelve months or longer	\$ 12,472

(a) Aggregate fair value of securities with unrealized losses:

1.	Less than twelve months	\$ 12,920,939
2.	Twelve months or longer	\$ 748,724

- (5) There are a number of factors that are considered in determining if there is not an other-than-temporary impairment on an investment, including but not limited to, debt burden, credit ratings sector, liquidity, financial flexibility, company management, expected earnings and cash flow stream, and economic prospects associated with the investment.
- E. Repurchase Agreements and/or Securities Lending Transactions

Not applicable

F. Working Capital Finance Investments

Not applicable

G. Offsetting and Netting of Assets and Liabilities

Not applicable

H. Restricted Assets

No material change

I. Working Capital Finance Investments

Not applicable

J. Offsetting and Netting of Assets and Liabilities

Not applicable

K. Structured Notes

Not applicable

L. 5* Securities

No material change

6. Joint Ventures, Partnerships and Limited Liability Companies

Not applicable

7. Investment income

Not applicable

8. Derivative Instruments

Not applicable

9. Income Taxes

No material change

10. Information Concerning Parent, Subsidiaries, Affiliates and Other Related Parties

A. Nature of Relationships

No material change

B. Detail of Transactions greater that ½% of Admitted Assets

No material change

C. Change in Terms of Intercompany Arrangements

No material change

D. Amount Due to or From Related Parties

Amount Due to or From Related Parties

At June 30, 2017, the Company reported \$(1,939,611)due (to)/from affiliates. All intercompany balances are settled within 45 days.

Affiliate	June 30, 2017
Enstar Limited	(219,765)
Enstar (US) Inc.	(278,080)
Fitzwilliam #30 - PWIC Reciprocal	(1,253,832)
Paladin Managed Care Services	(187,934)
Total	(1,939,611)

E. Guarantees or Undertakings for Related Parties

Not applicable

F. Management, Service Contracts, Cost Sharing Arrangements

No material change.

G. Nature of Relationships that could affect Operations

No material change.

H. Amount Deducted for Investment in Upstream Company\

No material change.

I. Detail of Investments in Affiliates greater than 10% of Admitted Assets

Not applicable.

J. Write-downs for Impairment of Investments in Affiliates

Not applicable.

K. Foreign Insurance Subsidiary Valued Using CARVM

Not applicable.

L. Downstream Holding Company Valued Using Look-Through Method

Not applicable.

11. Debt

Not applicable

12. Retirement Plans, Deferred Compensation, Postemployment Benefits and Compensated Absences and Other Postretirement Benefit Plans

No material change

13. Capital and Surplus, Dividend Restrictions and Quasi-Reorganizations

No material change

14. Contingencies

No material change

15. Leases

No material change

16. Information about Financial Instruments With Off-Balance Sheet Risk and Financial Instruments with Concentration of Credit Risk

Not applicable

17. Sale, Transfer and Servicing of Financial Assets and Extinguishments of Liabilities

Not applicable

18. Gain or Loss from Uninsured A&H Plans and Uninsured Portion of Partially Insured Plans

Not applicable

19. Direct Premium Written/Produced by Managing General Agents/Third Party Administrators

Not applicable

20. Fair Value Measurements

A

(1) Asset Measured at Fair Value - Recurring Basis

Description	Level 1	Level 2	Level 3	Total
a. Asset on balance sheet at fair value				
Bonds	_	799,000	_	799,000
Common Stocks	16,522	_	_	16,522
Short-term Investment	_	_	_	_
Other Assets	_	_	16,186,030	16,186,030
Total assets at Fair Value	16,522	799,000	16,186,030	17,001,552

b. Liabilities on balance sheet at fair value

Not applicable

(2) Asset Measured at Fair Value Using Unobservable Inputs (Level 3)

Туре	Ending Bal. as of Prior Quarter End	Transfer In/Out Level 3	Total gain/(loss) in Net Income	Total gain/(loss) in Surplus	Purchases/Sales	Ending Bal. Current Quarter End
Bonds	_	_	_	_	_	_
Other Invested Assets	17,215,206	_	32,773	89,336	(631,785)	16,705,530
Total	17,215,206	_	32,773	89,336	(631,785)	16,705,530

(3) Policy on Transfers Into and Out of Level 3

The Company's policy is to recognize transfers in and out at the end of the reporting period, consistent with the date of the determination of fair value

(4) Inputs and Techniques Used for Level 2 and Level 3 Fair Values

- Level 1- Fair value measurements of the equity securities and derivatives within this category are based on quoted prices in active markets and are thus classified as Level 1.
- Level 2 Fair value measurements of these items were determined by independent pricing services using observable inputs. Others were based on quotes from markets which were not considered actively traded. The Company has no assets or liabilities measured at fair value in Level 2.
- Level 3 Fair value measurements of these items use significant inputs that are unobservable. The Company has no assets or liabilities measured at fair value in Level 3.

(5) Derivative Fair Values

Not applicable

B. Other Fair Value Disclosures

Not Applicable.

C. Aggregated Fair Value by Hierarchy Level

The table below shows the fair values of all financial instruments excluding those accounted for under the equity method (subsidiaries, joint ventures and ventures).

Type of Finance Instrument	1	Aggregate Fair Value		Admitted Assets	(Level 1)	(Level 2)	(Level 3)	Not Practicable (Carrying Value)
mstrument		varue	- 1	rannited 7133ct3	(Eevel 1)	(Ecver 2)	(Ecver 3)	(Carrying value)
Bonds	\$	139,387,648	\$	138,912,008	— \$	139,387,648 \$	_	_
Common Stock		16,522		16,522	16,522	_	_	_
Short-term Investments		5,453,477		5,453,534	5,253,565	199,912	_	_
Other Invested Assets		16,319,171		16,705,528	_	_	16,319,171	_

D. Items for which Not Practicable to Estimate Fair Values

Not applicable.

21. Other Items

No material change

22. Events Subsequent

No material change

23. Reinsurance

No material change

24. Retrospectively Rated Contracts and Contracts Subject to Redetermination

No material change

25. Changes in Incurred Losses and Loss Adjustment Expenses

The Company carried net of reinsurance loss and LAE reserves of \$42,015,206 as of December 31, 2016. As of June 30, 2017, \$2,228,653 has been paid for incurred claims and claim adjustment expenses attributable to insured events of prior years. Net of reinsurance, reserves remaining for prior years are now at \$39,786,552 as a result of re-estimation of unpaid claims and claim adjustment expenses by line of business.

26. Intercompany Pooling Arrangements

Not applicable

27. Structured Settlements

No material change

28. Health Care Receivables

Not applicable

29. Participating Accident and Health Policies

Not applicable

30. Premium Deficiency Reserves

No material change

31. High Deductibles

No material change

32. Discounting of Liabilities for Unpaid Losses and Unpaid Loss Adjustment Expenses

No material change

33. Asbestos and Environmental Reserves

No material change

34. Subscriber Savings Accounts

Not applicable

35. Multiple Peril Crop Insurance

Not applicable

36. Financial Guaranty Insurance

Not applicable

GENERAL INTERROGATORIES

PART 1 - COMMON INTERROGATORIES GENERAL

1.1	Did the reporting entity experience any ma Domicile, as required by the Model Act?	aterial transactions requiring the filing	of Disclosure of Mate	erial Transactio	ns with the S	tate of		Yes []	No	[X]
1.2	If yes, has the report been filed with the do							Yes []	No	[]
2.1	Has any change been made during the yereporting entity?							Yes []	No	[X]
2.2	If yes, date of change:										
3.1	Is the reporting entity a member of an Insuwhich is an insurer?							Yes [[X]	No	[]
	If yes, complete Schedule Y, Parts 1 and 1	IA.									
3.2	Have there been any substantial changes	in the organizational chart since the p	orior quarter end?					Yes []	No	[X]
3.3	If the response to 3.2 is yes, provide a brie	ef description of those changes.									
4.1	Has the reporting entity been a party to a r	merger or consolidation during the pe	riod covered by this s	statement?				Yes []	No	[X]
4.2	If yes, provide the name of entity, NAIC Coceased to exist as a result of the merger of		use two letter state a	bbreviation) for	any entity th	at has					
		1 Name of Entity	NAIC C	2 Company Code	3 State of D						
5.	If the reporting entity is subject to a managfact, or similar agreement, have there been lifyes, attach an explanation.	gement agreement, including third-par n any significant changes regarding tl	ty administrator(s), ne terms of the agree	nanaging gene ement or princip	ral agent(s), a pals involved?	attorney-in-	Yes []	No [[X]	NA	[]
6.1	State as of what date the latest financial ex	xamination of the reporting entity was	made or is being ma	ade					12/3	1/20)13
6.2	State the as of date that the latest financia This date should be the date of the examir	l examination report became available	e from either the stat	e of domicile o	the reporting	entity.					
6.3	State as of what date the latest financial error the reporting entity. This is the release of sheet date).	date or completion date of the examin	ation report and not	the date of the	examination	(balance			06/3	0/20)15
6.4	By what department or departments?										
	Rhode Island Department of Business Re	gulation									
6.5	Have all financial statement adjustments w statement filed with Departments?						Yes [X]	No []	NA	[]
6.6	Have all of the recommendations within the						Yes [X]	No []	NA	[]
7.1	Has this reporting entity had any Certificate suspended or revoked by any government							Yes [1	No	[X]
7.2	If yes, give full information:										
8.1	Is the company a subsidiary of a bank hold	ding company regulated by the Feder						Yes []	No	[X]
8.2	If response to 8.1 is yes, please identify the	0 , ,									
8.3	Is the company affiliated with one or more	banks, thrifts or securities firms?						Yes []	No	[X]
8.4	If response to 8.3 is yes, please provide be federal regulatory services agency [i.e. the Deposit Insurance Corporation (FDIC) and regulator.]	e Federal Reserve Board (FRB), the C	Office of the Comptrol	ller of the Curre	ency (OCC), t	he Federal					
	1	2 Location		3	4	5	6				
	Affiliate Name	Location (City, State		FRB	осс	FDIC	SEC				

GENERAL INTERROGATORIES

9.1	similar functions) of the reporting entity subject to a code of ethics, which includes					Yes [X]	No []
	(a) Honest and ethical conduct, including the ethical handling of actual or apparei	nt conflic	ts of interest between per	sonal and	professional relationship	s;	
	(b) Full, fair, accurate, timely and understandable disclosure in the periodic report	ts require	ed to be filed by the report	ing entity	;		
	(c) Compliance with applicable governmental laws, rules and regulations;						
	(d) The prompt internal reporting of violations to an appropriate person or person	s identifi	ed in the code; and				
	(e) Accountability for adherence to the code.						
9.11	If the response to 9.1 is No, please explain:						
9.2	Has the code of ethics for senior managers been amended?					Yes []	No [X]
9.21	If the response to 9.2 is Yes, provide information related to amendment(s).						
9.3	Have any provisions of the code of ethics been waived for any of the specified offi					Yes []	No [X]
9.31	If the response to 9.3 is Yes, provide the nature of any waiver(s).						
		ANCI					
10.1	Does the reporting entity report any amounts due from parent, subsidiaries or affil	iates on	Page 2 of this statement?			Yes [X]	No []
10.2	If yes, indicate any amounts receivable from parent included in the Page 2 amount				\$		
	INVE	STM	ENT				
11.1	Were any of the stocks, bonds, or other assets of the reporting entity loaned, plac for use by another person? (Exclude securities under securities lending agreement of the stocks) and the stocks are the stocks as the stocks are the stocks.					Yes []	No [X]
11.2	If yes, give full and complete information relating thereto:						
12.	Amount of real estate and mortgages held in other invested assets in Schedule B						
13.	Amount of real estate and mortgages held in short-term investments:				\$		
14.1	Does the reporting entity have any investments in parent, subsidiaries and affiliar						No [X]
14.2	If yes, please complete the following:						
			1 Prior Year-End Book/Adjusted Carrying Value		2 Current Quarter Book/Adjusted Carrying Value		
	14.21 Bonds						
	14.23 Common Stock						
	14.24 Short-Term Investments						
	14.25 Mortgage Loans on Real Estate						
	14.27 Total Investment in Parent, Subsidiaries and Affiliates			•			
	(Subtotal Lines 14.21 to 14.26)	\$.	0	\$.	0		
	14.28 Total Investment in Parent included in Lines 14.21 to 14.26 above	\$.		\$.			
15.1	Has the reporting entity entered into any hedging transactions reported on Schedu	ule DB?				Yes []	No [X]
15.2	If yes, has a comprehensive description of the hedging program been made available.	able to th	e domiciliary state?			Yes []	No []

If no, attach a description with this statement.

GENERAL INTERROGATORIES

For the reporting entity's security lending program, state the amount of the following as of the current statement date:

16.1 Total fair value of reinvested collateral assets reported on Schedule DL, Parts 1 and 2

16.2 Total book adjusted/carrying value of reinvested collateral assets reported on Schedule DL, Parts 1 and 2

16.3 Total payable for securities lending reported on the liability page

pursuant to a cust Considerations, F	todial agreemer . Outsourcing o	nt with a qualifie f Critical Functi	d bank or trust cor ons, Custodial or S	mpany in acc Safekeeping	cordance with S Agreements of	ection 1, I the NAIC	hout the current year held II – General Examination Financial Condition Examine	
For all agreement	s that comply w	ith the requiren	ents of the NAIC	Financial Co	ndition Examin	ers Handb	ook, complete the following:	
	Bank of N		1 f Custodian(s)		BNY Mellon C	enter, 50	2 todian Address 00 Grant St, Pittsburgh, P	'A
	Bank of the	on rork morron			10200			
For all agreement location and a cor			equirements of the	NAIC Finan	cial Condition E	xaminers	Handbook, provide the nam	e,
		1 Name(s)		2 Location(s	s)	C	3 Complete Explanation(s)	
Have there been	any changes, in	cluding name c	hanges, in the cus	itodian(s) ide	entified in 17.1 o	luring the	current quarter?	
If yes, give full an	d complete info	rmation relating	thereto:					
	Old Cus	I	2 New Custo	dian	3 Date of Chan	ge	4 Reason	
Deutsche Asset 7 For those firms/ir	Management	in the table for		any firms/ind	dividuals unaffil		the reporting entity	Yes [X] No [
8 For firms/individu	ials unaffiliated	with the reportir	,	gnated with a	a "U") listed in tl		r Question 17.5,	Yes [X] No [
For those firms or	individuals liste	ed in the table fo	or 17.5 with an affil	liation code o	of "A" (affiliated)	or "U" (ur	naffiliated), provide the inform	nation for the table below.
Central Re			2 e of Firm or dividual		3 Legal Entity dentifier (LEI)		4 Registered With	5 Investment Management Agreement (IMA) Filed
Denositor	y Number				6WM1SRW072		ecurities Exchange	NONO.
Depositor 104518		Deutsche Ass	ot managomorit				ecurities Exchange	
			ot managomorit	549300Z0G	14KK37BDV40		ommission	NO

GENERAL INTERROGATORIES PART 2 - PROPERTY & CASUALTY INTERROGATORIES

1.	If the reporting ent	•	of a pooling ar	rangement, did	the agreement	or the reporting	ı entity's partici	pation change?	'	Yes [] 1	No [X] NA []
2.	Has the reporting of from any loss that If yes, attach an ex	may occur on the								Ye	es [] No [X]
3.1	Have any of the re	porting entity's	primary reinsur	ance contracts	been canceled?	·				Ye	es [] No [X]
3.2	If yes, give full and	complete infor	mation thereto.								
4.1	Are any of the liab Annual Statement greater than zero?	Instructions per	taining to discl	osure of discour	nting for definition	on of "tabular r	eserves,") disc	ounted at a rate	e of interest	. Ye	es [] No [X]
					TOTAL DIS	SCOUNT		DISC	COUNT TAKEN	N DURING PER	SIOD
Li	1 ne of Business	2 Maximum Interest	3 Discount Rate	4 Unpaid Losses	5 Unpaid LAE	6 IBNR	7 TOTAL	8 Unpaid Losses	9 Unpaid LAE	10 IBNR	11 TOTAL
			TOTAL	0	0	0	0	0	0	0	0
5.	5.2 A&H co	ss percentss percentst	percent	containment exp							% % %
6.1			_	•							es [] No [X]
6.2	Do you act as a cu If yes, please prov		•								oo[] NU [λ]
6.3 6.4	Do you act as an a	administrator for	health savings	accounts?						Ye	es [] No [X]
	·				_						

SCHEDULE F - CEDED REINSURANCE

		Showing All Ne	w Reinsurers - Current Year to Date			
1 NAIC Company Code	2			5	6 Certified Reinsurer Rating (1 through 6)	7 Effective Date of Certified
Company Code	ID Number	Name of Reinsurer	Domiciliary Jurisdiction	Type of Reinsurer	(1 through 6)	Reinsurer Rating
				1		
				-		
					•	
				-		
		NON				
					•	
				·		
				-		
				†		
				†		1

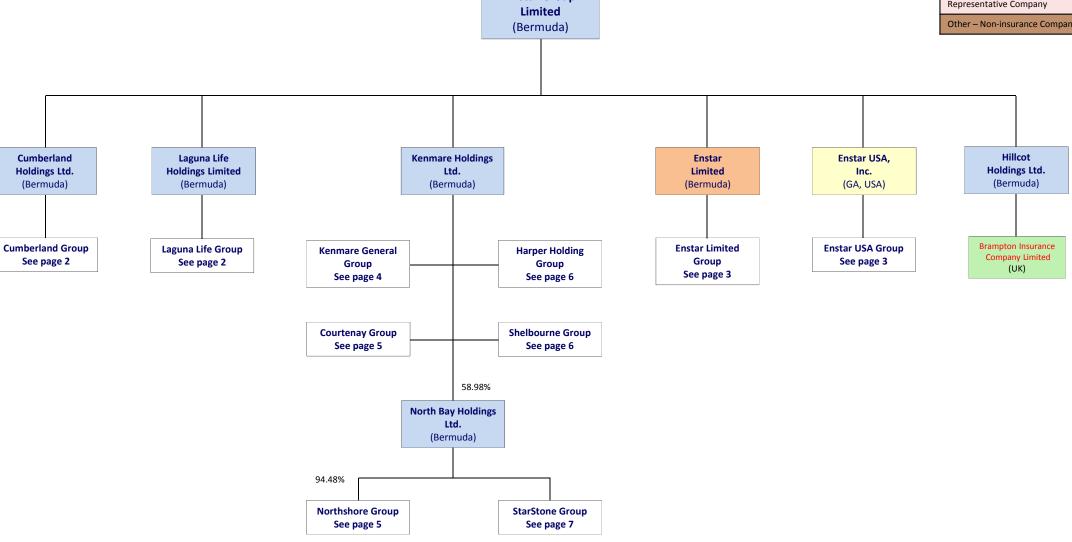
SCHEDULE T - EXHIBIT OF PREMIUMS WRITTEN

				Direct Premi	Date - Allocated t	y States and Territo		D'II	
			1 [2	ams written 3	Direct Losses Paid (5	Direct Loss 6	es Unpaid 7
	States, etc.		Active Status	Current Year To Date	Prior Year To Date	Current Year To Date	Prior Year To Date	Current Year To Date	Prior Year To Date
1.		۸L	L	. o 24.0	0	223	217	83,831	79,227
2.	Alaska	٩K	L		0	446,292	295,853	5,906,780	5,892,646
	Arizona		L		0	13,837	20,754	1,772,270	2,008,156
1	Arkansas		L		0		0		0
	California	-	L		0	159 , 820	204,327	15,612,850	17 ,527 ,077
	Colorado				0	1,487	0	64,729	67,942
	Connecticut		L		0	629	0	2,005,669	1,921,711
	Delaware [L				0		
1	Florida		LL				0	114,677	638,795
	Georgia				0	(4, 107)	1,959	198,579	176,227
	Hawaii		N.		0	(, , , , , ,	0		0
1		D	L		0		0		0
14.	IllinoisI	L	L		0	6 , 067	8,273	1,297,003	1,175,790
15.	IndianaI	N	L		0	1,711	4,631	170,917	159,298
		Α	L		0		0		0
	Kansas		L		0		0		0
1	Kentucky		ļļ		0	3,865	3,673	384,763	351,478
1	Louisianal		 		0	14,718	17,030	211,914	205,190
1	Maine		L		0	1,519	2,209	27 ,392	30,705
	Maryland Massachusetts		 			29,885	5,000	1,312,657	
	Michigan		- - - - - - -		ν	29,000	375		
	Minnesota		-				0	203,012	0
	Mississippi				0	960	1.485	33.566	32.502
	Missouri		L		0		0		0
	Montana		L		0		0	4,087	4 , 104
28.	Nebraska	NE	L		0		0		0
	Nevada		L		0		0		0
	New Hampshire		L		0	910	1,828	31,925	31,566
	New Jersey		L		0	30,596	22,663	2,031,298	1,793,085
	New Mexico		L		0		0		0
	New York		L		0	2,028,309	536,266	6,922,376	9,324,983
	No. Carolina		L		0	5,275	6,242	242,487	226 , 544
1	No. Dakota		L				0	00.050	0
i	Ohio	OK	L		0		(47)	99,959	34,287
1	Oregon	•	LL			1,173	(9,741)		865,917
1	PennsylvaniaF		L		0	36,813	(28, 161)	830,656	2,109,842
	Rhode IslandF		Ĺ		0	I I	10,171	250,450	496,685
	So. Carolina		L		0	,	0	133,279	137 , 145
	So. Dakota		L		0		0		0
43.	Tennessee	TN	L		0	17,712	65,425	751,568	706 , 506
		ТХ	L		0	29,431	284 , 176	3,070,269	2,930,935
	Utahl		N		0	(9,772)	i	204,388	136,625
	Vermont		L		0		0		0
	Virginia\		<u>-</u>		0		0	0.040.000	0
1	Washington\		ļļ		0		(151,850)		8,373,965
	West Virginia		LL		0		0		0
	Wisconsin		N		0		 0		0
	American Samoa		N				0		
	Guam		N		0		0		
	Puerto Rico		N		0		0		0
	U.S. Virgin Islands\		N		0		0		0
1	Northern Mariana Islands		N		0		0		0
57.	Canada	CAN.			0		0		0
58.	Aggregate Other Alien	ЭТ	XXX	0	0	0	0	0	0
59.	Totals		(a) 48	0	0	2,911,865	1,336,880	54,255,591	59,061,436
F000 :	DETAILS OF WRITE-INS		vvv						
58001.		ı	XXX						
58002.			XXX						
	Summary of remaining write		٠						
50330.	ins for Line 58 from overflow	W							
	page		XXX	0	0	0	0	0	0
58999.	TOTALS (Lines 58001 throw 58003 plus 58998) (Line 58								
1	above)	'	XXX	0	0	0	0	0	0

⁽L) Licensed or Chartered - Licensed Insurance Carrier or Domiciled RRG; (R) Registered - Non-domiciled RRGs; (Q) Qualified - Qualified or Accredited Reinsurer; (E) Eligible - Reporting Entities eligible or approved to write Surplus Lines in the state (other than their state of domicile – see DSLI); (D) DSLI – Domestic Surplus Lines Insurer (DSLI) – Reporting entities authorized to write Surplus Lines in the state of domicile; (N) None of the above - Not allowed to write business in the state.

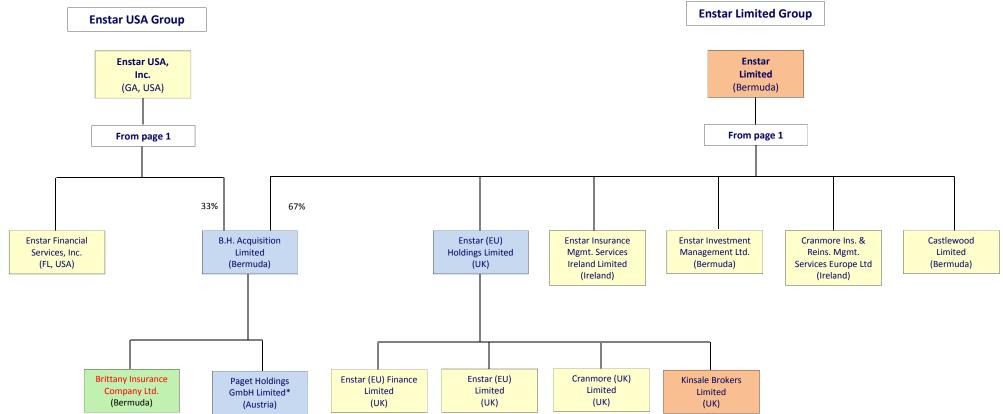
⁽a) Insert the number of D and L responses except for Canada and Other Alien.

STATEMENT AS OF June 30, 2017 OF THE Providence Washington Insurance Company Holding Company Schedule Y- Information concerning activities of insurer members of a holding company group Insurance/Reinsurance Company Part 1 – Organizational Chart Other Regulated/Licensed Company Non-regulated Company **Enstar Group Limited** Service Company **Group Structure Chart Enstar Group** Representative Company Limited Other – Non-insurance Companies (Bermuda) Laguna Life **Kenmare Holdings** Hillcot Cumberland Enstar Enstar USA,



Holding Company STATEMENT AS OF June 30, 2017 OF THE Providence Washington Insurance Company Schedule Y- Information concerning activities of insurer members of a holding company group Insurance/Reinsurance Company Part 1 – Organizational Chart Other Regulated/Licensed Company **Cumberland Group Laguna Life Group** Non-regulated Company Service Company Cumberland Laguna Life **Holdings Ltd. Holdings Limited** Representative Company (Bermuda) (Bermuda) Other - Non-insurance Companies From page 1 From page 1 Enstar Australia **Holdings Pty Limited** (Australia) Laguna Life Laguna Life Guillamene Laguna Life (UK) **Copper Coast Funds Holdings SARL** DAC **Holdings Limited** Limited **ICAV** (Luxembourg) (Ireland) (Ireland) (Ireland) (UK) Enstar Australia AG Australia Pavonia Holdings Limited **Holdings Limited** (US), Inc. Dunmore Woodstown (Australia) (Australia) (DE, USA) LLLP LLLP (Delaware) (Delaware) Cranmore Australia **Gordian Runoff** Pavonia Life **Enstar Life PTY Limited** Limited **Insurance Company** (US), Inc. (Australia) (DE, USA) (Australia) of Michigan (MI, USA) NAIC: 93777 Pavonia Life **Insurance Company** of New York (NY, USA) NAIC: 79340

STATEMENT AS OF June 30, 2017 OF THE Providence Washington Insurance Company Schedule Y- Information concerning activities of insurer members of a holding company group Part 1 – Organizational Chart



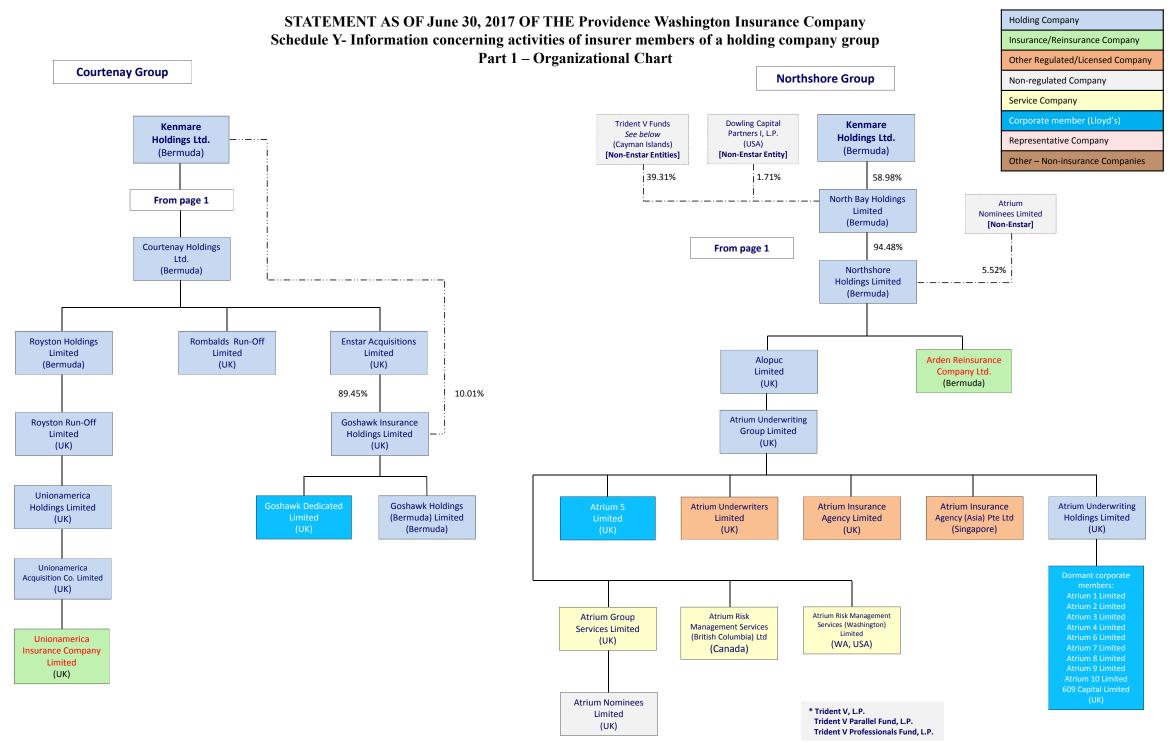
Holding Company
Insurance/Reinsurance Company
Other Regulated/Licensed Company
Non-regulated Company
Service Company
Corporate member (Lloyd's)
Representative Company

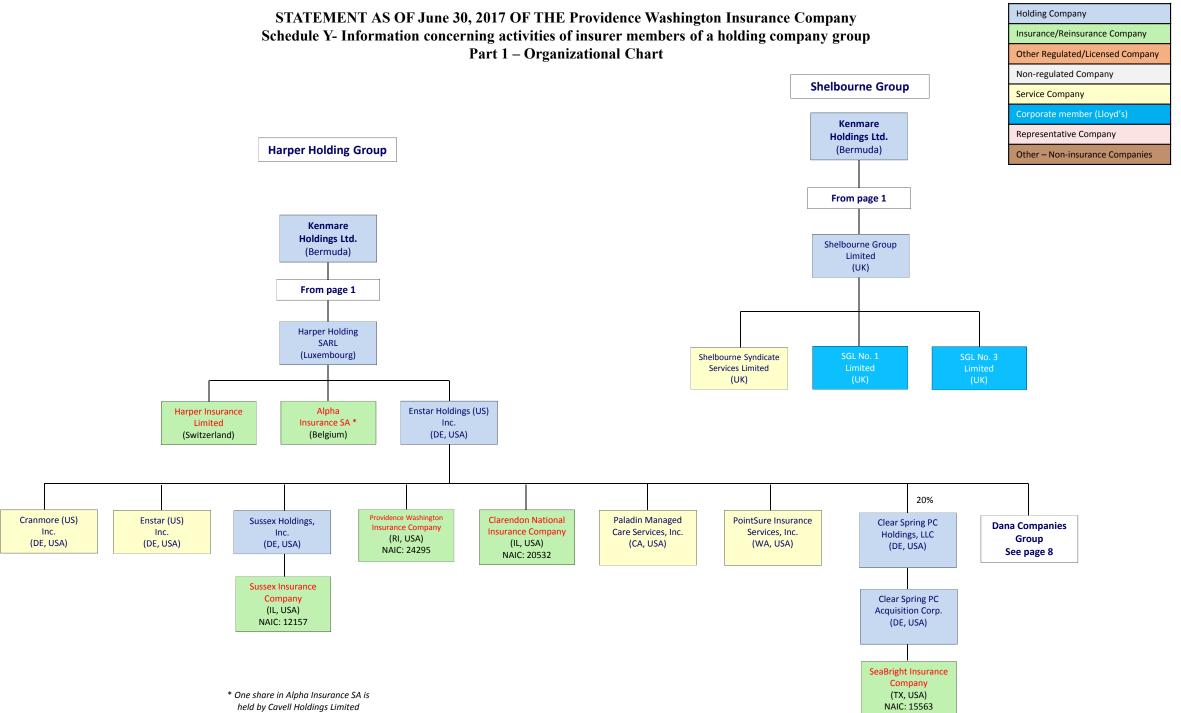
Other - Non-insurance Companies

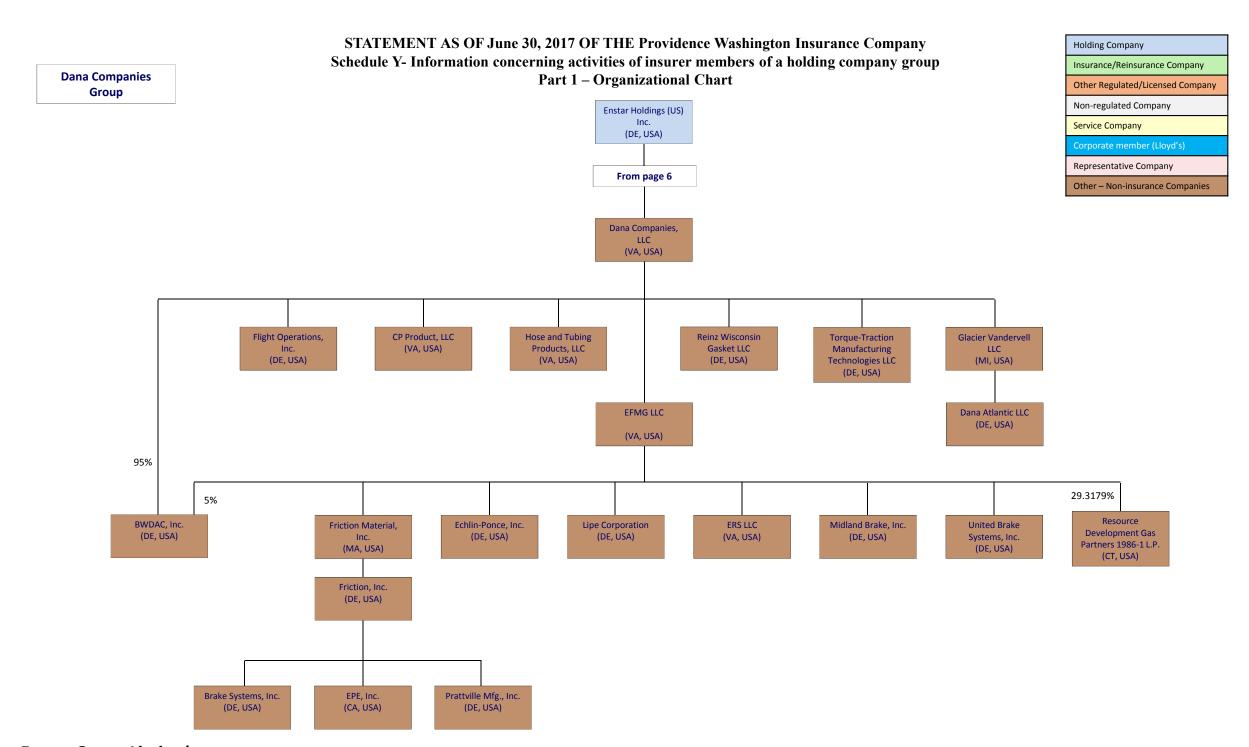
STATEMENT AS OF June 30, 2017 OF THE Providence Washington Insurance Company Insurance/Reinsurance Company Schedule Y- Information concerning activities of insurer members of a holding company group Part 1 – Organizational Chart Other Regulated/Licensed Company **Kenmare General Group** Non-regulated Company Kenmare Holdings Ltd. Service Company (Bermuda) Corporate member (Lloyd's) Representative Company From page 1 Other - Non-insurance Companies 99.9% 98.4% Mercantile Indemnity **Point Bay Insurance** Fitzwilliam **Knapton Holdings Enstar Financing** Hong Kong East Point Poseidon Insurance Echlin Argentina Lipe Rollway Company Limited Reinsurance Company Insurance Limited **Reinsurance Company** Mexicana S.A. de Limited Ltd. Co Pty Ltd* S.A. * Limited (UK) Limited of Hong Kong Limited (Isle of Man) (Bermuda) (Bermuda) (UK) (Australia) (Argentina) C.V. (Hong Kong) (Hong Kong) (Mexico) Knapton Insurance Limited (UK) 20% Flatts Revir Belmont Run-Off Monument Insurance **Cavell Holdings** Cavello Bay Inter-Ocean Limited **Group Limited** Limited ** Limited Limited **Holdings Limited** Reinsurance (UK) (Bermuda) (UK) (Bermuda) (UK) (Bermuda) Company Ltd. (Bermuda) Monument Midco Marlon Insurance **River Thames** Overseas Inter-Ocean Regis Agencies Cavello Bay Limited **Company Limited Insurance Company** Reinsurance **Reinsurance Limited** Reinsurance Limited (Bermuda) (UK) Limited **Corporation Limited** (UK) (Bermuda) (Ireland) Limited (UK) (Bermuda) (Ireland) Monument Finco Limited 48.387% (Cayman) Chatsworth KaylaRe Holdings **Enstar Asia Holdings Comox Holdings** Limited Ltd. Limited Ltd. Monument Re (Bermuda) (Bermuda) (UK) (Bermuda) Limited (Bermuda) KaylaRe Enstar Asia Pacific 1% 97% Ltd. Pty Ltd Bosworth Run-off Monument Insurance (Bermuda) (Australia) Limited DAC Global Legacy (UK) (Ireland) Acquisition L.P. (Bermuda) Cranmore (Asia) Pte. Limited Monument Assurance (Singapore) DAC

(Ireland)

Holding Company







4	2	3	4	5	6	7	8	9	10	14	12	1 12	1 11	15	16
Group Code	Z Group Name	NAIC Company Code	ID Number	Federal RSSD	CIK	Name of Securities Exchange if Publicly Traded (U.S. or International)	Names of Parent, Subsidiaries or Affiliates	Domiciliary Location	10 Relationship to Reporting Entity	11 Directly Controlled by (Name of Entity/Person)	Type of Control (Ownership, Board, Management, Attorney-in-Fact, Influence, Other)	If Control is Ownership Provide Percentage	14 Ultimate Controlling Entity(ies)/Person(s)	Is an SCA Filing Required? (Y/N)	16
											Ownership, Board,				
00000		00000			1363829	NASDAO	Enstar Group Limited	BMU	UIP		Management			l N	0
						TWODING	Enotar Group Eninted				Ownership,				
											Board,		Enstar Group		
00000		00000					Cumberland Holdings Ltd	BMU	NIA	Enstar Group Limited	Management	100.0	Limited	N	0
00000		00000					Enstar Australia Holdings Pty Limited	AUS	NIA	Cumberland Holdings Ltd	Ownership, Board, Management	100.0	Enstar Group Limited	N	0
										Engton Augstralia Haldinga Dty	Ownership,		Enstar Group		
00000		. 00000					AG Australia Holdings Limited	AUS	NIA	Enstar Australia Holdings Pty Limited	Management	100.0	Limited	l N	0
											Ownership, Board.		Enstar Group		
00000		00000					Kenmare Holdings Ltd	BMU	NIA	Enstar Group Limited	Management	100.0	Limited	N	0
											Ownership, Board,		Engtor Croup		
00000		00000					Shelbourne Group Limited	GBR	NIA	Kenmare Holdings Ltd.	Management	100.0	Enstar Group Limited	l N	0
							onerboarne oroap Emirtea				Ownership, Board,		Enstar Group	JN	9
00000		00000					B.H. Acquisition Limited	BMU	NIA	Enstar USA, Inc	Management	33.0	Limited	N	0
00000		. 00000					B.H. Acquisition Limited	BMU	NIA	Enstar Limited	Ownership, Board, Management	67.0	Enstar Group Limited	l N	0
00000							B.H. Acquisition Limiteu	DIVIU		Elistai Liiiitteu	Ownership,	07.0	LIMITEU	JN	
							Paget Holdings GmbH Limited (in				Board,		Enstar Group		
00000		. 00000					liquidation)	AUT	NIA	B.H. Acquisition Limited	Management	100.0	Limited	N	0
20000		00000						DMI			Ownership, Board,	400.0	Enstar Group		
00000							Laguna Life Holdings Limited	BMU	NIA	Enstar Group Limited	Management Ownership,	100.0	Limited	N	0
00000		00000					Laguna Life Holdings SARL	LUX	NIA	Laguna Life Holdings Limited.	Board, Management	100.0	Enstar Group Limited	l N	0
							g			g	Ownership,				
04725 E	Enstar Grp	. 00000 4	16-0927525				Pavonia Holdings (US), Inc	DE	NIA	Laguna Life Holdings SARL	Board, Management	100.0	Enstar Group Limited	N	0
											Ownership,		F		
00000		00000					Enstar (EU) Holdings Limited	GBR	NIA	Enstar Limited	Board, Management	100.0	Enstar Group Limited	N.	0
00000							Linstal (Lu) Hullings Lillitteu	וטט		Liistai Liiiitteu	Ownership,	100.0	L 11111 (GU	JN	0
00000							Courtenay Holdings Ltd	BMU	NIA	Kenmare Holdings Ltd	Board, Management	100.0	Enstar Group Limited	NN	0
											Ownership, Board,		Enstar Group		
00000							Rombalds Run-Off Limited	GBR	NIA		Management	100.0	Limited		0

1	2	3	4	5	6	7 Name of Securities	8	9	10	11	12 Type of Control (Ownership,	13	14	15	16
Group Code	Group Name	NAIC Company Code	ID Number	Federal RSSD	CIK	Exchange if Publicly Traded (U.S. or International)	Names of Parent, Subsidiaries or Affiliates	Domiciliary Location	Relationship to Reporting Entity	Directly Controlled by (Name of Entity/Person)	Board, Management, Attorney-in-Fact,	If Control is Ownership Provide	Ultimate Controlling Entity(ies)/Person(s)	Is an SCA Filing Required? (Y/N)	*
Code	Gloup Name	Code	Nullibei	ROOD	CIK	international)	Of Affiliates	Location	Littly	(Name of Entity/Ferson)	Ownership,	Fercentage	Littity(les)/Ferson(s)	(1/11)	
											Board,		Enstar Group		
00000		00000					Enstar Acquisitions Limited	GBR	NIA	Courtenay Holdings Ltd	Management	100.0	Limited	N	0
											Ownership,				
00000		00000					Royston Holdings Limited	BMU	NIA	Courtenay Holdings Ltd	Board, Management	100.0	Enstar Group Limited	M	0
00000				-			Royston Hordings Enlinted	DIVIU	NTA	Courtenay noturngs Ltd	Ownership,	100.0	LIMITEU	N	
											Board,		Enstar Group		
00000		00000					Royston Run-off Limited	GBR	NIA	Royston Holdings Limited	Management	100.0	Limited	N	0
											Ownership,				
00000		00000					Hilloot Holdings Ltd	BMU	NIA	Enstar Group Limited	Board,	100 0	Enstar Group Limited	, I	_
00000				-			Hillcot Holdings Ltd	DIVIU	NTA	Enstar Group Enimited	. Management Ownership,	100.0	LIMITEU	N	
											Board,		Enstar Group		
00000		00000					Comox Holdings Ltd	BMU	NIA	Kenmare Holdings Ltd	Management .	100.0	Limited	N	0
											Ownership,		F		
00000							Revir Limited	BMU	NIA	Kenmare Holdings Ltd	Board, Management	100.0	Enstar Group Limited	M	0
00000				-			Nevii Lilliiteu	DIVIU	NIA	Refillate hordings Ltd	Ownership,	100.0	Lilliiteu	JN	
											Board,		Enstar Group		
00000		00000					Cavell Holdings Limited	GBR	NIA	Kenmare Holdings Ltd	. Management	100.0	Limited	N	
											Ownership,				
00000		00000					Northshore Holdings Limited	BMU	NIA	North Bay Holdings Limited	Board, Management	06.6	Enstar Group Limited	M	0
00000				1			Inditiisiidie ildidiiligs Eliilitea	DIWIU	NIA	North bay northings Emirited	Ownership,	90.0	L 11111 (GU	JN	
											Board,		Enstar Group		
00000		00000					Enstar Asia Holdings Limited	GBR	NIA	Kenmare Holdings Ltd	. Management	100.0	Limited	N	Ω
											Ownership,		F		
00000		00000					Knapton Holdings Limited	GBR.	NIA	Kenmare Holdings Ltd	Board, Management	100.0	Enstar Group Limited	N	۱
00000				1			Initiap con horumgo Emiritud			Thorning Ltd	Ownership,			V	
											Board,		Enstar Group		
00000		00000		ļ			Flatts Limited	GBR	NIA	Kenmare Holdings Ltd	Management	100.0	Limited	N	0
										Cavello Bay Reinsurance	Ownership, Board,		Enstar Group		
00000		00000					Chatsworth Limited	BMU	NIA	Limited	. Management	100.0	Limited	N	0
00000				1			onatoworth Enimetod	DiiiO	1		Ownership,		L11111 (Od		
											Board,		Enstar Group		
00000		00000		-			Harper Holding SARL	LUX	NIA	Kenmare Holdings Ltd	. Management	100.0	Limited	N	0
							Goshawk Insurance Holdings				Ownership, Board,		Enstar Group		
00000		00000					Limited	GBR	NIA	Enstar Acquisitions Limited	. Management	89 4	Limited	N	ا ۱
										Listar Asquirer Crons Ermittou	Ownership,				
							Goshawk Insurance Holdings				Board,		Enstar Group		
00000		00000		1			Limited	GBR	NIA	Kenmare Holdings Ltd	. Management	10.1	Limited	N	0

1	2	3	4	5	6	7 Name of Securities	8	9	10	11	12 Type of Control (Ownership,	13	14	15	16
Group Code	Group Name	NAIC Company Code	ID Number	Federal RSSD	CIK	Exchange if Publicly Traded (U.S. or International)	Names of Parent, Subsidiaries or Affiliates	Domiciliary Location	Relationship to Reporting Entity	Directly Controlled by (Name of Entity/Person)	Board, Management, Attorney-in-Fact,	If Control is Ownership Provide Percentage		Is an SCA Filing Required? (Y/N)	*
	'					,				<u> </u>	Ownership,	Ĭ			
00000		00000					Goshawk Holdings (Bermuda)	BMU	NIA	Goshawk Insurance Holdings Limited	Board, Management	100 0	Enstar Group Limited	l N	0
00000		00000					Limited	DIWIU		Limited	Ownership,	100.0	L IIII (GU		
											Board,		Enstar Group		
00000		00000					.Unionamerica Holdings Limited	GBR	NIA	Royston Run-off Limited	Management	100.0	Limited	N	
							Unionamerica Acquisition Co.				Ownership, Board,		Enstar Group		
00000		00000					Limited	GBR	NIA	Unionamerica Holdings Limited		100 0	Limited	l N	0
				I					1	l sirreinamer rea merariige ziimi tea	Ownership,		21111100		
l											Board,		Enstar Group	l	_
00000		00000	20-0683870				Enstar Holdings (US) Inc	DE	NIA	Harper Holdings SARL	Management Ownership,	100.0	Limited	N	0
											Board,		Enstar Group		
00000		00000	63-0590560				Enstar USA, Inc.	GA	NIA	Enstar Group Limited	Management	100.0	Limited	N	0
										, '	Ownership,			l l	
00000		00000	59-2686314				Enstar Financial Services, Inc.	FL	NIA	Enstar USA. Inc.	Board, Management	100 0	Enstar Group Limited	N	0
00000		00000	39-2000314	-			TENSTAL FINANCIAL SELVICES, INC.		NIA	Enstar USA, Inc	Ownership,	100.0	Limited	IN	0
										Enstar Australia Holdings Pty	Board,		Enstar Group		
00000		00000					Enstar Australia Limited	AUS	NIA	Limited	Management	100.0	Limited	N	0
											Ownership,		F		
00000		00000						AUS	NIA	Enstar Australia Limited	Board, Management	100 0	Enstar Group Limited	l N	0
00000		00000					Toraniiore Adstrarra rity Emirited			Liistai Austraira Eliiirtou	Ownership,	100.0	L 11111 (OU		
							Shelbourne Syndicate Services				Board,		Enstar Group		
00000		00000					Limited	GBR	NIA	Shelbourne Group Limited	Management	100.0	Limited	N	0
											Ownership, Board,		Enstar Group		
00000		00000					Enstar Limited	BMU	NIA	Enstar Group Limited	Management	100.0	Limited	N	0
		İ								'	Ownership,			i i	
00000		00000					Enstar Investment Management	BMU	ALL A	Enstar Limited	Board,	100 0	Enstar Group	,	0
00000		00000					Ltd	BINIU	NIA	Enstar Limited	Management Ownership,	100.0	Limited	IN	0
							Enstar Insurance Management				Board,		Enstar Group		
00000		00000					Services Ireland Limited	IRL	NIA	Enstar Limited	Management	100.0	Limited	N	Ω
							Cranmore Insurance &				Ownership,		F		
00000		00000					Reinsurance Management Services Europe Ltd.	IRL	NIA	Enstar Limited	Board, Management	100 0	Enstar Group Limited	l N	0
		00000		1				I\L		Liiotai Liiiittoa	Ownership,	100.0	L THIT LOU	JN	
											Board,		Enstar Group		
00000		00000		ļ			Castlewood Limited	BMU	NIA	Enstar Limited	Management	100.0	Limited	N	0
											Ownership, Board,		Enstar Group		
00000		00000					Enstar (EU) Finance Limited	GBR	NIA	Enstar (EU) Holdings Limited	Management	100 0	Limited	l N	0

1	2	3	4	5	6	7	8	9	10	11	12	13	14	15	16
						Name of Securities					Type of Control (Ownership,				
						Exchange if			Relationship		Board,	If Control is		Is an SCA	
		NAIC				Publicly	Names of		_ to		Management,	Ownership		Filing	
Group Code	Group Name	Company Code	ID Number	Federal RSSD	CIK	Traded (U.S. or International)	Parent, Subsidiaries or Affiliates	Domiciliary Location	Reporting Entity	Directly Controlled by (Name of Entity/Person)	Attorney-in-Fact,	Provide	Ultimate Controlling Entity(ies)/Person(s)	Required? (Y/N)	*
Code	Gloup Name	Code	Number	NOOD	CIK	international)	Of Affiliates	Location	Littly	(Name of Littley/Ferson)	Ownership,	Fercentage	Littity(les)/Feison(s)	(1/11)	
											Board,		Enstar Group		
00000		00000					Enstar (EU) Limited	GBR	NIA	Enstar (EU) Holdings Limited	Management	100.0	Limited	N	0
											Ownership,		F , 0		
1,0000		00000					Cranmara (IIII) Limitad	GBR	NIA	Frator (FII) Haldings Limited	Board,	100 0	Enstar Group Limited	l N	0
00000							Cranmore (UK) Limited	NDU	NIA	Enstar (EU) Holdings Limited	Management Ownership,	100.0	L 11111 t ea		υ
											Board,		Enstar Group		
00000		00000					Cranmore (Asia) Pte. Limited	SGP	NIA	Enstar Asia Pacific Pty Ltd	Management	100.0	Limited	N	0
							, ,			·	Ownership,				
00000		00000					L	000		F	Board,	400.0	Enstar Group		
00000		00000					Kinsale Brokers Limited	GBR	NIA	Enstar (EU) Holdings Limited	Management Ownership,	100.0	Limited	N	0
											Board,		Enstar Group		
00000		00000					Regis Agencies Limited	GBR	NIA	Revir Limited	Management	100.0	Limited	N N	0
							1 .0 . 0.				Ownership,				
							<u></u>				Board,		Enstar Group	l	
00000		00000					Enstar Financing Ltd	BMU	NIA	Kenmare Holdings Ltd.	Management	100.0	Limited	N	0
											Ownership, Board,		Enstar Group		
00000		00000 2	20-0683870				Enstar (US) Inc	DE	NIA	Enstar Holdings (US) Inc	Management	100.0	Limited	N	0
00000		000002	20-0003070					DL		Linstal Horarings (00) Inc	Ownership,	100.0	L 11111 (GU		
											Board,		Enstar Group		
00000		000002	20-0683950				Cranmore (US) Inc	DE	NIA	Enstar Holdings (US) Inc	Management	100.0	Limited	N	0
											Ownership,		Fastas Casus		
00000		00000					SGL No. 3 Limited	GBR	I A	Shelbourne Group Limited	Board, Management	100.0	Enstar Group Limited	l N	0
00000							SOL NO. 5 ETHITTEG			Sherbourne Group Enilited	Ownership,	100.0	L 11111 t Gu		
											Board,		Enstar Group		
00000		00000					SGL No. 1 Limited	GBR	IA	Shelbourne Group Limited	Management	100.0	Limited	N	0
											Ownership,		F		
00000		00000					Gordian Runoff Limited	AUS	IA	AG Australia Holdings Limited	Board, Management	100.0	Enstar Group Limited	l N	0
00000							BOTUTAIT KUHOTT LIHITLEU	AUS		AG AUSTRATIA HOTUTIIGS ETIIITTEU	Ownership,	100.0	Lillii (eu		
											Board,		Enstar Group		
00000		00000					Brittany Insurance Company Ltd	BMU		B.H. Acquisition Limited	Management	100.0	Limited	N	0
								1			Ownership,				
00000		00000					Brampton Insurance Company	CDD.	1.4	Hillook Haldinaa Lad	Board,	100.0	Enstar Group		0
00000		00000		····			Limited	GBR	IA	Hillcot Holdings Ltd	Management Ownership,	100.0	Limited	N	0
							Inter-Ocean Reinsurance			Inter-Ocean Reinsurance	Board,		Enstar Group		
00000		00000					(Ireland) Limited	IRL	I A	Company Ltd	Management	100.0	Limited	N	0
							,				Ownership,				
							Inter-Ocean Reinsurance Company				Board,		Enstar Group		_
00000		00000					Ltd	BMU	I A	Inter-Ocean Holdings Ltd	Management	100 . 0	Limited	. N	0

1	2	3	4	5	6	7 Name of Securities	8	9	10	11	12 Type of Control	13	14	15	16
Group Code	Group Name	NAIC Company Code	ID Number	Federal RSSD	CIK	Exchange if Publicly Traded (U.S. or International)	Names of Parent, Subsidiaries or Affiliates	Domiciliary Location	Relationship to Reporting Entity	Directly Controlled by (Name of Entity/Person)	(Ownership, Board, Management, Attorney-in-Fact, Influence Other)	If Control is Ownership Provide		Is an SCA Filing Required? (Y/N)	*
Code	Group Name	Code	Number	ROOD	Oil	international)	Of Affiliates	Location	Littly	(Name of Littly/1 erson)	Ownership,	rercentage	Littly(les)/i erson(s)	(1/14)	
											Board,		Enstar Group		
00000		00000					Bosworth Run-off Limited	GBR	I A	Comox Holdings Ltd	Management	100.0	Limited	N	0
							D' There a leave a constant				Ownership,		F		
00000		00000					River Thames Insurance Company	GBR	I A	Revir Limited	Board, Management	100.0	Enstar Group Limited	l N	0
00000		00000		1			L I III I Lea	UDN	I A	Nevii Lilliiteu	Ownership,	100.0	L IIII I (80	IN	
							Overseas Reinsurance				Board.		Enstar Group		
00000		00000					Corporation Limited	BMU	I A	Revir Limited	Management	100.0	Limited	N	0
											Ownership,				
00000		00000					Karatas Isanasa Idalkad	ADD	1.4	Wasantan Halakana I kaktad	Board,	400.0	Enstar Group	l ,,	0
00000		00000					Knapton Insurance Limited	GBR	I A	Knapton Holdings Limited	Management Ownership,	100.0	Limited	N	0
											Board,		Enstar Group		
00000		00000					Laguna Life DAC	IRL	I A	Laguna Life Holdings Limited.	Management	100.0	Limited	N	0
i i											Ownership,			i i	
l							<u></u>			l	Board,		Enstar Group	ll	_
00000		00000		ļ			Guillamene Holdings Limited	IRL	I A	Laguna Life Holdings Limited.	Management	100.0	Limited	N	0
											Ownership, Board,		Enstar Group		
00000							Copper Coast Funds ICAV	IRL	NIA	Laguna Life Holdings Limited.		100 0	Limited	l N	0
00000				1			Copper codet rands ronv		1	Lagaria Erro norariigo Eriiir tod	Ownership,		L11111 (OU	[
											Board,		Enstar Group		
00000		00000					Dunmore LLLP	DE	I A	Copper Coast Funds ICAV	Management	100.0	Limited	N	0
											Ownership,		Enstar Group		
00000		00000					Woodstown LLLP	DE	I A	Copper Coast Funds ICAV	Board, Management	100.0	Limited	l M	0
00000							HOOUS (OWIT ELLI			Copper coast runus ronv	Ownership,	100.0	L IIII t Gu	IN	
											Board,		Enstar Group		
00000		00000					Laguna Life (UK) Limited	GBR	I A	Laguna Life Holdings Limited	Management	100.0	Limited	N	0
											Ownership,		Fastas Casus		
00000							Fitzwilliam Insurance Limited	BMU	LA	Kenmare Holdings Ltd.	Board, Management	100.0	Enstar Group Limited	l M	0
00000								DIVIO		Remilare norumgs Etu	Ownership,	100.0	Lilli (Gu	JN	
							Mercantile Indemnity Company				Board,		Enstar Group		
00000		00000					Limited	GBR		Kenmare Holdings Ltd	Management	100.0	Limited	N	0
											Ownership,				
00000		00000					Marlon Insurance Company	GBR	IA	Flatts Limited	Board, Management	100.0	Enstar Group Limited	l ,	0
UUUUU							Limited	UDK	I A	Tails Limiteu	Ownership,	100.0	LIIII (GU	^N	U
										Goshawk Insurance Holdings	Board,		Enstar Group		
00000		00000		<u> </u>			Goshawk Dedicated Limited	GBR	I A	Limited	Management	100.0	Limited	N	0
											Ownership,				-
00000		00000					Unionamerica Insurance Company	655	1.4	Unionamerica Acquisition	Board,	400.0	Enstar Group	[l	2
00000		00000					Limited	GBR	I A	Company Limited	Management	1100.0	Limited	JN	0

1 1	2	3	4	5	6	7		9	10		12	13	14	15	16
Group Code	2 Group Name	NAIC Company Code	ID Number	Federal RSSD	CIK	Name of Securities Exchange if Publicly Traded (U.S. or International)	Names of Parent, Subsidiaries or Affiliates	Domiciliary Location	Relationship to		Type of Control (Ownership, Board, Management, Attorney-in-Fact.	If Control is Ownership Provide		Is an SCA Filing Required?	*
											Ownership,		Enstar Group		
00000		00000					Harper Insurance Limited	CHE	I A	Harper Holding SARL	Board, Management Ownership,		Limited	N	0
							Clarendon National Insurance				Board,		Enstar Group		
04725	Enstar Grp	20532 5	52-0266645				. Company	IL	I A	Enstar Holdings (US) Inc	Management	100.0	Limited	N	0
04725	Enstar Grp	24295 0	05-0204450				Providence Washington Insurance Company	RI	RE	Enstar Holdings (US) Inc	Ownership, Board, Management	100.0	Enstar Group Limited	N	0
											Ownership, Board,		Enstar Group		
00000		00000					. Sussex Holdings, Inc	DE	NIA	Enstar Holdings (US) Inc	Management Ownership,	100.0	Limited	N	0
04725	Enstar Grp	12157 5	57 - 0768836				Sussex Insurance Company	IL	I A	Sussex Holdings, Inc	Board, Management	100.0	Enstar Group Limited	N	0
	·									Clear Spring PC Acquisition	Ownership, Board,		Enstar Group		
04725	Enstar Grp	15563 4	43 - 1436329				SeaBright Insurance Company	ТХ	I A	Corp.	Management	100.0	Limited	N	0
00000		00000 3	33-0904816				Paladin Managed Care Services,	CA	NIA	Enstar Holdings (US) Inc	Ownership, Board, Management	100.0	Enstar Group Limited	N	0
00000)J=0904010				. Inc		NIA	Listal horumgs (00) mc	Ownership,	100.0			
00000		000009	91-1373479				PointSure Insurance Services, Inc.	WA	NIA	Enstar Holdings (US) Inc	Board, Management	100.0	Enstar Group Limited	N	0
	Enstar Grp		38-2341728				Pavonia Life Insurance Company of Michigan	M1		Pavonia Holdings (US), Inc	Ownership, Board, Management		Enstar Group Limited	N	0
04725	Enstar Grp	79340 1	13-2686783				Pavonia Life Insurance Company	NY	I A	Pavonia Life Insurance Company of Michigan	Ownership, Board, Management	100.0	Enstar Group Limited	N	0
	<u> </u>	00000	2000100				DLCM No. 1 Limited	GBR			Ownership, Board,		Enstar Group	,	
00000] 00000]		-			DLGM NO. I LIMITEO	GBK	I A	Kenmare Holdings Ltd	Management Ownership,		Limited		υ
00000		00000					DLCM No. 2 Limited	GBR	I A	Kenmare Holdings Ltd	Board, Management Ownership,	100.0	Enstar Group Limited	N	0
00000		00000					DLCM No. 3 Limited	GBR	I A	Kenmare Holdings Ltd	Board, Management Ownership,	100.0	Enstar Group Limited	N	0
00000		00000					Global Legacy Acquisition L.P	BMU	NIA	Cavello Bay Reinsurance Limited	Board, Management	97.0	Enstar Group Limited	N	0
00000		00000					Global Legacy Acquisition L.P	BMU	NΙΔ	Chatsworth Limited	Ownership, Board, Management	1.0	Enstar Group Limited	N	Λ

1	2	3	4	5	6	7 Name of Securities	8	9	10	11	12 Type of Control (Ownership,	13	14	15	16
Group Code	Group Name	NAIC Company Code	ID Number	Federal RSSD	CIK	Exchange if Publicly Traded (U.S. or International)	Names of Parent, Subsidiaries or Affiliates	Domiciliary Location	Relationship to Reporting Entity	Directly Controlled by (Name of Entity/Person)	Board, Management, Attorney-in-Fact,	If Control is Ownership Provide Percentage	Ultimate Controlling Entity(ies)/Person(s)	Is an SCA Filing Required? (Y/N)	*
					-	,				, , , , , , , , , , , , , , , , , , , ,	Ownership,				
00000		00000					StarStone Specialty Holdings Limited	BMU	NIA	North Bay Holdings Limited	Board, Management Ownership,	100.0	Enstar Group Limited	N	0
00000		00000					. Alopuc Limited	GBR	NIA	Northshore Holdings Limited	Board, Management	100.0	Enstar Group Limited	N	0
00000		00000					Atrium Underwriting Group	GBR	IA	Alopuc Limited	Ownership, Board, Management	100.0	Enstar Group Limited	N	0
00000		00000					Atrium Risk Management Services .(Washington) Limited	WA	IA	Atrium Underwriting Group Limited	Ownership, Board, Management	100.0	Enstar Group Limited	N	0
							Atrium Risk Management Services			Atrium Underwriting Group	Ownership, Board,		Enstar Group		
00000		00000					. (British Columbia) Ltd Atrium Insurance Agency (Asia)	CAN		Limited Atrium Underwriting Group	Management Ownership, Board,	100.0	Limited	N	0
00000		00000					Pte Ltd.	SGP	I A	Limited	Management Ownership,	100.0	Limited	N	0
00000		00000					Atrium 5 Limited	GBR	l A	Atrium Underwriting Group Limited	Board, Management Ownership,	100.0	Enstar Group Limited	N	0
00000		00000					Atrium Insurance Agency Limited.	GBR	l A	Atrium Underwriting Group Limited	Board, Management	100.0	Enstar Group Limited	N	0
00000		00000					Atrium Group Services Limited	GBR	l A	Atrium Underwriting Group	Ownership, Board, Management	100.0	Enstar Group Limited	N	0
00000		00000					Atrium Underwriters Limited	GBR]IA	Atrium Underwriting Group Limited	Ownership, Board, Management	100.0	Enstar Group Limited	N.	0
00000		00000					Atrium Underwriting Holdings Limited	GBR	IA	Atrium Underwriting Group Limited	Ownership, Board, Management	100.0	Enstar Group Limited	N	0
										Atrium Underwriting Holdings	Ownership, Board,		Enstar Group		
00000		00000					.Atrium 1 Limited	GBR		Limited Atrium Underwriting Holdings	Management Ownership, Board,	1100.0	Limited	N	0
00000		00000					Atrium 2 Limited	GBR	I A	Limited	Management Ownership,	100.0	Limited	N	0
00000		00000					.Atrium 3 Limited	GBR	l A	Atrium Underwriting Holdings Limited	Board, Management Ownership,	100.0	Enstar Group Limited	N	0
00000		00000					Atrium 4 Limited	GBR	l A	Atrium Underwriting Holdings Limited		100.0	Enstar Group Limited	N	0

1	2	3	4	5	6	7 Name of Securities	8	9	10	11	12 Type of Control (Ownership,	13	14	15	16
Group Code	Group Name	NAIC Company Code	ID Number	Federal RSSD	CIK	Exchange if Publicly Traded (U.S. or International)	Names of Parent, Subsidiaries or Affiliates	Domiciliary Location	Relationship to Reporting Entity	Directly Controlled by (Name of Entity/Person)	Board, Management, Attorney-in-Fact,	If Control is Ownership Provide Percentage		Is an SCA Filing Required? (Y/N)	*
		3333									Ownership,	· creamage		(,	
00000		00000						000		Atrium Underwriting Holdings	Board,	400.0	Enstar Group		
00000		00000					Atrium 6 Limited	GBR	IA	Limited	Management Ownership,	100.0	Limited	N	
										Atrium Underwriting Holdings	Board,		Enstar Group		
00000		00000					Atrium 7 Limited	GBR	I A	Limited	Management	100.0	Limited	N	0
											Ownership,			İ	
00000		00000					At a from O I for the d	ADD	1.4	Atrium Underwriting Holdings	Board,	400 0	Enstar Group		0
00000		00000					Atrium 8 Limited	GBR	IA	Limited	Management Ownership,	100.0	Limited	N	
										Atrium Underwriting Holdings	Board,		Enstar Group		
00000		00000					Atrium 9 Limited	GBR	A	Limited	Management	100.0	Limited	N	0
											Ownership,			İ	
00000		00000					At a from 40 I factor d	000	1.4		Board,	400.0	Enstar Group	l ,,	
00000		00000					Atrium 10 Limited	GBR	I A	Limited	Management Ownership,	100.0	Limited	N	
											Board,		Enstar Group		
00000		00000					Atrium Nominees Limited	GBR	IA	Atrium Group Services Limited		100.0	Limited	N	0
										· ·	Ownership,				
00000		00000					000 0	ADD	1.4		Board,	400 0	Enstar Group		0
00000		00000					609 Capital Limited	GBR	I A	Limited	Management Ownership,	100.0	Limited	N	
											Board,		Enstar Group		
04725	Enstar Grp	00000 3	6-4769080				Enstar Life (US), Inc.	DE	NIA	Pavonia Holdings (US), Inc	Management	100.0	Limited	N	0
	·										Ownership,				
00000		00000					Cavalla Bay Haldinaa Limitad	DMII	NII A	Kannana Haldinaa I td	Board,	100 0	Enstar Group		0
00000		00000					Cavello Bay Holdings Limited	BMU	NIA	Kenmare Holdings Ltd	Management Ownership,	100.0	Limited	N	
											Board,		Enstar Group		
00000		00000					Cavello Bay Reinsurance Limited	BMU	I A	Cavello Bay Holdings Limited.	Management	100.0	Limited	N	0
											Ownership,		- · · · ·		
00000		00000					Hong Kong Reinsurance Company Limited	HKG.	IA	Kenmare Holdings Ltd.	Board, Management	100 0	Enstar Group Limited	l M	0
00000		00000					Limited	ЛКО	I A	Remillare noturings Ltd	Ownership,	100.0	LIMITEU	JJN	^U
							East Point Reinsurance Company				Board,		Enstar Group		
00000		00000					of Hong Kong Limited	HKG	I A	Kenmare Holdings Ltd	Management	100.0	Limited	N	
											Ownership,				
00000		00000					KaylaRe Holdings Ltd	BMU	NIA	Kenmare Holdings Ltd	Board, Management	10 1	Enstar Group Limited	NI NI	_
00000		00000					nay rang norurings Ltu	DIVIU	NIN	Neililaie Huiuiilys Liu	Ownership,	40.4	L 11111 (CU	JN	
											Board,		Enstar Group		
00000		00000					KaylaRe Ltd	BMU	I A	KaylaRe Holdings Ltd	Management	100.0	Limited	N	0 l
											Ownership,				
00000		00000					Ardon Paincurance Company 1+d	BMU	NIIA	Northshara Haldings Limited	Board,	100.0	Enstar Group	NI NI	_
UUUUU							Arden Reinsurance Company Ltd	UIVIQ	NIA	Northshore Holdings Limited	Management	J100.U	Limited	N	U

1	2	3	4	5	6	7 Name of	8	9	10	11	12 Type of Control	13	14	15	16
Group Code	Group Name	NAIC Company Code	ID Number	Federal RSSD	CIK	Securities Exchange if Publicly Traded (U.S. or International)	Names of Parent, Subsidiaries or Affiliates	Domiciliary Location	Relationship to Reporting Entity	Directly Controlled by (Name of Entity/Person)	(Ownership, Board, Management, Attorney-in-Fact, Influence, Other)	If Control is Ownership Provide Percentage	Ultimate Controlling Entity(ies)/Person(s)	Is an SCA Filing Required? (Y/N)	*
	•					,	CtarCtara Carragata Carital O			Ct - rCt	Ownership,	Ĭ	Frates Crown		
00000		00000					StarStone Corporate Capital 2	GBR	NIA	StarStone Insurance Bermuda Limited	Board, Management	100.0	Enstar Group Limited	N	0 !
00000		00000					StarStone Underwriting Limited	GBR	NIA	StarStone Insurance Bermuda	Ownership, Board, Management		Enstar Group Limited	N	0
00000		00000					StarStone Corporate Capital	IRL	NIA	StarStone Insurance Bermuda	Ownership, Board, Management	100.0	Enstar Group Limited	N	0
00000		00000					StarStone Corporate Capital 4 Limited	GBR	NIA	StarStone Insurance Bermuda	Ownership, Board, Management	100.0	Enstar Group Limited	N	0
00000		00000					StarStone Corporate Capital 5 Limited	GBR	NIA	StarStone Insurance Bermuda Limited	Ownership, Board, Management	100.0	Enstar Group Limited	N	0
00000		00000					StarStone Corporate Capital 1 Limited	GBR	NIA	StarStone Insurance Bermuda Limited	Ownership, Board, Management	100.0	Enstar Group Limited	N	0
00000		00000					Torus Bermuda Intermediaries Ltd	BMU	NIA	StarStone Insurance Bermuda Limited	Ownership, Board, Management	100.0	Enstar Group Limited	N	0
00000		00000					Torus Bermuda Services Limited	BMU	NIA	StarStone Insurance Bermuda Limited	Ownership, Board, Management	100.0	Enstar Group Limited	N	0
00000		00000					. StarStone Insurance SE	LIE	I A	StarStone Insurance Bermuda Limited	Ownership, Board, Management	100.0	Enstar Group Limited	N	0
00000		00000					StarStone Insurance Bermuda Limited	BMU	UDP	StarStone Specialty Holdings Ltd	Ownership, Board, Management Ownership,	100.0	Enstar Group Limited	N	0
00000		00000					. StarStone Insurance Europe AG	LIE	IA	StarStone Insurance Bermuda Limited	Board, Management Ownership,	100.0	Enstar Group Limited	N	0
00000		00000					. StarStone Finance Limited	GBR	UDP	StarStone Insurance Bermuda Limited	Board, Management Ownership,	100.0	Enstar Group Limited	N	0
00000		00000 2	26-3792997				StarStone US Holdings Inc Torus Specialty Insurance	DE	UDP	StarStone Finance Limited	Board, Management Ownership,	100.0	Enstar Group Limited	N	0
00000		00000		-			Company Escritorio de Representagao no Brasil Ltda Torus Specialty Insurance	BRA	NIA	StarStone US Holdings Inc	Board, Management Ownership,	0.0	Enstar Group Limited	N	0
00000		00000					Company Escritorio de Representagao no Brasil Ltda	BRA	NIA	StarStone Specialty Insurance Company		100.0	Enstar Group Limited	N	0

1	2	3	4	5	6	7 Name of	8	9	10	11	12 Type of Control	13	14	15	16
Group Code	Group Name	NAIC Company Code	ID Number	Federal RSSD	CIK	Securities Exchange if Publicly Traded (U.S. or International)	Names of Parent, Subsidiaries or Affiliates	Domiciliary Location	Relationship to Reporting Entity	Directly Controlled by (Name of Entity/Person)	(Ownership, Board, Management, Attorney-in-Fact, Influence, Other)	If Control is Ownership Provide Percentage		Is an SCA Filing Required? (Y/N)	*
	•					,				, , ,	Ownership,				
04725	Enstar Grp	44776	51-0335732				StarStone Specialty Insurance Company	DE	I A	StarStone US Holdings Inc	Board, Management Ownership,	100.0	Enstar Group Limited	Y	0
04725	Enstar Grp	25496	95-1429618				StarStone National Insurance	DE	I A	StarStone Specialty Insurance		100.0	Enstar Group Limited	N	0
04720	Liiotai oip	20400	30-1423010				. Company	DL		Odiliparty	Ownership,				
00000		00000					StarStone US Services, Inc	NJ	NIA	StarStone US Holdings Inc	Board, Management		Enstar Group Limited	N	0
00000		00000					StarStone US Intermediaries	NJ	NIA	StarStone US Services. Inc	Ownership, Board, Management	100.0	Enstar Group Limited	NI NI	0
00000		00000							N I A		Ownership,			JN	U
00000		00000					StarStone Insurance Services	GBR	IA	StarStone Insurance Bermuda	Board, Management	100 0	Enstar Group Limited	N	0
											Ownership,				
00000		00000					StarStone Underwriting Australia PTY	AUS	I A	StarStone Insurance Services Limited	Board, Management	100.0	Enstar Group Limited	N	0
										StarStone Insurance Services	Ownership, Board,		Enstar Group		
00000		00000					. Objective Underwriting Limited	HKG	NIA	Limited	Management Ownership,	28.5	Enstar Group Limited	N	0
00000		00000					. Vander Haeghen & Co SA	BEL	NIA	StarStone Insurance Services	Board, Management	100.0	Enstar Group Limited	N	0
							- Andor Hadghor a do dramming				Ownership,				
00000		00000					Arena SA	BEL	NIA	StarStone Insurance Services Limited	Board, Management		Enstar Group Limited	Л	0
							Poseidon Insurance Co Pty Ltd				Ownership, Board,		Enstar Group		
00000		00000					in liquidation	AUS	I A	Kenmare Holdings Ltd	Management Ownership,	100.0	Limited	N	0
											Board.		Enstar Group		
00000		00000					Point Bay Insurance Limited	IMN	I A	Kenmare Holdings Ltd	Management Ownership,	100.0	Limited	N	0
00000		00000						BMU	NIA	Kenmare Holdings Ltd	Board, Management	59.0	Enstar Group Limited	N	0
							The til bay norallys Ellil tou	UIIU		normano noranigo Eta	Ownership,				
00000		00000					Alpha Insurance SA	BEL	IA	Harper Holdings SARL	Board, Management	99.0	Enstar Group Limited	N	0
											Ownership, Board,		Enstar Group		
00000		00000		-			. Alpha Insurance SA	BEL			Management Ownership,	1.0	Limited	N	0
00000		00000					Monument Insurance Group	BMU	I A	Kenmare Holdings Ltd	Board, Management	20 0	Enstar Group Limited	NI.	0

1	2	3	4	5	6	7	8	9	10	T 11	12	13	14	15	16
Group Code	2 Group Name	NAIC Company Code	ID Number	Federal RSSD	CIK	Name of Securities Exchange if Publicly Traded (U.S. or International)	Names of Parent, Subsidiaries or Affiliates	Domiciliary Location	Relationship to Reporting Entity		Type of Control (Ownership, Board, Management, Attorney-in-Fact,	If Control is Ownership Provide	Ultimate Controlling Entity(ies)/Person(s)	Is an SCA Filing Required? (Y/N)	*
										Monument Insurance Group	Ownership,		Enstar Group		
00000		00000					Monument Midco Limited	BMU	I.A	Limited	Board, Management	100.0	Limited	l N	0
00000							mondment winded Emilited	DINIO		Limitod	Ownership,	1100.0	L 11111 (OU		0
											Board,		Enstar Group		
00000		00000					Monument Finco Limited	KY	I A	Monument Midco Limited	Managément	100.0	Limited	N	Ω
											Ownership, Board,		Enstar Group		
00000		00000					Monument Re Limited	BMU	IA	Monument Finco Limited	Management	100 0	Limited	l N	0
											Ownership,				
											Board,		Enstar Group		
00000		00000					Monument Assurance DAC	IRL	I A	Monument Re Limited	Management	100.0	Limited	N	0
											Ownership, Board,		Enstar Group		
00000		00000					Monument Insurance DAC	IRL	IA	Monument Assurance DAC	Management	100.0	Limited	l N	0
00000							I morramore modranos bro			mortamort Addardred Bro	Ownership,		211111111111111111111111111111111111111	[
											Board,		Enstar Group		
00000		00000 45	5-0587344				Dana Companies LLC.	VA	NIA	Enstar Holdings (US) Inc	Management	100.0	Limited	N	0
							Dansuran David arment Con				Ownership,		Frankas Carrie		
00000		00000 06	6-1176572				Resource Development Gas Partners 1986–1 L.P	CT	NIA	EFMG LLC.	Board, Management	29.3	Enstar Group Limited	l M	0
00000		00000	0-11/03/2				Tarthers 1900-1 L.I		N I /\	Li MO ELO	Ownership,	29.0	L IIII I GU	,IN	
											Board,		Enstar Group		
00000		00000 34	4 - 1635926				Flight Operations, Inc	. DE	NIA	Dana Companies, LLC	Management	100.0	Limited	N	0
											Ownership,		Frankas Carrie		
00000		00000 16	6-1638371				CP Product, LLC	VA	NIA	Dana Companies, LLC	Board, Management	100.0	Enstar Group Limited	l N	0
00000		100000	0-103037 1				CF FTOUGET, LEG	M		Daria Comparties, LLC	Ownership,	1100.0	LIMITEGU	IN	
											Board,		Enstar Group		
00000		00000 16	6 - 1638379				Hose and Tubing Products, LLC	VA	NIA	Dana Companies, LLC	Management	100.0	Limited	N	0
											Ownership,		Frankas Carrie		
00000		00000 13	3-3061467				Reinz Wisconsin Gasket LLC	DE	NIA	Dana Companies, LLC	Board, Management	100.0	Enstar Group Limited	l N	0
00000		00000	3-3001407	-			Nemiz Wisconsin dasket LLC			Daria Comparties, LLC	Ownership,	100.0	L IIII I GU		0
							Torque-Traction Manufacturing				Board,		Enstar Group		
00000		00000 34	4-1938661				Technologies LLC	DE	N I A	Dana Companies, LLC	Management	100.0	Limited	N	0
											Ownership,				
00000		00000 38	8-2962714				Glacier Vandervell LLC	MI	NIA	Dana Companies, LLC	Board, Management	100 0	Enstar Group Limited	NI NI	0
00000		30	U-ZUUZI 14	-			TOTACTET VARIUETVETT LLC	JW 1	NIA	Daria Colliparites, LLC	Ownership,	100.0	LIMITEU	JN	0
											Board,		Enstar Group		
00000		00000 3	1 - 1485053				Dana Atlantic LLC	DE	NIA	Glacier Vandervell LLC	Management	100.0	Limited	N	
											Ownership,				
00000		00000	2 10/2/02				DWDAC Inc	DE	NI A	Dana Companies IIC	Board,	05.0	Enstar Group	N.I	0
00000		00000 06	6-1043482				BWDAC, Inc.	. ⊔⊏	NIA	Dana Companies, LLC	Management	J93.U	Limited	N	U

1	2	3	4	5	6	7		9	10	11	12	13	14	15	16
Group Code	2 Group Name	NAIC Company Code	ID Number	Federal RSSD	CIK	Name of Securities Exchange if Publicly Traded (U.S. or International)	Names of Parent, Subsidiaries or Affiliates	Domiciliary Location	Relationship to Reporting Entity		Type of Control (Ownership, Board, Management, Attorney-in-Fact.	If Control is Ownership Provide		Is an SCA Filing Required?	*
											Ownership,		Frates Craus		
00000		00000	06-1043482				BWDAC, Inc.	DE	NIA	EFMG LLC	Board, Management	5.0	Enstar Group Limited	l N	0
00000		00000	00-1040402				DHDAO, IIIC.			Li mo EEO	Ownership,		L 11111 (GU		
											Board,		Enstar Group		
00000		00000 1	16 - 1638383				EFMG LLC	VA	NIA	Dana Companies, LLC	Management	100.0	Limited	N	0
											Ownership,		F , 0		
00000		00000	06-1179038				Friction Material, Inc.	MA	NIA	EFMG LLC	Board, Management	100.0	Enstar Group Limited	N	0
00000			00-11/9030	-			Friction material, inc	JNIA	N I A	EFINIO LLO	Ownership,	100.0	LIMITEU	I	
											Board,		Enstar Group		
00000		00000 (06-1248286				Friction, Inc	DE	NIA	Friction Material, Inc	Management	100.0	Limited	N	0
											Ownership,				
00000		00000	00 4404740				Deal of Oceahanne Land	DE	NII A	Fritz Live	Board,	400.0	Enstar Group		0
00000		00000 (06-1121716	-			Brake Systems, Inc	DE	NIA	Friction, Inc	Management Ownership,	100.0	Limited	N	0
											Board,		Enstar Group		
00000		000009	94 - 1529218				EPE, Inc.	CA	NIA	Friction, Inc.	Management	100.0	Limited	N	0
										,	Ownership,				
											Board,		Enstar Group		
00000		00000 (06-1181144				Prattville Mfg., Inc	DE	NIA	Friction, Inc	Management	100.0	Limited	N	0
											Ownership, Board,		Enstar Group		
00000		00000 6	66-0418752				Echlin-Ponce, Inc.	DE	NIA	EFMG LLC	Management	100.0	Limited	l N	0
											Ownership,				·····
											Board,		Enstar Group		
00000		00000 5	51-0433617				ERS LLC.	VA	NIA	EFMG LLC	Management	100.0	Limited	N	0
											Ownership, Board,		Enstar Group		
00000			06-1188455				United Brake Systems, Inc.	DE	NIA	EFMG LLC	Management	100 0	Limited	l N	0
											Ownership,				
											Board,		Enstar Group		
00000		00000					Echlin Argentina S.A	AR	NIA	Kenmare Holdings Ltd	Management	99.9	Limited	N	0
											Ownership, Board.		Enstar Group		
00000		00000 2	22-2598656				Lipe Corporation	DE	NIA	EFMG LLC	Management	100.0	Limited	l N	0
00000							Lipo ourporation			Li mo EEO	Ownership,		L 11111 (Od	1	
							Lipe Rollway Mexicana S.A. de				Board,		Enstar Group		
00000		00000		ļ			C.V	MEX	NIA	Kenmare Holdings Ltd	Management	98.4	Limited	N	0
											Ownership,		Frator Craws		
00000			62-1141811				Midland Brake. Inc	DE	NIA	EFMG LLC	Board, Management	100.0	Enstar Group Limited	l N	0
			JZ-1141011				I I I I I I I I I I I I I I I I I I I			LI 1110 LL0	Ownership,	100.0	L IIII L GU	JN	
											Board,		Enstar Group		
00000		00000		1			Enstar Asia Pacific Pty Ltd	AUS	I A	Enstar Asia Holdings Limited	Management	100.0	Limited	N	0

SCHEDULE Y PART 1A – DETAIL OF INSURANCE HOLDING COMPANY SYSTEM

1	2	3	4	5	6	7	8	9	10	11	12	13	14	15	16
Group		NAIC Company	ID	Federal		Name of Securities Exchange if Publicly Traded (U.S. or	Names of Parent, Subsidiaries	Domiciliary	Relationship to Reporting	Directly Controlled by	Type of Control (Ownership, Board, Management, Attorney-in-Fact,	If Control is Ownership Provide	Ultimate Controlling	Is an SCA Filing Required?	
Code	Group Name	Code	Number	RSSD	CIK	International)	or Affiliates	Location	Entity	(Name of Entity/Person)	Influence, Other)	Percentage	Entity(ies)/Person(s)	(Y/N)	*
00000		00000					Malakite Underwriting Partners Limited	ARE	IA	StarStone Insurance Services	Ownership, Board, Management		Enstar Group Limited	N	0
00000		00000					Belmont Run-Off Limited	GBR	NIA	Kenmare Holdings Ltd	Ownership, Board, Management Ownership,	100.0	Enstar Group Limited	N	0
00000		00000	81-4004263				Clear Spring PC Acquisition Corp	DE	NIA	Clear Spring PC Holdings, LLC	Board, Management Ownership,	100.0	Enstar Group Limited	N	0
00000		. 00000	81-3986786				Clear Spring PC Holdings, LLC	DE	NIA	Enstar Holdings (US) Inc	Board, Management	20.0	Enstar Group Limited	N	0

Asterisk	Explanation

PART 1 - LOSS EXPERIENCE

			Current Year to Date		4
		1	2	3	Prior Year to
		Direct Premiums	Direct Losses	Direct Loss	Date Direct Loss
	Line of Business	Earned	Incurred	Percentage	Percentage
1.	Fire				0.0
2.	Allied lines		2	0.0	0.0
3.	Farmowners multiple peril			0.0	0.0
4.	Homeowners multiple peril			0.0	0.0
5.	Commercial multiple peril		(1.823.880)	0.0	0.0
6.	Mortgage guaranty			0.0	0.0
8.	Ocean marine			0.0	0.0
9.	Inland marine			0.0	0.0
10.	Financial quaranty				0.0
11.1	Medical professional liability -occurrence.				0.0
11.2	Medical professional liability -claims made			0.0	0.0
12.	Earthquake				0.0
13.	Group accident and health			0.0	0.0
14.	Credit accident and health			0.0	0.0
15.	Other accident and health			0.0	0.0
16.	Workers' compensation		2,486,615	0.0	0.0
17.1	Other liability occurrence		(779,404)	0.0	0.0
17.2	Other liability-claims made			0.0	0.0
17.3	Excess Workers' Compensation			0.0	0.0
18.1	Products liability-occurrence.		L(1) L	0.0	0.0
18.2	Products liability-claims made				0.0
19.1,19.2	Private passenger auto liability		(250)	0.0	0.0
19.3,19.4	Commercial auto liability		(167)	0.0	0.0
21.	Auto physical damage		(164)	0.0	0.0
22.	Aircraft (all perils)			0.0	0.0
23.	Fidelity			0.0	0.0
24.	Surety			0.0	0.0
26.	Burglary and theft			0.0	0.0
27.	Boiler and machinery			0.0	0.0
28.	Credit		ll	0.0	0.0
29.	International			0.0	0.0
30.	Warranty				0.0
31.	Reinsurance - Nonproportional Assumed Property	XXX	XXX	XXX	XXX
32.	Reinsurance - Nonproportional Assumed Liability	XXX	XXX	XXX	XXX
33.	Reinsurance - Nonproportional Assumed Financial Lines	XXX	XXX	XXX	XXX
34.	Aggregate write-ins for other lines of business	0	0	0.0	0.0
35.	TOTALS	0	(117,249)	0.0	0.0
DET	AILS OF WRITE-INS				
				0.0	0.0
3402					
	of remaining write-ins for Line 34 from overflow page	0	0		
3499. Total	s (Lines 3401 through 3403 plus 3498) (Line 34)	0	0	0.0	0.0

PART 2 - DIRECT PREMIUMS WRITTEN

	PART 2 - DIRECT PREMIUMS WRITTEN							
	Line of Business	1 Current Quarter	2 Current Year to Date	3 Prior Year Year to Date				
1.	Fire	0		0				
2.	Allied lines	0		0				
3.	Farmowners multiple peril	0		0				
4.	Homeowners multiple peril	0		0				
5.	Commercial multiple peril			0				
6.	Mortgage guaranty			0				
8.	Ocean marine		İ	0				
9.	Inland marine			0				
10.	Financial quaranty			0				
11.1	Medical professional liability-occurrence			0				
11.2	Medical professional liability-claims made	0		0				
12.	Earthquake			0				
13.	Group accident and health	0		0				
14.	Credit accident and health							
15.	Other accident and health			Ω				
16.	Workers' compensation			 N				
17.1	Other liability occurrence.			Ω				
17.1	Other liability-claims made.			 1				
17.2	Excess Workers' Compensation			٥				
17.3	Producto lightlity occurrence	0		٠				
10.1	Products liability-occurrence Products liability-claims made. 2 Private passenger auto liability 4 Commercial auto liability	0		0				
10.2	Products liability-claims made	0						
19.1,19.2	2 Private passenger auto liability							
19.3,19.4	Commercial auto liability	0		U				
۷١.	Auto physical damage		·····	U				
22.	Aircraft (all perils)			U				
23.	Fidelity			U				
24.	Surety			D				
26.	Burglary and theft			D				
27.	Boiler and machinery			0				
28.	Credit			0				
29.	International			0				
30.	Warranty							
31.	Reinsurance - Nonproportional Assumed Property	XXX	XXX					
32.	Reinsurance - Nonproportional Assumed Liability	XXX	XXX	ХХХ				
33.	Reinsurance - Nonproportional Assumed Financial Lines	XXX	ХХХ	XXX				
34.	Aggregate write-ins for other lines of business		0	0				
35.	TOTALS	0	0	0				
DET	TAILS OF WRITE-INS							
0.400								
	n. of remaining write-ins for Line 34 from overflow page		0	0				
	als (Lines 3401 through 3403 plus 3498) (Line 34)	0	n	n				
2.50. 1016	and (Emission of a modely of order) (Emission)		•					

4

PART 3 (000 omitted)

LOSS AND LOSS ADJUSTMENT EXPENSE RESERVES SCHEDULE

	LOSS AND LOSS ADJUSTMENT EXPENSE RESERVES SCHEDULE												
	1	2	3	4	5	6	7	8	9	10	11	12	13
Years in Which Losses Occurred	Prior Year-End Known Case Loss and LAE Reserves	Prior Year-End IBNR Loss and LAE Reserves	Total Prior Year-End Loss and LAE Reserves (Cols. 1 + 2)	2017 Loss and LAE Payments on Claims Reported as of Prior Year-End	2017 Loss and LAE Payments on Claims Unreported as of Prior Year-End	Total 2017 Loss and LAE Payments (Cols. 4 + 5)	Q.S. Date Known Case Loss and LAE Reserves on Claims Reported and Open as of Prior Year End	Q.S. Date Known Case Loss and LAE Reserves on Claims Reported or Reopened Subsequent to Prior Year End	Q.S. Date IBNR Loss and LAE Reserves	Total Q.S. Loss and LAE Reserves (Cols.7 + 8 + 9)	Prior Year-End Known Case Loss and LAE Reserves Developed (Savings)/ Deficiency (Cols. 4 + 7 minus Col. 1)	Prior Year-End IBNR Loss and LAE Reserves Developed (Savings)/ Deficiency (Cols. 5 + 8 + 9 minus Col. 2)	Prior Year-End Total Loss and LAE Reserve Developed (Savings)/ Deficiency (Cols. 11 + 12)
1. 2014 + Prior	13,727	32,721	46,448	2,229	0	2,229	13,036	0	30,894	43,930	1,538	(1,827)	(289)
2. 2015	0	0	0	0	0	0	0	0	0	0	0	0	0
3. Subtotals 2015 + prior	13,727	32,721	46,448	2,229	0	2,229	13,036	0	30,894	43,930	1,538	(1,827)	(289)
4. 2016	0	0	0	0	0	0	0	0	0	0	0	0	0
5. Subtotals 2016 + prior	13,727	32,721	46,448	2,229	0	2,229	13,036	0	30,894	43,930	1,538	(1,827)	(289)
6. 2017	xxx	xxx	xxx	xxx	0	0	XXX	0	0	0	xxx	XXX	XXX
7. Totals	13,727	32,721	46,448	2,229	0	2,229	13,036	0	30,894	43,930	1,538	(1,827)	(289)
Prior Year-End 8. Surplus As Regards Policy- holders	56,730										Col. 11, Line 7 As % of Col. 1, Line 7	Col. 12, Line 7 As % of Col. 2, Line 7	Col. 13, Line 7 As % of Col. 3, Line 7
											1. 11.2	2. (5.6)	
													Col. 13, Line 7

SUPPLEMENTAL EXHIBITS AND SCHEDULES INTERROGATORIES

The following supplemental reports are required to be filed as part of your statement filing. However, in the event that your company does not transact the type of business for which the special report must be filed, your response of **NO** to the specific interrogatory will be accepted in lieu of filing a "NONE" report and a bar code will be printed below. If the supplement is required of your company but is not being filed for whatever reason enter **SEE EXPLANATION** and provide an explanation following the interrogatory questions.

		Response
1.	Will the Trusteed Surplus Statement be filed with the state of domicile and the NAIC with this statement?	NO
2.	Will Supplement A to Schedule T (Medical Professional Liability Supplement) be filed with this statement?	NO
3.	Will the Medicare Part D Coverage Supplement be filed with the state of domicile and the NAIC with this statement?	NO
4.	Will the Director and Officer Insurance Coverage Supplement be filed with the state of domicile and the NAIC with this statement?	NO
xpla	nation:	
ar C	ode:	
ai O	oue.	

3.

OVERFLOW PAGE FOR WRITE-INS

PQ003 Additional Aggregate Lines for Page 03 Line 25. *LIAB

	1 Current Statement Date	2 December 31, Prior Year
2504. ACCOUNTS PAYABLE		0
2505. OTHER LIABILITIES.	266,346	6,439
2506. RETROACTIVE LIABILITIES.	(642,767)	1,619,846
2507. DIRECT PAYABLE EQUITIES & DEPOSITS	` ' '	0
2508.		0
2597. Summary of remaining write-ins for Line 25 from Page 03	(376,421)	1,626,285

PQ004 Additional Aggregate Lines for Page 04 Line 14. *STMTINCOME

	1	2	3
	Current Year	Prior Year	Prior Year Ended
	to Date	to Date	December 31
1404. BAD DEBT - REINSURANCE		0	765,000
1405.		0	0
1406.		0	0
1407.		0	0
1408.		0	0
1497. Summary of remaining write-ins for Line 14 from Page 04	0	0	765,000

SCHEDULE A – VERIFICATION

Real Estate		
	1	2
	Year To Date	Prior Year Ended December 31
Book/adjusted carrying value, December 31 of prior year	0	L0
2. Cost of acquired:		
2.1 Actual cost at time of acquisition 2.2 Additional investment made after acquisition 3. Current year change in encumbrances		L0
2.2 Additional investment made after acquisition		0
3. Current year change in encumbrances		0
4. Total gain (loss) on disposals		0
5. Deduct amounts received on disposals		0
Total foreign exchange change in book/adjusted carrying value		
7. Deduct current year's other-than-temporary impairment recognized		L0
Deduct current year's depreciation		L0
Book/adjusted carrying value at the end of current period (Lines 1+2+3+4-5+6-7-8)	0	0
10. Deduct total nonadmitted amounts	0	L0
11. Statement value at end of current period (Line 9 minus Line 10)	0	0

SCHEDULE B – VERIFICATION

	Mortgage Loans		
		1	2
			Prior Year Ended
		Year To Date	December 31
1.	Book value/recorded investment excluding accrued interest, December 31 of prior year	0	0
2.	Cost of acquired:		
	2.1 Actual cost at time of acquisition		0
	2.2 Additional investment made after acquisition		() [
3.	Capitalized deferred interest and other		L0
4.	Accrual of discount		0
5.	Capitalized deferred interest and other Accrual of discount. Unrealized valuation increase (decrease). Total gain (loss) on disposals. Deduct amounts received on disposals		0
6.	Total gain (loss) on disposals		0
7.			
8.	Deduct amortization of premium and mortgage interest points and commitment fees Total foreign exchange change in book value/recorded investment excluding accrued interest		0
9.	Total foreign exchange change in book value/recorded investment excluding accrued interest		0
10.	Deduct current year's other-than-temporary impairment recognized		0
11.	Book value/recorded investment excluding accrued interest at end of current period (Lines 1+2+3+4+5+6-7-		
	8+9-10)		0
12.	Total valuation allowance		0
13.	Subtotal (Line 11 plus Line 12)	0	0
14.	Deduct total nonadmitted amounts	0	0
15.	Statement value at end of current period (Line 13 minus Line 14)	0	0

SCHEDULE BA – VERIFICATION

Other Long-Term Invested Assets		
_	1	2
		Prior Year Ended
	Year To Date	December 31
Book/adjusted carrying value, December 31 of prior year	17,505,537	5,324,010
2. Cost of acquired:		
2.1 Actual cost at time of acquisition		10,203,037
2.1 Actual cost at time of acquisition 2.2 Additional investment made after acquisition 3. Capitalized deferred interest and other. 4. Accrual of discount.		1,971,148
Capitalized deferred interest and other		0
4. Accrual of discount		0
Unrealized valuation increase (decrease)	479,115	288,394
Total gain (loss) on disposals		238,617
5. Unrealized valuation increase (decrease) 6. Total gain (loss) on disposals 7. Deduct amounts received on disposals 8. Deduct amortization of premium and depreciation 9. Total foreign exchange change in book/adjusted carrying value 10. Deduct current year's other-than-temporary impairment recognized	1,279,125	519,669
Deduct amortization of premium and depreciation		0
Total foreign exchange change in book/adjusted carrying value		0
Deduct current year's other-than-temporary impairment recognized		0
11. Book/adjusted carrying value at end of current period (Lines 1+2+3+4+5+6-7-8+9-10)	16,705,527	17,505,537
12. Deduct total nonadmitted amounts		0
13. Statement value at end of current period (Line 11 minus Line 12)	16,705,527	17,505,537

SCHEDULE D - VERIFICATION

		1	2
			Prior Year Ended
		Year To Date	December 31
1.	Book/adjusted carrying value of bonds and stocks, December 31 of prior year	152 , 465 , 157	165 , 521 , 182
2.	Cost of bonds and stocks acquired	11,269,215	39,023,113
	Accrual of discount		63,606
4.	Unrealized valuation increase (decrease)	28,550	453,275
5.	Total gain (loss) on disposals	(46,436)	(90,643)
6.	Deduct consideration for bonds and stocks disposed of	24,613,481	51,976,815
7.	Deduct amortization of premium	202,317	528,561
8.	Total foreign exchange change in book/adjusted carrying value		
9.	Deduct current year's other-than-temporary impairment recognized		0
10.	Book/adjusted carrying value at end of current period (Lines 1+2+3+4+5-6-7+8-9)	138,928,530	152,465,157
11.	Deduct total nonadmitted amounts	0	0
12.	Statement value at end of current period (Line 10 minus Line 11)	138,928,530	152,465,157

SCHEDULE D - PART 1B

Showing the Acquisitions, Dispositions and Non-Trading Activity

During the Current Quarter for all Bonds and Preferred Stock by NAIC Designation

NAIC Designation	1 Book/Adjusted Carrying Value Beginning of Current Quarter	2 Acquisitions During Current Quarter	3 Dispositions During Current Quarter	4 Non-Trading Activity During Current Quarter	5 Book/Adjusted Carrying Value End of First Quarter	6 Book/Adjusted Carrying Value End of Second Quarter	7 Book/Adjusted Carrying Value End of Third Quarter	8 Book/Adjusted Carrying Value December 31 Prior Year
BONDS								
1. NAIC 1 (a)	120,222,912	9,252,264	12,648,057	(44,523)	120,222,912	116,782,596	0	125,522,060
2. NAIC 2 (a)	27 ,271 ,123		469,842	(17,336)	27 , 271 , 123	26,783,945	0	30 ,752 ,607
3. NAIC 3 (a)	798,000			1,000	798,000	799,000	0	796,000
4. NAIC 4 (a)	0				0	0	0	0
5. NAIC 5 (a)	0				0	0	0	0
6. NAIC 6 (a)	0				0	0	0	0
7. Total Bonds	148,292,035	9,252,264	13,117,899	(60,858)	148,292,035	144,365,542	0	157,070,666
PREFERRED STOCK								
8. NAIC 1	0				0	0	0	0
9. NAIC 2	0				0	0	0	0
10. NAIC 3	0				0	0	0	0
11. NAIC 4	0				0	0	0	0
12. NAIC 5	0				0	0	0	0
13. NAIC 6	0				0	0	0	0
14. Total Preferred Stock	0	0	0	0	0	0	0	0
15. Total Bonds & Preferred Stock	148,292,035	9,252,264	13,117,899	(60,858)	148,292,035	144,365,542	0	157,070,666

(a) Book/Adjusted Carrying Value column for the end of the current reporting period includes the following amount of short-term and cash equivalent bonds by NAIC designation: NAIC 1 \$	5,253,565 ;	NAIC 2 \$199,969

NAIC 3 \$; NAIC 4 \$; NAIC 5 \$; NAIC 6 \$

SCHEDULE DA - PART 1

Short-Term Investments

	1	2	3	4	5
					Paid for Accrued
	Book/Adjusted			Interest Collected	Interest
	Carrying Value	Par Value	Actual Cost	Year To Date	Year To Date
9199999	5,453,534	XXX	5,453,503	574	

SCHEDULE DA - VERIFICATION

Short-Term Investments

	1	2
	Year To Date	Prior Year Ended December 31
Book/adjusted carrying value, December 31 of prior year	4,622,031	7,235,024
Cost of short-term investments acquired	34,820,825	164,256,674
3. Accrual of discount	38	5,076
Unrealized valuation increase (decrease)	(588)	588
5. Total gain (loss) on disposals	1,380	1,033
Deduct consideration received on disposals	33,990,153	166,857,953
7. Deduct amortization of premium		18,410
Total foreign exchange change in book/adjusted carrying value		0
Deduct current year's other-than-temporary impairment recognized		0
10. Book/adjusted carrying value at end of current period (Lines 1+2+3+4+5-6-7+8-9)	5,453,534	4,622,031
11. Deduct total nonadmitted amounts		0
12. Statement value at end of current period (Line 10 minus Line 11)	5,453,534	4,622,031

Schedule DB - Part A - Verification NONE

Schedule DB - Part B - Verification NONE

Schedule DB - Part C - Section 1

NONE

Schedule DB - Part C - Section 2

NONE

Schedule DB - Verification NONE

SCHEDULE E - VERIFICATION

(Cash Equivalents)

		1 Year To Date	2 Prior Year Ended December 31
1.	Book/adjusted carrying value, December 31 of prior year	0	0
	Cost of cash equivalents acquired		
3.	Accrual of discount		22 , 136
4.	Unrealized valuation increase (decrease)		0
5.	Total gain (loss) on disposals.		239
6.	Deduct consideration received on disposals		133,474,606
7.	Deduct amortization of premium		360
8.	Total foreign exchange change in book/adjusted carrying value		0
9.	Deduct current year's other than temporary impairment recognized		0
10.	Book/adjusted carrying value at end of current period (Lines 1+2+3+4+5-6-7+8-9)	0	0
11.	Deduct total nonadmitted amounts		0
12.	Statement value at end of current period (Line 10 minus Line 11)	0	0

Schedule A - Part 2

NONE

Schedule A - Part 3

NONE

Schedule B - Part 2

NONE

Schedule B - Part 3

NONE

SCHEDULE BA - PART 2

Showing Other Long-Term Invested Assets ACQUIRED AND ADDITIONS MADE During the Current Quarter													
				Showing Other Long-Term In	vested Assets ACQUIR	RED AND ADDITIONS	MADE During the	Current Quarter					
1	2	Lo	cation	5	6	7	8	9	10	11	12	13	
CUSIP	Name of Description	3	4	Name of Vendor or	NAIC Designs et ion	Date Originally Acquired	Type and	Actual Cost at Time of	Additional Investment	Amount of	Commitment for Additional	Percentage of	
Identification	Name or Description	City	State	General Partner	Designation	Acquirea	Strategy	Acquisition	Made After Acquisition	Encumbrances	Investment	Ownership	
				······			ļ						
				······			<u></u>						
4499999 - Su	ubtotals - Unaffiliated							0	0	0	0	XXX	
											· .		

SCHEDULE BA - PART 3

	Showing Other Long-Term Invested Assets DISPOSED, Transferred or Repaid During the Current Quarter																		
				Showing Other Long-Term Inves	sted Assets	s DISPOSE	D, Transferr	red or Rep	aid During	the Curren	t Quarter								
1	2	Loca	ntion	5	6	7	8		Change	e in Book/Adj	usted Carryin	g Value		15	16	17	18	19	20
		3	4					9	10	11	12	13	14	1					
							Book/		Current	Current				Book/Adjusted					
							Adjusted		Vear's	Year's		Total	Total	Carrying					
							Carrying	Unrealized	(Depreciation)	Other Than	Capitalized	Change	Foreign	Value		Foreign	Realized	Total	
				Name of Purchaser or	Date	l <u>.</u>	Value Less	valuation	or	Temporary	Deferred	in	Exchange	Less		Exchange	Gain	Gain	
CUSIP	Name or			Originally	Disposal	Encumbrances	Increase	(Amortization)/	Impairment	Interest	B./A.C.V.	Change in	Encumbrances		Gain (Loss)	(Loss) on	(Loss) on	Investment	
Identification	Description	City	State	Acquired	Date	Prior Year	(Decrease)	Accretion	Recognized	and Other	(9+10-11+12)	B./A.C.V.	on Disposal	Consideration	on Disposal	Disposal	Disposal	Income	
	imited Liability Company Interests that h																		
	GOLDMAN SACHS VINTAGE FUND VI		NY	Goldman Sachs Vintage Fund VI	12/31/2016	06/05/2017					97,941	97,941		645,275	645,275		(6,615)	(6,615)	
	VARADERO ALTERNATIVE FIXED INCOME,			Varadero Alternative Fixed Income,															
000000-00-0	L.P	Chicago	IL	L.P	09/30/2016						120	120		15,000	15,000			0	
2199999 - Joint, Partn	ership or Limited Liability Company Inte	rests that have the Unde	erlying Characteristics -	Other - Unaffiliated			0	0	0	0	98,061	98,061	0	660,275	660,275	0	(6,615)	(6,615)	0
Any Other Class of As																			
	College & Univ Facility Loan Trust One																		
193990 - 11 - 6	Class B CE			College & Univ Loan	12/06/1989							0		30, 183	30,183			0	
4299999 - Any Other (Class of Assets - Unaffiliated			0	0	0	0	0	0	0	30,183	30,183	0	0	0	0			
4499999 - Subtotal	ls - Unaffiliated			0	0	0	0	98,061	98,061	0	690,458	690,458	0	(6,615)	(6,615)	0			
4599999 - Subtotal	ls - Affiliated					0	0	0	0	0	0	0	0	0	0	0	0	0	
4699999 Totals	•						0	0	0	0	98,061	98,061	0	690,458	690,458	0	(6,615)	(6,615)	0

SCHEDULE D - PART 3

Show All Long-Term Bonds and Stock Acquired During the Current Quarter

	Show All Long-Term Bonds and Stock Acquired During the Current Quarter 1 2 3 4 5 6 7 8 9 10 1 2 3 4 5 6 7 8 9 10													
1	2	3	4	5	6	7	8	9	10					
1	_	,	·	•	_	-	-	-	NAIC					
									I_ INAIC					
									Designation or					
CUSIP					Number of	Actual		Paid for Accrued	NAIC Designation or Market					
CUSIP Identification	Description	Foreign	Date Acquired	Name of Vendor	Shares of Stock	Actual Cost	Par Value	Interest and Dividends	Indicator (a)					
identification	Description	Foreign	Date Acquired	Name of Vendor	Shares of Stock	Cost	Fai value	interest and Dividends	Indicator (=)					
									ļ					
							1		1					
							1		†					
							·····		t					
									ļ					
L									1					
									·					
									1					
							1		†					
									·					
			ļ				 		ļ					
ļ							ļ							
									1					
			• • • • • • • • • • • • • • • • • • • •				1							
							†		†					
									 					
9999999 Totals						0	XXX	0	XXX					
								·	1					

(a) For all common stock bearing the NAIC market indicator "U" provide: the number of such issues

SCHEDULE D - PART 4

Show All Long-Term Bonds and Stock Sold, Redeemed or Otherwise Disposed of During the Current Quarter																				
		Lal	_		Sho	w All Long-	Term Bonds	and Stock So	old, Redeeme				urrent Quarte							
1	2	3 4	5	6	7	8	9	10		Change in I	Book/Adjusted C	arrying Value		16	17	18	19	20	21	22
									11	12	13	14	15							
		_F							11	12	13	14	15							NAIC
		 																		Desig-
		r									Current Year's			Book/				Bond		nation
		e						Prior Year	Unrealized		Other Than		Total Foreign	Adjusted	Foreign			Interest/Stock	Stated	or
CUSIP		i		Number of				Book/Adjusted		Current Year's	Temporary	Total Change in		Carrying Value	Exchange Gain		Total Gain	Dividends	Contractual	Market
Identi-		g Disposal	1	Shares of		l <u> </u>	1	Carrying	Increase/	(Amortization)/	Impairment	B./A.C.V.	Change in	at	(Loss) on	(Loss) on	(Loss) on	Received	Maturity	Indicator
fication	Description	n Date	Name of Purchaser	Stock	Consideration	Par Value	Actual Cost	Value	(Decrease)	Accretion	Recognized	(11+12-13)	B./A.C.V.	Disposal Date	Disposal	Disposal	Disposal	During Year	Date	(a)
	S. Governments GN 595461 - RMBS	06/01/2017.	Paydown.	1	391	381	408	384		(2)		(2)		381		1	1 0	10	11/15/2032	1
36200B-3W-5	GN 596713 - RMBS	06/01/2017	Paydown		381	236	252	237		(1)		(1)					1	5	11/15/2032	1
36200B-6C-6	. GN 596767 - RMBS	06/01/2017.	Paydown		346	346	369	349		(3)		(3)		346			0	7	12/15/2032	1
36200B-6N-2	. GN 596777 - RMBS	06/01/2017			7,451	7,451	7,814			1		1		7,451		ļ	ļ0	174	12/15/2032	1
36200B-BZ-9 36200D-2B-8	. GN 595956 - RMBS	06/01/2017.	PaydownPaydown		137 116	137 116	147	138						137		0	J	3	12/15/2032 11/15/2032	1
36200E-HZ-7	GN 598848 - RMBS	06/01/2017			376	376	401	379		(3)		(3)		376			0	8	11/15/2032	1
36201F-WW-3	GN 582161 - RMBS	06/01/2017.	Paydown		6,827	6,827	7,302			(36)		(36)		6,827			0	112	06/15/2032	1
	. GN 589550 - RMBS	06/01/2017				ļ <u>17</u>	18	17		ļō	ļ			17		. ō	ļō	ļ0	12/15/2032	ļ
362015-NW-5	. GN 591805 - RMBS	06/01/2017.	Paydown	+	41	41	44	41						41		0		1	12/15/2032	1
36202D-XD-8.	G2 003376 - RMBS	06/01/2017		1	3,788	3,788	3,968	3,884		(96)		(96)		3,788		.0			04/20/2033	1
36202D - ZC - 8_	G2 003376 - RMBS	06/01/2017	Paydown	4	5,907	5,907	6,131	5,910		(4)		(4)		5,907			ļ0	134	09/20/2018	11
36202E - XB - 0	. G2 004274 - RMBS G2 004289 - RMBS	06/01/2017.			14,336 21,717	14,336 21,717	14,896	14,426		(90)		(90)		14,336 21,717			ļū	259 405	11/20/2023	1
	G2 004289 - RMBS	06/01/2017		+	21,717		22,643			(9)		(9)		3,275		†	t	405	11/20/2038	1
36203L-F8-0	GN 352191 - RMBS	06/01/2017			1,647	1,647	1,785			(5)		(5)		1,647		0	0	48	05/15/2023	11
36203L -SH-6 36203N -6T -0	. GN 352520 - RMBS	06/01/2017.	Paydown		308	308	336	310		(1)		(1)		308			0	9	11/15/2023	1
36203N-6T-0		06/01/2017			1,293	1,293	1,402			(10)		(10)		1,293		0	L0	32	11/15/2023	[]!
36206R -HK -5 36208C -FW -2	GN 418834 - RMBS GN 446681 - RMBS	06/01/2017. 06/01/2017			2,379	114	2.593	114		1				2.379		h	1	40	03/15/2029	1
36208Y-C6-4		06/01/2017			206	206	213	208		(2)		(2)		206			0	4	02/15/2029	11
36209F-CW-7	GN 469985 - RMBS	06/01/2017.			504	504	543			(4)		(4)		504		0	0	11	02/15/2029	1
36209H-4E-2	GN 472521 - RMBS	06/01/2017			442	442				(5)	ļ	(5)		442		ļ	0	9	04/15/2029	ļ
36210F -D9 -4 36212D -5G -0	. GN 490728 - RMBS GN 531047 - RMBS.	06/01/2017.			502	502	541 949	506		(5)		(3)		502			ļ	10	10/15/2028	1
36213A - CC - 6	GN 548267 - RMBS.	06/01/2017			4	4	5	4				0		4			0	0	01/15/2032	1
36213E-3U-8_	GN 552611 - RMBS	06/01/2017.	Paydown		2,057	2,057	2,242	2,071		(14)		(14)		2,057		0	0	65	06/15/2032	1
	GN 555510 - RMBS	06/01/2017.			4	4	5	4		0		0		4		0	0	0	09/15/2031	ļ
	GN 654915 - RMBS	06/01/2017.			4,404	4,404	4,498	4,432		(28)		(28)		4,404			ļ	82	06/15/2021 05/15/2022	1
36295P-X4-9	GN 676699 - RMBS	06/01/2017			4,844	4,844	5.102			(24)		(24)		4,844			1	96	02/15/2023	1
36295U-DH-1	GN 680604 - RMBS	06/01/2017.	Paydown		5,120	5, 120	5,389	5,147		(28)		(28)		5,120		0	0	99	12/15/2022	1
	GN 693419 - RMBS	06/01/2017			3,640	3,640	3,841	3,668		(28)		(28)		3,640			0	72	06/15/2023	ļ <u>1</u>
	GNR 0560B WG - CM0/RMBS	06/01/2017. 06/01/2017			21.908	21,908	22,828			(40)		(40)		6,616 21,908		h	1	126	11/15/2023 02/20/2034	1
	GNR 1333 A - CMBS.	06/01/2017			3,090	3,090	3,076	3,083		8		8		3,090			0	11	07/16/2038	11
912828-L5-7	UNITED STATES TREASURY	06/01/2017.			24,678	25,000	25,783	25,732		(45)		(45)		25,688		(1,010)	(1,010)269	09/30/2022	1
012020 NT 0	UNITED STATES TREASURY	06/04/2047	NOMURA SÉCÚRITIES/FIXED		103,207	100 000	104 745	103.513		(342)	1	(342)		103, 172		0.4	24	4 000	00/15/0000	4
912828-07-8	UNITED STATES TREASURY UNITED STATES TREASURY	06/01/2017.				100,000	104,715	85,294		(342)		(342)				(1,589)	(1,589	1,936	08/15/2020 04/30/2021	1
ı		l I	NOMURA SECURITIES/FIXED							1		i ' '				\ \ \ \ \ \ \ \ \ \ \ \ \ \ \ \ \ \ \	, ,			[
912828-QY-9_	UNITED STATES TREASURY	06/01/2017.	INCOME		217,662	215,000	222,937	218,461		(783)		(783)		217,677		(16)	(16	3,768	07/31/2018	1
012828 DH E	UNITED STATES TREASURY	06/01/2017	JP MORGAN CHASE BANK/HSBCSI		50,074	50,000	50,195	50,097		(20)	1	(20)		.50,077		/2\	/2	423	09/30/2018	4
312020-NA-0		1	MERRILL LYNCH PIERCE	-†						(20)		(20)				(3)		/423	08/30/2010	
912828-UJ-7	UNITED STATES TREASURY	06/01/2017.	FENNER		149,718	150,000	148,377	149 , 428		190		190		149,618		100	100	1,022	01/31/2018	11
	UNITED STATES TREASURY	06/01/2017.			25,043	25,000	24,941	24,978		5		5		24,983		60	60		06/30/2018	ļ <u>1</u>
912828-WP-1_	<u> </u>		Maturity @ 100.0		175,000	175,000	174,781	174,967		33		33		175,000		/0 /00	0		06/15/2017	11
	- Bonds - U.S. Governmer	nts			957,027	952,964	970,897	960,942	0	(1,495)	0	(1,495)	0	959,450	0	(2,423)	(2,423	11,601	XXX	XXX
Rouas - All	Other Governments I INTERNATIONAL BANK FOR		SG AMERICAS SECURITIES,	1		1	1			T	1	I	1	1		T	ı	1	ı	
459058-FY-4	RECONSTRUCTION AN	06/01/2017		1	748,620	750,000	745,928	<u> </u>		227	L	227	L	746 . 155		2.465	2,465	4.417	01/26/2022	1FE
	- Bonds - All Other Govern			···	748,620	750,000			n	227	n	227	0		n	2,465	2,465		XXX	XXX
			ent and all Non-Guaranteed	Obligations of A					ubdivisions					. , , , , ,		, ,,,,,,	,	, , , , , , , , , , , , , , , , , , , ,		
3128DV - DY - 6	. FH D91919 - RMBS	06/01/2017.	Paydown.		168	168	176	167		0		0		168			0	5	01/01/2018	1
	FH G14433 - RMBS	06/01/2017.			16,258	16,258	16,661	16,422		(164)		(164)		16,258			ļŏ	142	05/01/2027	1
3128MJ-U8-1 3128MJ-UW-8	FH G08606 - RMBSFH G08596 - RMBS	06/01/2017.		+	15,223	15,223	16,243	16,128		(905)	····	(905)				n	t0	213	09/01/2044	1
3128MJ-V2-3	FH G08632 - RMBS	06/01/2017	Paydown.	1	9,029 6,034	6.034	6,304	6,390		(356)		(356)		6,034		1	0	72	03/01/2044	1
3128MM-PZ-0	FH G18439 - RMBS	06/01/2017.	Paydown		14,110	14,110	14,595	14,226		(116)		(116)		14,110		0	0	124	07/01/2027	1
3128MM - VZ - 3	FH G18631 - RMBS	06/01/2017			8,461	8,461	8,482			(21)	ļ	(21)		8,461		ļ	ļō	35	02/01/2032	ļ
3128PY-SK-6	FH J18628 - RMBSFH C04444 - RMBS	06/01/2017.		+	8,925 1,583		9,255 1,647	9,057 1,590		(133)		(133)		8,925 1,583		0	I	97	04/01/2027	1
31292S-BK-5	FH C09042 - RMBS.	06/01/2017		1	6.633	6.633				(205)		(205)		6.633		1	1	79	05/01/2043	1 1

SCHEDULE D - PART 4

Chaw All Lang Tarn	n Bonds and Stock Sold.	Dadaamad ar Othanuica	Dianacad of During the	Current Ouerter

Show All Long-Term Bonds and Stock Sold, Redeemed or Otherwise Disposed of During the Current Quarter 1 2 3 4 5 6 7 8 9 10 Change in Book/Adjusted Carrying Value 16 17 18 19 20 21 22																					
1	2	3	4	5	6	7	8	9	10		Change in E	Book/Adjusted Ca	arrying Value		16	17	18	19	20	21	22
										11	12	13	14	15							
		F								• • •	1-	10	'-	10							NAIC
		0																			Desig-
		r							5. ,/			Current Year's		. .	Book/				Bond		nation
CUSIP		e			Number of				Prior Year Book/Adjusted	Unrealized Valuation	Current Year's	Other Than Temporary	Total Change in	Total Foreign Exchange	Adjusted Carrying Value	Foreign Exchange Gain	Realized Gain	Total Gain	Interest/Stock Dividends	Stated Contractual	or Market
Identi-		<u> </u>	Disposal		Shares of				Carrying	Increase/	(Amortization)/	Impairment	B./A.C.V.	Change in	at	(Loss) on	(Loss) on	(Loss) on	Received	Maturity	Indicator
fication	Description	n	Date	Name of Purchaser	Stock	Consideration	Par Value		Value	(Decrease)	Accretion	Recognized	(11+12-13)	B./A.C.V.	Disposal Date	Disposal	Disposal	Disposal	During Year	Date	(a)
31306Y -R3 -7 31307N -E3 -4	FH J21406 - RMBS FH J31954 - RMBS		.06/01/2017	Paydown		3,198	3, 198 15, 914	3,338	3,214		(16)		(16)		3,198 			0	31	12/01/2027	ļ
3130/N-E3-4	. FR J31934 - KMD3	···	.06/01/2017	Paydown	·	15,914 250,000	250,000	249,518	249.938		(796)		62	/	250,000				101	12/01/2028	1
3130A4-GJ-5	FEDERAL HOME LOAN BANKS	lL	.06/01/2017	. Citigroup (SSB)		169,776	170 .000	169,922	169.967		9		9		169,976		(200)	(200	1,047	04/25/2018	11
3132HP-QD-9 3132J6-5D-2	FH Q13152 - RMBS FH Q15843 - RMBS		.06/01/2017	Paydown	· 	5,090	5,090 24,933	5,322	5,116		(26)		(26)	}	5,090 24,933			0		11/01/204202/01/2043	11
	FH Q17455 - RMBS		.06/01/2017	Paydown		34,094	34,094	36,024	35,503		(1,410)		(1,410)		34,094		0	0	411	04/01/2043	11
	. FH V80509 - RMBS		.06/01/2017	Paydown	ļ	11,330	11,330	11,890	11,828		(497)		(497)		11,330		0	0	161	10/01/2043	1
3132L6-AK-7 3132L7-5E-5	FH V80910 - RMBS FH V82645 - RMBS		.06/01/2017	Paydown		1,019 7 399	1,019 7,399	1,055 7,267	1,029 7 267		(10)		(10) 132)	1,019 7,399		h		14	12/01/2043	1
3132M8-3G-9	FH Q28299 - RMBS	ļļ	.06/01/2017	Paydown	1	7,399 11,147	11,147	11,738	7,267		(487)		(487)		11,147			0	152	09/01/2044	1
3132M9-2R-4 3132QW-MS-5	FH Q29184 - RMBS. FH Q39368 - RMBS.		.06/01/2017	Paydown	ļ	9,372	9,372 7,772	10,011	9,908		(536)		(536)		9,372 .7,772			ŏ	131	10/01/2044	11
	FH C90202 - RMBS		.06/01/2017	Paydown Paydown	†	7,772 162	1,7,772				(308)		(358)	·	162		0		7	03/01/2046	1
ı	FEDERAL NATIONAL MORTGAGE	l I		BARCLAYS CAPITAL	T				İ		Ī		<u> </u>		i i						
3135G0-ZG-1	ASSOCIATION		.06/01/2017	SECURITIES		35,208	35,000	35,403	35,255		(34)		(34)		35,221 23		(14)	(14	408	09/12/2019	1FE
31371K-MH-1	FN 251415 - RMBS FN 254260 - RMBS		.04/25/2017	VARIOUS.	1	23	12	12	12		1		1					0		04/01/2017	11
31388A - RT - 3	FN 599098 - RMBS		.06/01/2017	Paydown	ļ	43	43	47	43				ŏ		43		0	ŏ	. [<u>-</u> 1]	12/01/2031	11
31388N-DC-7 31388Q-KN-8	FN 609499 - RMBS FN 611501 - RMBS		.06/01/2017	Paydown		63	63	<u>6</u> 8	63		łυ		l0		63]	10/01/2031 11/01/2031	1
31388U-K6-6	FN 615117 - RMBS		.06/01/2017	Paydown		81	81	85	81		0		.0		81			0	2	11/01/2031	11
	FN AJ4994 - RMBS		.06/01/2017		ļ	2,429	2,429	2,614	2,564		(135)		(135)		2,429			0	39	11/01/2041	1
3138EJ-RA-8 3138EK-FB-6	FN AL2280 - RMBS FN AL2861 - RMBS		.06/01/2017	Paydown	+	1,799 3,601	1,799 3,601	1,906 3,699	1,823		(24)		(24)		1,799 3,601		0		43	09/01/2042	1
3138EK-HJ-7	FN AL2932 - RMBS	ļļ	.06/01/2017	Paydown		1,316	1,316	1,384	1,333		(17)		(17)		1,316			0	16	07/01/2042	11.
3138EK-YW-9 3138EM-3Z-2	FN AL3424 - RMBS		.06/01/2017	Paydown		5,383 3,490	5,383 3,490	5,643	5,640 3,686		(257)		(257)		5,383 3,490			0	73	01/01/2043	1
3138EN-4H-9	FN AL6223 - RMBS		.06/01/2017	Paydown		14,164	14.164	15,412	15,374		(1,210)		(1,210)		14.164		0	0	218	08/01/2044	1
3138EP-LF-9	FN AL6625 - RMBS	ļļ	.06/01/2017	Paydown		8.835	8,835	9,125	9,123		(288)		(288)					0	107	05/01/2043	1
3138ET-2J-4 3138LS-L7-3	FN AL8876 - RMBS FN A02149 - RMBS		.06/01/2017 .06/01/2017	PaydownPaydown	ł	5, 140 335	5,140	5,349	5,351		(211)		(211)	}	5,140 335			0	51	10/01/2044	11
3138MC-XL-3	FN AP8782 - RMBS		.06/01/2017	Paydown		8.911	335	9,141	355 9,101		(190)		(190)		8,911			0	65	11/01/2042	11
3138MN-UW-8	FN AQ6896 - RMBS		.06/01/2017	Paydown		13,970	13,970	14,315	14,182		(212)		(212)		13,970			0	90	12/01/2027	1
3138MP-YV-1 3138W9-BF-6	FN AQ7923 - RMBS FN AS0037 - RMBS		.06/01/2017	Paydown		9,244 6,856	9,244 6,856	9,651 7,199	9,562 7,198		(318)		(318)		9,244 6,856		n		96	12/01/2042	1
3138W9-HL-7	FN AS0234 - RMBS	ļļ	.06/01/2017	Paydown		1,353	1,353	1,419	1,371		(17)		(17)		1,353			0	18	08/01/2043	1
	FN AS2038 - RMBS		.06/01/2017			19,775	19,775	21,512	21,396		(1,621)		(1,621)		19,775			0	276	03/01/2044	1
3138WD-ME-8 3138WF-NN-2	FN AS3956 - RMBS FN AS5796 - RMBS	<u> </u>	.06/01/2017	PaydownPaydown.	1	5,877	5,877 18,373	6,293	6,225		(348)		(348)		5,877 18,373				77	12/01/2044	11
3138WJ-H2-7	FN AS8348 - RMBS	ļļ	.06/01/2017	Paydown		23,887	23,887	24,372	24,367		(480)		(480)		23,887		0	0	177	11/01/2036	11
3138WR-JN-1 3138WV-X5-5	FN AT3868 - RMBS FN AT7899 - RMBS		.06/01/2017	Paydown	·	8,247 11,711	8,247 11,711				(214)		(214)	}	8,247 11,711		n	0	113	06/01/2043 07/01/2043	11
3138YK-FW-8	FN AY5580 - RMBS		.06/01/2017	Paydown.		13,095	13,095	13,584	13,524		(429)		(429)		13,095		1	0	134	06/01/2045	11
3138YM-JM-2	FN AY7467 - RMBS		.06/01/2017	Paydown		10,839 65	10,839	11,403	11,324		(485)		(485)		10,839		0	ļō	153	04/01/2045	1
31390E-HN-5	FN 643837 - RMBS FN 649773 - RMBS		.06/01/2017	VARIOUS	†	2,709	65 2,709		65		⁰		, , , , , , , , , , , , , , , , , , ,				l			05/01/2017	1
31410L -K3-5	FN 649773 - RMBS FN 890514 - RMBS	ļļ	.06/01/2017	Paydown		13.969	13.969	14,556	14,546		(577)		(577)		13,969			0	185	12/01/2042	11
31417B-7A-9 31417D-AT-0	FN AB5388 - RMBS FN AB6317 - RMBS		.06/01/2017	Paydown	+	17,333 7,190	17,333	18,555 7,520	18,547 7,516		(1,214)		(1,214)					0	238	06/01/2042	1
31417D-FP-3	FN AB6473 - RMBS		.06/01/2017	Paydown.	1	10,517	10,517	10,790	10,694		(177)		(320)				1	0	69	10/01/2027	11
31417D-TR-4_	FN AB6859 - RMBS	ļļ	.06/01/2017	Paydown		5,346	5,346	5,556	5,555		(209)		(209)		5,346			0	57	11/01/2042	1
	FN AB7397 - RMBS FN AB9019 - RMBS		.06/01/2017 .06/01/2017		ł	1, 161 17, 311	1,161 17,311	1,215	1,203		(42)		(42)	}	1,161 17,311		0	0	12	12/01/2042	1
31417G-Y6-7	FN AB9732 - RMBS	ll	.06/01/2017	Paydown		5,143	5,143	5.099	5,104 5,016		38		38		5,143			0	41	06/01/2028	1
31418A - 5Z - 7	FN MA1763 - RMBS	ļļ	.06/01/2017	Paydown	<u> </u>	4,892	4,892	5,039	5,016		(124)		(124)		4,892			0	55	01/01/2034	1
3199999 -				al Assessment and all Non-				1					1								
	Obligations of Agencie Subdivisions	s and	a Autnorities	s of Governments and Their	r Political	957.364	957.381	979.754	951.200	n	(18.813)	n	(18.813)	n	957.578	n	(214)	(214	8.299	XXX	XXX
Bonds - Indi	ustrial and Miscellaneous	(Unaf	ffiliated)			337,304	337,301	373,734	301,200	0	(10,013)	U	(10,013)	0	551,510	0	(214)	(214	0,233	ллл	
	AEP A A4 - ABS		.05/01/2017	Paydown							(16,868)		(16,868)					0		01/01/2020	1FE
022765 44 0	AMERICAN AIRLINES 2016-2					E 050	E 050	E 050	E 050		1				E 050			,	, I		
023765-AA-8	PASS THROUGH TRBERKSHIRE HATHAWAY	·	.06/15/2017	Paydown	t	5,850	5,850	5,850	5,850		†		† ⁰		5,850				·	12/15/2029	1FE
084664-BS-9	FINANCE CORP.	ļļ	.06/01/2017	. Maturity @ 100.0		240,000	240,000	242,675	240,300		(299)		(299)		240,000			٥	1,920	05/15/2017	1FE
12593A-AW-5	COMM 15CC23 A1 - CMBS	ļļ	.06/01/2017	Paydown	<u> </u>	14,093	14,093	14,093	14,091		2		2		14,093			0	74	05/12/2048	1FM

SCHEDULE D - PART 4

						Sno	W All Long-	i erm Bonas	and Stock S	oia, Reaeeme	ed or Otherwis	e Disposea o	t During the C	urrent Quarte	er						
1	2	3	4	5	6	7	8	9	10		Change in	Book/Adjusted Ca	arrying Value		16	17	18	19	20	21	22
		1_1								11	12	13	14	15							
		F																			NAIC
		0																			Desig-
		r										Current Year's			Book/				Bond		nation
		e							Prior Year	Unrealized		Other Than		Total Foreign	Adjusted	Foreign			Interest/Stock	Stated	or
CUSIP		i			Number of				Book/Adjusted	Valuation	Current Year's	Temporary	Total Change in		Carrying Value			Total Gain	Dividends	Contractual	Market
Identi-			sposal		Shares of				Carrying	Increase/	(Amortization)/	Impairment	B./A.C.V.	Change in	at	(Loss) on	(Loss) on	(Loss) on	Received	Maturity	Indicator
fication	Description		Date	Name of Purchaser	Stock	Consideration		Actual Cost	Value	(Decrease)	Accretion	Recognized	(11+12-13)	B./A.C.V.	Disposal Date	Disposal	Disposal	Disposal	During Year	Date	(a)
	COMM 13CC10 A1 - CMBS		/01/2017		ļ	14,739	14,739	14,739	14,735		4		4		14,739		0	0	67	08/10/2046	1FM
126281-AW-4	. CSAIL 15C1 A1 - CMBS			Paydown		5,056	5,056	5,056	5,056						5,056				29	04/15/2050	1FM
12029N-AA-3	. COMM 15DC1 A1 - CMBS CGCMT 14GC21 A1 - CMBS		/01/2017 /01/2017	Paydown	·	13,243 7,520		13,243	13,241						13,243					02/12/2048 05/10/2047	1FM
1/32ZW-A3-5	COMM 15LC19 A1 - CMBS	1	/01/2017	Paydown	†	9,277	9.277	9,277	9,276		1		†		7,520 9,277		1	I	32	05/10/204/	1FM
298785-GL-4	EUROPEAN INVESTMENT BANK	05/	/01/2017	Adjustment	†					l	·†		n 2		J		1	n	(5.000)		1FE
	FAMLT 971 A1 - CMO/RMBS	05/	/01/2017	Pavdown	·	1,026	1,026	794	1,026		·	1	1		1,026	1	1	1 0	27	06/20/2028	1FM
	GSMS 13GC16 A1 - CMBS	05/	/01/2017	Paydown.		3,488	3,488	3.488	3,487		1	1	1		3,488			0		11/13/2046	1FM
36248G-AB-6	GSMS 13GC16 A2 - CMBS	.LL06/	/01/2017	Pavdown	I	6,112	6,112	6.308	6,220		(108		(108))	6,112			0	64	11/13/2046	1FM
46644F - AA - 9	JPMBB 15C28 A1 - CMBS		/01/2017	Pavdown		15,294	15,294	15,294	15,294		,				15,294		0	0	75	10/19/2048	1FM
47788N-AD-0	JDOT 16B A4 - ABS		/01/2017	Adjustment							(9		(9))				0		05/15/2023.	1FE
52108H-YK-4	LBUBS 04C1 A4 - CMBS	04/	/17/2017	Paydown		23,103	23,103	23,527	23,103				. . 0		23,103			0	358	01/15/2031	1FM
61690G-AA-9	MSBAM 14C14 A1 - CMBS	1	/01/2017			9,882	9,882	9,881	9,878		3		3		9,882		0	0	43	02/15/2047	1FM
61761D-AB-8	MSBAM 12C6 A2 - CMBS			Paydown		323,415	323,415	332,254	324,866		(1,452		(1,452))	323,415		0	J0	1,904	11/17/2045	1FM
61763B-AU-7	. MSBAM 13C13 A1 - CMBS MSBAM 15C2O A1 - CMBS		/01/2017 /01/2017	Paydown	·	11,117 12,112	11,117	11,117	11,113						11 , 117 12 , 112			D	49	11/16/2046 02/18/2048	1FM
01/04K-DD-3	MSBAM 15C21 A1 - CMBS	1	/01/2017	Paydown		7.056	7.056	7.056	7.054						7.056			J		03/17/2048	1FM
	SUNCOR ENERGY INC.	1	/26/2017	Call @ 105.046	·	450,000	450,000	506,727	475.469		(5,627		(5,627		469,842		(19.842)	(19,842)	33,867	06/01/2018	
	UBSBB 12C3 A2 - CMBS	06/	/01/2017	Pavdown		182,487	182 .487	183,007	182.510		(5,027		(58)	(182,487		(10,042)	(10,042,	1.331		1FM
92930R-AB-8	WFRBS 12C9 A2 - CMBS	06/	/01/2017	Pavdown		9,331	9,331	9,541	9,369		(38		(38)	(9,331			0	66	11/17/2045	
92938E-AC-7	WFRBS 13C16 A1 - CMBS	06/	/01/2017	Paydown		28.432	28 . 432	28.432	28,421		12		12		28.432			0	167	09/17/2046.	1FM
94988H-AB-7	WFRBS 12LC5 A2 - CMBS	_LL_06/	/01/2017	Paydown		399,209	399,209	408,223	400,633		(1,425		(1,425)	399,209		0	0	3,067	10/17/2045	1FM
	WFRBS 15C27 A1 - CMBS	.ll06/	/01/2017	Pavdown	ļ	6,833	6,833	6,833	6,831		2		2		6,833			0	40	02/18/2048	1FM
94989E-AA-5	WFRBS 15LC20 A1 - CMBS		/01/2017	Paydown		8,741	8,741	8,741	8,739		2		2		8,741			0	44	04/15/2050	1FM
	WFRBS 15NXS1 A1 - CMBS		/01/2017			16,673	16,673	16,673	16,670		4		4		16,673			0	77	05/15/2048	1FM
3899999 -	 Bonds - Industrial and M 	liscellane	ous (Una	ffiliated)		1,824,089	1,824,089	1,902,459	1,852,858	0	(25,840	0	(25,840)	0	1,843,931	0	(19,842)	(19,842)	38,542	XXX	XXX
8399997 -	Subtotals - Bonds - Part	4				4,487,100	4,484,434	4,599,037	3,765,000	0	(45,921	0	(45,921)	0	4,507,114	0	(20,014)	(20,014)	62,858	XXX	XXX
8399999 -	- Subtotals - Bonds					4,487,100	4,484,434	4,599,037	3,765,000	0	(45,921	0	(45,921)	0	4,507,114	0	(20,014)	(20,014)	62,858	XXX	XXX
	I																				
		4			ļ																
	ļ	. 			ļ																
	ļ	. 			ļ	ļ		ļ	ļ	ļ	4	ļ	ļ	ļ	ļ	4	ļ		ļ		
	ł	++			+		ļ					+			+	+					+
	ł	++			†	·	····	 	ł	····	+	t	·	+	t	+	 		 		†
	·····	tt			†				·····		+	†			†	+					†
	1	++			†		·····		·		+	†	†	+	†	+	†		†		†
	1	††			1				1			1	1	1	1	1	1		1		1
	1	II			1						1	1	1		1	1	1		1		1
9999999	Totals				4	4.487.100	XXX	4.599.037	3.765.000	0	(45,921	0	(45.921)	0	4.507.114	0	(20,014)	(20.014)	62.858	XXX	ХХХ
0000000						., ,															

⁽a) For all common stock bearing the NAIC market indicator "U" provide: the number of such issues

Schedule DB - Part A - Section 1

NONE

Schedule DB - Part B - Section 1

NONE

Schedule DB - Part D - Section 1

NONE

Schedule DB - Part D - Section 2

NONE

Schedule DL - Part 1

NONE

Schedule DL - Part 2

NONE

SCHEDULE E - PART 1 - CASH Month End Depository Balances

1				ository Balance					$\overline{}$
1		2	3 4		5	Book Balance at End of Each Month During Current Quarter			9
	Depository	Code	Rate of Interest	Amount of Interest Received During Current Quarter	Amount of Interest Accrued at Current Statement Date	6 First Month	7 Second Month	8	*
Open Depos	sitories	•				•			
Bank of Ame	ericaProvidence, RI					(1,340,503)	(2,142,469)	(556,238)) XXX
SunTrust Ba	ankAtlanta, GÁ					1,500,000	1,500,000	1,500,000	XXX
0199998	Deposits in2 depositories that do not exceed the allowable limit in any one depository (See Instructions) - Open Depositories	XXX	XXX			0	3,541	4,402	XXX
0199999 To	otal Open Depositories	XXX	XXX	0	0	159,497	(638,928)	948,164	
	······								1
	······	 	ļ						
	······								4
		İ]
		 	ļ						
		 	ļ						
	······	†	·····						-
	······								
									-
	······								1
]
		ļ	ļ						
	······	••••							1
									.]
	·····								
		••••							1
									1
		ļ	ļ						.
		 	ļ						-
	·····	†	·····						1
									1
			ļ						.
		 	ļ						
									-
	·····								1
									1
		ļ							
			ļ						
			·····						-
	······	†	·····						1
									1
		 	ļ						
			·····						-
	······		·····						-
		<u> </u>							1
		ļ							
		ļ	ļ						
0200000 =	Stal Cook on Deposit	VVV	VVV		^	450 407	(000,000)	040 404	
. ∪399999 [0	otal Cash on Deposit	XXX	XXX	XXX	XXX	159,497	(638,928)	948,164	XXX
	ash in Company's Office								

SCHEDULE E - PART 2 - CASH EQUIVALENTS

Show Investments Owned End of Current Quarter											
1	2	3	4	5	6	7	8				
		Date	Rate of	Maturity	Book/Adjusted	Amount of Interest	Amount Received				
Description	Code	Acquired	Interest	Date	Book/Adjusted Carrying Value	Due & Accrued	During Year				
2000.p.io.	0000	7 10quii 0u		24.0	Julying value	240 47 100.404	Daining roan				
				······							
					ļ						
			NON								
		ļ		·····							
				·····							
				·····							
				·····							
8699999 Total Cash Equivalents	0	0	0								