

HEALTH QUARTERLY STATEMENT

AS OF SEPTEMBER 30, 2017 OF THE CONDITION AND AFFAIRS OF THE

UnitedHealthcare of New England, Inc.

NA	IC Group Code 0707 0707 NAIC C	Company Code <u>95149</u> Employer	's ID Number05-0413469
Organized under the Laws of		, State of Domicile or Port o	f Entry RI
Country of Domicile	Un	ited States of America	
Licensed as business type:	Health	Maintenance Organization	
Is HMO Federally Qualified?	Yes [] No [X]		
Incorporated/Organized	11/14/1984	Commenced Business	12/27/1984
Statutory Home Office	475 Kilvert Street, Suite 310		Warwick . RI. US 02886-1392
	(Street and Number)	(City	or Town, State, Country and Zip Code)
Main Administrative Office	4 Re	esearch Drive, 5th Floor	
	Shelton , CT, US 06484	Street and Number)	203-447-4444
(City or	Town, State, Country and Zip Code)	,	(Area Code) (Telephone Number)
Mail Address	4 Research Drive, 5th Floor		Shelton , CT, US 06484
	(Street and Number or P.O. Box)	(City	or Town, State, Country and Zip Code)
Primary Location of Books and	d Records 4 R	esearch Drive, 5th Floor	
		Street and Number)	203-447-4444
(City or	Shelton , CT, US 06484 Town, State, Country and Zip Code)		(Area Code) (Telephone Number)
Internet Website Address	ww	w.unitedhealthcare.com	
- Statutory Statement Contact			203-447-4444
Statutory Statement Contact	Joseph_James_Dewey (Name)	· · _ · _ · _ · _ · _ · _ · _ · _ · _ ·	(Area Code) (Telephone Number)
	joseph_j_dewey@uhc.com	,	203-447-4451
	(E-mail Address)		(FAX Number)
		OFFICERS	
	Stephen John Farrell Christina Regina Palme-Krizak	Treasurer Chief Financial Officer	Robert Worth Oberrender Craig Andrew Stillman #
	Vice President, Medicaid ations Nyle Bre	OTHER ent Cottington, Vice President	
Dennis Patrick O'Brien	, Chief Executive Officer		
			Dennis Detricts O'Driver
	elyn Cooper	Stephen John Farrell	Dennis Patrick O'Brien
State of	Rhode Island		
County of	Kent SS:		
all of the herein described as statement, together with relate condition and affairs of the sai in accordance with the NAIC rules or regulations require respectively. Furthermore, th	sets were the absolute property of the said report ad exhibits, schedules and explanations therein co id reporting entity as of the reporting period stated Annual Statement Instructions and Accounting Pr differences in reporting not related to accounting e scope of this attestation by the described office	ting entity, free and clear from any lieu ntained, annexed or referred to, is a ful above, and of its income and deduction actices and Procedures manual except g practices and procedures, accordin rs also includes the related correspond	eporting entity, and that on the reporting period stated above, ns or claims thereon, except as herein stated, and that this I and true statement of all the assets and liabilities and of the ns therefrom for the period ended, and have been completed to the extent that: (1) state law may differ; or, (2) that state ig to the best of their information, knowledge and belief, ing electronic filing with the NAIC, when required, that is an ay be requested by various regulators in lieu of or in addition
Stephen John Presiden		tina Regina Palme-Krizak Secretary	
Subscribed and sworn to befo 19 day of	re me this October 2017	a. Is this an original fili b. If no, 1. State the amend 2. Date filed 3. Number of pages	ment number

Michelet Langer Notary Public January 31, 2021

	ASSETS							
	_	1	Current Statement Date	e 3 Net Admitted Assets	4 December 31 Prior Year Net			
		Assets	Nonadmitted Assets		Admitted Assets			
1.	Bonds							
2.	Stocks:							
	2.1 Preferred stocks			0	0			
	2.2 Common stocks							
3.	Mortgage loans on real estate:							
	3.1 First liens			0	0			
	3.2 Other than first liens.				0			
4.	Real estate:							
	4.1 Properties occupied by the company (less \$							
	encumbrances)			0	0			
	4.2 Properties held for the production of income (less							
				0	0			
				0	0			
	4.3 Properties held for sale (less \$				_			
	encumbrances)			0	0			
5.	Cash (\$(974, 168)), cash equivalents							
	(\$6,495,796) and short-term							
	investments (\$9,075,416)							
6.	Contract loans (including \$premium notes)							
7.	Derivatives				0			
8.	Other invested assets							
9.	Receivables for securities				0			
10.	Securities lending reinvested collateral assets							
11.	Aggregate write-ins for invested assets							
12.	Subtotals, cash and invested assets (Lines 1 to 11)		0					
13.	Title plants less \$ charged off (for Title insurers							
	only)			0	0			
14.	Investment income due and accrued	1,039,771		1,039,771	1,310,648			
15.	Premiums and considerations:							
	15.1 Uncollected premiums and agents' balances in the course of collection		2,065,875	8,886,623				
	15.2 Deferred premiums, agents' balances and installments booked but							
	deferred and not yet due (including \$							
	earned but unbilled premiums)			0	0			
	15.3 Accrued retrospective premiums (\$							
	contracts subject to redetermination (\$	23.547.448		23.547.448	40.273.233			
16.	Reinsurance:	20,011,110						
10.	16.1 Amounts recoverable from reinsurers	767 501		767 501	1 510 016			
	16.2 Funds held by or deposited with reinsured companies							
	16.3 Other amounts receivable under reinsurance contracts							
	Amounts receivable relating to uninsured plans							
	Current federal and foreign income tax recoverable and interest thereon							
18.2	Net deferred tax asset							
19.	Guaranty funds receivable or on deposit							
20.	Electronic data processing equipment and software			0	0			
21.	Furniture and equipment, including health care delivery assets							
	(\$			0	0			
22.	Net adjustment in assets and liabilities due to foreign exchange rates			0	0			
23.	Receivables from parent, subsidiaries and affiliates			0	0			
24.	Health care (\$		6,916,047					
25.	Aggregate write-ins for other than invested assets	1,037,077			1,408,917			
26.	Total assets excluding Separate Accounts, Segregated Accounts and							
	Protected Cell Accounts (Lines 12 to 25)							
27.	From Separate Accounts, Segregated Accounts and Protected Cell							
	Accounts				0			
28.	Total (Lines 26 and 27)	399,365,587	9,085,220	390,280,367	313,457,743			
	DETAILS OF WRITE-INS							
1101.								
1102.								
1103.								
1198.	Summary of remaining write-ins for Line 11 from overflow page	0	0	0	0			
1199.	Totals (Lines 1101 through 1103 plus 1198)(Line 11 above)	0	0	0	0			
	Premium Tax Receivable		•		-			
2502.	Miscellaneous Receivables							
2503.								
2598.	Summary of remaining write-ins for Line 25 from overflow page							
2599.	Totals (Lines 2501 through 2503 plus 2598)(Line 25 above)	1,037,077	45,852	991,225	1,408,917			

ASSETS

LIABILITIES, CAPITAL AND SURPLUS

1	LIADILITIES, CAP			-	Dries Veer
	·	1	Current Period 2	3	Prior Year 4
		Covered	Uncovered	Total	Total
	Claims unpaid (less \$1,266,206 reinsurance ceded)				
	Accrued medical incentive pool and bonus amounts			6,448,015	
3.	Unpaid claims adjustment expenses	1,204,758		1,204,758	1,083,143
4.	Aggregate health policy reserves, including the liability of				
	\$9,189,567 for medical loss ratio rebate per the Public				
	Health Service Act				
	Aggregate life policy reserves				0
	Property/casualty unearned premium reserve				0
	Aggregate health claim reserves				
	Premiums received in advance				
9.	General expenses due or accrued			2,723,216	3,694,910
10.1	Current federal and foreign income tax payable and interest thereon				
	(including \$0 on realized gains (losses))				0
10.2	Net deferred tax liability	0			0
11.	Ceded reinsurance premiums payable				1,272,094
12.	Amounts withheld or retained for the account of others				
13.	Remittances and items not allocated				
14.	Borrowed money (including \$ current) and				
	interest thereon \$ (including				
	\$			0	0
15.	Amounts due to parent, subsidiaries and affiliates				
16.	Derivatives			0	0
17.	Payable for securities				
18.	Payable for securities lending			0	0
	Funds held under reinsurance treaties (with \$				
	authorized reinsurers, \$ unauthorized				
	reinsurers and \$ certified reinsurers)			0	0
20.	Reinsurance in unauthorized and certified (\$				
	companies				0
21.	Net adjustments in assets and liabilities due to foreign exchange rates				0
	Liability for amounts held under uninsured plans				3,634,405
	Aggregate write-ins for other liabilities (including \$, ,	, ,
	current)	164.747	0	164.747	.12,344
	Total liabilities (Lines 1 to 23)	,	0	,	,
	Aggregate write-ins for special surplus funds				
	Common capital stock				.5,862,835
	Preferred capital stock				
	Gross paid in and contributed surplus				
	Surplus notes				, ,
	Aggregate write-ins for other than special surplus funds				0
	Unassigned funds (surplus)				
	Less treasury stock, at cost:				
	 32.1 shares common (value included in Line 26 \$ 	xxx			
		XXX			
	32.2shares preferred (value included in Line 27	~~~	~~~		
22	\$				
	Total liabilities, capital and surplus (Lines 24 and 33)	XXX	XXX	390,280,367	313,457,743
	DETAILS OF WRITE-INS				
	Provider Incentive Program				
	Unclaimed Property				
2303.					
	Summary of remaining write-ins for Line 23 from overflow page		0		0
	Totals (Lines 2301 through 2303 plus 2398)(Line 23 above)	164,747	0	164,747	12,344
2501.	Section 9010 ACA Subsequent Fee Year Assessment		XXX		0
2502.		XXX	XXX		
2503.					
2598.	Summary of remaining write-ins for Line 25 from overflow page	XXX	XXX	0	0
2599.	Totals (Lines 2501 through 2503 plus 2598)(Line 25 above)	XXX	XXX	15,816,970	0
3001.					
3002.					
3003.					
3098.	Summary of remaining write-ins for Line 30 from overflow page			0	0
			1		

STATEMENT OF REVENUE AND EXPENSES

	STATEMENT OF REV	Current Year To Date		Prior Year To Date	Prior Year Ended December 31
		1	2	3	4
1.	Member Months	Uncovered XXX	Total	Total	Total
2.	Net premium income (including \$				1,401,004
	premium income)	xxx			
3.	Change in unearned premium reserves and reserve for rate credits				
4.	Fee-for-service (net of \$ medical expenses)	XXX			
5.	Risk revenue				
6.	Aggregate write-ins for other health care related revenues				0
7.	Aggregate write-ins for other non-health revenues				0
8.	Total revenues (Lines 2 to 7)	XXX			
	Hospital and Medical:		500 040 044	455,000,000	040,000,404
9. 10	Hospital/medical benefits				
10. 11.	Other professional services Outside referrals				
11.	Emergency room and out-of-area				0
13.	Prescription drugs				
14.	Aggregate write-ins for other hospital and medical				
15.	Incentive pool, withhold adjustments and bonus amounts				6,952,710
16.	Subtotal (Lines 9 to 15)				
	Less:				
17.	Net reinsurance recoveries				
18.	Total hospital and medical (Lines 16 minus 17)	0			
19.	Non-health claims (net)				
20.	Claims adjustment expenses, including \$17,432,078 cost				
	containment expenses				
21.	General administrative expenses		46,279,295		
22.	Increase in reserves for life and accident and health contracts			00,000	
	(including \$ increase in reserves for life only)			,	0
23. 24.	Total underwriting deductions (Lines 18 through 22) Net underwriting gain or (loss) (Lines 8 minus 23)				
24. 25.	Net investment income earned				
26.	Net realized capital gains (losses) less capital gains tax of				1,002,221
	\$				
27.	Net investment gains (losses) (Lines 25 plus 26)			4,236,803	5,466,275
28.	Net gain or (loss) from agents' or premium balances charged off [(amount recovered \$				
	(amount charged off \$		(306 144)	(284 855)	(392,212)
29.	Aggregate write-ins for other income or expenses				
30.	Net income or (loss) after capital gains tax and before all other federal				
	income taxes (Lines 24 plus 27 plus 28 plus 29)				
31.	Federal and foreign income taxes incurred				
32.	Net income (loss) (Lines 30 minus 31)	XXX	23,383,309	15,949,567	12,702,612
	DETAILS OF WRITE-INS				
0601.		XXX			
0602.					
0603.					
0698.	Summary of remaining write-ins for Line 6 from overflow page			0	0
0699.	Totals (Lines 0601 through 0603 plus 0698)(Line 6 above)	XXX	0	0	0
0701.					
0702.					
0703.					
0798.	Summary of remaining write-ins for Line 7 from overflow page				0
0799.	Totals (Lines 0701 through 0703 plus 0798)(Line 7 above)	XXX	0	0	0
1401.					
1402.					
1403					
1498.	Summary of remaining write-ins for Line 14 from overflow page			0	0
1499.	Totals (Lines 1401 through 1403 plus 1498)(Line 14 above)	0		0	0
2901.	Fines and Penalties			0	0
2902.					
2903					•
2998.	Summary of remaining write-ins for Line 29 from overflow page				0
2999.	Totals (Lines 2901 through 2903 plus 2998)(Line 29 above)	0	(9,768)	0	0

STATEMENT OF REVENUE AND EXPENSES (Continued)

		1 Current Year to Date	2 Prior Year to Date	3 Prior Year Ended December 31
	CAPITAL AND SURPLUS ACCOUNT			
33.	Capital and surplus prior reporting year			147 , 152 , 178
34.	Net income or (loss) from Line 32			
35.	Change in valuation basis of aggregate policy and claim reserves			
36.	Change in net unrealized capital gains (losses) less capital gains tax of \$			
37.	Change in net unrealized foreign exchange capital gain or (loss)			
38.	Change in net deferred income tax		3,251,950	
39.	Change in nonadmitted assets	(3,672,377)	(4,136,735)	(1,816,608)
40	Change in unauthorized and certified reinsurance	0	0	0
41.	Change in treasury stock	0	0	0
42.	Change in surplus notes	0	0	0
43.	Cumulative effect of changes in accounting principles			
44.	Capital Changes:			
	44.1 Paid in	0	0	0
	44.2 Transferred from surplus (Stock Dividend)	0	0	0
	44.3 Transferred to surplus			
45.	Surplus adjustments:			
	45.1 Paid in	0	0	0
	45.2 Transferred to capital (Stock Dividend)			
	45.3 Transferred from capital			
46.	Dividends to stockholders	(11,800,000)	(14,700,000)	(39,700,000)
47.	Aggregate write-ins for gains or (losses) in surplus	0	0	0
48.	Net change in capital & surplus (Lines 34 to 47)			(28 , 129 , 083)
49.	Capital and surplus end of reporting period (Line 33 plus 48)	129, 148, 423	147,516,960	119,023,095
	DETAILS OF WRITE-INS			
4701.				
4702.				
4703.				
4798.	Summary of remaining write-ins for Line 47 from overflow page	0	0	0
4799.	Totals (Lines 4701 through 4703 plus 4798)(Line 47 above)	0	0	0

CASH FLOW

		1 Current Year To Date	2 Prior Year To Date	3 Prior Year Endeo December 31
	Cash from Operations			
1.	Premiums collected net of reinsurance		<u>6</u> 49,840,344	
2.	Net investment income	4,464,249	4,457,884	5,686,6
3.	Miscellaneous income	0	0	
4.	Total (Lines 1 to 3)	812,457,221	654,298,228	834,746,1
5.	Benefit and loss related payments			
6.	Net transfers to Separate Accounts, Segregated Accounts and Protected Cell Accounts			
7.	Commissions, expenses paid and aggregate write-ins for deductions	60,251,311	69 , 194 , 155	
8.	Dividends paid to policyholders			
9.	Federal and foreign income taxes paid (recovered) net of \$0 tax on capital			
	gains (losses)	(6,734,999)	10,669,491	20,735,4
10.	Total (Lines 5 through 9)	675,648,045	657,682,862	887,425,4
1.	Net cash from operations (Line 4 minus Line 10)	136,809,176	(3,384,634)	(52,679,2
	Cash from Investments			
2.	Proceeds from investments sold, matured or repaid:			
	12.1 Bonds			
	12.2 Stocks			
	12.3 Mortgage loans	0	0	
	12.4 Real estate		0	
	12.5 Other invested assets		0	
	12.6 Net gains or (losses) on cash, cash equivalents and short-term investments			
	12.7 Miscellaneous proceeds	266,718	0	55,
	12.8 Total investment proceeds (Lines 12.1 to 12.7)	815,808,839		949,971,
3.	Cost of investments acquired (long-term only):	, ,	,,,,,,,,,,,,,,,,,,,,,,,,,,,,,,,,,,,,,,,	, , ,
	13.1 Bonds	41 674 924		58 255 3
	13.2 Stocks			
	13.3 Mortgage loans			
	13.4 Real estate	0	0	
	13.5 Other invested assets		0	
	13.6 Miscellaneous applications	0	504,989	
	13.7 Total investments acquired (Lines 13.1 to 13.6)	914,142,437	669,397,522	848,016,
4.	Net increase (or decrease) in contract loans and premium notes	0	000,007,022	040,010,
4. 5.	Net cash from investments (Line 12.8 minus Line 13.7 and Line 14)	(98,333,598)	43,124,017	101,954,
	Cash from Financing and Miscellaneous Sources			
6.	Cash provided (applied):			
	16.1 Surplus notes, capital notes	0	0	
	16.2 Capital and paid in surplus, less treasury stock		0	
	16.3 Borrowed funds			
	16.4 Net deposits on deposit-type contracts and other insurance liabilities	0	0	
	16.5 Dividends to stockholders	11,800,000		
	16.6 Other cash provided (applied)	(20,876,631)	4,063,503	24,257,
7.	Net cash from financing and miscellaneous sources (Line 16.1 through Line 16.4 minus Line 16.5 plus Line 16.6)	(32,676,631)	(35,636,497)	(40,442,
	RECONCILIATION OF CASH, CASH EQUIVALENTS AND SHORT-TERM INVESTMENTS			
8.	Net change in cash, cash equivalents and short-term investments (Line 11, plus Lines 15 and 17)		4,102,886	
9.	Cash, cash equivalents and short-term investments:	, ,-	, , –	. ,,
	19.1 Beginning of year	8,798,096	(34,797)	
		14,597,044	4,068,089	8,798,

EXHIBIT OF PREMIUMS, ENROLLMENT AND UTILIZATION

		Comprehe (Hospital & I	ensive	4	5	6	7	8	9	10
	Total	2 Individual	3 Group	Medicare Supplement	Vision Only	Dental Only	Federal Employees Health Benefit Plan	Title XVIII Medicare	Title XIX Medicaid	Other
Total Members at end of:										
1. Prior Year		1,270	2,654	0	0	0	0			0
2. First Quarter		42	2,398	0	0	0	0	43,241		0
3. Second Quarter	144,931		2, 181	0	0	0	0	44,395		0
4. Third Quarter		41						45,777		
5. Current Year	0									
6. Current Year Member Months	1,276,498	334	20,254					397,018	858,892	
Total Member Ambulatory Encounters for Period:										
7 Physician	1,327,468								690,358	
8. Non-Physician		11	435					315,569	364,105	
9. Total	2,007,588	434	16,711	0	0	0	0	935,980	1,054,463	0
10. Hospital Patient Days Incurred	100,618	0	217					32,367	68,034	
11. Number of Inpatient Admissions	22,101	0	71					6,098	15,932	
12. Health Premiums Written (a)		457,445	8,590,573						401,691,951	
13. Life Premiums Direct	0									
14. Property/Casualty Premiums Written	0									
15. Health Premiums Earned		456 , 984	8,594,156					341,007,544		
16. Property/Casualty Premiums Earned	0									
17. Amount Paid for Provision of Health Care Services			6,822,810							
18. Amount Incurred for Provision of Health Care Services (a) For health premiums written: amount of Medicare Title XVIII exempt from state taxes or fees \$	631,204,635	68,614	6,561,177					274,108,259	350,466,585	

 \sim

CLAIMS UNPAID AND INCENTIVE POOL, WITHHOLD AND BONUS (Reported and Unreported)

29999 Aggregate accounts not individually listed-uncovered	Aging Analysis of Unpaid Cla	ims					
Claims Unpaid (Reported) Image: Second	1	2	•	4	5	•	7
29999 Aggregate accounts not individually listed-uncovered	Account	1 - 30 Days	31 - 60 Days	61 - 90 Days	91 - 120 Days	Over 120 Days	Total
29999 Aggregate accounts not individually listed-uncovered	Claims Unpaid (Reported)						
039999 Aggregate accounts not individually listed-covered 31,494,905 1,539,573 536,275 155,997 219,641 33,946,391 0499999 Subtotals 31,494,905 1,539,573 536,275 155,997 219,641 33,946,391 0599999 Unreported claims and other claim reserves 536,275 155,997 219,641 33,946,391 0699999 Total amounts withheld 0799999 Total claims unpaid 536,275 155,997 219,641 33,946,391							
039999 Aggregate accounts not individually listed-covered 31,494,905 1,539,573 536,275 155,997 219,641 33,946,391 0499999 Subtotals 31,494,905 1,539,573 536,275 155,997 219,641 33,946,391 0599999 Unreported claims and other claim reserves 536,275 155,997 219,641 33,946,391 0699999 Total amounts withheld 0799999 Total claims unpaid 536,275 155,997 219,641 33,946,391							
039999 Aggregate accounts not individually listed-covered 31,494,905 1,539,573 536,275 155,997 219,641 33,946,391 0499999 Subtotals 31,494,905 1,539,573 536,275 155,997 219,641 33,946,391 0599999 Unreported claims and other claim reserves 536,275 155,997 219,641 33,946,391 0699999 Total amounts withheld 0799999 Total claims unpaid 536,275 155,997 219,641 33,946,391							
039999 Aggregate accounts not individually listed-covered 31,494,905 1,539,573 536,275 155,997 219,641 33,946,391 0499999 Subtotals 31,494,905 1,539,573 536,275 155,997 219,641 33,946,391 0599999 Unreported claims and other claim reserves 536,275 155,997 219,641 33,946,391 0699999 Total amounts withheld 0799999 Total claims unpaid 536,275 155,997 219,641 33,946,391							
039999 Aggregate accounts not individually listed-covered 31,494,905 1,539,573 536,275 155,997 219,641 33,946,391 0499999 Subtotals 31,494,905 1,539,573 536,275 155,997 219,641 33,946,391 0599999 Unreported claims and other claim reserves 536,275 155,997 219,641 33,946,391 0699999 Total amounts withheld 0799999 Total claims unpaid 536,275 155,997 219,641 33,946,391							
039999 Aggregate accounts not individually listed-covered 31,494,905 1,539,573 536,275 155,997 219,641 33,946,391 0499999 Subtotals 31,494,905 1,539,573 536,275 155,997 219,641 33,946,391 0599999 Unreported claims and other claim reserves 536,275 155,997 219,641 33,946,391 0699999 Total amounts withheld 0799999 Total claims unpaid 536,275 155,997 219,641 33,946,391							
039999 Aggregate accounts not individually listed-covered 31,494,905 1,539,573 536,275 155,997 219,641 33,946,391 0499999 Subtotals 31,494,905 1,539,573 536,275 155,997 219,641 33,946,391 0599999 Unreported claims and other claim reserves 536,275 155,997 219,641 33,946,391 0699999 Total amounts withheld 0799999 Total claims unpaid 536,275 155,997 219,641 33,946,391							
039999 Aggregate accounts not individually listed-covered 31,494,905 1,539,573 536,275 155,997 219,641 33,946,391 0499999 Subtotals 31,494,905 1,539,573 536,275 155,997 219,641 33,946,391 0599999 Unreported claims and other claim reserves 536,275 155,997 219,641 33,946,391 0699999 Total amounts withheld 0799999 Total claims unpaid 536,275 155,997 219,641 33,946,391							
039999 Aggregate accounts not individually listed-covered 31,494,905 1,539,573 536,275 155,997 219,641 33,946,391 0499999 Subtotals 31,494,905 1,539,573 536,275 155,997 219,641 33,946,391 0599999 Unreported claims and other claim reserves 536,275 155,997 219,641 33,946,391 0699999 Total amounts withheld 0799999 Total claims unpaid 536,275 155,997 219,641 33,946,391							
039999 Aggregate accounts not individually listed-covered 31,494,905 1,539,573 536,275 155,997 219,641 33,946,391 0499999 Subtotals 31,494,905 1,539,573 536,275 155,997 219,641 33,946,391 0599999 Unreported claims and other claim reserves 536,275 155,997 219,641 33,946,391 0699999 Total amounts withheld 0799999 Total claims unpaid 536,275 155,997 219,641 33,946,391							
039999 Aggregate accounts not individually listed-covered 31,494,905 1,539,573 536,275 155,997 219,641 33,946,391 0499999 Subtotals 31,494,905 1,539,573 536,275 155,997 219,641 33,946,391 0599999 Unreported claims and other claim reserves 536,275 155,997 219,641 33,946,391 0699999 Total amounts withheld 0799999 Total claims unpaid 536,275 155,997 219,641 33,946,391							
039999 Aggregate accounts not individually listed-covered 31,494,905 1,539,573 536,275 155,997 219,641 33,946,391 0499999 Subtotals 31,494,905 1,539,573 536,275 155,997 219,641 33,946,391 0599999 Unreported claims and other claim reserves 536,275 155,997 219,641 33,946,391 0699999 Total amounts withheld 0799999 Total claims unpaid 536,275 155,997 219,641 33,946,391							
039999 Aggregate accounts not individually listed-covered 31,494,905 1,539,573 536,275 155,997 219,641 33,946,391 0499999 Subtotals 31,494,905 1,539,573 536,275 155,997 219,641 33,946,391 0599999 Unreported claims and other claim reserves 536,275 155,997 219,641 33,946,391 0699999 Total amounts withheld 0799999 Total claims unpaid 536,275 155,997 219,641 33,946,391							
039999 Aggregate accounts not individually listed-covered 31,494,905 1,539,573 536,275 155,997 219,641 33,946,391 0499999 Subtotals 31,494,905 1,539,573 536,275 155,997 219,641 33,946,391 0599999 Unreported claims and other claim reserves 536,275 155,997 219,641 33,946,391 0699999 Total amounts withheld 0799999 Total claims unpaid 536,275 155,997 219,641 33,946,391							
039999 Aggregate accounts not individually listed-covered 31,494,905 1,539,573 536,275 155,997 219,641 33,946,391 0499999 Subtotals 31,494,905 1,539,573 536,275 155,997 219,641 33,946,391 0599999 Unreported claims and other claim reserves 536,275 155,997 219,641 33,946,391 0699999 Total amounts withheld 0799999 Total claims unpaid 536,275 155,997 219,641 33,946,391							
039999 Aggregate accounts not individually listed-covered 31,494,905 1,539,573 536,275 155,997 219,641 33,946,391 0499999 Subtotals 31,494,905 1,539,573 536,275 155,997 219,641 33,946,391 0599999 Unreported claims and other claim reserves 536,275 155,997 219,641 33,946,391 0699999 Total amounts withheld 0799999 Total claims unpaid 536,275 155,997 219,641 33,946,391							
039999 Aggregate accounts not individually listed-covered 31,494,905 1,539,573 536,275 155,997 219,641 33,946,391 0499999 Subtotals 31,494,905 1,539,573 536,275 155,997 219,641 33,946,391 0599999 Unreported claims and other claim reserves 536,275 155,997 219,641 33,946,391 0699999 Total amounts withheld 0799999 Total claims unpaid 536,275 155,997 219,641 33,946,391							
039999 Aggregate accounts not individually listed-covered 31,494,905 1,539,573 536,275 155,997 219,641 33,946,391 0499999 Subtotals 31,494,905 1,539,573 536,275 155,997 219,641 33,946,391 0599999 Unreported claims and other claim reserves 536,275 155,997 219,641 33,946,391 0699999 Total amounts withheld 0799999 Total claims unpaid 536,275 155,997 219,641 33,946,391							
039999 Aggregate accounts not individually listed-covered 31,494,905 1,539,573 536,275 155,997 219,641 33,946,391 0499999 Subtotals 31,494,905 1,539,573 536,275 155,997 219,641 33,946,391 0599999 Unreported claims and other claim reserves 536,275 155,997 219,641 33,946,391 0699999 Total amounts withheld 0799999 Total claims unpaid 536,275 155,997 219,641 33,946,391							
039999 Aggregate accounts not individually listed-covered 31,494,905 1,539,573 536,275 155,997 219,641 33,946,391 0499999 Subtotals 31,494,905 1,539,573 536,275 155,997 219,641 33,946,391 0599999 Unreported claims and other claim reserves 536,275 155,997 219,641 33,946,391 0699999 Total amounts withheld 0799999 Total claims unpaid 536,275 155,997 219,641 33,946,391							
049999 Subtoals 31,494,905 1,539,573 536,275 155,997 219,641 33,946,391 059999 Unreported claims and other claim reserves 68,907,775 68,907,775 68,907,775 522,576 0699999 Total amounts withheld 0799999 Total claims unpaid 0103,376,742 103,376,742	0299999 Aggregate accounts not individually listed-uncovered						0
0599999 Unreported claims and other claim reserves 68,907,775 0699999 Total amounts withheld 522,576 0799999 Total claims unpaid 103,376,742	0399999 Aggregate accounts not individually listed-covered	31,494,905	1,539,573	536,275	155,997		
0699999 Total amounts withheld 522,576 0799999 Total claims unpaid 103,376,742	0499999 Subtotals	31,494,905	1,539,573	536,275	155,997	219,641	33,946,391
0699999 Total amounts withheld 522,576 0799999 Total claims unpaid 103,376,742	0599999 Unreported claims and other claim reserves						
	0699999 Total amounts withheld						
	0799999 Total claims unpaid						103,376,742
	0899999 Accrued medical incentive pool and bonus amounts						6,448,015

UNDERWRITING AND INVESTMENT EXHIBIT

ANALYSIS OF CLAIMS UNPAID - PRIOR YEAR - NET OF REINSURANCE

	Claims Year to		Liab End of Curr		5	6
Line of Business	1 On Claims Incurred Prior to January 1 of Current Year	2 On Claims Incurred During the Year	3 On Claims Unpaid Dec. 31 of Prior Year	4 On Claims Incurred During the Year	Claims Incurred in Prior Years (Columns 1 + 3)	Estimated Claim Reserve and Claim Liability December 31 of Prior Year
1. Comprehensive (hospital and medical)		2,309,754			615,512	1,302,429
2. Medicare Supplement					0	0
3. Dental Only					0	0
4. Vision Only					0	0
5. Federal Employees Health Benefits Plan					0	0
6. Title XVIII - Medicare			1,567,041			48,137,261
7 Title XIX - Medicaid				40,550,986		47,040,375
8. Other health					0	0
9. Health subtotal (Lines 1 to 8)			2,567,733	100 , 194 , 049		
10. Healthcare receivables (a)				1,801,793	3,601,430	
11. Other non-health					0	0
12. Medical incentive pools and bonus amounts			2, 144,932	4,303,083	4,884,955	5,212,098
13. Totals (Lines 9-10+11+12)	54,518,020	541,877,868	4,712,665	102,695,339	59,230,685	81,783,492

(a) Excludes \$ loans or advances to providers not yet expensed.

NOTES TO FINANCIAL STATEMENTS

1. SUMMARY OF SIGNIFICANT ACCOUNTING POLICIES

Effective January 1, 2017, the Company exited the Patient Protection and Affordable Care Act and its related legislation ("ACA") individual and small group exchange markets in Rhode Island (see Note 4).

A. Accounting Practices

The statutory basis financial statements of the Company are presented on the basis of accounting practices prescribed and permitted by the Rhode Island Department of Business Regulation ("the Department").

The Department recognizes only statutory accounting practices, prescribed and permitted by the State of Rhode Island, for determining and reporting the financial condition and results of operations of an HMO, for determining its solvency under Rhode Island Insurance Law. The State prescribes the use of the National Association of Insurance Commissioners' ("NAIC") Accounting Practices and Procedures manual ("NAIC SAP") in effect for the accounting periods covered in the statutory basis financial statements.

No significant differences exist between the practices prescribed and permitted by the State of Rhode Island and those prescribed and permitted by the NAIC SAP which materially affect the statutory basis net income and capital and surplus, as illustrated in the table below:

	SSAP #	F/S Page #	F/S Line #	September 30, 2017	December 31, 2016
Net Income					
 Company state basis (Page 4, Line 32, Columns 2 & 4) State prescribed practices that is an increase/(decrease) from NAIC SAP: None 	XXX	XXX	XXX	<u>\$23,383,309</u>	<u>\$ 12,702,612</u>
(3) State permitted practices that is an increase/(decrease) from NAIC SAP:					
None				-	
(4) NAIC SAP (1 - 2 - 3 = 4)	XXX	XXX	XXX	\$ 23,383,309	\$ 12,702,612
Capital and Surplus					
 (5) Company state basis (Page 3, Line 33, Columns 3 & 4) (6) State prescribed practices that is an increase/(decrease) from NAIC SAP: 	XXX	XXX	XXX	<u>\$ 129,148,423</u>	<u>\$ 119,023,095</u>
None					-
(7) State permitted practices that is an increase/(decrease) from NAIC SAP: None					
(8) NAIC SAP (5 - 6 - 7 = 8)	XXX	XXX	XXX	\$ 129,148,423	\$ 119,023,095

B. Use of Estimates in the Preparation of the Statutory Basis Financial Statements

No significant change.

C. Accounting Policy

(1-5) No significant change.

(6) U.S. government and agency securities and corporate debt securities include loan-backed securities (mortgage-backed securities and asset-backed securities), which are valued using the retrospective adjustment methodology. Prepayment assumptions for the determination of the book/adjusted carrying value, commonly referred to as amortized cost, of loan-backed securities are based on a three-month constant prepayment rate history obtained from external data source vendors. The Company's investment policy limits investments in nonagency residential mortgage-backed securities, including home equity and sub-prime mortgages, to 10% of total cash and invested assets. Total combined investments in mortgage-backed securities and asset-backed securities cannot exceed more than 30% of total cash and invested assets.

(7-13) No significant change.

Recently Issued Accounting Standards — In March 2017, the NAIC revised Statement of Statutory Accounting Principles ("SSAP") No. 35R, *Guaranty Fund and Other Assessments* ("SSAP No. 35R") for the

accounting and disclosure requirements related to the required discounting of liabilities and assets related to assessments from insolvencies of entities that wrote long-term care contracts. This revised guidance is effective for reporting periods after January 1, 2017. The Company adopted the revised accounting and disclosure requirements in 2017 and the impact is not expected to have a material impact to the statutory basis financial statements. The Company reviewed all other recently issued guidance in 2017 and 2016 that has been adopted for 2017 or subsequent years' implementation and has determined that none of the items would have a significant impact to the statutory basis financial statements.

D. Going Concern

No significant change.

2. ACCOUNTING CHANGES AND CORRECTION OF ERRORS

No significant change.

3. BUSINESS COMBINATIONS AND GOODWILL

A-D. No significant change.

4. DISCONTINUED OPERATIONS

A. Discontinued Operation Disposed of or Classified as Held for Sale

(1-4) No significant change.

The Company did not discontinue any operations during 2017 or 2016; however, effective January 1, 2017, the Company did make the decision to exit the ACA individual and small group exchange market. The 2016 ACA individual and small group exchange revenue represented approximately 2% of total direct premiums written as of December 31, 2016.

- B. Change in Plan of Sale of Discontinued Operations Not applicable.
- C. Nature of any Significant Continuing Involvement with Discontinued Operations after Disposal Not applicable.
- **D.** Equity Interest Retained in the Discontinued Operation after Disposal Not applicable.

5. INVESTMENTS AND OTHER INVESTED ASSETS

A. Mortgage Loans, including Mezzanine Real Estate Loans

No significant change.

B. Debt Restructuring

No significant change.

C. Reverse Mortgages

No significant change.

D. Loan-Backed Securities

- (1) U.S. government and agency securities and corporate debt securities include loan-backed securities, which are valued using the retrospective adjustment methodology. Prepayment assumptions for the determination of the amortized cost of loan-backed securities are based on a three-month constant prepayment rate history obtained from external data source vendors.
- (2) The Company did not recognize any other-than-temporary impairments ("OTTIs") on loan-backed securities as of September 30, 2017.
- (3) As of September 30, 2017, the Company did not have any loan-backed securities with an OTTI to report by CUSIP.

(4) The following table illustrates the fair value, gross unrealized losses, and length of time that the loan-backed securities have been in a continuous unrealized loss position as of September 30, 2017 and December 31, 2016:

	Septe	ember 30, 2017
The aggregate amount of unrealized losses: 1. Less than 12 months 2. 12 Months or longer	\$	101,537 -
The aggregate related fair value of securities with unrealized losses: 1. Less than 12 months 2. 12 Months or longer		27,436,941 -
	Dece	mber 31, 2016
The aggregate amount of unrealized losses:		
The aggregate amount of unrealized losses: 1. Less than 12 months	\$	176,843
	\$	176,843 345
1. Less than 12 months	\$,
 Less than 12 months 12 Months or longer 	·	,

(5) The Company believes that it will collect all principal and interest due on all investments that have an amortized cost in excess of fair value. The unrealized losses as of September 30, 2017 were primarily caused by interest rate increases and not by unfavorable changes in the credit ratings associated with these securities.

E. Repurchase Agreements and/or Securities Lending Transactions

No significant change.

F. Real Estate

No significant change.

G. Low-Income Housing Tax Credits ("LIHTC")

No significant change.

H. Restricted Assets

No significant change.

I. Working Capital Finance Investments

Not applicable.

J. Offsetting and Netting of Assets and Liabilities

The Company does not have any offsetting or netting of assets and liabilities as it relates to derivatives, repurchase and reverse repurchase agreements, and securities borrowing and securities lending activities.

K. Structured Notes

The Company does not have any structured notes.

L. 5* Securities

The Company does not have any investments with an NAIC designation of 5* as of September 30, 2017 and December 31, 2016.

M. Short Sales

Not applicable.

N. Prepayment Penalty and Acceleration Fees

Not applicable.

6. JOINT VENTURES, PARTNERSHIPS, AND LIMITED LIABILITY COMPANIES

A-B. No significant change.

7. INVESTMENT INCOME

A-B. No significant change.

8. DERIVATIVE INSTRUMENTS

A–F. No significant change.

9. INCOME TAXES

A. Deferred Tax Asset/Liability

The Company's net deferred tax asset increased \$2,214,396 from December 31, 2016 to September 30, 2017 as a result of the increase in unearned premiums and the change in nonadmitted assets. The change in net deferred income taxes, excluding the impact of the change in nonadmitted assets, had a corresponding impact on the current federal income tax provision.

B–C. No significant change.

- D. The ratio between the provision for federal income taxes incurred and net gain before federal income taxes, and net realized capital gains has changed from the prior year primarily as a result of the annual health insurer fee ("HIF") under Section 9010 of the ACA which was included in the statutory basis statement of operations, but was non-deductible for income tax purposes in 2016. Due to the moratorium in 2017, there is no HIF included in the statutory basis statements of operations.
- E-G. No significant change.

10. INFORMATION CONCERNING PARENT, SUBSIDIARIES, AND AFFILIATES

A-N. Material Related Party Transactions

No significant change.

11. DEBT

A–B. No significant change.

12. RETIREMENT PLANS, DEFERRED COMPENSATION, POSTEMPLOYMENT BENEFITS AND COMPENSATED ABSENCES, AND OTHER POSTRETIREMENT BENEFIT PLANS

A–I. The Company has no defined benefit plans, defined contribution plans, multiemployer plans, consolidated/holding company plans, postemployment benefits, and compensated absences plans and is not impacted by the Medicare Modernization Act on postretirement benefits, since all personnel are employees of United HealthCare Services, Inc. ("UHS"), which provides services to the Company under the terms of a management agreement.

13. CAPITAL AND SURPLUS, SHAREHOLDERS' DIVIDEND RESTRICTIONS, AND QUASI-REORGANIZATIONS

- (1–3) No significant change.
- (4) On June 1, 2017, the Company declared an ordinary cash dividend of \$11,800,000 to the sole shareholder, UHS, and was paid on June 13, 2017. The ordinary dividend complied with the provisions set forth in the statutes of Rhode Island. The dividend was recorded as a reduction to unassigned surplus in the statutory basis statements of admitted assets, liabilities, and capital and surplus.
- (5–13) No significant change.

14. LIABILITIES, CONTINGENCIES AND ASSESSMENTS

A-E. No significant change.

F. All Other Contingencies

The Company has been, or is currently involved, in various governmental investigations, audits and reviews. These include routine, regular and special investigations, audits and reviews by Centers for Medicare and Medicaid Services ("CMS"), state insurance and health and welfare departments and other governmental authorities. Certain aspects of the Company's businesses have been reviewed

or are currently under review, for reasons including compliance with coding and other requirements under the Medicare risk-adjustment model.

On February 14, 2017, the Department of Justice ("DOJ") announced its decision to pursue certain claims within a lawsuit initially asserted against the Company and filed under seal by a whistleblower in 2011. The whistleblower's complaint, which was unsealed on February 15, 2017, alleges that the Company, along with a number of other Medicare Advantage plans, made improper risk adjustment submissions and violated the False Claims Act. On March 24, 2017, the DOJ intervened in a separate lawsuit initially asserted against the Company and filed by a whistleblower in 2009 concerning risk adjustment submissions by Medicare Advantage plans. On October 5, 2017, in one of the cases, the district court dismissed certain of the DOJ's claims with prejudice, and dismissed all of the DOJ's remaining claims with leave to file a further amended complaint. On October 12, 2017, the DOJ filed a notice of dismissal without prejudice of the case. The other case is now pending in the U.S. District Court for the Central District of California. The Company cannot reasonably estimate the outcome that may result from these matters given their current posture.

15. LEASES

A–B. No significant change.

16. INFORMATION ABOUT FINANCIAL INSTRUMENTS WITH OFF-BALANCE-SHEET RISK AND FINANCIAL INSTRUMENTS WITH CONCENTRATIONS OF CREDIT RISK

(1-4) No significant change.

17. SALE, TRANSFER, AND SERVICING OF FINANCIAL ASSETS AND EXTINGUISHMENTS OF LIABILITIES

- **A.** The Company did not have any transfers of receivables reported as sales as of September 30, 2017 or December 31, 2016.
- **B.** The Company did not have any transfer and servicing of financial assets as of September 30, 2017 or December 31, 2016.
- **C.** No transactions involving wash sales of securities with an NAIC designation of 3 or below or unrated securities occurred as of September 30, 2017 or the year ended December 31, 2016.

18. GAIN OR LOSS TO THE REPORTING ENTITY FROM UNINSURED PLANS AND THE UNINSURED PORTION OF PARTIALLY INSURED PLANS

A–B. No significant change.

C. Medicare or Other Similarly Structured Cost Based Reimbursement Contract

The Medicare Part D program is a partially insured plan. The Company recorded a payable in liability for amounts held under uninsured plans in the statutory basis statements of admitted assets, liabilities, and capital and surplus of \$18,437,497 and \$548,094 as of September 30, 2017 and December 31, 2016, respectively, for cost reimbursement under the Medicare Part D program for the catastrophic reinsurance and low-income member cost-sharing subsidies. The Company also recorded a receivable of \$1,656,281 and \$1,083,009 and a payable of \$3,879,188 and \$2,828,158 as of September 30, 2017 and December 31, 2016, respectively, for the Medicare Part D Coverage Gap Discount Program in amounts receivable relating to uninsured plans and liability for amounts held under uninsured plans, respectively, in the statutory basis statements of admitted assets, liabilities, and capital and surplus.

The Company receives payments from CMS under the ACA Cost Sharing Reduction ("CSR") program designed to reduce copayments, deductibles, and coinsurance for lower-income members. There is no insurance risk to the Company as a result of the CSR program. Overpayments from CMS are reported in liability for amounts held under uninsured plans and underpayments are reported in amounts receivable relating to uninsured plans in the statutory basis statements of admitted assets, liabilities, and capital and surplus. The Company has recorded a receivable of \$2,726 as of September 30, 2017 and a liability of \$0 and \$258,152 for the CSR program as of September 30, 2017 and December 31, 2016, respectively.

19. DIRECT PREMIUM WRITTEN/PRODUCED BY MANAGING GENERAL AGENTS/THIRD-PARTY ADMINISTRATORS

No significant change.

20. FAIR VALUE MEASUREMENT

The NAIC SAP defines fair value, establishes a framework for measuring fair value, and outlines the disclosure requirements related to fair value measurements. The fair value hierarchy is as follows:

Level 1 — Quoted (unadjusted) prices for identical assets in active markets.

Level 2 — Other observable inputs, either directly or indirectly, including:

- Quoted prices for similar assets in active markets;
- Quoted prices for identical or similar assets in nonactive markets (few transactions, limited information, noncurrent prices, high variability over time, etc.);
- Inputs other than quoted prices that are observable for the asset (interest rates, yield curves, volatilities, default rates, etc.);
- Inputs that are derived principally from or corroborated by other observable market data.

Level 3 — Unobservable inputs that cannot be corroborated by observable market data.

The estimated fair values of bonds, short-term investments and common stocks are based on quoted market prices, where available. The Company obtains one price for each security primarily from a thirdparty pricing service ("pricing service"), which generally uses quoted prices or other observable inputs for the determination of fair value. The pricing service normally derives the security prices through recently reported trades for identical or similar securities, making adjustments through the reporting date based upon available observable market information. For securities not actively traded, the pricing service may use quoted market prices of comparable instruments or discounted cash flow analyses, incorporating inputs that are currently observable in the markets for similar securities. Inputs that are often used in the valuation methodologies include, but are not limited to, non-binding broker quotes, benchmark yields, credit spreads, default rates and prepayment speeds. As the Company is responsible for the determination of fair value, it performs quarterly analyses on the prices received from the pricing service to determine whether the prices are reasonable estimates of fair value. Specifically, the Company compares the prices received from the pricing service to a secondary pricing source; prices reported by its custodian, its investment consultant and third-party investment advisors. Additionally, the Company compares changes in the reported market values and returns to relevant market indices to test the reasonableness of the reported prices. The Company's internal price verification procedures and review of fair value methodology documentation provided by independent pricing services have not historically resulted in an adjustment in the prices obtained from the pricing service.

In instances in which the inputs used to measure fair value fall into different levels of the fair value hierarchy, the fair value measurement has been determined based on the lowest-level input that is significant to the fair value measurement in its entirety. The Company's assessment of the significance of a particular item to the fair value measurement in its entirety requires judgment, including the consideration of inputs specific to the asset or liability.

A. Fair Value

(1) Fair Value Measurements at Reporting Date

The following tables present information about the Company's financial assets that are measured and reported at fair value at September 30, 2017 and December 31, 2016, in the statutory basis statements of admitted assets, liabilities, and capital and surplus according to the valuation techniques the Company used to determine their fair values:

Description for Each	September 30, 2017					
Class of Asset or Liability	(Level 1)	(Level 2)	(Level 3)	evel 3) Total		
a. Assets at fair value:						
Perpetual preferred stock:						
Industrial and misc	\$ -	\$ -	\$ -	\$-		
Parent, subsidiaries, and affiliates						
Total perpetual preferred stocks						
Bonds:						
U.S. governments	-	-	-	-		
Industrial and misc	-	-	-	-		
Hybrid securities	-	-	-	-		
Parent, subsidiaries, and affiliates						
Total bonds						
Common stock:						
Industrial and misc	112,357,228		-	112,357,228		
Parent, subsidiaries, and affiliates	-			-		
Total common stock	112,357,228			112,357,228		
Derivative assets:						
Interest rate contracts	-	-	-	-		
Foreign exchange contracts	-	-	-	-		
Credit contracts	-	-	-	-		
Commodity futures contracts	-	-	-	-		
Commodity forward contracts	-			-		
Total derivatives	-	-	-	-		
Total assets at fair value	<u>\$ 112,357,228</u>	\$ -	<u>\$ -</u>	<u>\$ 112,357,228</u>		
b. Liabilities at fair value:						
Derivative liabilities	<u>\$ -</u>	<u>\$</u> -	<u>\$</u> -	\$-		
Total liabilities at fair value	<u>\$ -</u>	<u>\$ -</u>	<u>\$ -</u>	<u>\$ -</u>		
Description for Each		Decembe	r 31. 2016			

Description for Each	December 31, 2016							
Class of Asset or Liability	(Leve	el 1) (Level 2	2) (Level 3)	T	otal			
a. Assets at fair value:								
Perpetual preferred stock:								
Industrial and misc	\$	- \$-	\$ -	\$	-			
Parent, subsidiaries, and affiliates			-		-			
Total perpetual preferred stocks		<u> </u>	_		-			
Bonds:								
U.S. governments			-		-			
Industrial and misc			-		-			
Hybrid securities			-		-			
Parent, subsidiaries, and affiliates					-			
Total bonds		<u> </u>			-			
Common stock:								
Industrial and misc	12,62	6,791	-	12,	626,791			
Parent, subsidiaries, and affiliates			-		-			
Total common stock	12,62	6,791 -		12,	626,791			
Derivative assets:								
Interest rate contracts			-		-			
Foreign exchange contracts			-		-			
Credit contracts			-		-			
Commodity futures contracts			-		-			
Commodity forward contracts					-			
Total derivatives			-		-			
Total assets at fair value	<u>\$ 12,62</u>	<u>6,791 </u> \$ -	<u>\$ -</u>	<u>\$ 12,</u>	626,791			
b. Liabilities at fair value:								
Derivative liabilities	\$	- \$ -	\$ -	\$	-			
Total liabilities at fair value	\$	\$	<u>\$ -</u>	\$	_			
			_					

There were no transfers between Levels 1 and 2 during the nine months ended September 30, 2017 and the year ended December 31, 2016.

- (2) The Company does not have any financial assets with a fair value hierarchy of Level 3 that were measured and reported at fair value for the nine months ended September 30, 2017 and the year ended December 31, 2016.
- (3) Transfers between fair value hierarchy levels, if any, are recorded as of the beginning of the reporting period in which the transfer occurs. There were no transfers between Levels 1, 2 or 3 of any financial assets or liabilities during the nine months ended September 30, 2017 and the year ended December 31, 2016.
- (4) The Company has no investments reported with a fair value hierarchy of Level 2 or Level 3 as of September 30, 2017 and the year ended December 31, 2016 and therefore have no valuation technique to disclose.
- (5) The Company has no derivative assets and liabilities to disclose.

B. Fair Value Combination — Not applicable.

C. Aggregate Fair Value Hierarchy

The aggregate fair value by hierarchy of all financial instruments as of September 30, 2017 and December 31, 2016, is presented in the table below:

	September 30, 2017						
Types of Financial Investment	Aggregate Fair Value	Admitted Assets	(Level 1)	(Level 2)	(Level 3)	Not Practicable (Carrying Value)	
U.S. government and agency securities State and agency municipal securities City and county municipal securities Corporate debt securities Money-market funds Equity (including marketable common stock) Total bonds, short-term investments, and	\$ 69,108,269 22,205,273 15,844,057 91,621,464 9,075,418 112,357,228	\$ 69,485,347 21,725,997 15,487,414 91,245,193 9,075,418 112,357,228	\$ 36,164,623 - - 9,075,418 112,357,228	\$ 32,943,646 22,205,273 15,844,057 91,621,464 -	\$ - - - - -	\$ - - - - - -	
equity (including marketable common stocks)	<u>\$ 320,211,709</u>	<u>\$ 319,376,597</u>	<u>\$ 157,597,269</u> December 31,	<u>\$ 162,614,440</u> 2016	<u>\$ -</u>	<u>\$ -</u>	
Types of Financial Investment	Aggregate Fair Value	Admitted Assets	(Level 1)	(Level 2)	(Level 3)	Not Practicable (Carrying Value)	
U.S. government and agency securities State and agency municipal securities City and county municipal securities Corporate debt securities Money-market funds Equity (including marketable common stock)	\$ 63,105,089 34,534,207 16,356,862 85,210,462 6,961,423 12,626,791	\$ 63,641,856 34,534,959 16,515,879 85,135,003 6,961,423 12,626,791	\$ 33,046,518 - - 6,961,423 12,626,791	\$ 30,058,571 34,534,207 16,356,862 85,210,462 - -	\$ - - - - -	\$ - - - - - -	
Total bonds, short-term investments, and equity (including marketable common stocks)	<u>\$ 218,794,834</u>	<u>\$219,415,911</u>	<u>\$ 52,634,732</u>	<u>\$ 166,160,102</u>	<u>\$ -</u>	<u>\$ -</u>	

Included as Level 1 in U.S. government and agency securities in the fair value hierarchy tables above are U.S. Treasury securities of \$36,164,623 and \$33,046,518 as of September 30, 2017 and December 31, 2016, respectively.

There are no commercial paper investments included in corporate debt securities in the fair value hierarchy tables as of September 30, 2017 and December 31, 2016.

D. Not Practicable to Estimate Fair Value — Not applicable.

21. OTHER ITEMS

A-H. No significant change.

22. EVENTS SUBSEQUENT

No significant change.

23. REINSURANCE

The Company is subject to the reinsurance provisions pursuant to the ACA for compliant individual policies (see Note 24).

A–D. No significant change.

24. RETROSPECTIVELY RATED CONTRACTS AND CONTRACTS SUBJECT TO REDETERMINATION

- **A–B.** No significant change.
- C. Pursuant to the ACA, the Company's commercial business is subject to retrospectively rated features based on the actual medical loss ratios experienced on the commercial lines of business. The formula is calculated pursuant to the ACA guidance. The total amount of direct premiums written for the commercial lines of business subject to the retrospectively rated feature was \$9,048,019 and \$18,829,713, representing 1% and 2% of total direct premiums written as of September 30, 2017 and December 31, 2016, respectively.

Pursuant to the ACA, the Company's Medicare business is subject to retrospectively rated features based on the actual medical loss ratios experienced on the Medicare line of business. The formula is calculated pursuant to the ACA guidance. The total amount of direct premiums written for the Medicare line of business subject to the retrospectively rated feature was \$348,314,132 and \$356,610,513, representing 46% and 44% of total direct premiums written as of September 30, 2017 and December 31, 2016, respectively.

The Company has Medicare Part D risk-corridor amounts from CMS which are subject to a retrospectively rated feature related to Part D premiums. The Company has estimated accrued retrospective premiums related to certain Part D premiums based on guidelines determined by CMS. The formula is tiered and based on the bid medical loss ratio. The total amount of Medicare Part D direct premiums written subject to the retrospectively rated features was \$17,164,745 and \$17,887,688 representing 2% of total direct premiums written for September 30, 2017 and December 31, 2016.

The Medicaid business contract with the state of Rhode Island includes experience rebates. The rebate period is over the contract period, which is a June 30 year-end. The Company estimates accrued retrospective premium adjustments for its Medicaid business based on the tiered rebate formula provided in the contract. The formula is based on net income before taxes. The amount of net premium income that is subject to the state Medicaid contract retrospective rating feature was \$401,691,951 and \$441,479,339 representing 53% and 54% of total net premium income as of September 30, 2017 and December 31, 2016, respectively.

D. The Company is required to maintain a specific minimum loss ratio on the comprehensive commercial and Medicare lines of business. The following table discloses the minimum medical loss ratio rebate liability which is included in aggregate health policy reserves in the statutory basis statements of admitted assets, liabilities, and capital and surplus for the nine months ended September 30, 2017 and the year ended December 31, 2016:

	1	2 Small Group	3 Large Group	4 Other Categories	5
	Individual	Employer	Employer	with Rebates	Total
Prior reporting year					
(1) Medical loss ratio rebates incurred	\$ (227,218)	\$ -	\$-	\$ (2,688,181)	\$ (2,915,399)
(2) Medical loss ratio rebates paid	-	-	-	-	-
(3) Medical loss rebates unpaid	-	-	-	2,015,575	2,015,575
(4) Plus reinsurance assumed amounts	XXX	XXX	XXX	XXX	-
(5) Less reinsurance ceded amounts	XXX	XXX	XXX	XXX	-
(6) Rebates unpaid net of reinsurance	XXX	XXX	XXX	XXX	2,015,575
Current reporting year-to-date					
(7) Medical loss ratio rebates incurred	-	-	-	7,173,992	7,173,992
(8) Medical loss ratio rebates paid	-	-	-	-	-
(9) Medical loss rebates unpaid	-	-	-	9,189,567	9,189,567
(10) Plus reinsurance assumed amounts	XXX	XXX	XXX	XXX	-
(11) Less reinsurance ceded amounts	XXX	XXX	XXX	XXX	-
(12) Rebates unpaid net of reinsurance	XXX	XXX	XXX	XXX	9,189,567

E. Risk-Sharing Provisions of the Affordable Care Act

(1) The Company has accident and health insurance premiums in 2017 subject to the risk-sharing provisions of the ACA.

The ACA imposed fees and premium stabilization provisions on health insurance issuers offering comprehensive commercial health insurance. The three premium stabilization programs are commonly referred to as the 3Rs – risk adjustment, reinsurance, and risk corridors.

Risk Adjustment – The permanent risk adjustment program, designed to mitigate the potential impact of adverse selection and provide stability for health insurance issuers, applies to all non-grandfathered not subject to transitional relief in the individual and small group markets both inside and outside of the insurance exchanges. Premium adjustments pursuant to the risk adjustment program are accounted for as premium subject to redetermination and user fees are accounted for as assessments.

Reinsurance – The transitional reinsurance program was designed to protect issuers in the individual market from an expected increase in large claims due to the elimination of preexisting condition limitations. The transitional reinsurance program was effective from 2014 through 2016 and applied to all issuers of major medical commercial products and third party administrators. Contributions attributable to enrollees in ACA compliant individual plans, including program administrative costs, were accounted for as ceded premium and payments received were accounted for as ceded benefit recoveries. The portion of the individual contributions earmarked for the U.S. Treasury was accounted for as an assessment. Contributions made for enrollees in fully insured plans other than ACA compliant individual plans, including program administrative costs and payments to the U.S. Treasury, were treated as assessments.

Risk Corridors – The temporary risk corridors program, designed to provide some aggregate protection against variability for issuers in the individual and small group markets during the period 2014 through 2016, applied to Qualified Health Plans in the individual and small group markets both inside and outside of the insurance exchanges. Premium adjustments pursuant to the risk corridors program were accounted for as premium adjustments for retrospectively rated contracts.

(2) The following table presents the current year impact of risk-sharing provisions of the ACA on assets, liabilities and operations.

Permanent ACA Risk Adjustment Program	Septemb	oer 30, 2017
<u>Assets</u>		
1. Premium adjustments receivable due to ACA Risk Adjustment	\$	-
Liabilities		
2. Risk adjustment user fees payable for ACA Risk Adjustment		2,640
3. Premium adjustments payable due to ACA Risk Adjustment		1,232,626
Operations (Revenue & Expense)		
4. Reported as revenue in premium for accident and health		(007.005)
contracts (written/collected) due to ACA Risk Adjustment 5. Reported in expenses as ACA risk adjustment user fees		(237,085)
(incurred/paid)		2,469
		_,
Transitional ACA Reinsurance Program		
Assets	¢	40 400
 Amounts recoverable for claims paid due to ACA Reinsurance Amounts recoverable for claims unpaid due to ACA Reinsurance (Contra Liability) 	\$	43,183
3. Amounts receivable relating to uninsured plans for		
contributions for ACA Reinsurance		-
Liabilities		
4. Liabilities for contributions payable due to ACA Reinsurance		
- not reported as ceded premium		29,889
5. Ceded reinsurance premiums payable due to ACA Reinsurance		-
Liability for amounts held under uninsured plans contributions for ACA Reinsurance		
<u>Operations (Revenue & Expense)</u>		-
7. Ceded reinsurance premiums due to ACA Reinsurance		
8. Reinsurance recoveries (income statement) due to ACA		-
reinsurance payments or expected payments		84,611
9. ACA Reinsurance contributions - not reported as ceded premium		-
Temporary ACA Risk Corridors Program		
Assets		
1. Accrued retrospective premium due to ACA Risk Corridors	\$	-
Liabilities		
2. Reserve for rate credits or policy experience rating refunds		
due to ACA Risk Corridors		-
Operations (Revenue & Expense)		
3. Effect of ACA Risk Corridors on net premium income (paid/received)		6
4. Effect of ACA Risk Corridors on change in reserves for rate credits		-

(3) The following table is a rollforward of prior year ACA risk-sharing provisions for asset and liability balances, along with reasons for adjustments to prior year balances.

								-		Differ	enc	es		Adj	justi	ments		ι	Insettled Bala Reporti		
	c	n Busines	sŴ	the Prior Year ritten Before the Prior Year	Ċ	Current Yea	ar o De	id as of the n Business ecember 31 of Year	Acci Pa	ior Year rued Less ayments Col 1-3)	Α	Prior Year ccrued Less Payments (Col 2-4)		Prior Year alances) Prior Year Balances		Ba	umulative lance from rior Years Col 1-3+7)	Bi	Cumulative alance from Prior Years Col 2-4+8)
		1		2		3		4		5		6		7		8			9		10
	R	eceivable		(Payable)	R	eceivable		(Payable)	Re	ceivable		(Payable)	Re	ceivable		(Payable)	Ref	F	leceivable		(Payable)
a. Permanent ACA Risk Adjustment																					
Program	•		•		•				•				•		•			•		•	
1. Premium adjustments receivable	\$	-	\$	-	\$	-	\$		\$	-	\$	-	\$	-	\$	-	A	\$	-	\$	-
 Premium adjustments (payable) Subtotal ACA Permanent Risk 		-		(5,264,319)		-		(4,268,777)		-		(995,542)		-		995,542	B		-		-
Adjustment Program		-		(5,264,319)		-		(4,268,777)		-		(995,542)		-		995,542			-		-
b. Transitional ACA Reinsurance Program				(,,,,,,,,,,,,,,,,,,,,,,,,,,,,,,,,,,,,,,								(, ,									
1. Amounts recoverable for claims paid		176,697		-		235,157		-		(58,460)		-		101,643		-	С		43,183		-
2. Amounts recoverable for claims																					
unpaid (contra liability)		17,032		-		-		-		17,032		-		(17,032)		-	D		-		-
3. Amounts receivable relating to																					
uninsured plans		-		-		-		-		-		-		-		-	E		-		-
4. Liabilities for contributions payable																					
due to ACA Reinsurance - not																					
reported as ceded premium		-		(129,005)		-		(87,977)		-		(41,028)		-		11,139			-		(29,889)
Ceded reinsurance premiums payable		-		(20,440)		-		(31,579)		-		11,139		-		(11,139)	<u>G</u>		-		-
Liability for amounts held under																					
uninsured plans		-		-		-		-		-		-		-		-	Н		-		-
Subtotal ACA Transitional Reinsurance																					
Program		193,729		(149,445)		235,157		(119,556)		(41,428)		(29,889)		84,611		-			43,183		(29,889)
c. Temporary ACA Risk Corridors Program																					
1. Accrued retrospective premium		-		-		6		-		(6)		-		6		-	Ī		-		-
Reserve for rate credits or policy																					
experience rating refunds		-		-		-		-		-		-		-		-	J		-		-
3. Subtotal ACA Risk Corridors Program		-		-		6		-		(6)		-		6		-			-		-
d. Total for ACA Risk Sharing Provisions	\$	193,729	\$	(5,413,764)	\$	235,163	\$	(4,388,333)	\$	(41,434)	\$	(1,025,431)	\$	84,617	\$	995,542		\$	43,183	\$	(29,889)

d. Total for ACA Risk Sharing Provisions \$ 193,729 \$ (5,413,764) \$ 235,163 \$ (4,388,333) \$ (41,434) \$ (1,025,431) \$ 84,617 \$ 995,542 \$ 43,183 \$ (29,889) Explanation of Adjustments

A N/A

B. The risk adjustment payable as of September 30, 2017 was adjusted based on the final CMS Summary Report on Transitional Reinsurance Payments and the Permanent Risk Adjustment Transfers for the 2016 Benefit Year. The risk adjustment payable as of December 31, 2016 utilized paid claims through October 31, 2016. The adjustment to the December payable balance reflects the true up to final results for the 2016 Benefit Year.

C. The reinsurance receivable as of September 30, 2017 was adjusted based on the final CNS Summary Report on Transitional Reinsurance Payments and the Permanent Risk Adjustment Transfers for the 2016 Benefit Year. The adjustment to the amounts recoverable for paid claims was driven by the true up to the HHS Reinsurance Program coinsurance rate of 52.9%.

D. The adjustment to the amounts recoverable for claims unpaid reflects the termination of the reinsurance program as all recovery amounts are now known.

E. N/A

F. Redassification of amounts reported on Line 5 as of prior year end.

G. Reclassification of amounts reported on Line 4 as of prior year end.

H. N/A

I. The adjustment to accrued retrospective premium reflects a true up to actual cash receipts.

J. N/A

(4) The following table discloses risk corridor receivables and payables by risk corridor program year.

		ring the Prio	· Received or	Paid as of the	Differ	ences	Adju	ustments		Unsettled Balances as of the Reporting Date		
	Year on Bus Before Dec		Current Year Written Befo	Current Year on Business Written Before December 31 of the Prior Year				To Prior Year Balances		Cumulative Balance from Prior Years (Col 1–3+7)	Cumulative Balance from Prior Years (Col 2–4+8)	
	1	2	3	4	5	6	7	8		9	10	
Risk Corridors Program Year:	Receivable	(Payable)	Receivable	(Payable)	Receivable	(Payable)	Receivable	(Payable)	Ref	Receivable	(Payable)	
a. 2014												
 Accrued retrospective premium Reserve for rate credits or policy experience rating refunds 	\$ - -	\$-	\$6 -	\$- -	\$ (6) -	\$-	\$6 -	\$ - -	A B	\$-	\$-	
b. 2015												
1. Accrued retrospective premium	-	-	-	-	-	-	-	-	С	-	-	
Reserve for rate credits or policy experience rating refunds	-	-	-	-	-	-	-	-	D	-	-	
c. 2016												
1. Accrued retrospective premium	-	-	-	-	-	-	-	-	Е	-	-	
Reserve for rate credits or policy experience rating refunds	-	-	-	-	-	-	-	-	F	-	-	
d. Total for Risk Corridors	\$-	\$-	\$6	\$-	\$ (6)	\$-	\$6	\$-		\$-	\$-	

Explanation of Adjustments

А. В. С. D.

E.

F.

(5) The following table discloses ACA risk corridor receivable balances by risk corridor program year.

	1	2	3	4	5	6
Risk Corridors Program Year:	Estimated Amount to be Filed or Final Amount Filed with CMS		Amounts received from CMS	Asset Balance (Gross of Non- admissions) (1-2-3)	Non-admitted Amount	Net Admitted Asset (4-5)
a. 2014	\$ 763	\$ 642	\$ 121	\$-	\$-	\$-
b. 2015	-	-	-	-	-	-
c. 2016	-	-	-	-	-	-
d. Total (a+b+c)	\$ 763	\$ 642	\$ 121	\$-	\$-	\$-

25. CHANGE IN INCURRED CLAIMS AND CLAIMS ADJUSTMENT EXPENSES

Changes in estimates related to the prior year incurred claims are included in total hospital and medical expenses in the current year in the statutory basis statements of operations. The following tables disclose paid claims, incurred claims, and the balance in the claims unpaid, accrued medical incentive pool and bonus amounts, aggregate health claim reserves, health care and other amounts receivable and reinsurance recoverables at September 30, 2017 and December 31, 2016:

	September 30, 2017						
	Inc	ent Year urred aims		Prior Years Incurred Claims		Total	
Beginning of year claim reserve Paid claims—net of health care receivable	\$	-	\$	(101,692,162)	\$	(101,692,162)	
and reinsurance recoveries collected End of year claim reserve	,	434,612 497,132		56,697,121 4,712,665		622,131,733 109,209,797	
Incurred claims excluding the change in health care receivable and reinsurance recoverables as presented below	669,9	931,744		(40,282,376)		629,649,368	
Beginning of year health care receivable and reinsurance recoverables End of year health care receivable		-		21,428,587		21,428,587	
and reinsurance recoverables	(25,	358,536)		(3,699,017)		(29,057,553)	
Total incurred claims	<u>\$ 644,</u>	573,208	<u>\$</u>	(22,552,806)	\$	622,020,402	

	December 31, 2016						
	Current Year Incurred Claims	Prior Years Incurred Claims	Total				
Beginning of year claim reserve Paid claims—net of health care receivable	\$-	\$ (133,051,111)	\$ (133,051,111)				
and reinsurance recoveries collected	662,878,111	107,178,583	770,056,694				
End of year claim reserve	99,678,833	2,013,329	101,692,162				
Incurred claims excluding the change in health care receivable and reinsurance recoverables as presented below	762,556,944	(23,859,199)	738,697,745				
Beginning of year health care receivable and reinsurance recoverables End of year health care receivable	-	25,060,253	25,060,253				
and reinsurance recoverables	(18,854,038)	(2,574,549)	(21,428,587)				
Total incurred claims	<u>\$ 743,702,906</u>	<u>\$ (1,373,495</u>)	<u>\$ 742,329,411</u>				

The liabilities for claims unpaid, accrued medical incentive pool and bonus amounts, aggregate health claim reserves, net of health care receivable and reinsurance recoverables as of December 31, 2016 was \$80,263,575. As of September 30, 2017, \$56,697,121 has been paid for incurred claims attributable to insured events of prior years. Reserves remaining for prior years, net of healthcare receivable and reinsurance recoverables are now \$1,013,648 as a result of re-estimation of unpaid claims. Therefore, there has been \$22,552,806 favorable prior year development since December 31, 2016 to September 30, 2017. The primary drivers consist of favorable development in retroactivity for inpatient, outpatient, physician, and

pharmacy claims of \$15,444,747, favorable development as a result of a change in the provision for adverse deviations in experience of \$4,428,105, and a favorable development in provider settlements of \$1,887,253. At December 31, 2016, the Company recorded \$1,373,495 favorable prior year development related to favorable development as a result of a change in the provision for adverse deviations in experience of \$3,460,394, favorable development of \$232,327 in retroactivity for inpatient, outpatient, physician, and pharmacy claims; partially offset by unfavorable development of \$1,268,913 in capitation and \$1,043,769 in Medicare risk share expenses. Original estimates are increased or decreased, as additional information becomes known regarding individual claims, including the medical loss ratio rebate accruals. Included in this favorable development is the impact related to retrospectively rated policies, which also has a corresponding impact on medical loss ratio rebates. As a result of the prior year effects, on a regular basis, the Company adjusts revenue and the corresponding liability and/or receivable related to retrospectively rated policies and the impact of the change is included as a component of change in unearned premium reserves and reserve for rate credits in the statutory basis statements of operations.

The Company incurred claims adjustment expenses of \$31,284,140 and \$35,545,115 for the nine months ended September 30, 2017 and the year ended December 31, 2016, respectively. These costs are included in the management service fees paid by the Company to UHS as a part of its management agreement. The following tables disclose paid claims adjustment expense ("CAE"), incurred CAE, and the balance in the unpaid claim adjustment expenses reserve for the nine months ended September 30, 2017 and the year ended December 31, 2016:

	Sep	otember 30, 2017	December 31, 2016		
Total claims adjustment expenses incurred Less current year unpaid claims adjustment expenses Add prior year unpaid claims adjustment expenses	\$	31,284,140 (1,204,758) 1,083,143	\$	35,545,115 (1,083,143) 800,248	
Total claims adjustment expenses paid	\$	31,162,525	\$	35,262,220	

26. INTERCOMPANY POOLING ARRANGEMENTS

A-G. No significant change.

27. STRUCTURED SETTLEMENTS

A–B. No significant change.

28. HEALTH CARE AND OTHER AMOUNTS RECEIVABLE

A. Pharmacy rebates receivable are recorded when reasonably estimated or billed by the affiliated pharmaceutical benefit manager in accordance with pharmaceutical rebate contract provisions. Information used to support rebates billed to the manufacturer is based on utilization information gathered by the pharmaceutical benefit manager and adjusted for significant changes in pharmaceutical contract provisions.

The Company evaluates admissibility of all pharmacy rebates receivable based on the administration of each underlying pharmaceutical benefit management agreement. The Company has non-admitted and excluded all pharmacy rebates receivable that do not meet the admissibility criteria of SSAP No. 84, *Certain Health Care Receivables and Receivables under Government Insured Plans* ("SSAP No. 84") from the statutory basis statements of admitted assets, liabilities, and capital and surplus.

For each pharmaceutical management agreement for which a portion of the total pharmacy rebates receivable can be admitted based on the admissibility criteria of SSAP No. 84, the pharmacy rebate transaction history is summarized as follows:

Quarter	Estimated Pharmacy Rebates as Reported on Financial Statements	Pharmacy Rebates as Billed or Otherwise Confirmed	Actual Rebates Received within 90 Days of Billing	Actual Rebates Received within 91 to 180 Days of Billing	Actual Rebates Received More than 180 Days After Billing
9/30/2017	\$ 9,449,099	\$ -	\$ -	\$ -	\$ -
6/30/2017	9,311,994	9,397,933	4,909,896	-	-
3/31/2017	8,519,272	8,537,443	3,746,452	3,098,535	-
12/31/2016	7,136,929	7,118,276	4,489,856	1,742,228	121,655
9/30/2016	7,313,263	7,265,398	4,712,704	1,669,956	794,008
6/30/2016	7,054,354	7,052,910	5,098,654	1,656,313	246,700
3/31/2016	6,173,989	6,385,773	4,115,438	1,903,400	201,618
12/31/2015	5,089,774	5,122,657	3,790,016	1,245,072	41,244
9/30/2015	5,088,666	5,050,946	3,927,766	617,928	486,674
6/30/2015	5,368,266	5,774,691	3,650,050	1,055,516	712,718
3/31/2015	4,351,366	4,620,543	2,779,913	916,279	664,971
12/31/2014	2,948,805	2,886,702	1,919,244	724,754	229,535

Of the amount reported as health care and other amounts receivable, \$12,988,758 and \$9,028,570 relates to pharmacy rebates receivable as of September 30, 2017 and December 31, 2016, respectively. This increase is primarily due to increased membership along with the change in generic/name brand mix.

In addition, the Company also admitted \$6,569,815 and \$6,076,753 for receivables from the State of Rhode Island for the stop loss program as of September 30, 2017 and December 31, 2016, respectively, which are included in health care and other amounts receivable in the statutory basis statements of admitted assets, liabilities, and capital and surplus. This increase is primarily related to Rhode Island Hepatitis C payments.

The Company also admitted \$1,815,342 and \$1,524,403 for provider overpayments receivables as of as of September 30, 2017 and December 31, 2016, respectively.

B. No significant change.

29. PARTICIPATING POLICIES

No significant change.

30. PREMIUM DEFICIENCY RESERVES

The Company has not recorded any premium deficiency reserves as of September 30, 2017 or December 31, 2016. The analysis of premium deficiency reserves was completed as of September 30, 2017 and December 31, 2016. The Company did consider anticipated investment income when calculating the premium deficiency reserves.

The following table summarizes the Company's premium deficiency reserves as of September 30, 2017 and December 31, 2016:

1. Liability carried for premium deficiency reserves	September 30, 2017 \$
2. Date of the most recent evaluation of this liability	9/30/2017
3. Was anticipated investment income utilized in this calculation?	Yes X No
 Liability carried for premium deficiency reserves Date of the most recent evaluation of this liability 	December 31, 2016 \$ - 12/31/2016
3. Was anticipated investment income utilized in this calculation?	Yes X No

31. ANTICIPATED SALVAGE AND SUBROGATION

No significant change.

GENERAL INTERROGATORIES

PART 1 - COMMON INTERROGATORIES

GENERAL

1.1	Did the reporting entity experience any material transactions requiring the filing of Dis Domicile, as required by the Model Act?				Yes []	No [X]
1.2	If yes, has the report been filed with the domiciliary state?				Yes []	No []
2.1	Has any change been made during the year of this statement in the charter, by-laws, reporting entity?				Yes []	No [X]
2.2	If yes, date of change:					
3.1	Is the reporting entity a member of an Insurance Holding Company System consistin is an insurer? If yes, complete Schedule Y, Parts 1 and 1A.				Yes [X]	No []
3.2	Have there been any substantial changes in the organizational chart since the prior of	quarter end?			Yes [X]	No []
3.3	If the response to 3.2 is yes, provide a brief description of those changes. July 18, 2017OptumHealth International B.V., a Netherlands company, sold a Tecnologia e Serviços de Suporte Ltda., a Brazilian company, to OptumInsight, Inc. Solutions do Brasil – Tecnologia e Serviços de Suporte Ltda., a Brazilian company, International B.V., a Netherlands company, and 0.000002% by OptumInsight, Inc., a	, a Delaware company. I is owned 99.999998% b	ollowing the transactior	n, Optum		
	July 28, 2017Cadillac Merger Sub II, LLC, a Delaware limited liability company, v Group Incorporated, a Delaware corporation. Cadillac Merger Sub I, Inc., a Delawa of Cadillac Merger Sub II, LLC.					
	July 31, 2017The following SCA entities were dissolved prior to the 3/24/2017 acc list: NSC Sarasota, Inc. (11/28/2016), SCA Salt Lake Surgical Center, Inc.(11/28/2) Surgical Properties of Houston, Inc. (11/22/2016), Waco Outpatient Surgical Center (11/22/2016), Sarasota Endoscopy Center, L.P. (11/29/2016), Salt Lake Surgical C	016), Specialized Surger r, Inc.(11/22/2016), Waco	y of Houston, Inc. (12/28			
	July 31, 2017Amil Assistência Médica Internacional S.A., a Brazilian con Participações S.A., a Brazilian company.	npany, acquired 100% in	terest in Santos Adminis	stração e		
	July 31, 2017 Amil Assistência Médica Internacional S.A., a Brazilian company, acc a Brazilan company.	quired 100% interest in F	Plano de Saúde Ana Cos	sta Ltda.,		
	July 31, 2017 Hospital Alvorada Taguatinga Ltda., a Brazilian company, acquired 1 remaining 57.412% is owned by Plano de Saúde Ana Costa Ltda. and 29.576% is o					
	August 11, 2017 Cadillac Merger Sub I, Inc., a Delaware corporation, merged with a CentrifyHealth, Inc. being the surviving entity in the merger. As a result of the merge subsidiary of Cadillac Merger Sub II, LLC, a Delaware limited liability company. Ce Sub II, LLC with Cadillac Merger Sub II, LLC being the surviving entity in the merger changed its name to CentrifyHealth, LLC and is a wholly owned subsidiary of United	er, CentrifyHealth, Inc. b entrifyHealth, Inc. mergeo r. As a result of the merg	ecame a wholly owned with and into Cadillac M ger, Cadillac Merger Sub	Merger o II, LLC		
	August 29, 2017UHC Finance (Ireland) Unlimited Company, a Ireland unlimited o Inc.	company, was formed as	a 100% subsidiary of C	ptumRx,		
	September 4, 2017 UnitedHealthcare International IX S.à r.l., a Luxembourg limited formed as a 100% subsidiary of Optum, Inc. a Delaware, USA corporation.	l liability company (sociét	é à responsabilité limité	e), was		
	September 14, 2017 UHCFI LLC, a Delaware limited liability company, was formed	as a 100% subsidiary of	OptumRx, Inc.			
	September 19, 2017 Specialty Benefits, LLC, a Delaware limited liability company, MedTrans, LLC, a New York limited liability company.	acquired 100% of the eq	uity interests in National			
	September 21, 2017 Optum, Inc. transferred its ownership of UnitedHealthcare Inte	rnational IX S.à r.l., to O	otumRx Holdings, LLC.			
	September 21, 2017 OptumRx Holdings LLC transferred its ownership of UnitedHe	althcare International IX	S.à r.l. to OptumRx, Inc.			
	September 21, 2017 OptumRX, Inc. transferred its ownership of UnitedHealthcare I Company.	nternational IX S.à r.l. to	UHC Finance (Ireland)	Unlimited		
	September 30, 2017 Nevada Medical Services LLC, a Nevada limited liability comp Inc., a Delaware corporation.	any, merged with and in	o Collaborative Care Se	rvices,		
4.1	Has the reporting entity been a party to a merger or consolidation during the period	covered by this statemer	t?		Yes []	No [X]
4.2	If yes, provide the name of the entity, NAIC Company Code, and state of domicile (us ceased to exist as a result of the merger or consolidation.	se two letter state abbrev	iation) for any entity tha	t has		
	1	2	3			
	Name of Entity	NAIC Company Code	State of Domicile			

5.	If the reporting entity is subject to a management agreement, including third-party administrator(s), managing general agent(s), attorney- in-fact, or similar agreement, have there been any significant changes regarding the terms of the agreement or principals involved?	X] No [] N/A []
	approved by the Department on September 26, 2017.	
6.1	State as of what date the latest financial examination of the reporting entity was made or is being made.	12/31/2014
6.2	State the as of date that the latest financial examination report became available from either the state of domicile or the reporting entity. This date should be the date of the examined balance sheet and not the date the report was completed or released.	12/31/2014
6.3	State as of what date the latest financial examination report became available to other states or the public from either the state of domicile or the reporting entity. This is the release date or completion date of the examination report and not the date of the examination (balance sheet date).	06/06/2016
6.4	By what department or departments? Rhode Island Department of Business Regulation	
6.5	Have all financial statement adjustments within the latest financial examination report been accounted for in a subsequent financial statement filed with Departments?] No [] N/A [X]
6.6	Have all of the recommendations within the latest financial examination report been complied with?] No [] N/A [X]
7.1	Has this reporting entity had any Certificates of Authority, licenses or registrations (including corporate registration, if applicable) suspended or revoked by any governmental entity during the reporting period?	Yes [] No [X]
7.2	If yes, give full information:	
8.1	Is the company a subsidiary of a bank holding company regulated by the Federal Reserve Board?	Yes [] No [X]
8.2	If response to 8.1 is yes, please identify the name of the bank holding company.	
8.3	Is the company affiliated with one or more banks, thrifts or securities firms?	Yes [X] No []
84	If response to 8.3 is yes, please provide below the names and location (city and state of the main office) of any affiliates regulated by a federal	

.4 If response to 8.3 is yes, please provide below the names and location (city and state of the main office) of any affiliates regulated by a federal regulatory services agency [i.e. the Federal Reserve Board (FRB), the Office of the Comptroller of the Currency (OCC), the Federal Deposit Insurance Corporation (FDIC) and the Securities Exchange Commission (SEC)] and identify the affiliate's primary federal regulator.

1	2	3	4	5	6
Affiliate Name	Location (City, State)	FRB	000	FDIC	SEC
Optum Bank, Inc.	Salt Lake City, UT	NO	NO	YES	NO
					1

GENERAL INTERROGATORIES

		•		
9.1	 Are the senior officers (principal executive officer, principal financial officer, principal accounting officer or controller, similar functions) of the reporting entity subject to a code of ethics, which includes the following standards? (a) Honest and ethical conduct, including the ethical handling of actual or apparent conflicts of interest between persorelationships; (b) Full, fair, accurate, timely and understandable disclosure in the periodic reports required to be filed by the reporti (c) Compliance with applicable governmental laws, rules and regulations; (d) The prompt internal reporting of violations to an appropriate person or persons identified in the code; and (e) Accountability for adherence to the code. 	onal and professional	Yes []	X] No []
9.11	If the response to 9.1 is No, please explain:			
9.2 9.21	Has the code of ethics for senior managers been amended? If the response to 9.2 is Yes, provide information related to amendment(s).		Yes [] No [X]
9.3 9.31	Have any provisions of the code of ethics been waived for any of the specified officers? If the response to 9.3 is Yes, provide the nature of any waiver(s).		Yes [] No[X]
	FINANCIAL			
10.1 10.2	Does the reporting entity report any amounts due from parent, subsidiaries or affiliates on Page 2 of this statement? If yes, indicate any amounts receivable from parent included in the Page 2 amount:			
	INVESTMENT			
11.1 11.2	Were any of the stocks, bonds, or other assets of the reporting entity loaned, placed under option agreement, or oth use by another person? (Exclude securities under securities lending agreements.)		Yes [] No [X]
12.	Amount of real estate and mortgages held in other invested assets in Schedule BA:	\$		
13.	Amount of real estate and mortgages held in short-term investments:	\$		
14.1	Does the reporting entity have any investments in parent, subsidiaries and affiliates?			
14.2	If yes, please complete the following:			
		1 Prior Year-End Book/Adjusted Carrying Value	В	2 urrent Quarter ook/Adjusted arrying Value
	Bonds	S0		
	Preferred Stock			
	Common Stock			
	Short-Term Investments			
	Mortgage Loans on Real Estate			
	All Other	GO	\$	
44 07	Tatal Investment in Derent, Subsidiaries and Affiliates (Subtate) Lines 14,24 to 14,26)	· ^	¢	

14.27 Total Investment in Parent, Subsidiaries and Affiliates (Subtotal Lines 14.21 to 14.26).

Has the reporting entity entered into any hedging transactions reported on Schedule DB?

15.2 If yes, has a comprehensive description of the hedging program been made available to the domiciliary state?... If no, attach a description with this statement.

14.28 Total Investment in Parent included in Lines 14.21 to 14.26 above .

15.1

\$.

\$

.0

..0

\$

\$

Yes [] No [X] Yes [] No []

.0

0

GENERAL INTERROGATORIES

16. For the reporting entity's security lending program, state the amount of the following as of the current statement date:

 16.1 Total fair value of reinvested collateral assets reported on Schedule DL, Parts 1 and 2.
 \$
 0

 16.2 Total book adjusted/carrying value of reinvested collateral assets reported on Schedule DL, Parts 1 and 2.
 \$
 0

 16.3 Total payable for securities lending reported on the liability page.
 \$
 0

Yes [X] No []

17. Excluding items in Schedule E - Part 3 - Special Deposits, real estate, mortgage loans and investments held physically in the reporting entity's offices, vaults or safety deposit boxes, were all stocks, bonds and other securities, owned throughout the current year held pursuant to a custodial agreement with a qualified bank or trust company in accordance with Section 1, III - General Examination Considerations, F. Outsourcing of Critical Functions, Custodial or Safekeeping Agreements of the NAIC Financial Condition Examiners Handbook?

17.1 For all agreements that comply with the requirements of the NAIC Financial Condition Examiners Handbook, complete the following:

1	2					
Name of Custodian(s)	Custodian Address					
	Global Liquidity Services, 1 Wall St, 14th Floor, New York NY 10286 .					
Northern Trust	50 S. LaSalle, Chicago, IL 60675					

17.2 For all agreements that do not comply with the requirements of the NAIC Financial Condition Examiners Handbook, provide the name, location and a complete explanation:

1	2	3
Name(s)	Location(s)	Complete Explanation(s)

1	2	3	4
Old Custodian	New Custodian	Date of Change	Reason

17.5 Investment management – Identify all investment advisors, investment managers, broker/dealers, including individuals that have the authority to make investment decisions on behalf of the reporting entity. For assets that are managed internally by employees of the reporting entity, note as such. ["...that have access to the investment accounts"; "...handle securities"]

1	2
Name of Firm or Individual	Affiliation
Internally Managed	I
JPMorgan Investment Management Inc.	U
Deutsche Investment Management Americas Inc.	U

17.6 For those firms or individuals listed in the table for 17.5 with an affiliation code of "A" (affiliated) or "U" (unaffiliated), provide the information for the table below.

1	2	3	4	5
				Investment
				Management
Central Registration Depository Number				Agreement
Depository Number	Name of Firm or Individual	Legal Entity Identifier (LEI)	Registered With	(IMA) Filed
107038	JPMorgan Investment Management Inc	NA	SEC	NO
	Deutsche Investment Management Americas Inc.			
104518		CZ83K4EEEX8QVCT3B128	SEC	NO

GENERAL INTERROGATORIES

PART 2 - HEALTH

1. Operating Percentages:

	1.1 A&H loss percent			2 %
	1.2 A&H cost containment percent		2.4	1 %
	1.3 A&H expense percent excluding cost containment expenses			2 %
2.1	Do you act as a custodian for health savings accounts?	Yes [] No [X]	
2.2	If yes, please provide the amount of custodial funds held as of the reporting date			
2.3	Do you act as an administrator for health savings accounts?	Yes [] No [X]	
2.4	If yes, please provide the balance of the funds administered as of the reporting date\$			

SCHEDULE S - CEDED REINSURANCE

Showing All New Reinsurance Treaties - Current Year to Date

NAIC Company ID Effective ID Ef			Snowing All N	ew Reinsurance Treaties	- Current Yea	ar to Date		
Company Code Dit Effective Date Date Rating (1 through b) Rating Rating (2 through b) Mumber Date Adde Mame of Reinsurer Mame of R	1	2	3 4	5	6	7		9 Effective Date of
Image: Properties of the second se	NAIC Company	ID	Effective	Domiciliary	Type of Reinsurance		Reinsurer	Date of Certified Reinsurer
NONE	Code	Number	Date Name of Reinsurer	Jurisdiction	Ceded	Type of Reinsurer	(1 through 6)	Rating
								-
In the second								
								-
								-
								-
								1
NONE								
								+
								-
								-
					·			
								-
								-
Image: Solution of the second state								
Image: Problem Image: Proble			— —					
Image: Problem in the second secon								-
								-
								-
Image: Second								
Image: A state of the stat								
Image: A state of the stat					-			
Image: Section of the section of th								-
								1
Image: Antiperiod of the second of the se								
					-			
					-			-
					-			1
								<u> </u>

SCHEDULE T - PREMIUMS AND OTHER CONSIDERATIONS

Current Year to Date - Allocated by States and Territories

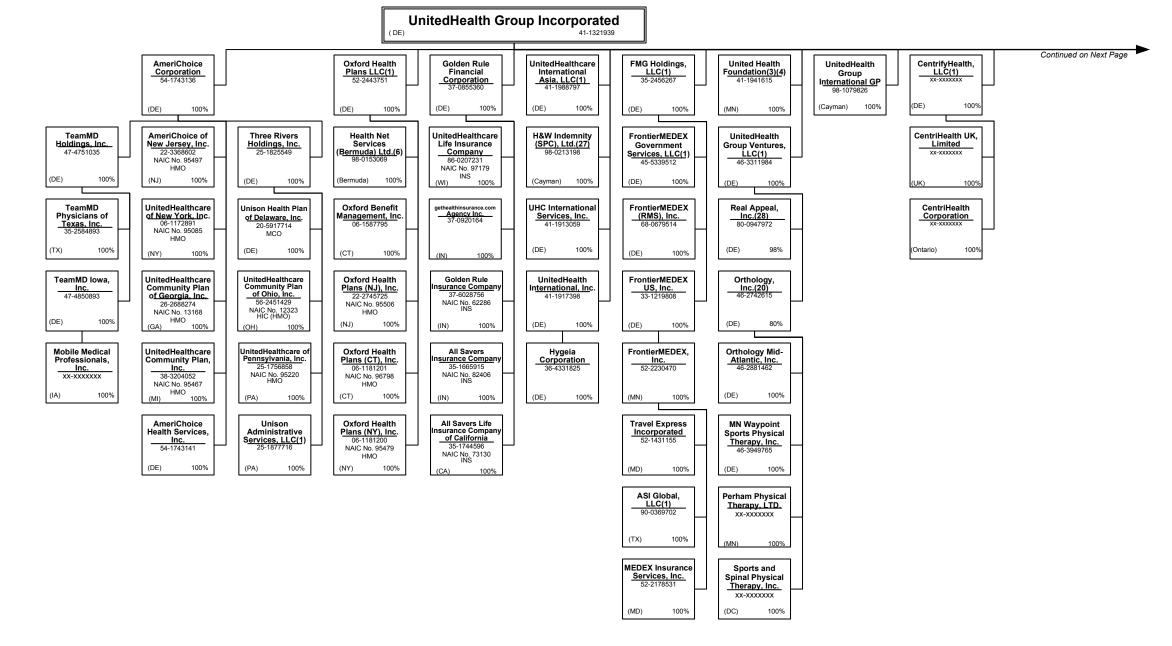
			1	1			Direct Bus	siness Only			
				2 Accident and	3	4	5 Federal Employees Health Benefits	6 Life and Annuity Premiums &	7 Property/	8 Total	9
	States, etc.		Active Status	Health Premiums	Medicare Title XVIII	Medicaid Title XIX	Program Premiums	Other Considerations	Casualty	Columns 2 Through 7	Deposit-Type Contracts
		AL	N	↓		↓ I		ļ		0	
	Alaska		N.	<u></u> +⊦		↓ I				0	
	Arizona		NN	ŧ I	I	├				0	
	Arkansas California		N N	t I		├				0	
		-	NNNNN	ţ		t		[<u>ر</u>	
	Connecticut		N			Į I		ļ		0	
8.	Delaware	DE	N	↓ ↓		ļ		ļ		0	
	District of Columbia		N	↓ ↓		↓ _I		ļ 1		0	
	Florida		N	∤		ļ I				0	
	Georgia Hawaii		N N	† I		I				0	
			NNNNN	Ţ		t		[0	
	Illinois		N	[[i	[[[[0	[
	Indiana		N	ļ l	l	lı	L	ļı		0	
16.	lowa	IA	N	ļ	I	ļ		ļ		0	
	Kansas	-	N.	∤ ⊦	I	μ ι				0	
	Kentucky		N	ŧ I						0	
	Louisiana Maine		NNNNN			μ _I				0	
	Maine Maryland		NN	t	i	ļ ([[0	
	Maryland Massachusetts		N L	4,746	103,371,589	[ı	[[[0	
	Michigan		L		_,0.1,000	ļ I				0	
24.	Minnesota	MN	N	ļ l	I	ļı	I	ļı		0	
25.	Mississippi	MS	N	ļ ŀ	I	ļ ŀ		ļ 1		0	
		MO	N.	∤		↓ I	I	ŀ		0	
	Montana		NN	ŧ I	I	├ I				0 -	
	Nebraska Nevada		N N	t I		Ι				0 0	
	Nevada New Hampshire		N L	ŢI		ţı		[
	New Jersey		L N	[[[[01,000,000	
	New Mexico		N	ļ I	l	Į I	l	ļı			
33.	New York	NY	N	ļ		ļ	 			0	
	North Carolina		N	↓ ↓		↓		ļ 1		0	
	North Dakota		N.	∤		↓ I				0	
	Ohio	-	NN	ŧ I	I	├ I				0	
	Oklahoma Oregon	OK OR	NNNNN	† I		† _Ι				U	
	Pennsylvania	-	L	[53,661,025	Г I	[[
40.	Rhode Island	RI	L	9,043,272	149,072,883	401,691,951				550 000 400	
41.	South Carolina	SC	N			ļ		ļ		0	
42.	South Dakota	SD	N	↓		↓ ⊦	1	ļ 1		0	
	Tennessee		N			I				0	
	Texas		NN							0	
	Utah Vermont	-	N	t I	10,373,283	Ι				0 	
	Virginia		LN		10,3/3,283					10,373,283	
	Washington		N		[i		[[[0	[
49.	West Virginia	WV	N		i	Į I					
50.	Wisconsin	WI	N		I	ļ		ļ		0	
	Wyoming		N							0	
	American Samoa		N.							0	
	Guam		NN			Ι Ι		ŀ		0	
	Puerto Rico U.S. Virgin Islands		N N	t I		Ι				0	
	Northern Mariana	VI								U	
	Islands		N			ļı				0	
	Canada		N	↓ ↓		↓				0	
58.	Aggregate Other Aliens	ОТ	XXX	0	0	0	0	0	0	0	0
59.	Subtotal			9,048,018		401,691,951	0	0	0		0
	Reporting Entity Contributions for Em Benefit Plans	nployee								0	
61.	Totals (Direct Busines DETAILS OF WRITE	ss)	(a) 5	9,048,018	348,314,132	401,691,951	0	0	0		0
58001.			xxx	ļ	l	Į	l	ļ			
58002.			XXX	ļ	ļ	ļ		ļ		+	
58003.			XXX	ļ	ļ	ļ		ļ			
	Summary of remainin write-ins for Line 58 fr overflow page		xxx	0	0	0	0	0	0	n	0
58999.	Totals (Lines 58001 th 58003 plus 58998)(Lin	through									
	above)		XXX	0	0	0	0	0	0	0	0

(L) Licensed or Chartered - Licensed Insurance Carrier or Domiciled RRG; (R) Registered - Non-domiciled RRGs; (Q) Qualified - Qualified or Accredited Reinsurer; (E) Eligible - Reporting Entities eligible or approved to write Surplus Lines in the state; (N) None of the above - Not allowed to write business in the state.

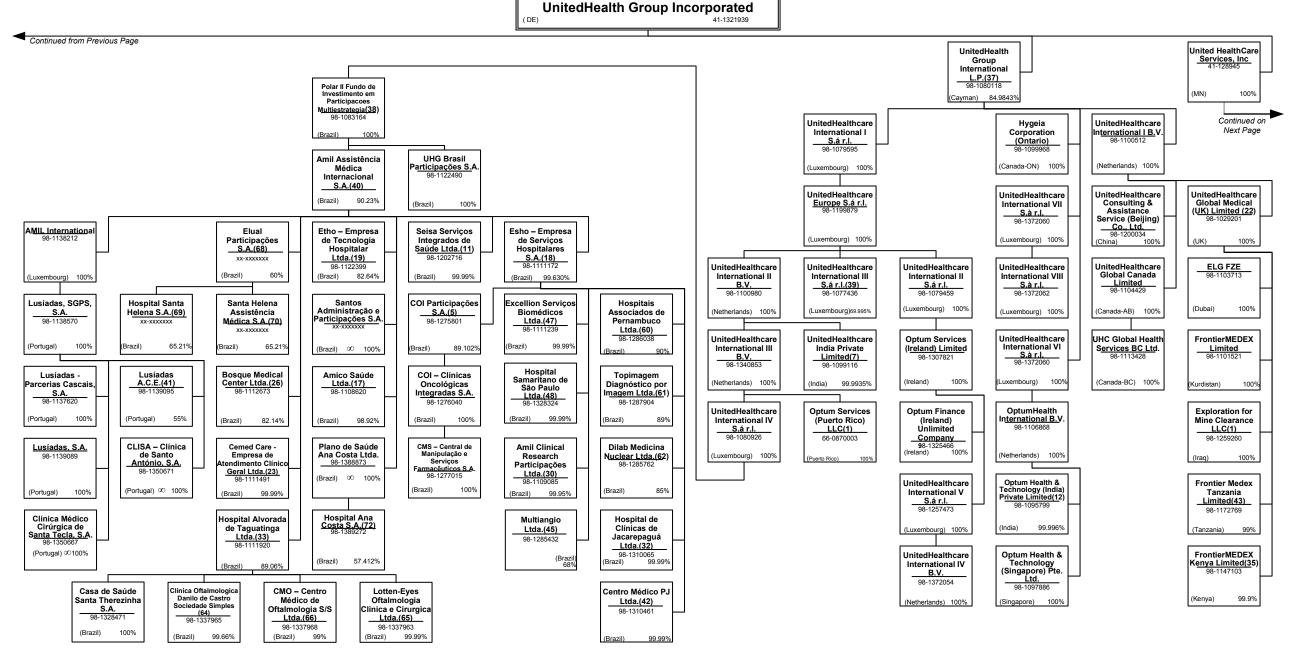
(a) Insert the number of L responses except for Canada and Other Alien.

Premiums are allocated by state based on geographic market.


SCHEDULE Y - INFORMATION CONCERNING ACTIVITIES OF INSURER MEMBERS OF A HOLDING COMPANY GROUP



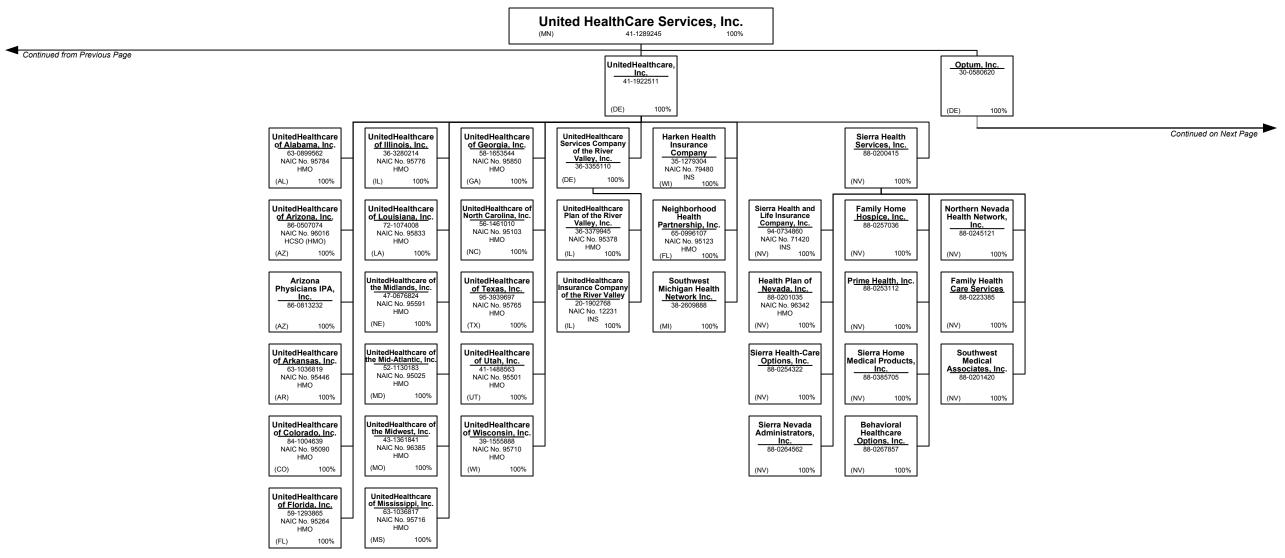
SCHEDULE Y – INFORMATION CONCERNING ACTIVITIES OF INSURER MEMBERS OF A HOLDING COMPANY GROUP



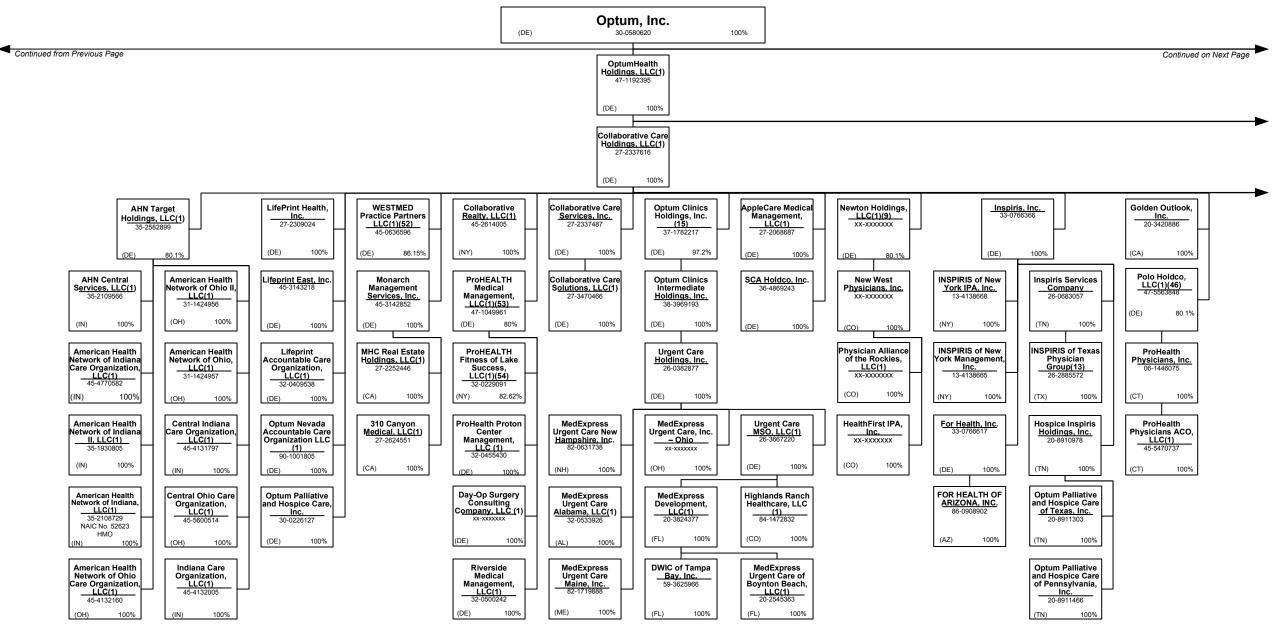
SCHEDULE Y - INFORMATION CONCERNING ACTIVITIES OF INSURER MEMBERS OF A HOLDING COMPANY GROUP

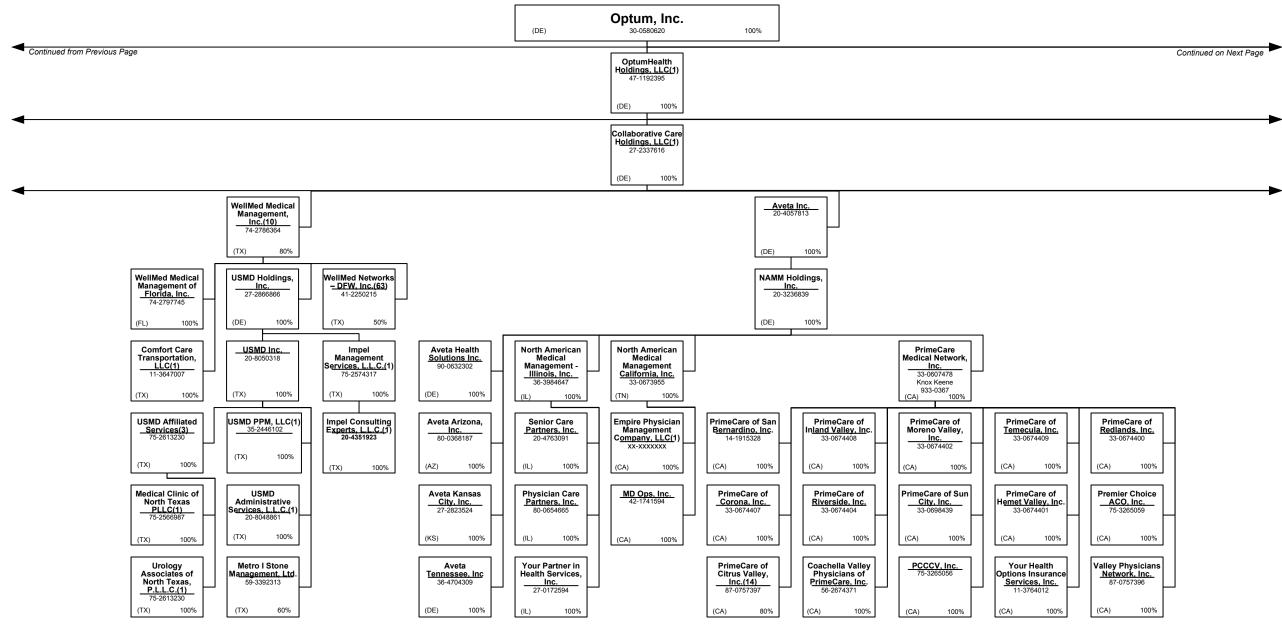


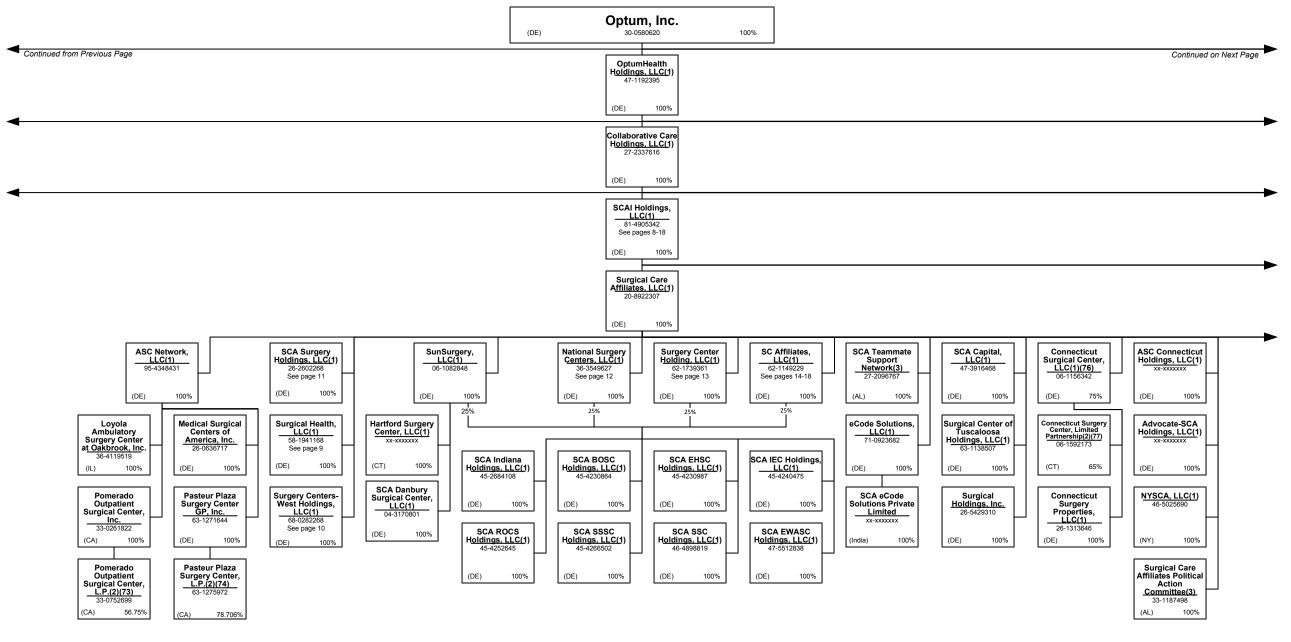
SCHEDULE Y - INFORMATION CONCERNING ACTIVITIES OF INSURER MEMBERS OF A HOLDING COMPANY GROUP



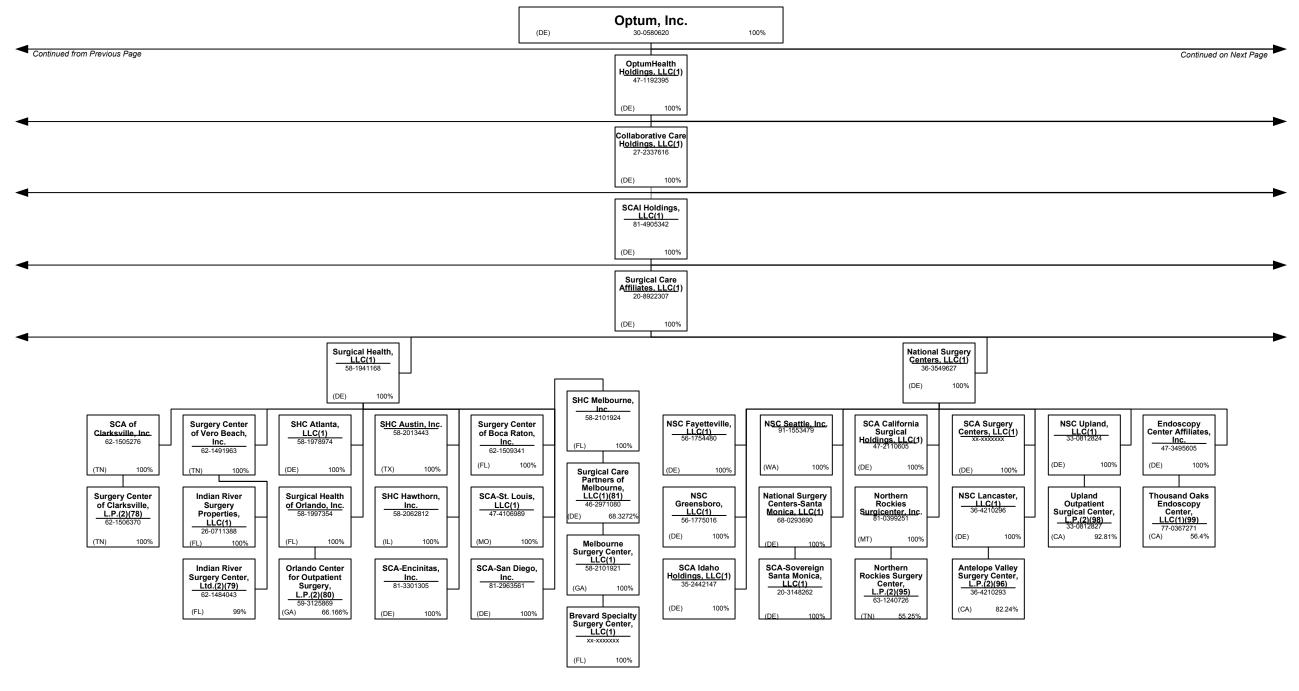
SCHEDULE Y – INFORMATION CONCERNING ACTIVITIES OF INSURER MEMBERS OF A HOLDING COMPANY GROUP



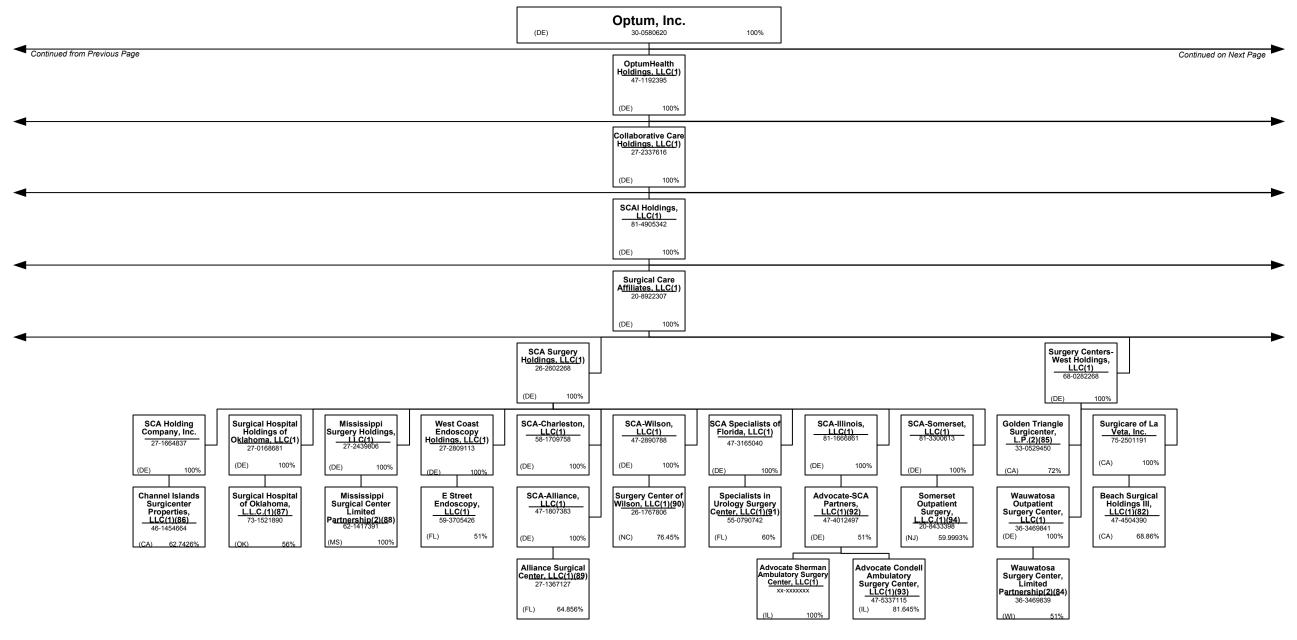


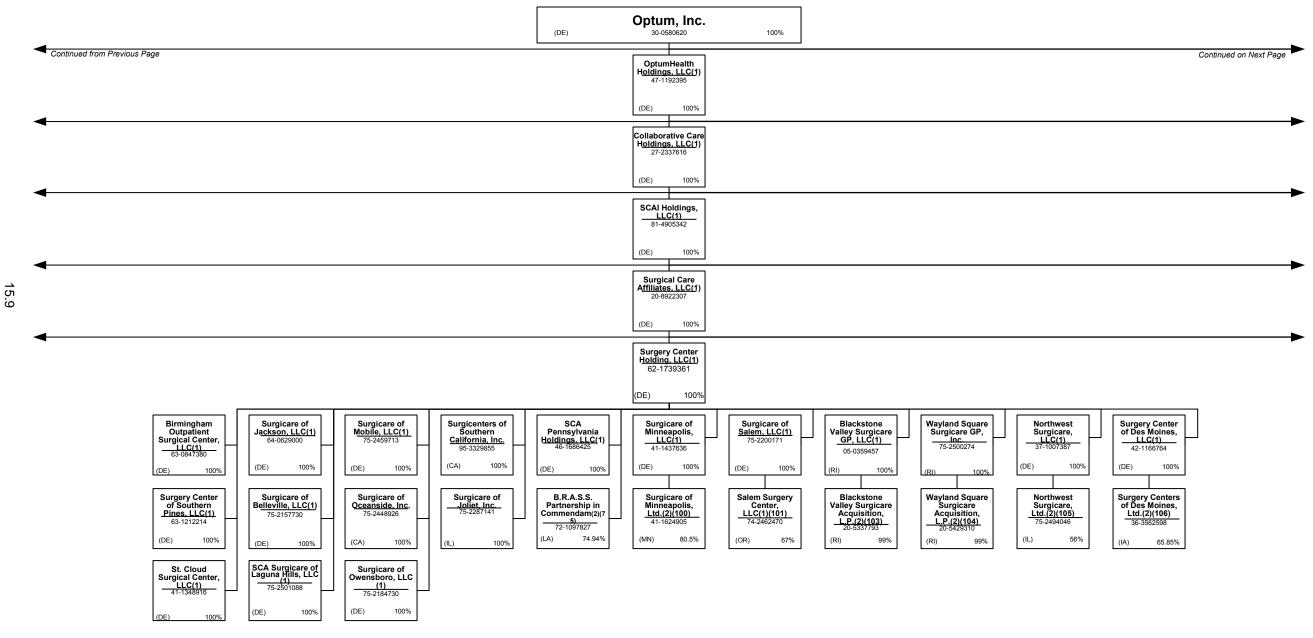


PART 1 - ORGANIZATIONAL CHART

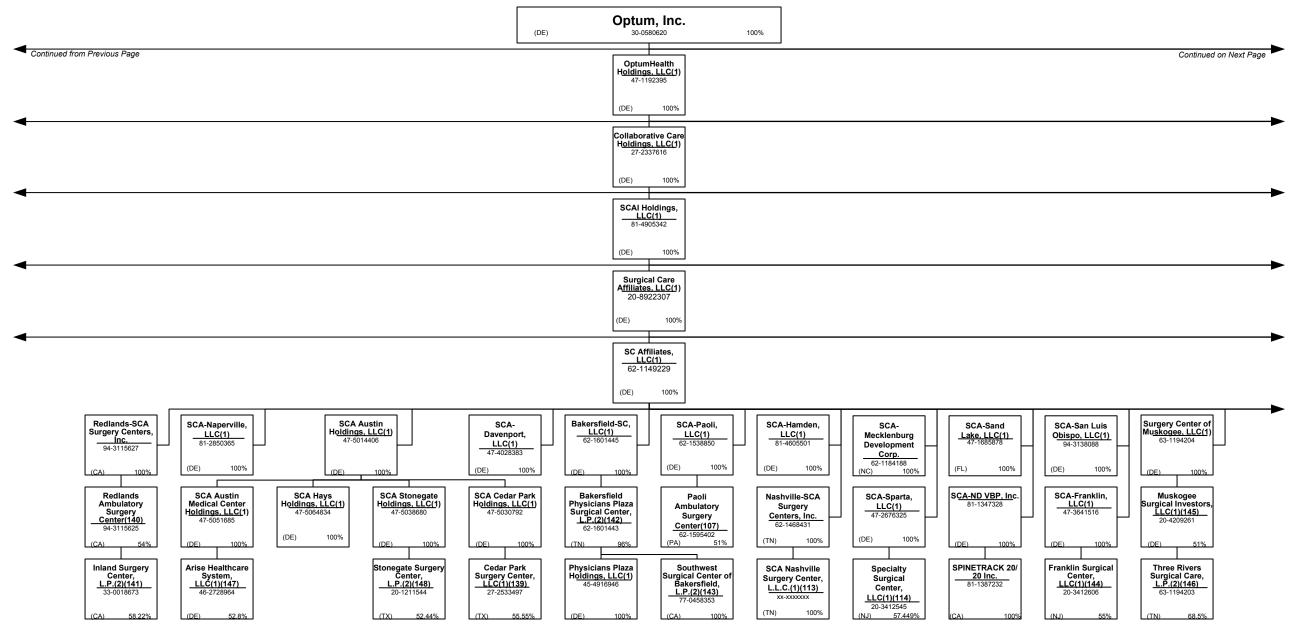


15.7

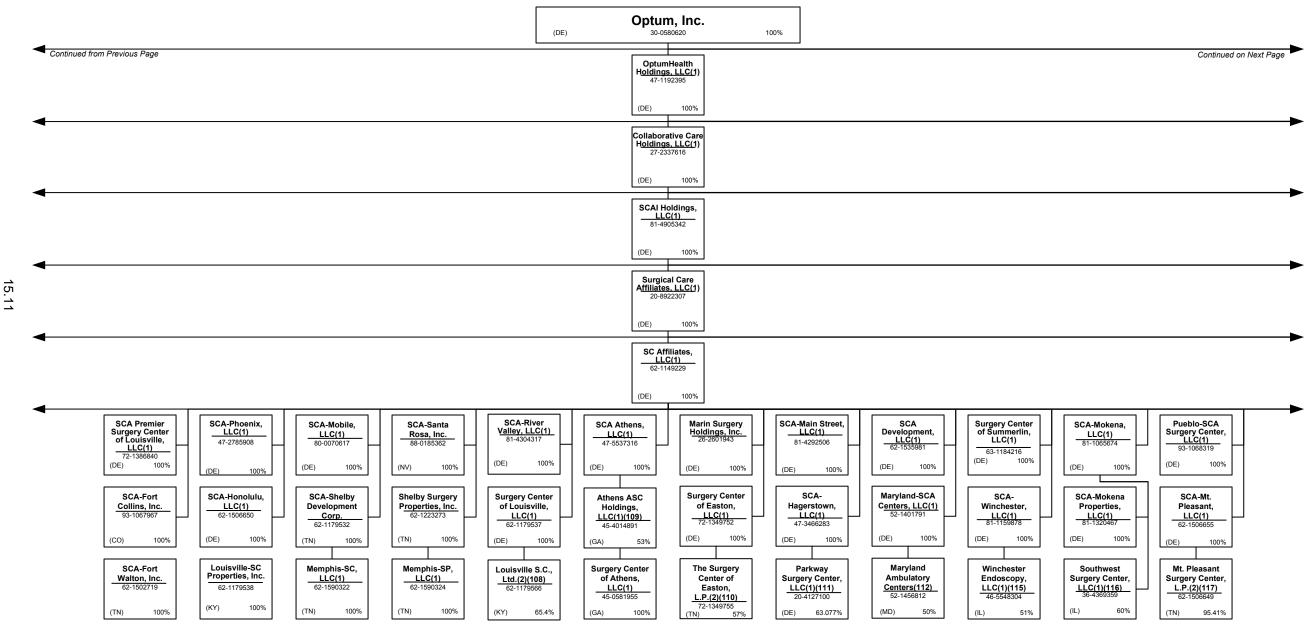


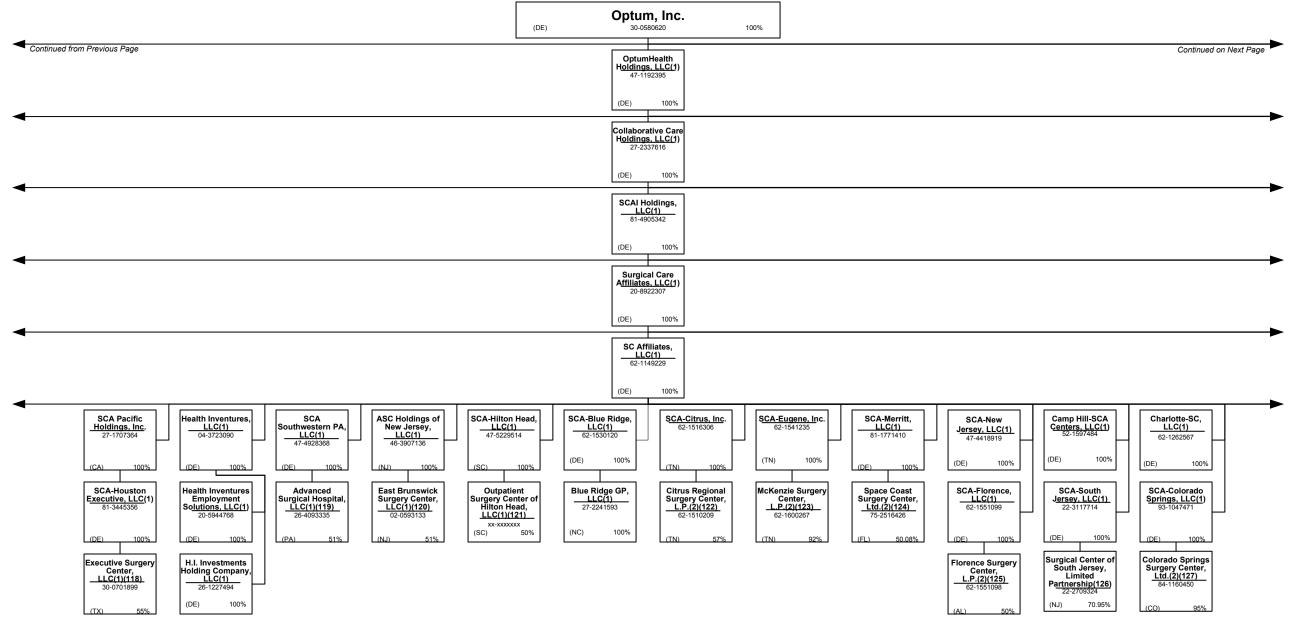


PART 1 - ORGANIZATIONAL CHART



15.10





Optum, Inc. (DE) 30-0580620 100% Continued from Previous Page Continued on Next Page OptumHealth Holdings, LLC(1) 47-1192395 (DE) 100% Collaborative Care H<u>oldings, LLC(1</u>) 27-2337616 (DE) 100% SCAI Holdings, LLC(1) 81-4905342 (DE) 100% Surgical Care Affiliates, LLC(1) 20-8922307 (DE) 100% SC Affiliates, <u>LLC(1)</u> 62-1149229 (DE) 100% Alaska Surgery <u>Center, Inc.</u> 92-0080881 Glenwood-SC, Inc. SCA-Newport SCA-Marina Del Gadsden Surgery Center, LLC(1) SCA-Gainesville, SCA-Chevy Chase, LLC(1) SCA-Winter Park, SCA-Gladiolus, SCA Surgery Center of Surgery Center of Maui, LLC(1) SCA-Dublin, Beach, LLC(1) Ray LLC(1) LLC(1) 62-1547690 LLC(1) 81-1956407 LLC(1) 81-1594261 lnc. 62-1525777 Cullman, LLC(1) 47-1760663 47-1751165 63-0833765 81-3301058 63-1231944 63-1286887 (FL) 100% (DE) 100% (CA) 100% (DE) 100% (DE) 100% (TN) 100% (DE) 100% (TN) 100% (AK) 100% 100% 100% 100% SCA-Central SCA-Rockville, DISC Surgery Diagnostic and Gadsden Surgery SCA-Northeast Metropolitan Winter Park, Gladiolus Surgery Dublin Surgery SCA-Frederick, SCA-Grove Place, Florida, LLC(1) Center, Ltd.(2)(132) Georgia Health, LLC(1)(133) Medical Partners LLC(1)(135) LLC(1) Center, L.L.C.(1)(136) Center, LLC(1)(137) LLC(1) enter at Newport Interventional LLC(1) LLC(1) Beach, LLC(1)(130) 47-1535510 47-1647512 Surgical Center, 81-2727879 81-2376695 xx-xxxxxxx LĽC(1)(131) 62-1488653 62-1589343 52-2303928 65-1025514 27-2103713 27-4245123 34-2064423 (FL) 100% (FL) 100% (CA) 51% (TN) 51% (MD) 59.346% (CA) 51% (TN) 51% 57.5% 100% 50% (DE) 100%

Gainesville

Surgery Center, <u>L.P.(2)(134)</u> 62-1600268

86%

(TN)

Thomas Johnson

Surgery Center, <u>LLC(1)(138)</u> 26-1479919

60%

(MD)

Grove Place

Surgery Center, L.L.C.(1)(149)

01-0619096

52.5794%

(FL)

SCHEDULE Y – INFORMATION CONCERNING ACTIVITIES OF INSURER MEMBERS OF A HOLDING COMPANY GROUP

PART 1 - ORGANIZATIONAL CHART

Childrens Surgery

Center,

LLC(1)(128) 26-2389638

(FL)

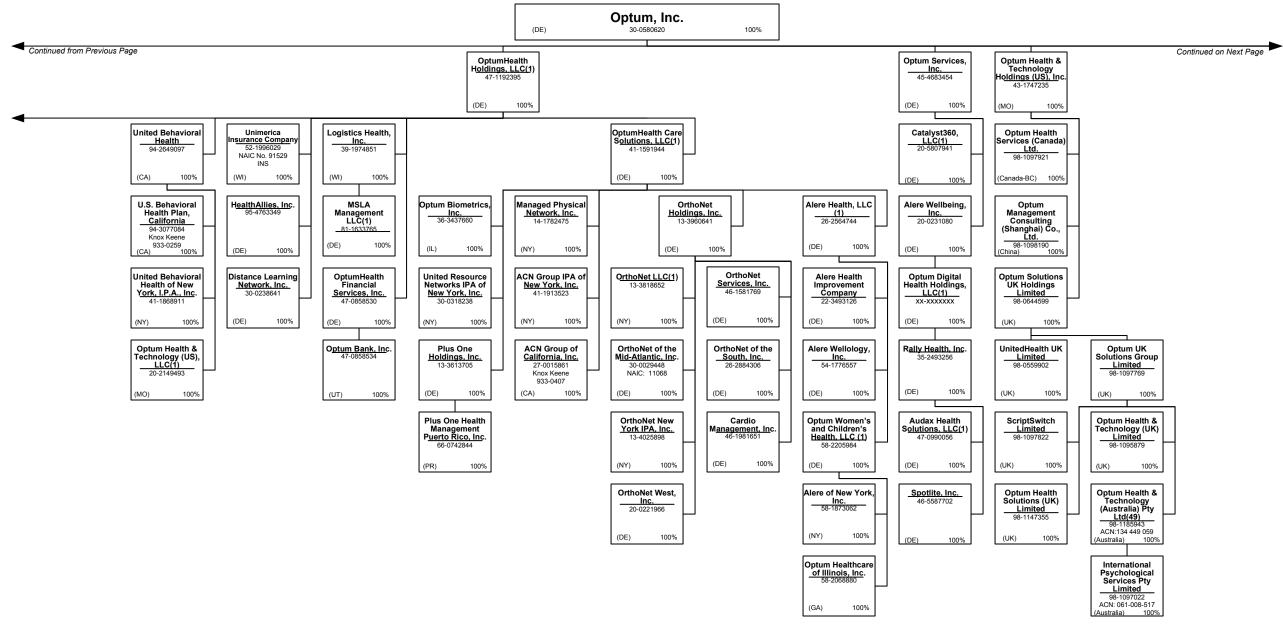
52.2024%

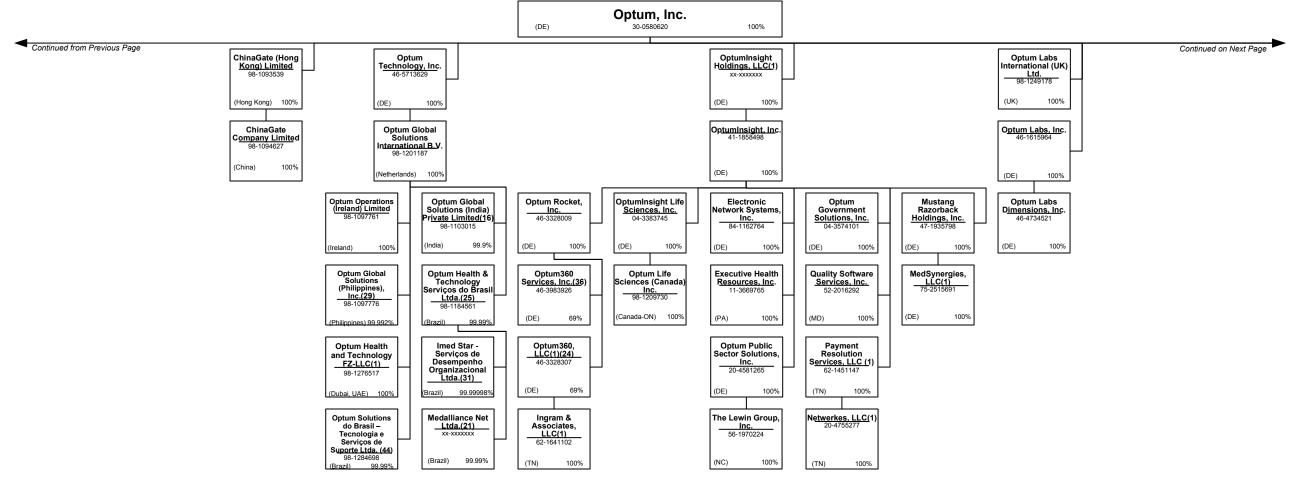
Surgery Center of Rockville,

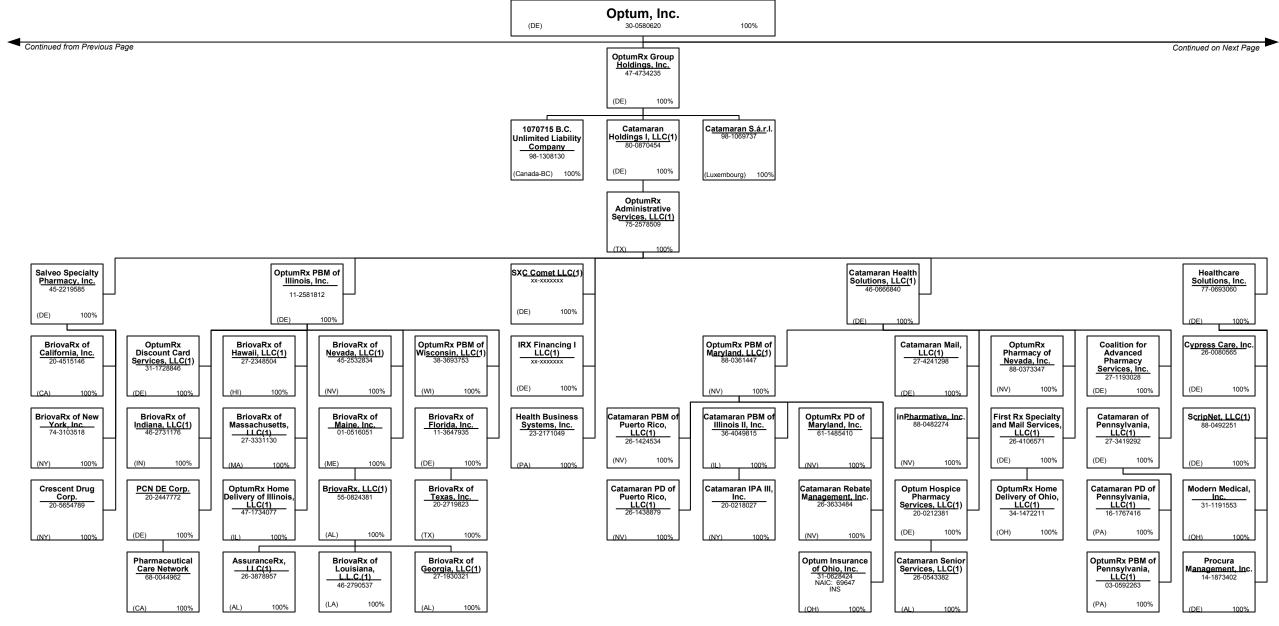
L.L.C.(1)(129) 11-3701564

59%

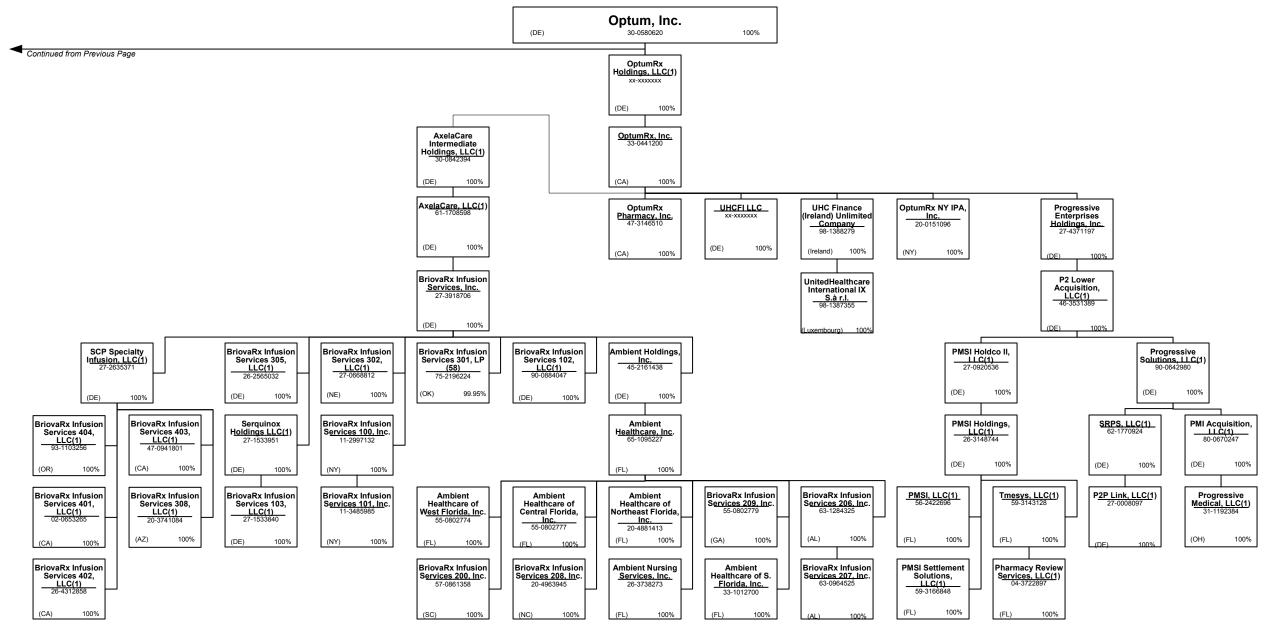
(MD)







PART 1 - ORGANIZATIONAL CHART



15.17

PART 1 - ORGANIZATIONAL CHART

<u>Notes</u>

All legal entities on the Organization Chart are Corporations unless otherwise indicated.

- (1) Entity is a Limited Liability Company
- (2) Entity is a Partnership
- (3) Entity is a Non-Profit Corporation
- (4) Control of the Foundation is based on sole membership, not the ownership of voting securities
- (5) COI Participações S.A. is 89.10289% owned by Esho Empresa de Serviços Hospitalares S.A. and 10.8971% owned by COIPAR Participações S.A.
- (6) Health Net Services is a company duly incorporated under the laws of Bermuda and holds a Bermuda insurer license.
- (7) UnitedHealthcare India Private Limited is 99.9935% owned by UnitedHealthcare International II B.V. and 0.0065% owned by UnitedHealth International, Inc.
- (8) General partnership interests are held by United HealthCare Services, Inc. (89.77%) and by UnitedHealthcare, Inc. (10.23%). United HealthCare Services, Inc. also holds 100% of the limited partnership interests. When combining general and limited partner interests, United HealthCare Services, Inc. owns 94.18% and UnitedHealthcare, Inc. owns 5.83%.
- (9) Newton Holdings, LLC, is 80.1% owned by Collaborative Care Holdings, LLC and the remaining 19.9% is owned by outside shareholders.
- (10) WellMed Medical Management, Inc. is 80% owned by Collaborative Care Holdings, LLC and 20% owned by WMG Healthcare Partners, L.P.
- (11) Seisa Serviços Integrados de Saúde Ltda is 99.99% owned by Amil Assistência Médica Internacional S.A. and 0.000007% owned by Cemed Care – Empresa de Atendimento Clinico Geral Ltda.
- (12) Optum Health & Technology (India) Private Limited is 99.996% owned by OptumHealth International B.V. and 0.004 % owned by United Behavioral Health.
- (13) INSPIRIS of Texas Physician Group is a Texas non-profit (taxable) whose sole member is Inspiris Services Company.
- (14) PrimeCare of Citrus Valley, Inc. is 80% owned by PrimeCare Medical Network, Inc. and 20% owned by Citrus Valley Medical Associates, Inc.
- (15) Optum Clinics Holdings, Inc. is 97.2% owned by Collaborative Care Holdings, LLC and 2.8% is owned by external shareholders.
- (16) Optum Global Solutions (India) Private Limited is 99.9% owned by Optum Global Solutions International B.V. and 0.1% owned by UnitedHealth International, Inc.
- (17) Amico Saúde Ltda. is 98.927933% owned by Amil Assistência Médica Internacional S.A. and 1.072067% owned by Cemed Care – Empresa de Atendimento Clinico Geral Ltda.
- (18) Esho Empresa de Serviços Hospitalares S.A. is 99.630% owned by Amil Assistência Médica Internacional S.A.and 0.370368% owned by Treasury Shares and .7409758% owned by external shareholders.
- (19) Etho Empresa de Technologia Hospitalar Ltda. 82.642% owned by Amil Assistência Médica Internacional S.A.and 17.358% owned by an external shareholder.
- (20) Orthology, Inc. is 80% owned by UnitedHealth Group Ventures, LLC and 20% owned by external shareholders.
- (21) Medalliance Net Ltda. is owned 99.999985% by Optum Health & Technology Serviços do Brasil Ltda. and 0.000015% by UHG Brasil Participações S.A.
 (22) Branch offices in Iraq and Uganda.
- (23) Cemed Care Empressa de Atendimento Clínico Geral Ltda. Is 99.9999995% owned by Amil Assistência Médica Internacional S.A. and 0.000005% owned by Amico Sáude Ltda.
- (24) Optum 360, LLC is 69% owned by Optum Rocket, Inc; the remaining 31% is owned by external holders.

- (25) Optum Health & Technology Serviços do Brasil Ltda. is 99.9964% owned by Optum Global Solutions International B.V. and .0036% owned by OptumInsight, Inc.
- (26) Bosque Medical Center Ltda. is 82.14% owned by Amil Assistência Médica Internacional S.A.and 17.85306% owned by Esho – Empresa de Servicos Hospitalares S.A.
- (27) H&W Indemnity (SPC), Ltd. is an exempted segregated portfolio company organized under the laws of the Cayman Islands and holds a Cayman insurance license.
- (28) Real Appeal, Inc. is majority-owned by UHG or one of its affiliates and the remaining 2% is owned by Real Appeal Management.
- (29) Optum Global Solutions (Philippines), Inc. is 99.992% owned by Optum Global Solutions International B.V., and the remaining 0.008% is held by the company's directors.
- (30) Amil Clinical Research Participações Ltda. is 99.95% owned by Esho Empresa de Serviços Hospitalares S.A. and 0.05% owned by Cemed Care – Empresa de Atendimento Clinico Geral Ltda.
- (31) Imed Star Serviços de Desempenho Organizacional Ltda. is 99.99998% owned by Optum Health & Technology Serviços do Brasil Ltda and 0.00002% owned by UHG Brasil Participações S.A.
- (32) Hospital de Clínicas de Jacarepaguá Ltda. is 99.999998% owned by Esho Empresa de Serviços Hospitalares S.A. and 0.000002% is owned by Cemed Care – Empresa de Atendimento Clínico Geral Ltda.
- (33) Hospital Alvorada Taguatinga Ltda.is 89.06% owned by Amil Assistência Médica Internacional S.A, 10.94% by Bosque Medical Center Ltda.
- (34) TBD
- (35) FrontierMEDEX Kenya Limited is 99.9% owned by Frontier MEDEX Limited and 0.1% owned by UnitedHealthcare International I B.V.
- (36) Optum360 Services, Inc. is 69% owned by Optum Rocket, Inc. and 31% owned by two external interest holders.
- (37) The limited partners of UnitedHealth Group International, L.P. include FMG Holdings, LLC (14.8145%), Hygeia Corporation (DE) (0.2012%) and UnitedHealth Group Incorporated (84.9843%). UnitedHealth Group International GP is the general partner of UnitedHealth Group International, L.P.
- (38) Polar II Fundo de Investimento em Participações is a Brazilian private equity investment fund incorporated in the form of a closed-end condominium.
- (39) UnitedHealthcare International III S.á r.l. is 69.995% owned by UnitedHealthcare Europe S.á r.l. and 30.005% owned by UnitedHealthcare International II S.á r.l.
- (40) Amil Assistência Médica Internacional S.A. is 90.23% owned by Polar II Fundo de Investimento em Participações and the remaining 9.77% is owned by the former controlling shareholders of Amil Assistência Médica Internacional S.A.
- (41) Lusíadas A.C.E. is 55% owned by Lusíadas, SGPS, S.A., 10% owned by Lusíadas – Parcerias Cascais, S.A., 20% owned by Lusiadas, S.A., 5% owned by Clínica Médico Cirúrgica de Santa Tecla, S.A. and 10% owned by CLISA – Clínica de Santo António, S.A.
- (42) Centro Médico PJ Ltda. is 99.999948% owned by Esho Empresa de Serviços Hospitalares S.A. and 0.0000052% is owned by Cemed Care – Empresa de Atendimento Clínico Geral Ltda.
- (43) Frontier Medex Tanzania Limited is 99% owned by Frontier MEDEX Limited. The remaining 1% is owned by a former officer of Frontier MEDEX Limited and is being transferred to UnitedHealthcare International I BV.
- (44) Optum Solutions do Brasil Tecnologia e Serviços de Suporte Ltda., is 99.999998% owned by Optum Global Solutions International B.V.and 0.00002% owned by OptumInsight, Inc.

- (45) Multiangio Ltda. is 68% owned by Esho Empresa de Serviços Hospitalares S.A. and the remaining 32% is owned by external shareholders.
- (46) Polo Holdco, LLC is 80.1% owned by Collaborative Care Holdings, LLC and the remaining 19.9% being owned by an outside third party.
- (47) Excellion Serviços Biomédicos Ltda is 99.999997% owned by Esho Empresa de Serviços Hospitalares S.A. and 0.000003% is owned by Cemed Care - Empresa de Atendimento Clínico Geral Ltda.
- (48) Hospital Samaritano de São Paulo Ltda. is 99.9999998% owned by Esho Empresa de Serviços Hospitalares S.A.and the remaining 0.0000002% is owned by Hospital Alvorada Taguatinga Ltda.
- (49) Branch office located in Hong Kong.
- (50) TBD (51) TBD
- (51) TBD(52) WESTMED Practice Partners LLC is 86.15% owned by Collaborative Care Holdings,
- LLC and 13.85% owned by external shareholders.
 (53) ProHEALTH Medical Management, LLC is 80% owned by Collaborative Care Holdings. LLC and 20% owned by an external shareholder.
- (54) ProHEALTH Fitness of Lake Success, LLC is 82.62% owned by ProHEALTH Medical Management, LLC and 17.38% by an external shareholder.
- (55) TBD
- (56) TBD
- (57) TBD
- (58) BriovaRx Infusion Services 301, LP is 99.95% owned by AxelaCare Holdings, Inc. with the remaining 0.05% interest as a limited partner being held by BriovaRx Infusion Services 305, LLC.
- (59) TBD
- (60) Hospitais Associados de Pernambuco Ltda. is 90% owned by Esho Empresa de Serviços Hospitalares S.A. and 10% is owned by an external shareholder.
- (61) Topimagem Diagnóstico por Imagem Ltda.is 89% owned by Esho Empresa de Serviços Hospitalares S.A., and the remaining 11% interest is owned by external shareholders.
- (62) Dilab Medicina Nuclear Ltda is 85% owned by Esho Empresa de Serviços Hospitalares S.A. and the remaining 15% is owned by external shareholders.
- (63) WellMed Networks DFW, Inc. is 50% owned by WellMed Networks, Inc. and 50% owned by USMD Inc. WellMed Medical Management, Inc. controls 100% of WellMed Networks - DFW.
- (64) Clinica Oftalmologica Danilo de Castro Sociedade Simples is 99.66% owned by Hospital Alvorada de Taguatinga Ltda. and the remaining 0.333333% is owned by Lotten-Eyes Oftalmologia Clinica e Cirurgica Ltda.
- (65) Lotten-Eyes Oftalmologia Clinica e Cirurgica Ltda. is 99.99% owned by Hospital Alvorada de Taguatinga Ltda.and the remaining 0.000012% is owned by Esho – Empresa de Serviços Hospitalares S.A.
- (66) CMO Centro Médico de Oftalmologia S/S Ltda. is 99% owned by Hospital Alvorada de Taguatinga Ltda. and the remaining 1% is owned by Lotten-Eyes Oftalmologia Clinica e Cirurgica Ltda.
- (67) TBD
- (68) Elual Participações S.A. is 60% owned by Amil Assistência Médica Internacional S.A. and 40% by Esho – Empresa de Serviços Hospitalares S.A.
- (69) Hospital Santa Helena S.A. is 65.21% owned by Elual Participações S.A. and 34.79% owned by Esho – Empresa de Serviços Hospitalares S.A.
- (70) Santa Helena Assistência Médica S.A. is 65.21% owned by Elual Participações S.A. and 34.79% owned by Amil Assistência Médica Internacional S.A

SCHEDULE Y – INFORMATION CONCERNING ACTIVITIES OF INSURER MEMBERS OF A HOLDING COMPANY GROUP PART 1 – ORGANIZATIONAL CHART

Notes

All legal entities on the Organization Chart are Corporations unless otherwise indicated.

- (71) N/A
- (72) Hospital Ana Costa S.A. is 57.41% owned by Plano de Saúde Ana Costa Ltda., 13.012% by Hospital Alvorada Taguatinga Ltda. and the remaining 29.576% is owned by external shareholders.
- (73) Pomerado Outpatient Surgical Center, Inc. holds a 50,75% general partnership interest and 6% limited partnership interest in Pomerado Outpatient Surgical Center. I P
- (74) Pasteur Plaza Surgery Center GP, Inc. holds a 51% general partnership interest and а
- 27.706% limited partnership interest in Pasteur Plaza Surgery Center, L.P.
- (75) Surgery Center Holding, LLC holds a 51% general partnership interest and a 23.94% limited partnership interest in B.R.A.S.S. Partnership in Commendam
- (76) The remaining 25% membership interest is owned by Trinity Health-New England, Inc
- (77) Connecticut Surgical Center, LLC holds a 51% general partnership interest and a 14% limited partnership interest in Connecticut Surgery Center, Limited Partnership,
- (78) SCA of Clarksville, Inc. holds a 51% general partnership interest and a 49% limited partnership interest in Surgery Center of Clarksville, L.P.
- (79) Surgery Center of Vero Beach, Inc. holds a 40% general partnership interest and a 59% limited partnership interest in Indian River Surgery Center, Ltd.
- 15.19
- (80) TBD (81) TBD
- (82) TBD
- (83) SCA Salt Lake Surgical Center, Inc. holds a 71.25% limited partnership interest and a 20% general partnership interest in Salt Lake Surgical Center, L.P.
- (84) Wauwatosa Outpatient Surgery Center, LLC holds a 51% limited partnership interest in Wauwatosa Surgery Center, Limited Partnership.
- (85) Surgery Centers-West Holdings, LLC holds a 71% limited partnership interest and a 1% general partnership interest in Golden Triangle Surgicenter, L.P.
- (86) TBD
- (87) TBD
- (88) Mississippi Surgery Holdings, LLC holds a 41% general partnership interest and a 59% limited partnership interest in Mississippi Surgical Center Limited Partnership.
- (89) TBD
- (90) TBD
- (91) TBD
- (92) TBD (93) TBD
- (94) TBD
- (95) Northern Rockies Surgicenter, Inc. holds a 51% general partnership interest and a 4.25% limited partnership interest in Northern Rockies Surgery Center, L.P.
- (96) NSC Lancaster, LLC holds a 81.24% limited partnership interest and a 1% general partnership interest in Antelope Valley Surgery Center, L.P.
- (97) NSC Sarasota, Inc. holds a 81.1% limited partnership interest and a 1.02% general partnership interest in Sarasota Endoscopy Center, L.P.
- (98) NSC Upland, LLC holds an 80% general partnership interest and a 12.81% limited partnership interest in Upland Outpatient Surgical Center, L.P.
- (99) TBD
- (100) Surgicare of Minneapolis, LLC holds a 50% general partnership interest and a 30.5% limited partnership interest in Surgicare of Minneapolis, Ltd., a MN Limited Partnership
- (101) TBD

- (102) Waco Outpatient Surgical Center, Inc. holds a 51% general partnership interest and a 48% limited partnership interest in Waco Surgical Center. Ltd.
- (103) Blackstone Valley Surgicare GP, LLC holds a 40% general partnership interest and a 59% limited partnership interest in Blackstone Valley Surgicare Acquisition, L.P.
- (104) Wayland Square Surgicare GP, Inc. holds a 40% general partnership interest and a 59% limited partnership interest in Wayland Square Surgicare Acquisition, L.P.
- (105) Northwest Surgicare, LLC holds a 51% general partnership interest and a 5% limited partnership interest in Northwest Surgicare, Ltd., an IL Limited Partnership
- (106) Surgery Center of Des Moines, LLC holds a 51% general partnership interest and a 14.85% limited partnership interest in Surgery Centers of Des Moines, Ltd., an IA Limited Partnership
- (107) TBD
- (108) Surgery Center of Louisville, LLC holds a 51% general partnership interest and a 14.4% limited partnership interest in Louisville S.C., Ltd.
- (109) TBD
- (110) Surgery Center of Easton, LLC holds a 57% general partnership interest in The Surgery Center of Easton, L.P.
- (111) TBD
- (112) TBD
- (113) The remaining 1% membership interest is owned by SCA Affiliates, LLC
- (114) TBD
- (115) TBD
- (116) TBD
- (117) SCA-Mt. Pleasant, LLC holds a 51% general partnership interest and a 44.41% limited partnership interest in Mt. Pleasant Surgery Center, L.P.
- (118) TBD
- (119) TBD
- (120) TBD
- (121) TBD
- (122) SCA-Citrus, Inc. holds a 52% general partnership interest and a 5% limited partnership interest in Citrus Regional Surgery Center, L.P.
- (123) SCA-Eugene, Inc. holds a 51% general partnership interest and a 41% limited partnership interest in McKenzie Surgery Center, L.P.
- (124) SCA-Merritt, LLC holds a 50.08% general partnership interest in Space Coast Surgery Center, Ltd.
- (125) SCA-Florence, LLC holds a 50% general partnership interest in Florence Surgery Center, L.P.
- (126) SCA-South Jersey, LLC holds a 51% general partnership interest and a 19.95% limited partnership interest in Surgical Center of South Jersey, Limited Partnership. SC Affiliates, LLC also holds a 0.73% limited partnership interest in Surgical Center of South Jersev, Limited Partnership,
- (127) SCA-Colorado Springs, LLC holds a 51% general partnership interest and a 44% limited partnership interest in Colorado Springs Surgery Center, Ltd.
- (128) TBD
- (129) TBD
- (130) TBD
- (131) TBD
- (132) TBD
- (133) Gadsden Surgery Center, LLC holds a 51% general partnership interest and a 6.5% limited partnership interest in Gadsden Surgery Center, Ltd.
- (134) TBD
- (135) SCA-Northeast Georgia Health, LLC holds a 51% general partnership interest and a 35% limited partnership interest in Gainesville Surgery Center, L.P.

- (136) TBD
- (137) TBD (138) TBD
- (139) TBD (140) TBD

(141) SCA Stonegate Holdings, LLC holds a 52% general partnership interest in Stonegate Surgery Center, L.P.

(142) TBD

- (143) TBD
- (144) Redlands Ambulatory Surgery Center holds a 51% general partnership interest and a 7.22% limited partnership interest in Inland Surgery Center, L.P. SC Affiliates also holds a 13.03% limited partnership interest in Inland Surgery Center, L.P.
- (145) Bakersfield-SC, LLC holds a 25% general partnership interest and a 71% limited partnership interest in Bakersfield Physicians Plaza Surgical Center, L.P.
- (146) Bakersfield Physicians Plaza Surgical Center, L.P. holds a 99% general partnership interest and Physicians Plaza Holdings, LLC holds a 1% limited partnership interest in Southwest Surgical Center of Bakersfield, L.P.
- (147) TBD
- (148) TBD
- (149) Muskogee Surgical Investors, LLC holds a 51% general partnership interest and a 17.5% limited partnership interest in Three Rivers Surgical Care, L.P.

1	2	3	4	5	6	7	8	9	10	11	12	13	14	15	16
											Туре	lf			
											of Control	Control			
											(Ownership,	is		ls an	
						Name of Securities			Relation-		Board.	Owner-		SCA	
								D							
						Exchange		Domi-	ship		Management,	ship		Filing	
		NAIC				if Publicly Traded	Names of	ciliary	to		Attorney-in-Fact,	Provide		Re-	
Group		Company	ID	Federal		(U.S. or	Parent, Subsidiaries	Loca-	Reporting	Directly Controlled by	Influence,	Percen-	Ultimate Controlling	quired?	
Code	Group Name	Code	Number	RSSD	CIK	International)	Or Affiliates	tion	Entity	(Name of Entity/Person)	Other)	tage	Entity(ies)/Person(s)	(Y/N)	*
		00000	98-1308130		0001363851		1070715 B.C. Unlimited Liability Company	CAN	NIA	OptumRx Group Holdings, Inc.	Ownership		UnitedHealth Group Incorporated		+
			27-2624551				310 Canyon Medical, LLC	CA	NIA	Monarch Management Services, Inc.	Ownership		UnitedHealth Group Incorporated		
			41-1913523				ACN Group IPA of New York, Inc.	NY	NIA	OptumHealth Care Solutions, LLC	Ownership		UnitedHealth Group Incorporated		
			27-0015861				ACN Group of California. Inc.	CA	IA	OptumHealth Care Solutions, LLC	Ownership		UnitedHealth Group Incorporated		
		00000	26-4093335				Advanced Surgical Hospital, LLC	Un	NIA	SCA Southwestern PA. LLC	Ownership		UnitedHealth Group Incorporated		4
			20-4090000						NIA	SCA SOUTIWESTEIN FA, LLC	ownersnip		on teunearth droup moorporateu		
		00000	47-5337115				Advocate Condell Ambulatory Surgery Center, LLC		NIA	Adverte 004 Destroyed 110	Ownership	01.045	In the disc lab. On some land some and		
		00000	4/-533/115					IL	NIA	Advocate-SCA Partners, LLC	Uwnership		UnitedHealth Group Incorporated		1
							Advocate Sherman Ambulatory Surgery Center,								
		00000					LLC	IL	NIA	Advocate-SCA Partners, LLC	Ownership		UnitedHealth Group Incorporated		
		00000					Advocate-SCA Holdings, LLC	DE	NI A	Surgical Care Affiliates, LLC	Ownership		UnitedHealth Group Incorporated		
			47-4012497				Advocate-SCA Partners, LLC	DE	NI A	SCA-III inois, LLC	Ownership		UnitedHealth Group Incorporated		1
			35-2109566				AHN Central Services, LLC	IN	NI A	AHN Target Holdings, LLC	Ownership		UnitedHealth Group Incorporated		
			35-2582899				AHN Target Holdings, LLC		NI A	Collaborative Care Holdings, LLC	Ownership		UnitedHealth Group Incorporated		1
			92-0080881				Alaska Surgery Center, Inc.	AK	NIA	SC Affiliates, LLC	Ownership		UnitedHealth Group Incorporated		
			22-3493126		0001461390		Alere Health Improvement Company	DE	NIA	Alere Health. LLC	Ownership		UnitedHealth Group Incorporated		
			26-2564744		0001460933		Alere Health, LLC	DE	NIA	OptumHealth Care Solutions, LLC	Ownership		UnitedHealth Group Incorporated		
			58-1873062		0001156286		Alere of New York, Inc.	NY	NIA	Optum Women's and Children's Health, LLC	Ownership		UnitedHealth Group Incorporated		
			20-0231080		0001355945		Alere Wellbeing, Inc.	DE	NIA	Optum Services, Inc.	Ownership				
													UnitedHealth Group Incorporated		
			54-1776557		0001460931		Alere Wellology, Inc.	DE	NIA	Alere Health, LLC	Ownership		UnitedHealth Group Incorporated		
0707 Unite	edHealth Group Incorporated	82406	35-1665915				All Savers Insurance Company	IN	IA	Golden Rule Financial Corporation	Ownership		UnitedHealth Group Incorporated		
							All Savers Life Insurance Company of								
0707 Unite	edHealth Group Incorporated		35-1744596				California	CA	IA	Golden Rule Financial Corporation	Ownership		UnitedHealth Group Incorporated		
			27-1367127				Alliance Surgical Center, LLC	FL	NI A	SCA-Alliance, LLC	Ownership		UnitedHealth Group Incorporated		1
			55-0802777				Ambient Healthcare of Central Florida, Inc.	FL	NIA	Ambient Healthcare, Inc.	Ownership		UnitedHealth Group Incorporated		
							Ambient Healthcare of Northeast Florida. Inc								
		00000	20-4881413					FL	NIA	Ambient Healthcare, Inc.	Ownership	100.000	UnitedHealth Group Incorporated		
			33-1012700				Ambient Healthcare of S. Florida, Inc		NIA	Ambient Healthcare, Inc.	Ownership		UnitedHealth Group Incorporated		
		00000	55-0802774				Ambient Healthcare of West Florida, Inc.		NIA	Ambient Healthcare, Inc.	Ownership		UnitedHealth Group Incorporated		
			65-1095227				Ambient Healthcare, Inc.		NIA	Ambient Holdings, Inc.	Ownership		UnitedHealth Group Incorporated		
		00000	45-2161438				Ambient Holdings, Inc.	DE	NIA	BriovaRx Infusion Services, Inc.	Ownership		UnitedHealth Group Incorporated		
			26-3738273						NIA.	Ambient Healthcare, Inc.	Ownership		UnitedHealth Group Incorporated		
			20-3/302/3				Ambient Nursing Services, Inc.		NIA	Ambrent Hearthcare, Inc.	ownership		Unitedmeanth Group Incorporated		
							American Health Network of Indiana Care								
		00000	45-4770582				Organization, LLC	IN	NI A	AHN Target Holdings, LLC	Ownership		UnitedHealth Group Incorporated		
		00000	35-1930805				American Health Network of Indiana II, LLC	IN	NI A	AHN Target Holdings, LLC	Ownership		UnitedHealth Group Incorporated		
0707 Unite	edHealth Group Incorporated		35-2108729				American Health Network of Indiana, LLC	IN	IA	AHN Target Holdings, LLC	Ownership		UnitedHealth Group Incorporated		
		1		1	1		American Health Network of Ohio Care								
		00000	45-4132160				Organization, LLC	0H	NI A	AHN Target Holdings, LLC	Ownership		UnitedHealth Group Incorporated		
			31-1424956				American Health Network of Ohio II, LLC	0H	NI A	AHN Target Holdings, LLC	Ownership		UnitedHealth Group Incorporated		
			31-1424957				American Health Network of Ohio, LLC	0H	NIA	AHN Target Holdings, LLC	Ownership		UnitedHealth Group Incorporated		
			54-1743136		0001122263		AmeriChoice Corporation	DE	NI A	UnitedHealth Group Incorporated	Ownership		UnitedHealth Group Incorporated		
		00000	54-1743141				AmeriChoice Health Services, Inc.	DE	NIA	AmeriChoice Corporation	Ownership		UnitedHealth Group Incorporated		
0707 Unite	edHealth Group Incorporated		22-3368602				AmeriChoice of New Jersey, Inc.	NJ	IA	AmeriChoice Corporation	Ownership		UnitedHealth Group Incorporated		
	eulearth oroup meorporated		22-000002				Americanore of New Jersey, Inc.			Amil Assistência Médica Internacional S.A.	owner sin p		on teulearth droup meorporated		
			98-1108620				Amico Saúde Ltda	BRA	NIA	Amiti Assistencia medica internacional S.A.	Ownership	00.000	United last the Cross- Incomparated		
			90-1100020				Amico Saude Lida.	DHA	NIA	Orned Orne - En and de Attendiorete Olícies	Ownership		UnitedHealth Group Incorporated		
										Cemed Care - Empresa de Atendimento Clínico					
		00000	98-1108620				Amico Saúde Ltda	BRA	NI A	Geral Ltda.	Ownership	1.0/2	UnitedHealth Group Incorporated		
										Polar II Fundo de Investimento em					
		00000			0001447698		Amil Assistência Médica Internacional S.A	BRA	NI A	Participações Multiestrategia	Ownership		UnitedHealth Group Incorporated		2
		1		1	1					Esho — Empresa de Serviços Hospitalares					
		00000	98-1109085				Amil Clinical Research Participações Ltda	BRA	NI A	S.A	Ownership		UnitedHealth Group Incorporated		
		1		1	1		. ,			Cemed Care - Empresa de Atendimento Clínico					
			98-1109085				Amil Clinical Research Participações Ltda.	BRA	NIA	Geral Ltda.	Ownership	0.050	UnitedHealth Group Incorporated		I I
										Amil Assistência Médica Internacional S.A.					
		00000	98-1138212				AMIL International	LUX	NIA		Ownership	100 000	UnitedHealth Group Incorporated	1	1
			100 1100212						+ INI //		onnot antip		on coulour in or oup mouphiatou		

1	2	3	4	5	6	7	8	9	10	11	12	13	14	15	16
	-	U U		°,	Ŭ		C C	Ũ			Type	lf			
											of Control	Control			
											(Ownership,	is		ls an	
						Name of Securities			Relation-		Board.	Owner-		SCA	
						Exchange		Domi-	ship		Management,	ship		Filing	
		NAIC				if Publicly Traded	Names of	ciliary	to		Attorney-in-Fact,	Provide		Re-	
Group		Company	ID	Federal		(U.S. or	Parent, Subsidiaries	Loca-	Reporting	Directly Controlled by	Influence.	Percen-	Ultimate Controlling	quired?	.
Code	Group Name	Company	Number	RSSD	CIK	International)	Or Affiliates	tion	Entity	(Name of Entity/Person)	Other)	tage	Entity(ies)/Person(s)	(Y/N)	*
Code	Group Name			ROOD	CIK	memational)	Antelope Valley Surgery Center, L.P.			NSC Lancaster. LLC	Ounership	81.240	UnitedHealth Group Incorporated	(1/N)	
			27-2068687				AppleCare Medical Management, LLC	CA DE	NIA	Collaborative Care Holdings, LLC	Ownership	01.240	UnitedHealth Group Incorporated		ه
			46-2728964				Arise Healthcare System, LLC	DE	NIA	SCA Austin Medical Center Holdings, LLC	Ownership	52.800	UnitedHealth Group Incorporated		1
			86-0813232				Arizona Physicians IPA, Inc.	AZ	IA	UnitedHealthcare. Inc.	Ownership	100.000	UnitedHealth Group Incorporated		· · · · · · · · · · · · · · · · · · ·
							ASC Connecticut Holdings, LLC	DE	NIA	Surgical Care Affiliates, LLC	Ownership	100.000	UnitedHealth Group Incorporated		1
			46-3907136				ASC Holdings of New Jersey, LLC	NJ	NIA	SC Affiliates, LLC	Ownership	100.000	UnitedHealth Group Incorporated		
			95-4348431				ASC Network, LLC	DE	NI A	Surgical Care Affiliates, LLC	Ownership	100.000	UnitedHealth Group Incorporated		
							ASI Global, LLC	TX	NI A	FrontierMEDEX, Inc.	Ownership	100.000	UnitedHealth Group Incorporated		
		00000	. 26-3878957				AssuranceRx, LLC	AL	NI A	BriovaRx, LLC	Ownership	100.000	UnitedHealth Group Incorporated		
		00000	45-4014891				Athens ASC Holdings, LLC	GA	NI A	SCA Athens, LLC	Ownership		UnitedHealth Group Incorporated		1!
					0001529111		Audax Health Solutions, LLC	DE	NIA	Rally Health, Inc	Ownership	100.000	UnitedHealth Group Incorporated		l
		00000					Aveta Arizona, Inc.	AZ	NI A	NAMM Holdings, Inc.	Ownership	100.000	UnitedHealth Group Incorporated		
		00000					Aveta Health Solutions Inc	DE	NI A	NAMM Holdings, Inc.	Ownership	100.000	UnitedHealth Group Incorporated		
			20-4057813		0001355487		Aveta Inc.	DE	NIA	Collaborative Care Holdings, LLC	Ownership		UnitedHealth Group Incorporated		
		00000 	27-2823524				Aveta Kansas City, Inc Aveta Tennessee, Inc.	KS DE	NIA NIA	NAMM Holdings, Inc.	Ownership Ownership	100.000	UnitedHealth Group Incorporated UnitedHealth Group Incorporated		·+
							AxelaCare Intermediate Holdings. LLC	DE	NIA	NAMM Holdings, Inc OptumBx. Inc.	Ownership	100.000	UnitedHealth Group Incorporated		······
			. 61-1708598				AxelaCare, LLC	DE	NIA	AxelaCare Intermediate Holdings, LLC	Ownership	100.000	UnitedHealth Group Incorporated		· · · · · · · · · · · · · · · · · · ·
							B.R.A.S.S. Partnership in Commendam	ULA	NIA	Surgery Center Holding, LLC	Ownership	74.940	UnitedHealth Group Incorporated		4
							Bakersfield Physicians Plaza Surgical Center,	En		ourgery center norunig, LLC	owner simp		on tealearth droup meerporated		11
							I P	TN	NIA	Bakersfield-SC, LLC	Ownership	.96.000	UnitedHealth Group Incorporated		5
			62-1601445				Bakersfield-SC, LLC	DE	NIA	SC Affiliates, LLC	Ownership	100.000	UnitedHealth Group Incorporated		
			47-4504390				Beach Surgical Holdings III, LLC	CA	NIA	Surgicare of La Veta, Inc.	Ownership	68.860	UnitedHealth Group Incorporated		1
			88-0267857				Behavioral Healthcare Options, Inc.	NV	NI A	Sierra Health Services, Inc.	Ownership	100.000	UnitedHealth Group Incorporated		
			. 63-0847380				Birmingham Outpatient Surgical Center, LLC	DE	NI A	Surgery Center Holding, LLC	Ownership	100.000	UnitedHealth Group Incorporated		
							Blackstone Valley Surgicare Acquisition, L.P.								
		00000	20-5337793					RI	NI A	Blackstone Valley Surgicare GP, LLC	Ownership		UnitedHealth Group Incorporated		6
		00000	05-0359457				Blackstone Valley Surgicare GP, LLC	RI	NIA	Surgery Center Holding, LLC	Ownership	100.000	UnitedHealth Group Incorporated		- l
		00000	27–2241593				Blue Ridge GP, LLC	NC	NI A	SCA-Blue Ridge, LLC	Ownership	100.000	UnitedHealth Group Incorporated		
										Amil Assistência Médica Internacional S.A.					
		00000	98-1112673				Bosque Medical Center Ltda.	BRA	NI A	False Francisco de Oconsiste Una idademento	Ownership		UnitedHealth Group Incorporated		
		00000	98-1112673				Bosque Medical Center Ltda.	BRA	NIA	Esho — Empresa de Serviços Hospitalares S A	Ownership	17.853	UnitedHealth Group Incorporated		
		00000					Brevard Specialty Surgery Center, LLC	DRA FL	NIA	Melbourne Surgery Center, LLC	Ownership	100.000	UnitedHealth Group Incorporated		······
			11-2997132				BriovaRx Infusion Services 100. Inc.	NY	NIA	BriovaRx Infusion Services. Inc.	Ownership	100.000	UnitedHealth Group Incorporated		++
			11-3485985				BriovaRx Infusion Services 100, Inc.	NY		Briovally Infusion Services, Inc.	Ownership	100.000	UnitedHealth Group Incorporated		
			90-0884047				BriovaRx Infusion Services 102, LLC	DE	NIA	BriovaRx Infusion Services, Inc.	Ownership	100.000	UnitedHealth Group Incorporated		
			27-1533840				BriovaRx Infusion Services 103, LLC	DE	NIA	Serguinox Holdings LLC	Ownership	100.000	UnitedHealth Group Incorporated		
							BriovaRx Infusion Services 200, Inc.	SC	NIA	Ambient Healthcare, Inc.	Ownership	100.000	UnitedHealth Group Incorporated		
		00000	63-1284325				BriovaRx Infusion Services 206, Inc.	AL	NI A	Ambient Healthcare, Inc.	Ownership	100.000	UnitedHealth Group Incorporated		
		00000	63-0964525				BriovaRx Infusion Services 207, Inc.	AL	NIA	BriovaRx Infusion Services 206, Inc	Ownership	100.000	UnitedHealth Group Incorporated		
		00000	20-4963945				BriovaRx Infusion Services 208, Inc	NC	NI A	Ambient Healthcare, Inc	Ownership	100.000	UnitedHealth Group Incorporated		
		00000	55-0802779				BriovaRx Infusion Services 209, Inc	GA	NI A	Ambient Healthcare, Inc	Ownership		UnitedHealth Group Incorporated		
		00000					BriovaRx Infusion Services 301, LP	OK	NI A	BriovaRx Infusion Services, Inc.	Ownership		UnitedHealth Group Incorporated		-
							BriovaRx Infusion Services 301, LP	OK	NIA	BriovaRx Infusion Services 305, LLC	Ownership	0.050	UnitedHealth Group Incorporated		
			27-0668812 26-2565032				BriovaRx Infusion Services 302, LLC BriovaRx Infusion Services 305, LLC	NE DE	NIA NIA	BriovaRx Infusion Services, Inc BriovaRx Infusion Services, Inc.	Ownership		UnitedHealth Group Incorporated UnitedHealth Group Incorporated		·
								DE		SCP Specialty Infusion, LLC	Ownership	100.000	UnitedHealth Group Incorporated UnitedHealth Group Incorporated		·
		00000 00000					BriovaRx Infusion Services 308, LLC BriovaRx Infusion Services 401, LLC	AZ CA	NIA NIA	SCP Specialty Infusion, LLC	Ownership Ownership	100.000	UnitedHealth Group Incorporated UnitedHealth Group Incorporated		
			26-4312858				BriovaRx Infusion Services 401, LLC	CA		SCP Specialty Infusion, LLC	Ownership	100.000	UnitedHealth Group Incorporated		
		00000	47-0941801				BriovaRx Infusion Services 402, LLC	CA	NIA	SCP Specialty Infusion, LLC	Ownership	100.000	UnitedHealth Group Incorporated		
			93-1103256				BriovaRx Infusion Services 400, LLC	0R	NIA	SCP Specialty Infusion, LLC	Ownership	100.000	UnitedHealth Group Incorporated		
			27-3918706		0001507772		BriovaRx Infusion Services, Inc.	DE	NIA	AxelaCare, LLC	Ownership	100.000	UnitedHealth Group Incorporated		
			20-4515146				BriovaRx of California, Inc.	CA	NI A	Salveo Specialty Pharmacy, Inc.	Ownership		UnitedHealth Group Incorporated		
			-1							······, ······, ······, ······,					

1	2	3	4	5	6	7	8	9	10	11	12	13	14	15	16
	2	5	-	5	0	,	0	3	10	11	Type	If	14	15	10
											of Control	Control			
											(Ownership,	is		ls an	
						Name of Securities			Relation-		Board,	Owner-		SCA	
						Exchange		Domi-	ship		Management,	ship		Filing	
		NAIC				if Publicly Traded	Names of	ciliary	to		Attorney-in-Fact,	Provide		Re-	
Group		Company	ID	Federal		(U.S. or	Parent, Subsidiaries	Loca-	Reporting	Directly Controlled by	Influence,	Percen-	Ultimate Controlling	quired?	>
Code	Group Name	Code	Number	RSSD	CIK	International)	Or Affiliates	tion	Entity	(Name of Entity/Person)	Other)	tage	Entity(ies)/Person(s)	(Y/N)	
Coue	Gloup Name			ROOD	UIN	International)					,			(1/1)	
		00000	11-3647935				BriovaRx of Florida, Inc.	DE	NIA	OptumRx PBM of Illinois, Inc.	Ownership		UnitedHealth Group Incorporated		
		00000	27-1930321				BriovaRx of Georgia, LLC	GA		BriovaRx, LLC	Ownership		UnitedHealth Group Incorporated		
			27-2348504				BriovaRx of Hawaii, LLC	HI	NI A	OptumRx PBM of Illinois, Inc.	Ownership	100.000	UnitedHealth Group Incorporated		
			46-2731176				BriovaRx of Indiana, LLC	IN	NI A	OptumRx PBM of Illinois, Inc	Ownership		UnitedHealth Group Incorporated		
			46-2790537				BriovaRx of Louisiana, L.L.C.	LA		BriovaRx, LLC	Ownership	100.000	UnitedHealth Group Incorporated		
			01-0516051		0001601630		BriovaRx of Maine, Inc	ME	NI A	OptumRx PBM of Illinois, Inc	Ownership		UnitedHealth Group Incorporated		
			27-3331130				BriovaRx of Massachusetts, LLC	MA	NI A	OptumRx PBM of Illinois, Inc.	Ownership	100.000	UnitedHealth Group Incorporated		
			45-2532834				BriovaRx of Nevada, LLC	NV	NI A	OptumRx PBM of Illinois, Inc	Ownership		UnitedHealth Group Incorporated		
			74-3103518				BriovaRx of New York, Inc.	NY		Salveo Specialty Pharmacy, Inc.	Ownership	100.000	UnitedHealth Group Incorporated		
			20-2719823				BriovaRx of Texas, Inc.	TX		BriovaRx of Florida, Inc.	Ownership		UnitedHealth Group Incorporated		
			55-0824381		0001601629		BriovaRx, LLC	AL	NIA	BriovaRx of Maine, Inc.	Ownership	100.000	UnitedHealth Group Incorporated		
			61-1732160				California MedTrans Network IPA LLC	CA	NI A	California MedTrans Network MSO LLC	Ownership	100.000	UnitedHealth Group Incorporated		
			36-4780748				California MedTrans Network MSO LLC	CA		National MedTrans. LLC	Ownership	100.000	UnitedHealth Group Incorporated		
			52-1597484				Camp Hill-SCA Centers, LLC	DE		SC Affiliates, LLC	Ownership	100.000	UnitedHealth Group Incorporated		1
			46-1981651				Cardio Management, Inc.		NIA	OrthoNet Holdings, Inc.	Ownership	100.000	UnitedHealth Group Incorporated		
			20-8375685				Care Improvement Plus Group Management, LLC	MD	NIA	XLHealth Corporation	Ownership.	100.000	UnitedHealth Group Incorporated		
			20-03/3003				Care Improvement Plus of Texas Insurance	mD			ownership		on tealearth or oup meet porated		
0707	UnitedHealth Group Incorporated	12558	45-4976934				Company	TX	IA	XLHealth Corporation	Ownership.	100.000	UnitedHealth Group Incorporated		
	Unitedmeanth Group Incorporated		40-49/0904						IA	ALREATIN CORPORATION	ownersnip		onitedmeatth Group Incorporated		
0707		40507	00.0000110				Care Improvement Plus South Central Insurance				a	100.000			
	UnitedHealth Group Incorporated	12567	20-3888112				Company	AR	IA	XLHealth Corporation	Ownership		UnitedHealth Group Incorporated		
							Care Improvement Plus Wisconsin Insurance								
0707	UnitedHealth Group Incorporated	14041	27-5038136				Company	WI	IA	XLHealth Corporation	Ownership		UnitedHealth Group Incorporated		
			98-1328471				Casa de Saúde Santa Therezinha S.A	BRA	NI A	Hospital Alvorada de Taguatinga Ltda	Ownership		UnitedHealth Group Incorporated		
			20-5807941				Catalyst360, LLC	DE		Optum Services, Inc	Ownership		UnitedHealth Group Incorporated		
			46-0666840		0001600768		Catamaran Health Solutions, LLC	DE	NI A	OptumRx Administrative Services, LLC	Ownership		UnitedHealth Group Incorporated		
			80-0870454		0001600637		Catamaran Holdings I, LLC	DE	NIA	OptumRx Group Holdings, Inc.	Ownership	100.000	UnitedHealth Group Incorporated		
			20-0218027				Catamaran IPA III, Inc.	NY	NI A	Catamaran PBM of Illinois II, Inc.	Ownership		UnitedHealth Group Incorporated		
		00000	27-4241298				Catamaran Mail. LLC	DE	NIA	Catamaran Health Solutions, LLC	Ownership	100,000	UnitedHealth Group Incorporated		
			27-3419292				Catamaran of Pennsylvania, LLC	DE	NIA	Catamaran Health Solutions. LLC	Ownership	100.000	UnitedHealth Group Incorporated		
			36-4049815		0001600742		Catamaran PBM of Illinois II. Inc.	IL		OptumRx PBM of Maryland, LLC	Ownership	100.000	UnitedHealth Group Incorporated	-	
			26-1424534				Catamaran PBM of Puerto Rico, LLC	NV		OptumRx PBM of Maryland, LLC	Ownership	100.000	UnitedHealth Group Incorporated		
			16-1767416				Catamaran PD of Pennsylvania, LLC	PA	NIA	Catamaran of Pennsylvania, LLC	Ownership	100.000	UnitedHealth Group Incorporated		
			26-1438879				Catamaran PD of Puerto Rico. LLC	NV	NIA	OptumRx PBM of Marvland, LLC	Ownership	100.000	UnitedHealth Group Incorporated	-	
			26-3633484		0001601643		Catamaran Rebate Management, Inc.	NV.	NIA	OptumRx PBM of Maryland, LLC	Ownership	100.000	UnitedHealth Group Incorporated		
			98-1069737		0001600973		Catamaran S.á.r.I.	LUX		OptumRx Group Holdings, Inc.	Ownership	100.000	UnitedHealth Group Incorporated		
			26-0543382		00010009/3		Catamaran S.a.r.I. Catamaran Senior Services, LLC	AL	NIA NIA	Optum Hospice Pharmacy Services, LLC	Ownership	100.000	UnitedHealth Group Incorporated		
			26-0543382								Ownership				
		00000	21-2033491				Cedar Park Surgery Center, LLC	TX	NIA	SCA Cedar Park Holdings, LLC	ownersnip		UnitedHealth Group Incorporated		
		00000	00 1111101				Cemed Care - Empresa de Atendimento Clínico	DD 4	AU A	Amil Assistência Médica Internacional S.A.	0	100,000		1	
		00000	98-1111491				Geral Ltda.	BRA	NI A		Ownership		UnitedHealth Group Incorporated		
							Cemed Care - Empresa de Atendimento Clínico							1	
		00000	98-1111491				Geral Ltda.	BRA	NI A	Amico Saúde Ltda.	Ownership		UnitedHealth Group Incorporated		
		00000	45-4131797				Central Indiana Care Organization, LLC	IN	NI A	AHN Target Holdings, LLC	Ownership		UnitedHealth Group Incorporated		
		00000	45-5600514				Central Ohio Care Organization, LLC	0H		AHN Target Holdings, LLC	Ownership		UnitedHealth Group Incorporated		
		00000					CentrifyHealth, LLC	DE		UnitedHealth Group Incorporated	Ownership		UnitedHealth Group Incorporated		
		00000					CentriHealth Corporation	CAN	NI A	CentrifyHealth, LLC	Ownership		UnitedHealth Group Incorporated		
		00000					CentriHealth UK, Limited	GBR	NI A	CentrifyHealth, LLC	Ownership		UnitedHealth Group Incorporated		
										Esho — Empresa de Serviços Hospitalares		1			
		00000	98-1310461				Centro Médico PJ Ltda.	BRA	NIA	S.A.	Ownership		UnitedHealth Group Incorporated		
										Cemed Care - Empresa de Atendimento Clínico		1		-	1
			98-1310461				Centro Médico PJ Ltda.	BRA	NIA	Geral Ltda.	Ownership	0.000	UnitedHealth Group Incorporated		
			46-1454664				Channel Islands Surgicenter Properties. LLC			SCA Holding Company, Inc.	Ownership	62.743	UnitedHealth Group Incorporated		1
			62-1262567				Charlotte-SC, LLC	DE		SCA ffiliates, LLC	Ownership	100.000	UnitedHealth Group Incorporated		·············
			26-2389638						NIA NIA	SCATTITIATES, LLC	Ownership	52.202			
							Childrens Surgery Center, LLC						UnitedHealth Group Incorporated		
		00000	98-1093539				ChinaGate (Hong Kong) Limited	HKG	NI A	Optum, Inc.	Ownership		UnitedHealth Group Incorporated	<u></u>	

							1					-			
1	2	3	4	5	6	7	8	9	10	11	12	13	14	15	16
											Type	lf			
											of Control	Control			
											(Ownership,	is		ls an	
						Name of Securities			Relation-		Board,	Owner-		SCA	
						Exchange		Domi-	ship		Management,	ship		Filing	
		NAIC				if Publicly Traded	Names of	ciliary	to		Attorney-in-Fact,	Provide		Re-	
Group		Company	ID	Federal		(U.S. or	Parent, Subsidiaries	Loca-	Reporting	Directly Controlled by	Influence,	Percen-	Ultimate Controlling	quired?	
Code	Group Name			RSSD	CIK	International)	Or Affiliates	tion	Entity	(Name of Entity/Person)	Other)		Entity(ies)/Person(s)	(Y/N)	*
Code	Group Name	Code	Number	8990	CIK	international)						tage		(1/N)	
		00000	98-1094627				ChinaGate Company Limited	CHN	NI A	ChinaGate (Hong Kong) Limited	Ownership	100.000	UnitedHealth Group Incorporated		
		00000	62-1510209				Citrus Regional Surgery Center, L.P.	TN	NI A	SCA-Citrus, Inc.	Ownership		UnitedHealth Group Incorporated		
							Clínica Médico Cirúrgica de Santa Tecla, S.A.								
		00000	98-1350667					PRT	NI A	Lusíadas, SGPS, S.A.	Ownership		UnitedHealth Group Incorporated		
							Clinica Oftalmologica Danilo de Castro								
			98-1337965				Sociedade Simples	BRA	NIA	Hospital Alvorada de Taguatinga Ltda	Ownership	99.667	UnitedHealth Group Incorporated		
							Clinica Oftalmologica Danilo de Castro			Lotten-Eyes Oftalmologia Clinica e	o miler on p				
			98-1337965				Sociedade Simples	BRA	NIA	Cirurgica Ltda.	Ownership	0.333	UnitedHealth Group Incorporated		
			98-1350671				CLISA — Clínica de Santo António, S.A.	PRT	NIA	Lusíadas, SGPS, S.A.	Ownership	100.000	UnitedHealth Group Incorporated		
			30-1000071					rni		LUSI auas, JUFS, J.M.	owner ant p				
		00000	00 4007000				CMO — Centro Médico de Oftalmologia S/S Ltda.	004			a	00.000			
		00000	98-1337968					BRA	NIA	Hospital Alvorada de Taguatinga Ltda.	Ownership		UnitedHealth Group Incorporated		
				1			CMO — Centro Médico de Oftalmologia S/S Ltda.	1		Lotten-Eyes Oftalmologia Clinica e					1
		00000	98-1337968					BRA	NI A	Cirurgica Ltda.	Ownership		UnitedHealth Group Incorporated		
1							CMS — Central de Manipulação e Serviços			COI — Clínicas Oncológicas Integradas S.A.					
		00000	98-1277015				Farmacêuticos S.A.	BRA	NIA		Ownership	100.000	UnitedHealth Group Incorporated		
			71-0873411				CNIC Health Solutions, Inc.	CO	NIA	Rocky Mountain HealthCare Options, Inc.	Ownership	100.000			
							Coachella Vallev Physicians of PrimeCare.				o miler en ip-				
			56-2674371				Inc.	CA	NIA	PrimeCare Medical Network, Inc.	Ownership	100,000	UnitedHealth Group Incorporated		
			. 50-20/45/1					UA	NIA	FILMEGALE MEDICAL NELWORK, THC.	ownership		on teunearth group meorporated		
							Coalition for Advanced Pharmacy Services,								
		00000	27-1193028		0001600967		Inc	DE	NI A	Catamaran Health Solutions, LLC	Ownership	100.000	UnitedHealth Group Incorporated		
		00000	98-1276040				COI — Clínicas Oncológicas Integradas S.A	BRA	NI A	COI Participações S.A	Ownership		UnitedHealth Group Incorporated		
										Esho — Empresa de Serviços Hospitalares					
			98-1275801				COI Participações S.A	BRA	NI A	S.A	Ownership		UnitedHealth Group Incorporated		
		00000	27-2337616				Collaborative Care Holdings, LLC	DE	NI A	OptumHealth Holdings, LLC	Ownership		UnitedHealth Group Incorporated		
		00000	27-2337487				Collaborative Care Services. Inc.	DE	NIA	Collaborative Care Holdings, LLC	Ownership	100.000	UnitedHealth Group Incorporated		
			27-3470466				Collaborative Care Solutions, LLC	DE	NIA	Collaborative Care Services, Inc.	Ownership	100.000	UnitedHealth Group Incorporated		
			45-2614005				Collaborative Realty, LLC	NY	NIA	Collaborative Care Holdings, LLC	Ownership	100.000	UnitedHealth Group Incorporated		
		00000	84-1160450				Colorado Springs Surgery Center, Ltd.	CO	NIA	SCA-Colorado Springs, LLC	Ownership	51.000	UnitedHealth Group Incorporated		9
			11-3647007				Comfort Care Transportation, LLC	TX	NIA	WellMed Medical Management, Inc.	Ownership	100.000	UnitedHealth Group Incorporated		
			11-304/00/					···· I A	NIA	wernweu weurcar wanagement, inc.	owner snip		Unitedmeanth Group Incorporated		
							Connecticut Surgery Center, Limited								
		00000	06-1592173				Partnership	CT	NI A	Connecticut Surgical Center, LLC	Ownership		UnitedHealth Group Incorporated		10
		00000	26-1313646				Connecticut Surgery Properties, LLC	DE	NI A	Connecticut Surgical Center, LLC	Ownership		UnitedHealth Group Incorporated		
			06-1156342				Connecticut Surgical Center, LLC	DE	NI A	Surgical Care Affiliates, LLC	Ownership		UnitedHealth Group Incorporated		
		00000	20-5654789				Crescent Drug Corp.	NY	NI A	Salveo Specialty Pharmacy, Inc.	Ownership	100.000	UnitedHealth Group Incorporated		
		00000	26-0080565				Cypress Care, Inc.	DE	NI A	Healthcare Solutions, Inc.	Ownership		UnitedHealth Group Incorporated		
		00000					Day-Op Surgery Consulting Company, LLC	DE	NIA	ProHEALTH Medical Management, LLC	Ownership	100.000	UnitedHealth Group Incorporated		
			52-1811176				DBP Services of New York IPA, Inc.	NY	NIA	Dental Benefit Providers. Inc.	Ownership	100.000	UnitedHealth Group Incorporated		T
							Dental Benefit Providers of California. Inc.			solital bolioff from dolo, mo.	a martine p		internet and the or oup moor por atou		
		00000	52-1452809	1			Dontal Denetit i tovidels of dalitolitid, INC.	CA	IA	Dental Benefit Providers, Inc.	Ownership	100.000	United Health Group Incorporated		1
							Dentel Densitit Densities (1997) 2 2						UnitedHealth Group Incorporated		
0707 Unite	dHealth Group Incorporated		. 36-4008355				Dental Benefit Providers of Illinois, Inc	IL	IA	Dental Benefit Providers, Inc	Ownership	100.000	UnitedHealth Group Incorporated	-	
		00000	41-2014834				Dental Benefit Providers, Inc.	DE	NI A	United HealthCare Services, Inc	Ownership	100.000	UnitedHealth Group Incorporated		
							Diagnostic and Interventional Surgical								
		00000	34-2064423				Center, LLC	CA	NI A	SCA-Marina Del Ray LLC	Ownership		UnitedHealth Group Incorporated		
										Esho — Empresa de Servicos Hospitalares					
		00000	98-1285762				Dilab Medicina Nuclear Ltda.	BRA	NIA	S.A.	Ownership		UnitedHealth Group Incorporated		
			27-4245123				DISC Surgery Center at Newport Beach, LLC	CA	NIA	SCA-Newport Beach, LLC	Ownership	51.000	UnitedHealth Group Incorporated		
			30-0238641				Distance Learning Network, Inc.	DE	NIA	OptumHealth Holdings, LLC	Ownership	100.000	UnitedHealth Group Incorporated	-	
															1
			27-2103713				Dublin Surgery Center, LLC	0H	NI A	SCA-Dublin, LLC	Ownership		UnitedHealth Group Incorporated		
		00000					Duncan Printing Services, LLC	SC	NIA	UnitedHealthcare Insurance Company	Ownership		UnitedHealth Group Incorporated		
		00000	59-3625966				DWIC of Tampa Bay, Inc.	FL	NI A	MedExpress Development, LLC	Ownership	100.000	UnitedHealth Group Incorporated		
		00000	59-3705426				E Street Endoscopy, LLC	FL	NIA	West Coast Endoscopy Holdings, LLC	Ownership		UnitedHealth Group Incorporated		
			02-0593133				East Brunswick Surgery Center, LLC	NJ	NI A	ASC Holdings of New Jersey, LLC	Ownership		UnitedHealth Group Incorporated		
			71-0923682				eCode Solutions, LLC	DE	NIA	Surgical Care Affiliates, LLC	Ownership	100.000	UnitedHealth Group Incorporated		
			84-1162764				Electronic Network Systems, Inc.	DE	NIA	OptumInsight. Inc.	Ownership	100.000	UnitedHealth Group Incorporated		
			10. HOLIOT						······	op tammorgint, mot	••••••••••••••		antea at the droup moor por at out		

1	2	3	4	5	6	7	8	9	10	11	12	13	14	15	16
				-	-		-	-	-		Туре	If		-	_
											of Control	Control			
											(Ownership,	is		ls an	
						Name of Securities			Relation-		Board,	Owner-		SCA	
								Dami							
						Exchange		Domi-	ship		Management,	ship		Filing	
		NAIC				if Publicly Traded	Names of	ciliary	to		Attorney-in-Fact,	Provide		Re-	
Group		Company	ID	Federal		(U.Ś. or	Parent, Subsidiaries	Loca-	Reporting	Directly Controlled by	Influence.	Percen-	Ultimate Controlling	quired?	2
Code	Group Name	Code	Number	RSSD	CIK	International)	Or Affiliates	tion	Entity	(Name of Entity/Person)	Other)	tage	Entity(ies)/Person(s)	(Y/N)	
Code	Gloup Name			ROOD	UIK	International)					,			(T/N)	
		00000	98-1103713				ELG FZE	ARE	NI A	FrontierMEDEX Limited	Ownership	100.000	UnitedHealth Group Incorporated		
										Amil Assistência Médica Internacional S.A.					
		00000	98-1339173				Elual Participações S.A.	BRA	NIA		Ownership	60.000	UnitedHealth Group Incorporated		
										Esho — Empresa de Serviços Hospitalares				-	
		00000	98-1339173				Elual Participações S.A.	BRA	NIA	S A	Ownership	40.000	UnitedHealth Group Incorporated		
										••••	owner sinp		on realization of oup theory of a real		
										North American Medical Management					
		00000					Empire Physician Management Company, LLC	CA	NI A	California, Inc	Ownership	100.000	UnitedHealth Group Incorporated		
			47-3495605				Endoscopy Center Affiliates, Inc.	DE	NI A	National Surgery Centers, LLC	Ownership		UnitedHealth Group Incorporated		
							EP Campus I. LLC	DE	NIA	UnitedHealthcare Insurance Company	Ownership	_100.000	UnitedHealth Group Incorporated		
							Esho — Empresa de Serviços Hospitalares S.A.			Amil Assistência Médica Internacional S.A.		- T-		-	
		00000	98-1111172					BRA	NIA	Aunti Austratonora mouroa internacional G.A.	Ownership	99,636	UnitedHealth Group Incorporated		12
							Table - Foundation of the Table - 1 and the Tabl	pnx			Owner Sirth				
							Etho — Empresa de Tecnologia Hospitalar Ltda.			Amil Assistência Médica Internacional S.A.					1
		00000	98-1122399					BRA	NI A		Ownership		UnitedHealth Group Incorporated		
			86-0964571				Evercare Collaborative Solutions, Inc.	DE	NI A	Ovations, Inc.	Ownership		UnitedHealth Group Incorporated		
										Esho — Empresa de Serviços Hospitalares					
		00000	98-1111239				Excellion Serviços Biomédicos Ltda.	BRA	NIA		Ownership		UnitedHealth Group Incorporated		
							Excertion Serviços Biomedicos Liua.	pnx	NIA	о.н	ownership		on teunearth droup moorporated		
										Cemed Care - Empresa de Atendimento Clínico					
			98-1111239				Excellion Serviços Biomédicos Ltda.	BRA	NI A	Geral Ltda.	Ownership		. UnitedHealth Group Incorporated		
		00000	11-3669765				Executive Health Resources, Inc.	PA	NI A	OptumInsight, Inc.	Ownership	100.000	UnitedHealth Group Incorporated		
			30-0701899				Executive Surgery Center, LLC	TX	NIA	SCA-Houston Executive, LLC	Ownership	55.000	UnitedHealth Group Incorporated	-	1
			98-1259260				Exploration for Mine Clearance, LLC	I RQ	NIA	Frontier/MEDEX Limited	Ownership	100.000	UnitedHealth Group Incorporated		
		00000	88-0223385					NV		Sierra Health Services. Inc.	Ownership	100.000			
							Family Health Care Services						UnitedHealth Group Incorporated		
		00000					Family Home Hospice, Inc	NV	NI A	Sierra Health Services, Inc	Ownership		UnitedHealth Group Incorporated		
		00000	26-4106571				First Rx Specialty and Mail Services, LLC	DE	NI A	Catamaran Health Solutions, LLC	Ownership	100.000	UnitedHealth Group Incorporated		
		00000	62-1551098				Florence Surgery Center, L.P.	AL	NI A	SCA-Florence, LLC	Ownership		.UnitedHealth Group Incorporated		
			32-0432993				Florida MedTrans Network LLC	FL	NIA	Florida MedTrans Network MSO LLC	Ownership	100.000	UnitedHealth Group Incorporated		
			36-4778512				Florida MedTrans Network MSO LLC	FL	NI A	National MedTrans. LLC	Ownership	100.000	UnitedHealth Group Incorporated		
		00000	35-2456267					FL DE		UnitedHealth Group Incorporated	Ownership	100.000	UnitedHealth Group Incorporated		
							FMG Holdings, LLC								
		00000	86-0908902				For Health of Arizona, Inc	AZ		For Health, Inc	Ownership		UnitedHealth Group Incorporated		
		00000	33-0766617				For Health, Inc.	DE	NI A	Inspiris, Inc.	Ownership	100.000	UnitedHealth Group Incorporated		
			20-3412606				Franklin Surgical Center, LLC	NJ	NI A	SCA-Franklin, LLC	Ownership		UnitedHealth Group Incorporated		
							· · · · · · · · · · · · · · · · · · ·			UnitedHealthcare Global Medical (UK)					
			98-1172769				Frontier Medex Tanzania Limited	TZA	NIA	Limited	Ownership	99.000	UnitedHealth Group Incorporated	1	14
		00000	68-0679514				Frontier Medex Tanzania Limited	IZA DE	NIA	FMG Holdinas. LLC	Ownership		UnitedHealth Group Incorporated		
		00000	45-5339512				FrontierMEDEX Government Services, LLC	DE	NI A	FMG Holdings, LLC	Ownership		UnitedHealth Group Incorporated		
										UnitedHealthcare Global Medical (UK)					1
			98-1147103				FrontierMEDEX Kenya Limited	KEN	NI A	Limited	Ownership		.UnitedHealth Group Incorporated		
			98-1147103				FrontierMEDEX Kenva Limited		NIA	UnitedHealthcare International B.V.	Ownership	0.100	UnitedHealth Group Incorporated		
										UnitedHealthcare Global Medical (UK)				-	
		00000	00 1101501					IRQ	ALL A		0	100,000		1	1
		00000					FrontierMEDEX Limited	IKQ	NI A	Limited	Ownership		UnitedHealth Group Incorporated		
		00000	33-1219808				FrontierMEDEX US, Inc	DE	NI A	FMG Holdings, LLC	Ownership		UnitedHealth Group Incorporated		
		00000	52-2230470				FrontierMEDEX, Inc	MN	NI A	FrontierMEDEX US, Inc.	Ownership		UnitedHealth Group Incorporated		
			63-0833765				Gadsden Surgery Center, LLC	DE	NI A	SC Affiliates, LLC	Ownership.	100.000	UnitedHealth Group Incorporated		
			62-1488653				Gadsden Surgery Center, Ltd.	AL	NIA	Gadsden Surgery Center, LLC	Ownership	51.000	UnitedHealth Group Incorporated		
			62-1600268				Gainesville Surgery Center, L.P.	TN	NIA	SCA-Northeast Georgia Health, LLC	Ownership	51.000	. UnitedHealth Group Incorporated		
		00000					gethealthinsurance.com Agency, Inc	IN	NI A	Golden Rule Financial Corporation	Ownership		UnitedHealth Group Incorporated		
		00000	65-1025514				Gladiolus Surgery Center, L.L.C.	FL	NI A	SCA-Gladiolus, LLC	Ownership		UnitedHealth Group Incorporated		
		00000	62-1601450				Glenwood-SC, Inc.	TN	NI A	SC Affiliates, LLC	Ownership		UnitedHealth Group Incorporated		
			20-3420886				Golden Outlook, Inc.	CA	NIA	Collaborative Care Holdings, LLC	Ownership	100.000	UnitedHealth Group Incorporated		
			37-0855360				Golden Rule Financial Corporation	DE		UnitedHealth Group Incorporated	Ownership	100.000	UnitedHealth Group Incorporated		
0707 l	UnitedHealth Group Incorporated		37-6028756	3057283			Golden Rule Insurance Company	IN	IA	Golden Rule Financial Corporation	Ownership		UnitedHealth Group Incorporated		
		00000	33-0529450				Golden Triangle Surgicenter, L.P	CA	NI A	Surgery Centers-West Holdings, LLC	Ownership		. UnitedHealth Group Incorporated		
			01-0619096				Grove Place Surgery Center, L.L.C.	FL	NI A	SCA-Grove Place, LLC	Ownership		UnitedHealth Group Incorporated		
		00000	98-0213198				H&W Indemnity (SPC), Ltd.	CYM	NIA	UnitedHealth Group Incorporated	Ownership	100.000	UnitedHealth Group Incorporated		1
1 1			100-0210100				num muommity (or o), Ltu.	VIWL		on touroarth uroup moorporated	omioi airip		- on touroarth uroup moorporated		

1	2	3	4	5	6	7	8	9	10	11	12	13	14	15	16
											Туре	lf			
											of Control	Control			
											(Ownership,	is		ls an	
						Name of Securities			Relation-		Board,	Owner-		SCA	
						Exchange		Domi-	ship		Management,	ship		Filing	
		NAIC				if Publicly Traded	Names of	ciliary	to		Attorney-in-Fact,	Provide		Re-	
Group		Company	ID	Federal		(U.S. or	Parent, Subsidiaries	Loca-	Reporting	Directly Controlled by	Influence.	Percen-	Ultimate Controlling	auired?	
Code	Group Name	Code	Number	RSSD	CIK	International)	Or Affiliates	tion	Entity	(Name of Entity/Person)	Other)	tage	Entity(ies)/Person(s)	(Y/N)	*
0000		00000	26-1227494		0	internationaly	H.I. Investments Holding Company, LLC	DE	NIA	Health Inventures. LLC	Ownership		nitedHealth Group Incorporated	(1)11	
0707	UnitedHealth Group Incorporated		35-1279304				Harken Health Insurance Company			UnitedHealthcare. Inc.	Ownership		nitedHealth Group Incorporated		
		00000					Hartford Surgery Center, LLC	CT	NIA	SunSurgery, LLC	Ownership	100.000 U	nitedHealth Group Incorporated		
		00000	23-2171049				Health Business Systems, Inc.	PA	NI A	OptumRx Administrative Services, LLC	Ownership	100.000U	nitedHealth Group Incorporated		
			20-5944768				Health Inventures Employment Solutions, LLC _	DE		Health Inventures, LLC	Ownership		nitedHealth Group Incorporated		
		00000	. 04-3723090				Health Inventures, LLC	DE		SC Affiliates, LLC	Ownership		nitedHealth Group Incorporated		
		00000	98-0153069				Health Net Services (Bermuda) Ltd	BMU		Oxford Health Plans LLC	Ownership		nitedHealth Group Incorporated		
0707	UnitedHealth Group Incorporated	96342	88-0201035				Health Plan of Nevada, Inc	NV		Sierra Health Services, Inc	Ownership		nitedHealth Group Incorporated		
			95-4763349				HealthAllies, Inc	DE		OptumHealth Holdings, LLC	Ownership		nitedHealth Group Incorporated	.	
		00000	77-0693060				Healthcare Solutions, Inc.	DE		OptumRx Administrative Services, LLC	Ownership		nitedHealth Group Incorporated		
							HealthFirst IPA, Inc.	CO		New West Physicians, Inc.	Ownership		nitedHealth Group Incorporated	.	·
		00000					Highlands Ranch Healthcare, LLC	CO		Urgent Care MSO, LLC	Ownership		nitedHealth Group Incorporated		
		00000	20-8910978				Hospice Inspiris Holdings, Inc	TN	NI A	Inspiris, Inc.	0wnership	100.000 U	nitedHealth Group Incorporated	.	+
		00000	98-1286038							Esho — Empresa de Serviços Hospitalares		00.000			
		00000	- 98-1280038				Hospitais Associados de Pernambuco Ltda	BRA	NI A	S.A. Amil Assistência Médica Internacional S.A.	Ownership	U	nitedHealth Group Incorporated		11
		00000	98-1111920				Hospital Alvorada de Taguatinga Ltda	BRA	NIA	Amili Assistencia medica internacional 5.A.	Ownership	89.060 U	nitedHealth Group Incorporated		
			98-1111920				Hospital Alvorada de Taguatinga Etda	BRA	NIA	Bosque Medical Center Ltda.	Ownership		nitedHealth Group Incorporated		
			98-1389272				Hospital Ana Costa S.A.	BRA	NIA	Plano de Saúde Ana Costa Ltda.	Ownership		nitedHealth Group Incorporated		
										Esho — Empresa de Servicos Hospitalares	owner amp				
		00000	98-1310065				Hospital de Clínicas de Jacarepaquá Ltda	BRA	NIA	S.A.	Ownership	100.000U	nitedHealth Group Incorporated		
							noopital as sinnoas as sasaropagaa ztaat			Cemed Care - Empresa de Atendimento Clínic					
			98-1310065				Hospital de Clínicas de Jacarepaguá Ltda	BRA	NIA	Geral Ltda.	Ownership	0.000U	nitedHealth Group Incorporated		
										Esho — Empresa de Serviços Hospitalares					
		00000					Hospital Samaritano de São Paulo Ltda	BRA	NI A	S.A	Ownership	100.000 U	nitedHealth Group Incorporated		
		00000	98-1328324				Hospital Samaritano de São Paulo Ltda	BRA		Hospital Alvorada de Taguatinga Ltda	Ownership		nitedHealth Group Incorporated		
		00000	98-1332673				Hospital Santa Helena S.A	BRA		Elual Participações S.A	Ownership		nitedHealth Group Incorporated		
										Esho — Empresa de Serviços Hospitalares					
		00000	98-1332673				Hospital Santa Helena S.A.	BRA	NI A	S.A	0wnership		nitedHealth Group Incorporated		
		00000			0001441730		Humedica, Inc.	DE		United HealthCare Services, Inc.	Ownership		nitedHealth Group Incorporated		
			36-4331825				Hygeia Corporation	DE		UnitedHealth International, Inc.	Ownership		nitedHealth Group Incorporated		
		00000	98-1099968				Hygeia Corporation	CAN		UnitedHealth Group International L.P.	Ownership	100.000 U	nitedHealth Group Incorporated		
		00000					Imed Star — Serviços de Desempenho Organizacional Ltda.	BRA		Optum Health & Technology Serviços do Brasil Ltda.	Ownership	100.000 U	nitedHealth Group Incorporated		
							Imed Star - Serviços de Desempenho	pna	NIA	Drasti Llua.	Ownership		filedmealth Group Incorporated		
		00000					Organizacional Ltda.	BRA	NIA	UHG Brasil Participações S.A	Ownership	0.000 U	nitedHealth Group Incorporated		
			20-4351923				Impel Consulting Experts, L.L.C.	TX	NIA	Impel Management Services, L.L.C.	Ownership		nitedHealth Group Incorporated		
			75-2574317				Impel Management Services, L.L.C.	TX	NIA	USND Holdings, Inc.	Ownership		nitedHealth Group Incorporated		
			62-1484043				Indian River Surgery Center, Ltd.	FL		Surgery Center of Vero Beach, Inc.	Ownership	59.000 U	nitedHealth Group Incorporated		
			26-0711388				Indian River Surgery Properties, LLC.	FL		Surgery Center of Vero Beach, Inc.	Ownership		nitedHealth Group Incorporated		
			45-4132005				Indiana Care Organization, LLC	IN		AHN Target Holdings, LLC	Ownership		nitedHealth Group Incorporated		
		00000	62-1641102				Ingram & Associates, LLC	TN		Optum360, LLC	Ownership		nitedHealth Group Incorporated		
		00000	33-0018673				Inland Surgery Center, L.P	CA	NI A	Redlands Ambulatory Surgery Center	Ownership		nitedHealth Group Incorporated		
		00000	88-0482274				inPharmative, Inc	NV		Catamaran Health Solutions, LLC	Ownership		nitedHealth Group Incorporated	.	
		00000	13–4138668				INSPIRIS of New York IPA, Inc	NY	NI A	Inspiris, Inc	0wnership		nitedHealth Group Incorporated		
		00000	13-4138665				INSPIRIS of New York Management, Inc.	NY	NI A	Inspiris, Inc.	Ownership		nitedHealth Group Incorporated	.	
		00000	26-2885572				INSPIRIS of Texas Physician Group	TX	NI A	Inspiris Services Company	Ownership		nitedHealth Group Incorporated		
			. 26-0683057				Inspiris Services Company	TN	NI A	Inspiris, Inc.	0wnership		nitedHealth Group Incorporated		
		00000	33-0766366				Inspiris, Inc.	DE		Collaborative Care Holdings, LLC	Ownership	100.000 U	nitedHealth Group Incorporated		
		00000	98-1097022				International Psychological Services Pty, Limited	4110		Optum Health & Technology (Australia) Pty Ltd	Ownership	100.000 U	aitadlaalth Cuaus Inaansanatsi		1
							IRX Financing I LLC	AUS DE	NIA	Ltd OptumRx Administrative Services. LLC	Ownership		nitedHealth Group Incorporated nitedHealth Group Incorporated		
							Lifeprint Accountable Care Organization, LLC		INT A	optument Auministrative Services, LLC	Ownership		inteunearth broup incorporated	-	
1		00000	32-0409538				LINOPINIE ACCOUNTABLE CALE VIYANIZATION, LLC	DE	NIA	Collaborative Care Holdings, LLC	Ownership	100.000 U	nitedHealth Group Incorporated		1
		00000	-102-0403000					VE		oonaborative vare notulliys, LLC			intourearth oroup incorporated		

1	2	3	4	5	6	7	8	9	10	11	12	13	14	15	16
											Туре	lf	1		
													1		
											of Control	Control	1		
											(Ownership,	is	1	ls an	
						Name of Securities			Relation-		Board,	Owner-	1	SCA	
								Dami					1		
						Exchange		Domi-	ship		Management,	ship	1	Filing	
		NAIC				if Publicly Traded	Names of	ciliary	to		Attorney-in-Fact,	Provide	1	Re-	
Group		Company	ID	Federal		(U.Ś. or	Parent, Subsidiaries	Loca-	Reporting	Directly Controlled by	Influence.	Percen-	Ultimate Controlling	auired?	2
Code	Group Name	Code	Number	RSSD	CIK	International)	Or Affiliates	tion	Entity	(Name of Entity/Person)	Other)	tage	Entity(ies)/Person(s)	(Y/N)	
Code	Gloup Name			ROOD	UIN	International)								(1/N)	
		00000	45-3143218				Lifeprint East, Inc	DE	NIA	Collaborative Care Holdings, LLC	Ownership		UnitedHealth Group Incorporated		
		00000	27-2309024				LifePrint Health, Inc.	DE	NI A	Collaborative Care Holdings, LLC	Ownership		UnitedHealth Group Incorporated		
		00000	39-1974851				Logistics Health, Inc.		NIA	OptumHealth Holdings, LLC	Ownership		UnitedHealth Group Incorporated		
							Lotten-Eyes Oftalmologia Clinica e Cirurgica			op tam four the for ango, 220					
		00000	00 1007000					BRA	ALL A	Here is a la Alexander de Transaille en Lade	Ownership	100,000			
		00000	98-1337963				Ltda	BKA	NI A	Hospital Alvorada de Taguatinga Ltda	Uwnership		UnitedHealth Group Incorporated		
							Lotten-Eyes Oftalmologia Clinica e Cirurgica			Esho — Empresa de Serviços Hospitalares			1		
			98-1337963				Ltda.	BRA	NI A	S.A.	Ownership		UnitedHealth Group Incorporated		
			62-1179566				Louisville S.C., Ltd.	KY	NIA	Surgery Center of Louisville, LLC	Ownership		UnitedHealth Group Incorporated		21
			62-1179538				Louisville-SC Properties, Inc.	KY	NIA	SC Affiliates. LLC	Ownership		UnitedHealth Group Incorporated		
			02-11/3000					N1		SC ATTITALES, LLC	ownership				
							Loyola Ambulatory Surgery Center at Oakbrook,								
		00000	36-4119519				Inc	IL	NI A	ASC Network, LLC	Ownership		UnitedHealth Group Incorporated		
			98-1137620				Lusíadas - Parcerias Cascais, S.A.	PRT	NI A	Lusíadas, SGPS, S.A.	Ownership		UnitedHealth Group Incorporated		
			98-1139095				Lusíadas A.C.E.	PRT	NIA	Lusíadas, SGPS, S.A.	Ownership		UnitedHealth Group Incorporated		
			98-1139095				Lusíadas A.C.E.	PRT	NIA	Lusíadas, S.A.	Ownership		UnitedHealth Group Incorporated		
			98-1139095				Lusíadas A.C.E.	PRT	NI A	CLISA — Clínica de Santo António, S.A	Ownership		UnitedHealth Group Incorporated		
		00000	98-1139095				Lusíadas A.C.E.	PRT	NI A	Lusíadas - Parcerias Cascais, S.A	Ownership		UnitedHealth Group Incorporated		
										Clínica Médico Cirúrgica de Santa Tecla.			1		
		00000	98-1139095				Lusíadas A.C.E.	PRT	NIA	S.A.	Ownership	5.000	UnitedHealth Group Incorporated		
			98-1139089				Lusíadas, S.A.	PRT	NIA	Lusíadas, SGPS, S.A.	Ownership		UnitedHealth Group Incorporated		
		00000	98-1138570				Lusíadas, SGPS, S.A	PRT	NI A	Amil International	Ownership		UnitedHealth Group Incorporated		
			52-2129787				MAMSI Insurance Resources, LLC	MD	NI A	OneNet PPO, LLC	Ownership		UnitedHealth Group Incorporated		
0707	UnitedHealth Group Incorporated	60321	52-1803283				MAMSI Life and Health Insurance Company	MD	ΙΑ	United HealthCare Services, Inc.	Ownership	100.000	UnitedHealth Group Incorporated		
			14-1782475				Managed Physical Network, Inc.	NY	NIA	OptumHealth Care Solutions, LLC	Ownership	100.000	UnitedHealth Group Incorporated		
		00000	20-2880404				March Holdings, Inc.	CA	NIA	Specialty Benefits, LLC	Ownership		UnitedHealth Group Incorporated		
		00000	20-3042852				March Vision Care, Inc	CA	NI A	March Holdings, Inc.	Ownership		UnitedHealth Group Incorporated		
			26-2601943				Marin Surgery Holdings, Inc	DE	NI A	SC Affiliates, LLC	Ownership		UnitedHealth Group Incorporated		
		00000	52-1456812				Maryland Ambulatory Centers	MD	NI A	Maryland-SCA Centers, LLC	Ownership		UnitedHealth Group Incorporated		
		00000	52-1401791				Maryland-SCA Centers, LLC	DE	NIA	SC Affiliates, LLC	Ownership	100.000	UnitedHealth Group Incorporated		
			62-1600267				McKenzie Surgery Center, L.P.	TN	NIA	SCA-Eugene. Inc.	Ownership		UnitedHealth Group Incorporated		22
			02-1000207				workenzie ourgery center, L.F.	11%	NIA		ownership		oniteunearth droup incorporateu		
										North American Medical Management					
		00000	42-1741594				MD Ops, Inc.	CA	NI A	California, Inc	Ownership		UnitedHealth Group Incorporated		
0707	UnitedHealth Group Incorporated		52-1169135				MD-Individual Practice Association, Inc.	MD	IA	United HealthCare Services, Inc.	Ownership	100.000	UnitedHealth Group Incorporated		
			1	1	1	1				Optum Health & Technology Serviços do	1				1
		00000					Medalliance Net Ltda.	BRA	NIA	Brasil Ltda.	Ownership	100.000	UnitedHealth Group Incorporated		
		00000					Medalliance Net Ltda.	BRA	NIA	UHG Brasil Participações S.A.	Ownership		UnitedHealth Group Incorporated		
			52-2178531			'	MEDEX Insurance Services, Inc.	MD	NIA	FrontierMEDEX, Inc	Ownership		UnitedHealth Group Incorporated		
		00000	20-3824377				MedExpress Development, LLC	FL	NI A	Urgent Care MSO, LLC	Ownership		UnitedHealth Group Incorporated		
		00000	32-0533926			.	MedExpress Urgent Care Alabama, LLC		NI A	Urgent Care Holdings, Inc.	Ownership	100.000	UnitedHealth Group Incorporated		
			82-1719888				MedExpress Urgent Care Maine, Inc.	ME	NIA	Urgent Care Holdings, Inc.	Ownership		UnitedHealth Group Incorporated		
			82-0631738						NIA						
		00000	02-0031/38			'	MedExpress Urgent Care New Hampshire, Inc	NH	NI A	Urgent Care Holdings, Inc	Ownership		UnitedHealth Group Incorporated		
1					1	1	MedExpress Urgent Care of Boynton Beach, LLC				1		1		1
		00000	20-2545363					FL	NI A	MedExpress Development, LLC	Ownership		UnitedHealth Group Incorporated		
		00000					MedExpress Urgent Care, Inc Ohio	OH	NIA	Urgent Care Holdings, Inc.	Ownership		UnitedHealth Group Incorporated		
0707	UnitedHealth Group Incorporated		20-3391186				Medica Health Plans of Florida. Inc.	FL	IA	United HealthCare Services. Inc.	Ownership		UnitedHealth Group Incorporated		
	UnitedHealth Group Incorporated		01-0788576				Medica HealthCare Plans, Inc.	FL	IA	United HealthCare Services, Inc.	Ownership		UnitedHealth Group Incorporated		
וטוע	uniteunearth droup incorporated														
		00000	75-2566987				Medical Clinic of North Texas PLLC	TX	NI A	USMD Affiliated Services	Ownership		UnitedHealth Group Incorporated		
		00000	26-0636717				Medical Surgical Centers of America, Inc	DE	NI A	ASC Network, LLC	Ownership		UnitedHealth Group Incorporated		
		00000	32-0037402				Medical Transportation Services, LLC	FL	NI A	United HealthCare Services, Inc.	Ownership		UnitedHealth Group Incorporated		
		00000	75-2515691		0001012564		MedSynergies, LLC	DE	NIA	Mustang Razorback Holdings, Inc.	Ownership		UnitedHealth Group Incorporated		
			58-2101921				Melbourne Surgery Center, LLC	GA	NIA	Surgical Care Partners of Melbourne, LLC	Ownership		UnitedHealth Group Incorporated		
		00000	62-1590322				Memphis-SC, LLC	TN	NI A	SCA-Shelby Development Corp.	Ownership		UnitedHealth Group Incorporated		
			62-1590324				Memphis-SP, LLC	TN	NI A	Shelby Surgery Properties, Inc	Ownership		UnitedHealth Group Incorporated		
										Lease a	1			1	44
			59-3392313				Metro I Stone Management, Ltd.	TX	NI A	USMD Inc.	Ownership		UnitedHealth Group Incorporated		
		00000	59-3392313 52-2303928				Metro I Stone Management, Ltd Metropolitan Medical Partners. LLC	TX MD	NIA NIA	USMD Inc. SCA-Chevy Chase, LLC	Ownership Ownership		UnitedHealth Group Incorporated UnitedHealth Group Incorporated		1 1

1	2	3	4	5	6	7	8	9	10	11	12	13	14	15	16
											Туре	lf			
											of Control	Control			
											(Ownership,	is		ls an	
						Name of Securities			Relation-		Board.	Owner-		SCA	
								D			,				
						Exchange		Domi-	ship		Management,	ship		Filing	
		NAIC				if Publicly Traded	Names of	ciliary	to		Attorney-in-Fact,	Provide		Re-	
Group		Company	ID	Federal		(U.S. or	Parent, Subsidiaries	Loca-	Reporting	Directly Controlled by	Influence,	Percen-	Ultimate Controlling	quired?	?
Code	Group Name	Code	Number	RSSD	CIK	International)	Or Affiliates	tion	Éntity	(Name of Entity/Person)	Other)	tage	Entity(ies)/Person(s)	(Y/N)	*
					-	,	Metropolitan Medical Transportation IPA, LLC			(· /	
			20-8998927					NY	NIA	National MedTrans, LLC	Ownership	_100.000	UnitedHealth Group Incorporated		
			27-2252446				MHC Real Estate Holdings, LLC	CA	NIA	Monarch Management Services, Inc.	Ownership				
			27-2439806				Mississippi Surgery Holdings, LLC		NIA	SCA Surgery Holdings, LLC	Ownership		UnitedHealth Group Incorporated		
			21-2439000				Mississippi Surgical Center Limited		NI A	SCA Surgery Hordings, LLC	ownership		on teunearth droup moorporateu		
			62-1417391				Partnership	MS	NIA	Mississippi Surgery Holdings, LLC	Ownership.	59.000	UnitedHealth Group Incorporated		
			46-3949765						NIA	Orthology, Inc.	Ownership				
			46-3949/65				MN Waypoint Sports Physical Therapy, Inc						UnitedHealth Group Incorporated		
							Mobile Medical Professionals, Inc.	IA	NI A	TeamMD Iowa, Inc.	Ownership		UnitedHealth Group Incorporated		
			31-1191553				Modern Medical, Inc.	OH	NIA	Healthcare Solutions, Inc.	Ownership		UnitedHealth Group Incorporated		
			45-3142852				Monarch Management Services, Inc.	DE	NI A	Collaborative Care Holdings, LLC	Ownership		UnitedHealth Group Incorporated		
			81-1633765				MSLA Management LLC	DE	NIA	Logistics Health, Inc.	Ownership		UnitedHealth Group Incorporated		
			62-1506649				Mt. Pleasant Surgery Center, L.P.	TN	NIA	SCA-Mt. Pleasant, LLC	Ownership		UnitedHealth Group Incorporated		
										Esho — Empresa de Serviços Hospitalares					
			98-1285432				Multiangio Ltda.	BRA	NI A	S.A	Ownership		UnitedHealth Group Incorporated		
		00000	20-4209261				Muskogee Surgical Investors, LLC	DE	NI A	Surgery Center of Muskogee, LLC	Ownership		UnitedHealth Group Incorporated		
			47-1935798				Mustang Razorback Holdings, Inc.		NIA	OptumInsight, Inc.	Ownership	100.000	UnitedHealth Group Incorporated		
		00000	20-3236839				NAMM Holdings, Inc.	DE	NI A	Aveta Inc.	Ownership				
			62-1468431				Nashville-SCA Surgery Centers, Inc.	TN	NIA	SC Affiliates, LLC	Ownership		UnitedHealth Group Incorporated		
			47-2336925				National MedTrans. LLC	NY	NIA	Specialty Benefits, LLC	Ownership		UnitedHealth Group Incorporated		
0707 Unite	edHealth Group Incorporated		76-0196559				National Pacific Dental, Inc.	TX	IA	Dental Benefit Providers. Inc.	Ownership		UnitedHealth Group Incorporated		
			36-3549627				National Surgery Centers, LLC		NIA	Surgical Care Affiliates, LLC	Ownership		UnitedHealth Group Incorporated		
			68-0293690				National Surgery Centers-Santa Monica, LLC	DE	NIA	National Surgery Centers, LLC	Ownership		UnitedHealth Group Incorporated		
	edHealth Group Incorporated		65-0996107				Neighborhood Health Partnership, Inc.		IA	UnitedHealthcare, Inc.	Ownership		UnitedHealth Group Incorporated		
	eunearth droup moorporateu		20-4755277				Networkes. LLC		NIA	Payment Resolution Services. LLC	Ownership		UnitedHealth Group Incorporated		
	addaalth Crave Incorrected		88-0228572				Nevada Pacific Dental		NIA	Dental Benefit Providers, Inc.	Ownership		UnitedHealth Group Incorporated		
	edHealth Group Incorporated		00-02200/2								Ownership				
							New West Physicians, Inc.	0		Newton Holdings, LLC			UnitedHealth Group Incorporated		
							Newton Holdings, LLC		NI A	Collaborative Care Holdings, LLC	Ownership		UnitedHealth Group Incorporated		11
							North American Medical Management - Illinois	,							
			36-3984647				Inc	. I L	NI A	NAMM Holdings, Inc	Ownership		UnitedHealth Group Incorporated		
							North American Medical Management California								
			33-0673955				Inc	TN	NI A	NAMM Holdings, Inc	Ownership		UnitedHealth Group Incorporated		
			88-0245121				Northern Nevada Health Network, Inc.	NV	NIA	Sierra Health Services, Inc.	Ownership		UnitedHealth Group Incorporated		
			63-1240726				Northern Rockies Surgery Center, L.P.	TN	NI A	Northern Rockies Surgicenter, Inc.	Ownership		UnitedHealth Group Incorporated		
			81-0399251				Northern Rockies Surgicenter, Inc.	MT	NIA	National Surgery Centers, LLC	Ownership	100.000	UnitedHealth Group Incorporated		
			37-1007387				Northwest Surgicare, LLC	DE	NIA	Surgery Center Holding, LLC	Ownership		UnitedHealth Group Incorporated		
							Northwest Surgicare, Ltd., an IL Limited			-					
			75-2494046				Partnership	IL	NIA	Northwest Surgicare, LLC	Ownership		UnitedHealth Group Incorporated		
			56-1754480				NSC Fayetteville, LLC	DE	NIA	National Surgery Centers, LLC	Ownership		UnitedHealth Group Incorporated		
			56-1775016				NSC Greensboro, LLC	DE	NIA	National Surgery Centers, LLC	Ownership		UnitedHealth Group Incorporated	1	1
			36-4210296				NSC Lancaster . LLC		NIA	National Surgery Centers, LLC	Ownership		UnitedHealth Group Incorporated		
			91-1553479				NSC Seattle. Inc.		NIA	National Surgery Centers, LLC	Ownership		UnitedHealth Group Incorporated		
			33-0812824				NSC Upland, LLC		NIA	National Surgery Centers, LLC	Ownership				
			46-5025690				NYSCA, LLC		NIA	Surgical Care Affiliates, LLC	Ownership		UnitedHealth Group Incorporated		
			46-5025690 52-2129786				OneNet PPO. LLC	NY	NIA	UnitedHealthcare Insurance Company	Ownership				
													UnitedHealth Group Incorporated		
0707 Unite	edHealth Group Incorporated		52-1518174				Optimum Choice, Inc.	MD	IA	United HealthCare Services, Inc.	Ownership		UnitedHealth Group Incorporated		
			47-0858534	3202702			Optum Bank, Inc.	UT	NI A	OptumHealth Financial Services, Inc	Ownership		UnitedHealth Group Incorporated		
			36-3437660				Optum Biometrics, Inc.	IL	NIA	OptumHealth Care Solutions, LLC	Ownership		UnitedHealth Group Incorporated		
			37-1782217		0001641013		Optum Clinics Holdings, Inc	DE	NI A	Collaborative Care Holdings, LLC	Ownership		UnitedHealth Group Incorporated		
			38-3969193				Optum Clinics Intermediate Holdings, Inc	DE	NIA	Optum Clinics Holdings, Inc.	Ownership		UnitedHealth Group Incorporated		
		00000					Optum Digital Health Holdings, LLC	DE	NI A	Alere Wellbeing, Inc.	Ownership		UnitedHealth Group Incorporated		
			98-1325466				Optum Finance (Ireland) Unlimited Company	IRL	NIA	Optum Services (Ireland) Limited	Ownership		UnitedHealth Group Incorporated		
							Optum Global Solutions (India) Private								
1			98-1103015	1	1	1	Limited	IND	NIA	Optum Global Solutions International B.V.	Ownership	99.900	UnitedHealth Group Incorporated	1	1

1	2	3	4	5	6	7	0	9	10	11	12	13	14	15	16
	2	3	4	5	0	1	0	9	10	11		IS If	14	15	10
											Туре				
											of Control	Control			
											(Ownership,	is		ls an	
						Name of Securities			Relation-		Board.	Owner-		SCA	
								Dami			,				
						Exchange		Domi-	ship		Management,	ship		Filing	
		NAIC				if Publicly Traded	Names of	ciliary	to		Attorney-in-Fact,	Provide		Re-	
Group		Company	ID	Federal		(U.S. or	Parent, Subsidiaries	Loca-	Reporting	Directly Controlled by	Influence,	Percen-	Ultimate Controlling	quired?	2
Code	Group Name	Code	Number	RSSD	CIK	International)	Or Affiliates	tion	Entity	(Name of Entity/Person)	Other)	tage	Entity(ies)/Person(s)	(Y/N)	*
	·					,	Optum Global Solutions (India) Private		,	,,,	, · · · · · · · · · · · · · · · · · · ·	Ŭ			
		00000	98-1103015				Limited	IND	NIA	UnitedHealth International, Inc	Ownership		UnitedHealth Group Incorporated		
			98-1097776				Optum Global Solutions (Philippines), Inc.	PHL	NIA	Optum Global Solutions International B.V.	Ownership	99,992	UnitedHealth Group Incorporated		27
			98-1201187				Optum Global Solutions International B.V.	NLD	NIA	Optum Technology, Inc.	Ownership	100.000	UnitedHealth Group Incorporated		
			04-3574101				Optum Government Solutions, Inc.	DE	NIA	OptumInsight, Inc.	Ownership	100.000	UnitedHealth Group Incorporated		
			04 00/4101				Optum Health & Technology (Australia) Pty Ltc			optumnargnt, mo.	owner amp				
		00000	98-1185943				optum nearth a rechnology (Australia) i ty Etc	AUS	NIA	Optum UK Solutions Group Limited	Ownership	100,000	UnitedHealth Group Incorporated		
			30-1103340				Optum Health & Technology (India) Private			optum ok sorutrons droup Ermited	ownership		on teanearth aroup meorporated		
		00000	98-1095799				Limited	IND	NIA	OptumHealth International B.V.	0	00,000	Heiteralle Like Onen Lance and		
			98-1092/99					IND	NIA	Optummealth International B.V.	Ownership	99.996	UnitedHealth Group Incorporated		
		00000	00 1005700				Optum Health & Technology (India) Private	110	ALC A	In the Debautree I. Here M.	0	0.004			
		00000	98-1095799				Limited	IND	NI A	United Behavioral Health	Ownership	0.004	UnitedHealth Group Incorporated		
							Optum Health & Technology (Singapore) Pte.					1			
		00000	98-1097886				Ltd	SGP	NI A	OptumHealth International B.V.	Ownership	100.000	UnitedHealth Group Incorporated		
			98-1095879				Optum Health & Technology (UK) Limited	GBR	NI A	Optum UK Solutions Group Limited	Ownership		UnitedHealth Group Incorporated		
		00000	20-2149493				Optum Health & Technology (US), Inc	MO	NI A	United Behavioral Health	Ownership	100.000	UnitedHealth Group Incorporated		
							Optum Health & Technology Holdings (US), Inc.								
		00000	43-1747235					MO	NI A	Optum, Inc	Ownership	100.000	UnitedHealth Group Incorporated		
							Optum Health & Technology Serviços do Brasil								
		00000	98-1184561				Ltda.	BRA	NI A	Optum Global Solutions International B.V.	Ownership		UnitedHealth Group Incorporated		
							Optum Health & Technology Servicos do Brasil								
			98-1184561				Ltda.	BRA	NIA	OptumInsight, Inc.	Ownership	.0.004	UnitedHealth Group Incorporated		
			98-1276517				Optum Health and Technology FZ-LLC	ARE	NIA	Optum Global Solutions International B.V.	Ownership	100.000	UnitedHealth Group Incorporated		
										Optum Health & Technology Holdings (US).					
		00000	98-1097921				Optum Health Services (Canada) Ltd.	CAN	NIA	Inc.	Ownership	100.000	UnitedHealth Group Incorporated		
			98-1147355				Optum Health Solutions (UK) Limited	GBR	NIA	Optum UK Solutions Group Limited	Ownership	100.000	UnitedHealth Group Incorporated		
			58-2068880		0001460656		Optum Healthcare of Illinois, Inc.	GA	NIA	Optum Women's and Children's Health, LLC	Ownership	100.000	UnitedHealth Group Incorporated		
			20-0212381				Optum Hospice Pharmacy Services, LLC	DE	NIA	Catamaran Health Solutions. LLC	Ownership	100.000	UnitedHealth Group Incorporated		
0707 L	UnitedHealth Group Incorporated		31-0628424				Optum Insurance of Ohio, Inc.	OH	IA	OptumRx PBM of Maryland, LLC	Ownership	100.000	UnitedHealth Group Incorporated		
			46-4734521				Optum Labs Dimensions. Inc.	DE	NIA	Optum Labs. Inc.	Ownership	100.000	UnitedHealth Group Incorporated		
		00000	98-1249178				Optum Labs International (UK) Ltd.	GBR	NIA	Optum Inc.	Ownership	100.000	UnitedHealth Group Incorporated		
			46-1615964				Optum Labs, Inc.	DE	NIA	Optum, Inc.	Ownership	100.000	UnitedHealth Group Incorporated		
			98-1209730				Optum Life Sciences (Canada) Inc.	CAN	NIA	Optumin, file: Optuminsight Life Sciences, Inc	Ownership	100.000	UnitedHealth Group Incorporated		
			30-1203/30				Optum Management Consulting (Shanghai) Co.,			Optum Health & Technology Holdings (US),	ownership				
		00000	98-1098190				Ltd.	CHN	NIA	Inc.	Ownership	100.000	UnitedHealth Group Incorporated		
			90-1090190				Optum Nevada Accountable Care Organization		NIA	Inc	ownership	100.000	Unitedmeatth Group Incorporated		
		00000	90-1001805				Uptum Nevada Accountable Care Organization	DE	NIA	Callabarative Care Haldings 110	Ownership	100.000			
								DE		Collaborative Care Holdings, LLC			UnitedHealth Group Incorporated		
		00000	98–1097761				Optum Operations (Ireland) Limited	IRL	NI A	Optum Global Solutions International B.V	Ownership		. UnitedHealth Group Incorporated		
		00000	00.0011100				Optum Palliative and Hospice Care of	71				100.000			
			20-8911466				Pennsylvania, Inc.	TN	NI A	Hospice Inspiris Holdings, Inc	Ownership		UnitedHealth Group Incorporated		
							Optum Palliative and Hospice Care of Texas,					1			
		00000	20-8911303				Inc	TN	NI A	Hospice Inspiris Holdings, Inc.	Ownership	100.000	UnitedHealth Group Incorporated		
		00000	30-0226127				Optum Palliative and Hospice Care, Inc	DE	NI A	Collaborative Care Holdings, LLC	Ownership		UnitedHealth Group Incorporated		
			20-4581265				Optum Public Sector Solutions, Inc	DE	NIA	OptumInsight, Inc	Ownership		UnitedHealth Group Incorporated		
		00000	46-3328009				Optum Rocket, Inc	DE	NI A	OptumInsight, Inc	Ownership		UnitedHealth Group Incorporated		
										UnitedHealthcare International II S.á r.I.	1	1			
		00000	98-1307821				Optum Services (Ireland) Limited	IRL	NI A		Ownership	100.000	UnitedHealth Group Incorporated		
			66-0870003				Optum Services (Puerto Rico) LLC		NIA	UnitedHealthcare International III B.V	Ownership	100.000	UnitedHealth Group Incorporated		
		00000	45-4683454				Optum Services, Inc.	DE	NI A	Optum, Inc.	Ownership	100.000	UnitedHealth Group Incorporated		
							Optum Solutions do Brasil — Tecnologia e					1			
		00000	98-1284698				Serviços de Suporte Ltda.	BRA	NIA	Optum Global Solutions International B.V.	Ownership	100,000	UnitedHealth Group Incorporated		
			1				Optum Solutions do Brasil - Tecnologia e				· · · ·	1			
			98-1284698				Servicos de Suporte Ltda.	BRA	NIA	OptumHealth International B.V.	Ownership	0.000	UnitedHealth Group Incorporated		
			100 1201000							Optum Health & Technology Holdings (US),	s			-	
		00000	98-0644599				Optum Solutions UK Holdings Limited	GBR	NIA	Inc	Ownership	100,000	UnitedHealth Group Incorporated		
		00000					poprum oururions on norunnys Limiteu	vun	+NIA	1110.	omioi allip		on tourearth group moorporated	<u> [</u>	

							1								
1	2	3	4	5	6	7	8	9	10	11	12	13	14	15	16
											Туре	lf			
											of Control	Control			
														10.00	
											(Ownership,	is		ls an	
						Name of Securities			Relation-		Board,	Owner-		SCA	
						Exchange		Domi-	ship		Management,	ship		Filing	
		NAIC				if Publicly Traded	Names of	ciliary	to		Attorney-in-Fact,	Provide		Re-	
Group		Company	ID	Federal		(U.S. or	Parent. Subsidiaries	Loca-	Reporting	Directly Controlled by	Influence.	Percen-	Ultimate Controlling	auired?	,
					011/										
Code	Group Name	Code	Number	RSSD	CIK	International)	Or Affiliates	tion	Entity	(Name of Entity/Person)	Other)	tage	Entity(ies)/Person(s)	(Y/N)	*
		00000	46-5713629				Optum Technology, Inc.	DE	NIA	Optum, Inc	Ownership		UnitedHealth Group Incorporated		
			98-1097769				Optum UK Solutions Group Limited		NI A	Optum Solutions UK Holdings Limited	Ownership		UnitedHealth Group Incorporated		
			58-2205984		0001460641		Optum Women's and Children's Health, LLC	DE	NIA	Alere Health, LLC	Ownership	100.000	UnitedHealth Group Incorporated		
			30-0580620	3119994			Optum. Inc.	DE	NIA	United HealthCare Services, Inc.	Ownership	100.000	UnitedHealth Group Incorporated		
			46-3983926				Optum360 Services, Inc.	DE	NIA	Optum Rocket, Inc.	Ownership		UnitedHealth Group Incorporated		11
			46-3328307				Optum360, LLC		NIA	Optum Rocket, Inc.	Ownership		UnitedHealth Group Incorporated		
		00000	41-1591944				OptumHealth Care Solutions. LLC		NIA	OptumHealth Holdings, LLC	Ownership		UnitedHealth Group Incorporated		
		00000	47-0858530				OptumHealth Financial Services, Inc	DE	NI A	OptumHealth Holdings, LLC	Ownership		UnitedHealth Group Incorporated		
		00000	47-1192395				OptumHealth Holdings, LLC	DE	NIA	Optum, Inc	Ownership	100.000	UnitedHealth Group Incorporated		
										UnitedHealthcare International VI S.à r.I.					
		00000	98-1106868				OptumHealth International B.V.	NLD	NIA		Ownership	100.000	UnitedHealth Group Incorporated		
							OptumInsight Holdings, LLC	DE	NI A	Optum, Inc	Ownership		UnitedHealth Group Incorporated		
]		04-3383745				OptumInsight Life Sciences, Inc.	DE	NI A	OptumInsight, Inc.	Ownership	100.000	UnitedHealth Group Incorporated		
			41-1858498				OptumInsight, Inc.	DE	NIA	OptumInsight Holdings, LLC	Ownership		UnitedHealth Group Incorporated		1
			75-2578509		0001600762		OptumRx Administrative Services. LLC		NIA	Catamaran Holdings I, LLC	Ownership		UnitedHealth Group Incorporated		
			31-1728846		0001000702		OptumRx Discount Card Services, LLC		NIA	OptumRx PBM of Illinois. Inc.	Ownership		UnitedHealth Group Incorporated		
			47-4734235												
		00000	47-4734235				OptumRx Group Holdings, Inc		NI A	Optum, Inc	Ownership		UnitedHealth Group Incorporated		
		00000					OptumRx Holdings, LLC	DE	NI A	Optum, Inc	Ownership		UnitedHealth Group Incorporated		
		00000	47-1734077				OptumRx Home Delivery of Illinois, LLC	IL	NI A	OptumRx PBM of Illinois, Inc	Ownership		UnitedHealth Group Incorporated		
		00000	34-1472211				OptumRx Home Delivery of Ohio, LLC	OH	NIA	First Rx Specialty and Mail Services, LLC _	Ownership		UnitedHealth Group Incorporated		
			20-0151096				OptumRx NY IPA. Inc.	NY	NI A	OptumRx. Inc.	Ownership	100.000	UnitedHealth Group Incorporated		
			11-2581812		0001600760		OptumRx PBM of Illinois, Inc.	DE	NIA	OptumRx Administrative Services, LLC	Ownership		UnitedHealth Group Incorporated		
			88-0361447		0001600759		OptumRx PBM of Maryland, LLC	NV	NIA	Catamaran Health Solutions, LLC	Ownership		UnitedHealth Group Incorporated		
			03-0592263		0001601641		OptumRx PBM of Pennsylvania, LLC	PA	NIA	Catamaran of Pennsylvania, LLC	Ownership	100.000	UnitedHealth Group Incorporated		
			38-3693753		0001001041		OptumRx PBM of Wisconsin, LLC		NIA	OptumRx PBM of Illinois. Inc.	Ownership		UnitedHealth Group Incorporated		
			61-1485410					NV	NIA		Ownership				
							OptumRx PD of Maryland, Inc.			OptumRx PBM of Maryland, LLC	•		UnitedHealth Group Incorporated		
		00000	88-0373347				OptumRx Pharmacy of Nevada, Inc	NV	NI A	Catamaran Health Solutions, LLC	Ownership		UnitedHealth Group Incorporated		
		00000	47-3146510				OptumRx Pharmacy, Inc	DE	NI A	OptumRx, Inc	Ownership		UnitedHealth Group Incorporated		
		00000	33-0441200				OptumRx, Inc.	CA	NI A	OptumRx Holdings, LLC	Ownership		UnitedHealth Group Incorporated		
		00000	59-3125869				Orlando Center for Outpatient Surgery, L.P.	GA	NIA	Surgical Health of Orlando, Inc.	Ownership		UnitedHealth Group Incorporated		
		00000	46-2881462				Orthology Mid-Atlantic, Inc.	DE	NIA	Orthology. Inc.	Ownership	100.000	UnitedHealth Group Incorporated		
		00000	46-2742615				Orthology, Inc.	DE	NIA	UnitedHealth Group Ventures, LLC	Ownership		UnitedHealth Group Incorporated		
	1		13-3960641		0001342696		OrthoNet Holdings, Inc.	DE	NIA	OptumHealth Care Solutions, LLC	Ownership		UnitedHealth Group Incorporated		
		00000	13-3818652		0001042000		OrthoNet LLC	NY	NIA	OrthoNet Holdings, Inc.	Ownership		UnitedHealth Group Incorporated		
	1		13-4025898				OrthoNet New York IPA. Inc.		NIA	OrthoNet Holdings, Inc.	Ownership		UnitedHealth Group Incorporated		
			30-0029448								Ownership Ownership				
							OrthoNet of the Mid-Atlantic, Inc.		IA	OrthoNet Holdings, Inc.			UnitedHealth Group Incorporated		
		00000	26-2884306				OrthoNet of the South, Inc.	DE	NIA	OrthoNet Holdings, Inc.	Ownership		UnitedHealth Group Incorporated		
		00000	46-1581769				OrthoNet Services, Inc	DE	NI A	OrthoNet Holdings, Inc	Ownership		UnitedHealth Group Incorporated		
		00000	20-0221966				OrthoNet West, Inc.	DE	NI A	OrthoNet Holdings, Inc	Ownership		UnitedHealth Group Incorporated		
1							Outpatient Surgery Center of Hilton Head, LL	C						1	1
							· · · · · · · · · · · · · · · · · · ·	SC	NIA	SCA-Hilton Head, LLC	Ownership		UnitedHealth Group Incorporated		
	1		41-1921007				Ovations, Inc		NIA	United HealthCare Services. Inc.	Ownership		UnitedHealth Group Incorporated		
	1		06-1587795				Oxford Benefit Management, Inc.		NIA	Oxford Health Plans LLC	Ownership		UnitedHealth Group Incorporated		1
0707	United Health Group Incorporated		22-2797560				Oxford Health Insurance, Inc.	NY	NIA	UnitedHealthcare Insurance Company	Ownership		UnitedHealth Group Incorporated		
0707	UnitedHealth Group Incorporated							NY							
0707	UnitedHealth Group Incorporated	96798	06-1181201				Oxford Health Plans (CT), Inc.		IA	Oxford Health Plans LLC	Ownership		UnitedHealth Group Incorporated		
0707	UnitedHealth Group Incorporated	95506	22-2745725				Oxford Health Plans (NJ), Inc.	NJ	IA	Oxford Health Plans LLC	Ownership		UnitedHealth Group Incorporated		
0707	UnitedHealth Group Incorporated	95479	06-1181200				Oxford Health Plans (NY), Inc	NY	IA	Oxford Health Plans LLC	Ownership		UnitedHealth Group Incorporated		
		00000	52-2443751				Oxford Health Plans LLC	DE	NI A	UnitedHealth Group Incorporated	Ownership		UnitedHealth Group Incorporated		
		00000	46-3531389				P2 Lower Acquisition, LLC	DE	NIA	Progressive Enterprises Holdings, Inc	Ownership		UnitedHealth Group Incorporated		
]		27-0008097				P2P Link, LLC	DE	NI A	SRPS. LLC	Ownership		UnitedHealth Group Incorporated		
	1				,		PacifiCare Life and Health Insurance Company			· ·, 					1
0707	UnitedHealth Group Incorporated	70785	35-1137395					, IN	14	United HealthCare Services. Inc.	Ownership.	100.000	UnitedHealth Group Incorporated		1
0707	UnitedHealth Group Incorporated		95-2829463				PacifiCare Life Assurance Company		IA IA	United HealthCare Services, Inc.	Ownership		UnitedHealth Group Incorporated		
			95-2829463 94-3267522		0001225819		PacifiCare of Arizona. Inc.		IA IA	United HealthCare Services, Inc	Ownership		UnitedHealth Group Incorporated		
0707	UnitedHealth Group Incorporated	95617													

1	2	3	4	5	6	7	8	9	10	11	12	13	14	15	16
											Type	lf			
											of Control	Control			
											(Ownership,	is		ls an	
						Name of Converting			Deletion						
						Name of Securities		. .	Relation-		Board,	Owner-		SCA	
						Exchange		Domi-	ship		Management,	ship		Filing	
		NAIC				if Publicly Traded	Names of	ciliary	to		Attorney-in-Fact,	Provide		Re-	
Group		Company	ID	Federal		(U.S. or	Parent, Subsidiaries	Loca-	Reporting	Directly Controlled by	Influence,	Percen-	Ultimate Controlling	quired?	?
Code	Group Name	Code	Number	RSSD	CIK	International)	Or Affiliates	tion	Éntity	(Name of Entity/Person)	Other)	tage	Entity(ies)/Person(s)	(Y/N)	*
	itedHealth Group Incorporated		84-1011378		0001225822		PacifiCare of Colorado, Inc.		IA	United HealthCare Services, Inc.	Ownership	100,000	UnitedHealth Group Incorporated	. /	-
	nitedHealth Group Incorporated		86-0875231		0001225835		PacifiCare of Nevada, Inc.	NV	IA	United HealthCare Services, Inc.	Ownership		UnitedHealth Group Incorporated		
			62-1595402		0001220000		Paoli Ambulatory Surgery Center		NIA	SCA-Paoli. LLC	Ownership		UnitedHealth Group Incorporated		1
			20-4127100				Parkway Surgery Center, LLC	DE	NIA	SCA-Hagerstown, LLC	Ownership		UnitedHealth Group Incorporated		1
			63-1271644				Pasteur Plaza Surgery Center GP, Inc.	DE	NIA	ASC Network, LLC	Ownership		UnitedHealth Group Incorporated		
			63-1275972				Pasteur Plaza Surgery Center, L.P.		NIA	Pasteur Plaza Surgery Center GP, Inc	Ownership		UnitedHealth Group Incorporated		28
							Payment Resolution Services, LLC		NIA	OptumInsight, Inc.	Ownership		UnitedHealth Group Incorporated		
			62-1451147				Payment Resolution Services, LLC								
			75-3265056					CA	NIA	PrimeCare Medical Network, Inc.	Ownership		UnitedHealth Group Incorporated		
			20-2447772				PCN DE Corp.	DE	NIA	OptumRx PBM of Illinois, Inc.	Ownership		UnitedHealth Group Incorporated	• ••••••	
		00000					Perham Physical Therapy, LTD.	MN	NIA	Orthology, Inc.	Ownership		UnitedHealth Group Incorporated		
			68-0044962				Pharmaceutical Care Network	CA	NIA	PCN DE Corp.	Ownership		UnitedHealth Group Incorporated	·	
			04-3722897				Pharmacy Review Services, LLC	FL	NI A	Tmesys, LLC	Ownership		UnitedHealth Group Incorporated		
			35-2288416				PHC Subsidiary Holdings, LLC	TX	NI A	United HealthCare Services, Inc	Ownership		UnitedHealth Group Incorporated	.	
							Physician Alliance of the Rockies, LLC	CO	NI A	New West Physicians, Inc	Ownership		UnitedHealth Group Incorporated		
										North American Medical Management -	1			1	
			80-0654665				Physician Care Partners, Inc.	IL	NI A	Illinois, Inc.	Ownership		UnitedHealth Group Incorporated		
0707 Un	itedHealth Group Incorporated		04-3677255				Physicians Health Choice of Texas, LLC	TX	IA	PHC Subsidiary Holdings, LLC	Ownership		UnitedHealth Group Incorporated		
	· ·		52-1162824				Physicians Health Plan of Maryland, Inc	MD	NIA	United HealthCare Services, Inc.	Ownership		UnitedHealth Group Incorporated		
										Bakersfield Physicians Plaza Surgical					
		00000	45-4916946				Physicians Plaza Holdings, LLC	DE	NIA	Center. L.P.	Ownership	100.000	UnitedHealth Group Incorporated		
										Amil Assistência Médica Internacional S.A.					
		00000	98-1388873				Plano de Saúde Ana Costa Ltda.	BRA	NIA		Ownership	100,000	UnitedHealth Group Incorporated		
			30 1000070				Plus One Health Management Puerto Rico, Inc				owner amp		on tealearth droup meerporated		
		00000	66-0742844				Thus one nearth management rue to mico, mic		NIA	Plus One Holdings, Inc.	Ownership	100,000	UnitedHealth Group Incorporated		
			13-3613705				Plus One Holdings, Inc.		NIA	OptumHealth Care Solutions, LLC	Ownership		UnitedHealth Group Incorporated		
			80-0670247				PMI Acquisition, LLC	DE	NIA.	Progressive Solutions, LLC	Ownership		UnitedHealth Group Incorporated		
			27-0920536				PMSI Holdco II, LLC	DE	NIA	P2 Lower Acquisition, LLC	Ownership		UnitedHealth Group Incorporated		
			27-0920536				PMSI Holdico II, LLC PMSI Holdinas. LLC	DE DE	NIA NIA	PZ Lower Acquisition, LLC	Ownership		UnitedHealth Group Incorporated		
			59-3166848				PMSI Settlement Solutions, LLC	FL	NIA	PMSI Holdings, LLC	Ownership		UnitedHealth Group Incorporated		
		00000	56-2422696				PMSI, LLC	FL	NI A	PMSI Holdings, LLC	Ownership		UnitedHealth Group Incorporated		
							Polar II Fundo de Investimento em			UnitedHealthcare International IV S.á r.I.					
			98-1083164				Participações Multiestrategia	BRA	NIA		Ownership		UnitedHealth Group Incorporated		
			47-5563848				Polo Holdco, LLC	DE	NI A	Collaborative Care Holdings, LLC	Ownership		UnitedHealth Group Incorporated		11
			46-5415205				POMCO Network, Inc.	NY	NIA	POMCO, Inc	Ownership		UnitedHealth Group Incorporated		
			65-0392785				POMCO of Florida Ltd., Inc	FL	NI A	UMR, Inc	Ownership		UnitedHealth Group Incorporated		
			46-2975338				POMCO West, Inc	DE	NI A	POMCO, Inc	Ownership		UnitedHealth Group Incorporated	.	
			15-0581348				POMCO, Inc.	NY	NI A	UMR, Inc	Ownership		UnitedHealth Group Incorporated		
			45-0482796				Pomcoplus, LLC	NY	NI A	UMR, Inc	Ownership		UnitedHealth Group Incorporated	.	
			33-0261822				Pomerado Outpatient Surgical Center, Inc	CA	NI A	ASC Network, LLC	Ownership		UnitedHealth Group Incorporated		
			33-0752699				Pomerado Outpatient Surgical Center, L.P.	CA	NI A	Pomerado Outpatient Surgical Center, Inc.	Ownership		UnitedHealth Group Incorporated		
			65-0683927				Preferred Care Partners Holding, Corp.		NI A.	United HealthCare Services, Inc.	Ownership.		UnitedHealth Group Incorporated		
			26-1845018				Preferred Care Partners Medical Group, Inc.		NIA	Preferred Care Partners Holding, Corp	Ownership		UnitedHealth Group Incorporated		
0707 Un	nitedHealth Group Incorporated		65-0885893				Preferred Care Partners. Inc.	FL	IA	Preferred Care Partners Holding, Corp.	Ownership		UnitedHealth Group Incorporated		
			75-3265059				Premier Choice ACO. Inc.	CA	NIA	PrimeCare Medical Network, Inc.	Ownership		UnitedHealth Group Incorporated		
			88-0253112				Prime Health, Inc.	NV	NIA	Sierra Health Services, Inc.	Ownership		UnitedHealth Group Incorporated		
			33-0607478				PrimeCare Medical Network. Inc.	CA	IA	NAMM Holdings, Inc.	Ownership		UnitedHealth Group Incorporated		
			87-0757397				PrimeCare of Citrus Valley. Inc.	CA		PrimeCare Medical Network. Inc.	Ownership		UnitedHealth Group Incorporated		30
			33-0674407				PrimeCare of Corona. Inc.		NIA	PrimeCare Medical Network, Inc.	Ownership				
								CA					UnitedHealth Group Incorporated	·	
			33-0674401				PrimeCare of Hemet Valley, Inc.	CA	NIA	PrimeCare Medical Network, Inc.	Ownership		UnitedHealth Group Incorporated		
			33-0674408				PrimeCare of Inland Valley, Inc.	CA	NI A	PrimeCare Medical Network, Inc.	Ownership		UnitedHealth Group Incorporated	-	
			33-0674402				PrimeCare of Moreno Valley, Inc.	CA	NIA	PrimeCare Medical Network, Inc.	Ownership		UnitedHealth Group Incorporated		
			33-0674400				PrimeCare of Redlands, Inc.	CA	NI A	PrimeCare Medical Network, Inc.	Ownership		UnitedHealth Group Incorporated		
		00000	33-0674404	1	1	1	PrimeCare of Riverside, Inc.		NIA	PrimeCare Medical Network, Inc.	Ownership	100.000	UnitedHealth Group Incorporated	1	1
		00000	14-1915328				PrimeCare of San Bernardino. Inc.	CA CA	NIA	PrimeCare Medical Network, Inc.	Ownership		UnitedHealth Group Incorporated		

1	2	3	4	5	6	7	8	9	10	11	12	13	14	15	16
	2	3	4	5	0	1	0	9	10	11		13	14	15	10
											Туре	It			
											of Control	Control			
											(Ownership,	is		ls an	
						Name of Securities			Relation-		Board,	Owner-		SCA	
								- ·							
						Exchange		Domi-	ship		Management,	ship		Filing	
		NAIC				if Publicly Traded	Names of	ciliary	to		Attorney-in-Fact,	Provide		Re-	
Group		Company	ID	Federal		(U.Ś. or	Parent, Subsidiaries	Loca-	Reporting	Directly Controlled by	Influence.	Percen-	Ultimate Controlling	auired?	?
Code	Group Name	Code	Number	RSSD	CIK	International)	Or Affiliates	tion	Entity	(Name of Entity/Person)	Other)	tage	Entity(ies)/Person(s)	(Y/N)	
Coue	Cloup Name	00000		ROOD	OIN	international)			NIA	PrimeCare Medical Network, Inc.	,	100,000		(1/1)	
			33-0698439				PrimeCare of Sun City, Inc.	CA			Ownership		UnitedHealth Group Incorporated		
		00000	33-0674409				PrimeCare of Temecula, Inc	CA	NI A	PrimeCare Medical Network, Inc.	Ownership		UnitedHealth Group Incorporated		
			14-1873402				Procura Management, Inc	DE	NIA	Healthcare Solutions, Inc	Ownership	100.000	UnitedHealth Group Incorporated		
			27-4371197				Progressive Enterprises Holdings, Inc.	DE	NI A	OptumRx, Inc	Ownership		UnitedHealth Group Incorporated		
			31-1192384				Progressive Medical, LLC	OH	NIA	PMI Acquisition, LLC	Ownership	100.000	UnitedHealth Group Incorporated		
			90-0642980				Progressive Solutions, LLC	DE	NIA	P2 Lower Acquisition, LLC	Ownership	100.000	UnitedHealth Group Incorporated		
			32-0229091				ProHEALTH Fitness of Lake Success, LLC	NY	NIA	ProHEALTH Medical Management, LLC	Ownership	82.620	UnitedHealth Group Incorporated		11
			47-1049961				ProHEALTH Medical Management, LLC	DE		Collaborative Care Holdings, LLC	Ownership	80.000	UnitedHealth Group Incorporated		
			47-1049961				ProHealth Physicians ACO. LLC						UnitedHealth Group Incorporated		
										ProHealth Physicians, Inc.	Ownership	100.000			
			06-1446075				ProHealth Physicians, Inc.	CT		Polo Holdco, LLC	Ownership		UnitedHealth Group Incorporated		
			32-0455430				ProHealth Proton Center Management, LLC	DE	NI A	ProHEALTH Medical Management, LLC	Ownership	100.000	UnitedHealth Group Incorporated		
			93-1068319				Pueblo-SCA Surgery Center, LLC	DE	NI A	SC Affiliates, LLC	Ownership		UnitedHealth Group Incorporated		
		00000	52-2016292				Quality Software Services, Inc.	MD	NI A	OptumInsight, Inc.	Ownership	100.000	UnitedHealth Group Incorporated		
L			35-2493256				Rally Health. Inc.	DE	NIA	Optum Digital Health Holdings, LLC	Ownership	100.000	UnitedHealth Group Incorporated		
			80-0947972				Real Appeal. Inc.	DE		UnitedHealth Group Ventures, LLC	Ownership	98.000	UnitedHealth Group Incorporated		27
			94-3115625				Redlands Ambulatory Surgery Center	CA	NIA	Redlands-SCA Surgery Centers, Inc.	Ownership		UnitedHealth Group Incorporated		1
			94-3115627						NIA	SC Affiliates, LLC	Ownership	100.000	United learth or oup incorporated		
							Redlands-SCA Surgery Centers, Inc.	CA					UnitedHealth Group Incorporated		
		00000	32-0500242				Riverside Medical Management, LLC	DE	NI A	ProHEALTH Medical Management, LLC	Ownership		UnitedHealth Group Incorporated		
							Rocky Mountain Health Maintenance								
0707 United	Health Group Incorporated	95482	84-0614905				Organization, Incorporated	CO	IA	United HealthCare Services, Inc.	Ownership	100.000	UnitedHealth Group Incorporated		
							Rocky Mountain Health Management Corporation			Rocky Mountain Health Maintenance					
		00000	84-1009248				· · · · · · · · · · · · · · · · · · ·	CO	NIA	Organization, Incorporated	Ownership	100.000	UnitedHealth Group Incorporated		
										Rocky Mountain Health Maintenance					
0707 United	ealth Group Incorporated	47004	84-1224718				Rocky Mountain HealthCare Options, Inc	CO	14	Organization, Incorporated	Ownership	100.000	UnitedHealth Group Incorporated		
			74-2462470				Salem Surgery Center, LLC		NIA	Surgicare of Salem, LLC	Ownership	51.000	UnitedHealth Group Incorporated		1
			45-2219585		0001522802		Salveo Specialty Pharmacy, Inc.		NIA	OptumRx Administrative Services, LLC		100.000	UnitedHealth Group Incorporated		
			40-22 19080		0001522802						Ownership				
		00000					Santa Helena Assistência Médica S.A	BRA	NI A	Elual Participações S.A.	Ownership		UnitedHealth Group Incorporated		
										Amil Assistência Médica Internacional S.A.					
		00000					Santa Helena Assistência Médica S.A	BRA	NI A		Ownership		UnitedHealth Group Incorporated		
										Amil Assistência Médica Internacional S.A.					
							Santos Administração e Participações S.A	BRA	NIA		Ownership	100.000	UnitedHealth Group Incorporated		
			62-1149229				SC Affiliates. LLC	DE	NIA	Surgical Care Affiliates, LLC	Ownership	100.000	UnitedHealth Group Incorporated		
			47-5537316				SCA Athens, LLC		NIA	SC Affiliates, LLC	Ownership.		UnitedHealth Group Incorporated		
			47-5014406				SCA Austin Holdings, LLC		NIA	SC Affiliates, LLC	Ownership	100.000	UnitedHealth Group Incorporated		
			47-5051685				SCA Austin Medical Center Holdings, LLC	DE		SCA Austin Holdings, LLC	Ownership		UnitedHealth Group Incorporated		
			45-4230864				SCA BOSC Holdings, LLC	DE		National Surgery Centers, LLC	Ownership	25.000	UnitedHealth Group Incorporated		
			45-4230864				SCA BOSC Holdings, LLC	DE		SC Affiliates, LLC	Ownership		UnitedHealth Group Incorporated		
			45-4230864				SCA BOSC Holdings, LLC	DE	NI A	SunSurgery, LLC	Ownership		UnitedHealth Group Incorporated		
			45-4230864				SCA BOSC Holdings, LLC	DE	NI A	Surgery Center Holding, LLC	Ownership		UnitedHealth Group Incorporated		
			47-2110605				SCA California Surgical Holdings, LLC	DE	NI A	National Surgery Centers, LLC	Ownership	100.000	UnitedHealth Group Incorporated		
			47-3916468				SCA Capital, LLC	DE		Surgical Care Affiliates, LLC	Ownership	100.000	UnitedHealth Group Incorporated		
			47-5030792				SCA Cedar Park Holdings. LLC	DE		SCA Austin Holdings, LLC	Ownership	100.000	UnitedHealth Group Incorporated		
			04-3170801				SCA Danbury Surgical Center, LLC		NIA	SunSurgery, LLC	Ownership	100.000	UnitedHealth Group Incorporated		
			62-1535981				SCA Development, LLC	DE	NI A	SC Affiliates, LLC	Ownership	100.000	UnitedHealth Group Incorporated		
			98-1372069				SCA eCode Solutions Private Limited	IND	NI A	eCode Solutions, LLC	Ownership	100.000	UnitedHealth Group Incorporated		
			45-4230987				SCA EHSC Holdings, LLC	DE	NI A	National Surgery Centers, LLC	Ownership		UnitedHealth Group Incorporated		
			45-4230987				SCA EHSC Holdings, LLC	DE	NI A	SC Affiliates, LLC	Ownership		UnitedHealth Group Incorporated		
			45-4230987			·	SCA EHSC Holdings, LLC	DE	NI A	SunSurgery, LLC	Ownership	25.000	UnitedHealth Group Incorporated		
			45-4230987				SCA EHSC Holdings, LLC	DE		Surgery Center Holding, LLC	Ownership	25.000	UnitedHealth Group Incorporated		
			47-5512838				SCA EMASC Holdings, LLC			National Surgery Centers, LLC	Ownership		UnitedHealth Group Incorporated		
			47-5512838						NIA						
							SCA EWASC Holdings, LLC			SC Affiliates, LLC	Ownership		UnitedHealth Group Incorporated		
			47-5512838				SCA EWASC Holdings, LLC	DE	NI A	SunSurgery, LLC	Ownership		UnitedHealth Group Incorporated		
		00000	47-5512838				SCA EWASC Holdings, LLC	DE	NIA	Surgery Center Holding, LLC	Ownership	25.000	UnitedHealth Group Incorporated	1	1
			47-5064834				SCA Hays Holdings, LLC	DE	NIA	SCA Austin Holdings, LLC	Ownership	100.000	UnitedHealth Group Incorporated		

· · ·	-	-				-		-	-							
1	2	3	4	5	6	7	8	9	10	11	12	13	1	14	15	16
											Type	lf				
											of Control	Control	1			
											(Ownership,	is	1		ls an	
									Datara				1			
						Name of Securities			Relation-		Board,	Owner-	1		SCA	
						Exchange		Domi-	ship		Management,	ship	1		Filing	
		NAIC				if Publicly Traded	Names of	ciliary	to		Attorney-in-Fact,	Provide	1		Re-	
Group		Company	ID	Federal		(U.S. or	Parent, Subsidiaries	Loca-	Reporting	Directly Controlled by	Influence.	Percen-	L Iltimat	e Controlling	auired?	2
Code	Group Name	Code	Number	RSSD	СІК	International)	Or Affiliates	tion	Entity	(Name of Entity/Person)	Other)	tage		es)/Person(s)	(Y/N)	
Code	Group Name			K99D	CIK	international)									(T/N)	
		00000	. 36-4869243				SCA HoldCo, Inc	DE	NI A	Collaborative Care Holdings, LLC	Ownership		UnitedHealth Grou			
		00000	. 27-1664837				SCA Holding Company, Inc	DE	NI A	SCA Surgery Holdings, LLC	Ownership		UnitedHealth Grou			
			35-2442147				SCA Idaho Holdings, LLC	DE	NIA	National Surgery Centers, LLC	Ownership		UnitedHealth Grou	up Incorporated		
			45-4240475				SCA IEC Holdings, LLC	DE	NIA	National Surgery Centers, LLC	Ownership	25.000	UnitedHealth Grou	up Incorporated		
			45-4240475				SCA IEC Holdings, LLC	DE	NIA	SC Affiliates, LLC	Ownership		UnitedHealth Grou			
			45-4240475				SCA IEC Holdings, LLC		NIA	SunSurgery, LLC	Ownership		UnitedHealth Grou			
			45-4240475				SCA IEC Holdings, LLC	DE	NIA	Surgery Center Holding, LLC	Ownership		UnitedHealth Grou			
			45-2684108				SCA Indiana Holdings, LLC	DE	NIA	National Surgery Centers, LLC	Ownership		UnitedHealth Grou			
		00000	45-2684108				SCA Indiana Holdings, LLC	DE	NIA	SC Affiliates, LLC	Ownership		UnitedHealth Grou			
		00000	45-2684108				SCA Indiana Holdings, LLC	DE	NI A	SunSurgery, LLC	Ownership		UnitedHealth Grou			
			45-2684108				SCA Indiana Holdings, LLC	DE	NI A	Surgery Center Holding, LLC	Ownership		UnitedHealth Grou			
							SCA Nashville Surgery Center, L.L.C.	TN	NI A	Nashville-SCA Surgery Centers, Inc	Ownership		UnitedHealth Grou			
		00000					SCA Nashville Surgery Center, L.L.C.	TN	NI A	SC Affiliates, LLC	Ownership		UnitedHealth Grou			
		00000	62-1505276				SCA of Clarksville, Inc.	TN	NIA	Surgical Health, LLC	Ownership.		UnitedHealth Grou			
			27-1707364				SCA Pacific Holdings, Inc.	CA	NI A	SC Affiliates, LLC	Ownership		UnitedHealth Grou			
			46-1686425				SCA Pennsylvania Holdings, LLC	DE	NIA	Surgery Center Holding, LLC	Ownership		UnitedHealth Grou			
			. 40-1000423						NIA	Surgery center horunig, LLC	owner sin p			p moorporated		
							SCA Premier Surgery Center of Louisville,					100.000				
		00000	72-1386840					DE	NI A	SC Affiliates, LLC	Ownership		UnitedHealth Grou			
		00000	45-4252645				SCA ROCS Holdings, LLC	DE	NI A	National Surgery Centers, LLC	Ownership		UnitedHealth Grou			
		00000	45-4252645				SCA ROCS Holdings, LLC	DE	NIA	SC Affiliates, LLC	Ownership		UnitedHealth Grou			
		00000	45-4252645				SCA ROCS Holdings, LLC	DE	NI A	SunSurgery, LLC	Ownership		UnitedHealth Grou	up Incorporated		
		00000	45-4252645				SCA ROCS Holdings, LLC	DE	NIA	Surgery Center Holding, LLC	Ownership		UnitedHealth Grou			
			47-4928368				SCA Southwestern PA. LLC	DE	NIA	SC Affiliates, LLC	Ownership		UnitedHealth Grou			
			47-3165040				SCA Specialists of Florida, LLC		NIA	SCA Surgery Holdings, LLC	Ownership		UnitedHealth Grou			
			46-4898819				SCA SSC Holdings, LLC		NIA	National Surgery Centers, LLC	Ownership		UnitedHealth Grou			
			46-4898819				SCA SSC Holdings, LLC	DE	NIA	SC Affiliates, LLC	Ownership		UnitedHealth Grou			
		00000	46-4898819				SCA SSC Holdings, LLC	DE	NI A	SunSurgery, LLC	Ownership		UnitedHealth Grou			
			46-4898819				SCA SSC Holdings, LLC	DE	NI A	Surgery Center Holding, LLC	Ownership		UnitedHealth Grou			
		00000	45-4266502				SCA SSSC Holdings, LLC	DE		National Surgery Centers, LLC	Ownership		UnitedHealth Grou			
			45-4266502				SCA SSSC Holdings, LLC	DE	NIA	SC Affiliates, LLC	Ownership		UnitedHealth Grou	up Incorporated		
		00000	45-4266502				SCA SSSC Holdings, LLC	DE	NIA	SunSurgery, LLC	Ownership	25.000	UnitedHealth Grou	up Incorporated		
		00000	45-4266502				SCA SSSC Holdings, LLC	DE	NIA	Surgery Center Holding, LLC	Ownership		UnitedHealth Grou			
			47-5038680				SCA Stonegate Holdings, LLC	DE	NIA	SCA Austin Holdings, LLC	Ownership.		UnitedHealth Grou			
			63-1286887				SCA Surgery Center of Cullman, LLC		NIA	SC Affiliates, LLC	Ownership		UnitedHealth Grou			
			. 00-1200007				SCA Surgery Centers, LLC	DE	NIA	National Surgery Centers, LLC	Ownership		UnitedHealth Grou			
		00000	26-2602268					DE								
							SCA Surgery Holdings, LLC		NIA	Surgical Care Affiliates, LLC	Ownership		UnitedHealth Grou			
		00000	. 75-2501088				SCA Surgicare of Laguna Hills, LLC	DE	NI A	Surgery Center Holding, LLC	Ownership		UnitedHealth Grou			
		00000	27-2096767				SCA Teammate Support Network	AL	NI A	Surgical Care Affiliates, LLC	Ownership		UnitedHealth Grou			
		00000	. 47-1807383				SCA-Alliance, LLC	DE	NI A	SCA Surgery Holdings, LLC	Ownership		UnitedHealth Grou			
		00000	62-1530120				SCA-Blue Ridge, LLC	DE	NI A	SC Affiliates, LLC	Ownership		UnitedHealth Grou	up Incorporated		
			47-1535510				SCA-Central Florida, LLC		NIA	SC Affiliates, LLC	Ownership		UnitedHealth Grou			
			58-1709758				SCA-Charleston, LLC	DE	NI A	SCA Surgery Holdings, LLC	Ownership		UnitedHealth Grou			
			81-3301058	1			SCA-Chevy Chase, LLC	DE	NIA	SC Affiliates, LLC	Ownership		UnitedHealth Grou			
			62-1516306				SCA-Citrus, Inc.		NIA	SC Affiliates, LLC	Ownership		UnitedHealth Grou			
			93-1047471				SCA-Colorado Springs, LLC	DE	NIA NIA		Ownership Ownership					
		00000								SC Affiliates, LLC			UnitedHealth Grou			
		00000	47-4028383				SCA-Davenport, LLC	DE	NI A	SC Affiliates, LLC	Ownership		UnitedHealth Grou			
		00000	. 81-1594261				SCA-Dublin, LLC	DE	NI A	SC Affiliates, LLC	Ownership		UnitedHealth Grou			
		00000	81-3301305				SCA-Encinitas, Inc	DE	NI A	Surgical Health, LLC	Ownership		UnitedHealth Grou			
			62-1541235				SCA-Eugene, Inc.	TN	NIA	SC Affiliates, LLC	Ownership		UnitedHealth Grou	up Incorporated		
1 7			62-1551099				SCA-Florence, LLC	DE	NIA	SC Affiliates, LLC	Ownership		UnitedHealth Grou			
			93-1067967				SCA-Fort Collins, Inc.		NIA	SC Affiliates, LLC	Ownership		UnitedHealth Grou			
			62-1502719				SCA-Fort Walton, Inc.	TN	NIA	SC Affiliates, LLC	Ownership		UnitedHealth Grou			
		00000	47-3641516				SCA-Fort warton, Inc.	DE	NIA	SC Affiliates, LLC	Ownership		UnitedHealth Grou			
			147-0041010	1	1	1	JOUNTELAUNTIEL LLU			TOU ATTITUTES. LLU	TOWNELSHID		, uniteu⊓earth Grot	ap incorporated		
		00000	81-2727879				SCA-Frederick. LLC	DE		SC Affiliates, LLC	Ownership		UnitedHealth Grou			1

		-							-						
1	2	3	4	5	6	7	8	9	10	11	12	13	14	15	16
											Type	lf			
											of Control	Control			
														1	
											(Ownership,	is		ls an	
						Name of Securities			Relation-		Board,	Owner-		SCA	
						Exchange		Domi-	ship		Management,	ship		Filing	
		NAIC				if Publicly Traded	Names of	ciliary	to		Attorney-in-Fact,	Provide		Re-	
Group		Company	ID	Federal		(U.S. or	Parent, Subsidiaries	Loca-	Reporting	Directly Controlled by	Influence.	Percen-	Ultimate Controlling	auired?	,
	One News														
Code	Group Name	Code	Number	RSSD	CIK	International)	Or Affiliates	tion	Entity	(Name of Entity/Person)	Other)	tage	Entity(ies)/Person(s)	(Y/N)	
		00000	62-1547690				SCA-Gainesville, LLC	DE	NI A	SC Affiliates, LLC	Ownership		UnitedHealth Group Incorporated		
			81-1956407				SCA-Gladiolus, LLC	DE	NI A	SC Affiliates, LLC	Ownership		UnitedHealth Group Incorporated		
			81-2376695				SCA-Grove Place, LLC	DE	NIA	SC Affiliates, LLC	Ownership		UnitedHealth Group Incorporated		
		00000	47-3466283			ş	SCA-Hagerstown, LLC	DE	NI A	SC Affiliates, LLC	Ownership	100.000	UnitedHealth Group Incorporated		
		00000	81-4605501				SCA-Hamden. LLC	DE	NIA	SC Affiliates, LLC	Ownership		UnitedHealth Group Incorporated		
			47-5229514				SCA-Hilton Head. LLC	SC	NIA	SC Affiliates. LLC	Ownership.		UnitedHealth Group Incorporated		
			62-1506650				SCA-Honolulu, LLC		NIA	SC Affiliates, LLC	Ownership		UnitedHealth Group Incorporated		
			81-3445356				SCA-Houston Executive. LLC								
									NIA	SCA Pacific Holdings, Inc.	Ownership		UnitedHealth Group Incorporated		
		00000	81-4905342				SCAI Holdings, LLC	DE	NIA	Collaborative Care Holdings, LLC	Ownership		UnitedHealth Group Incorporated		
		00000	81-1666861				SCA-IIIinois, LLC	DE	NI A	SCA Surgery Holdings, LLC	Ownership		UnitedHealth Group Incorporated		
		00000	81-4292506				SCA-Main Street, LLC	DE	NI A	SC Affiliates, LLC	Ownership		UnitedHealth Group Incorporated		
			47-1751165				SCA-Marina Del Ray LLC	FL	NI A	SC Affiliates, LLC	Ownership		UnitedHealth Group Incorporated		
		00000	62-1184188				SCA-Mecklenburg Development Corp.	NC	NI A	SC Affiliates, LLC	Ownership	100.000	UnitedHealth Group Incorporated		
		00000	81-1771410				SCA-Merritt. LLC	DE	NIA	SC Affiliates, LLC	Ownership.		UnitedHealth Group Incorporated		
			80-0070617				SCA-Mobile. LLC	DE	NIA	SC Affiliates. LLC	Ownership		UnitedHealth Group Incorporated		
			81-1320467				SCA-Mokena Properties, LLC	DE	NIA	SCA-Mokena, LLC	Ownership		UnitedHealth Group Incorporated		
			81-1065674				SCA-Mokena, LLC	DE	NIA	SC Affiliates. LLC	Ownership		UnitedHealth Group Incorporated		
		00000	62-1506655				SCA-Mt. Pleasant, LLC	DE	NI A	SC Affiliates, LLC	Ownership		UnitedHealth Group Incorporated		
		00000	81-2850365				SCA-Naperville, LLC	DE	NI A	SC Affiliates, LLC	Ownership		UnitedHealth Group Incorporated		
		00000	81-1347328				SCA-ND VBP, Inc.	DE	NI A	SC Affiliates, LLC	Ownership		UnitedHealth Group Incorporated		
		00000	47-4418919				SCA-New Jersey, LLC	DE	NI A	SC Affiliates, LLC	Ownership		UnitedHealth Group Incorporated		
			47-1760663			۶	SCA-Newport Beach, LLC	CA	NIA	SC Affiliates, LLC	Ownership		UnitedHealth Group Incorporated		
			62-1589343				SCA-Northeast Georgia Health, LLC	TN	NI A	SCA-Gainesville, LLC	Ownership		UnitedHealth Group Incorporated		
		00000	62-1538850				SCA-Paoli, LLC	DE.	NIA	SC Affiliates. LLC	Ownership		UnitedHealth Group Incorporated		
			47-2785908				SCA-Phoenix, LLC		NIA	SC Affiliates, LLC	Ownership		UnitedHealth Group Incorporated		
			81-4304317				SCA-Fiver Valley, LLC	DE	NIA						
		00000								SC Affiliates, LLC	Ownership		UnitedHealth Group Incorporated		
		00000	47-1647512				SCA-Rockville, LLC	FL	NI A	SC Affiliates, LLC	Ownership		UnitedHealth Group Incorporated		
		00000	81-2963561				SCA-San Diego, Inc	DE	NI A	Surgical Health, LLC	Ownership		UnitedHealth Group Incorporated		
		00000	94-3138088				SCA-San Luis Obispo, LLC	DE	NI A	SC Affiliates, LLC	Ownership		UnitedHealth Group Incorporated		
			47-1685878			S	SCA-Sand Lake, LLC	FL	NIA	SC Affiliates, LLC	Ownership	100.000	UnitedHealth Group Incorporated		
			88-0185362			5	SCA-Santa Rosa. Inc.	NV	NI A	SC Affiliates. LLC	Ownership	100.000	UnitedHealth Group Incorporated		
			62-1179532			ę	SCA-Shelby Development Corp.		NIA	SC Affiliates, LLC	Ownership	100,000	UnitedHealth Group Incorporated		
			81-3300613				SCA-Somerset. LLC	DE	NIA	SCA Surgery Holdings, LLC	Ownership		UnitedHealth Group Incorporated		
			22-3117714				SCA-South Jersey, LLC	DE	NIA	SC Affiliates, LLC	Ownership		UnitedHealth Group Incorporated		
										National Surgery Centers-Santa Monica, LLC					
		00000	20-3148262	1			SCA-Sovereign Santa Monica, LLC	DE.	NIA	mational ourgery centers-oanta monica, LLC	Ownership	100.000	UnitedHealth Group Incorporated		1
		00000	47-2676325				SCA-Sparta, LLC	DE	NIA	SC Affiliates, LLC	Ownership		UnitedHealth Group Incorporated		
		00000	47-4106989				SCA-St. Louis, LLC	MO	NI A	Surgical Health, LLC	Ownership		UnitedHealth Group Incorporated		
		00000	47-2890788				SCA-Wilson, LLC	DE	NI A	SCA Surgery Holdings, LLC	Ownership		UnitedHealth Group Incorporated		
		00000	81-1159878				SCA-Winchester, LLC	DE	NI A	SC Affiliates, LLC	Ownership		UnitedHealth Group Incorporated		
			62-1525777			۶	SCA-Winter Park, Inc.	TN	NI A	SC Affiliates, LLC	Ownership.	100.000	UnitedHealth Group Incorporated		
			27-2635371				SCP Specialty Infusion, LLC	DE	NIA	BriovaRx Infusion Services, Inc.	Ownership		UnitedHealth Group Incorporated		
			88-0492251			0	ScripNet, LLC	DE	NIA	Healthcare Solutions, Inc.	Ownership		UnitedHealth Group Incorporated		
			98-1097822				ScriptSwitch Limited	GBR	NIA	Optum UK Solutions Group Limited	Ownership		UnitedHealth Group Incorporated		
		00000	30-103/022			3		uph	NI A	Amil Assistência Médica Internacional S.A.	omiet 2111h		uniteureartin droup incorporated		
										Amii Assistencia Medica Internacional S.A.	A 11				
		00000	98-1202716			S S	Seisa Serviços Integrados de Saúde Ltda	BRA	NI A		Ownership		UnitedHealth Group Incorporated		
										Cemed Care - Empresa de Atendimento Clínico					
		00000	98-1202716				Seisa Serviços Integrados de Saúde Ltda	BRA	NI A	Geral Ltda	Ownership	0.00	UnitedHealth Group Incorporated		
					1	1				North American Medical Management -					1
			20-4763091				Senior Care Partners, Inc	IL	NI A	Illinois. Inc.	Ownership	100.000	UnitedHealth Group Incorporated		
		00000	27-1533951		0001487203		Serguinox Holdings LLC	DE	NIA	BriovaRx Infusion Services. Inc.	Ownership		UnitedHealth Group Incorporated		
			45-4233576				SharedClarity. LLC	DE	NIA	United HealthCare Services, Inc.	Ownership		UnitedHealth Group Incorporated		
			58-1978974				SHC Atlanta, LLC		NIA	Surgical Health, LLC	Ownership		UnitedHealth Group Incorporated		
		00000	58-2013443				SHC Austin. Inc.		NIA	Surgical Health, LLC	Ownership		UnitedHealth Group Incorporated		

1	2	3	4	5	6	7	8	9	10	11	12	13	14	15	16
	2	3	4	Э	0	1	0	9	10	11		lf	14	15	10
											Туре				
											of Control	Control			
											(Ownership,	is		ls an	
						Name of Securities			Relation-		Board,	Owner-		SCA	
						Exchange		Domi-	ship		Management,	ship		Filing	
		NAIC				if Publicly Traded	Names of	ciliary			Attorney-in-Fact,	Provide		Re-	
Group		Company	ID	Federal		(U.S. or	Parent, Subsidiaries	Loca-		Directly Controlled by	Influence,	Percen-	Ultimate Controlling	quired?	,
Code	Group Name	Code	Number	RSSD	СІК	International)	Or Affiliates	tion	Entity	(Name of Entity/Person)	Other)	tage	Entity(ies)/Person(s)	(Y/N)	*
Coue	Gloup Name		58-2062812	ROOD	OIX	international)	SHC Hawthorn, Inc.	IL	NIA	Surgical Health, LLC	Ownership		UnitedHealth Group Incorporated	(1/1)	+
			58-2101924				SHC Melbourne. Inc.	FL		Surgical Health, LLC	Ownership		UnitedHealth Group Incorporated		
		00000	62-1223273				Shelby Surgery Properties, Inc.	FL	NIA.	SC Affiliates, LLC	Ownership		UnitedHealth Group Incorporated		
							Sierra Health and Life Insurance Company,			SU ATTITIATES, LLU	owner simp		unitedhearth droup moorporated		
0707	UnitedHealth Group Incorporated		94-0734860				Inc.	NV.	IA	Sierra Health Services, Inc.	Ownership		UnitedHealth Group Incorporated		
	On teunearth droup moorporated		88-0200415		0000754009		Sierra Health Services, Inc	NV	NIA	UnitedHealthcare. Inc.	Ownership		UnitedHealth Group Incorporated		
		00000	88-0254322		0000754009		Sierra Health-Care Options. Inc.	NV	NIA	Sierra Health Services, Inc.	Ownership		UnitedHealth Group Incorporated		
			88-0385705				Sierra Home Medical Products. Inc.	NV	NIA	Sierra Health Services, Inc.	Ownership		UnitedHealth Group Incorporated		
			88-0264562				Sierra Nevada Administrators, Inc.	NV	NIA	Sierra Health Services, Inc.	Ownership		UnitedHealth Group Incorporated		
			20-8433398				Somerset Outpatient Surgery, L.L.C.	NJ		SCA-Somerset, LLC	Ownership		UnitedHealth Group Incorporated		
		00000	88-0201420				Southwest Medical Associates. Inc.	NV	NIA	Sierra Health Services. Inc.	Ownership		UnitedHealth Group Incorporated		
			38-2609888				Southwest Michigan Health Network Inc.	NV		UnitedHealthcare, Inc.	Ownership		UnitedHealth Group Incorporated		
		00000	36-4369359					MI	NIA NIA	SCA-Mokena, LLC	Ownership		UnitedHealth Group Incorporated		4
							Southwest Surgery Center, LLC Southwest Surgical Center of Bakersfield,	I b		Bakersfield Physicians Plaza Surgical	ownersnip		uniteunearth group incorporated		· · · · · · · · · · · · · · · · · · ·
			77-0458353				L.P.		NIA	Center, L.P.	Ownership		United Health Group Incompared		01
			75-2516426				Space Coast Surgery Center, Ltd.	FL	NIA NIA	SCA-Merritt, LLC	Ownership		UnitedHealth Group Incorporated UnitedHealth Group Incorporated		
			55-0790742						NIA NIA						
		00000 00000	41-1921983				Specialists in Urology Surgery Center, LLC	FL DE	NIA NIA	SCA Specialists of Florida, LLC United HealthCare Services, Inc.	Ownership Ownership		UnitedHealth Group Incorporated UnitedHealth Group Incorporated		1
							Specialty Benefits, LLC								
		00000	20-3412545				Specialty Surgical Center, LLC Spectera of New York, IPA, Inc.	NJ NY	NIA NIA	SCA-Sparta, LLC	Ownership		UnitedHealth Group Incorporated		
			71-0886811					NY MD		Spectera, Inc.	Ownership		UnitedHealth Group Incorporated		
		00000	52-1260282				Spectera, Inc.		NIA	Specialty Benefits, LLC	Ownership		UnitedHealth Group Incorporated		
							SPINETRACK 20/20 Inc.	CA	NIA	SCA-ND VBP, Inc.	Ownership		UnitedHealth Group Incorporated		
		00000	46-5587702				Sports and Spinal Physical Therapy, Inc	DC	NIA	Orthology, Inc.	Ownership Ownership		UnitedHealth Group Incorporated		
							Spotlite, Inc.	DE	NIA	Rally Health, Inc.		100.000	UnitedHealth Group Incorporated		
		00000	62-1770924				SRPS, LLC	DE	NI A	Progressive Solutions, LLC	Ownership		UnitedHealth Group Incorporated		
			41-1348916				St. Cloud Surgical Center, LLC	DE	NIA	Surgery Center Holding, LLC	Ownership		UnitedHealth Group Incorporated		
		00000	20-1211544				Stonegate Surgery Center, L.P.	TX DE	NIA	SCA Stonegate Holdings, LLC	Ownership		UnitedHealth Group Incorporated		
			. 06-1082848				SunSurgery, LLC		NIA	Surgical Care Affiliates, LLC	Ownership	100.000	UnitedHealth Group Incorporated		
			62-1739361				Surgery Center Holding, LLC	DE	NI A	Surgical Care Affiliates, LLC	Ownership		UnitedHealth Group Incorporated		
			45-0581955				Surgery Center of Athens, LLC	GA	NIA	Athens ASC Holdings, LLC	Ownership		UnitedHealth Group Incorporated		
			62-1509341				Surgery Center of Boca Raton, Inc.	FL	NIA	Surgical Health, LLC	Ownership Ownership		UnitedHealth Group Incorporated		
			62-1506370				Surgery Center of Clarksville, L.P.	TN	NIA	SCA of Clarksville, Inc.			UnitedHealth Group Incorporated		
			63-1214140				Surgery Center of Colorado Springs, LLC	DE	NIA NIA	SC Affiliates, LLC	Ownership		UnitedHealth Group Incorporated		
		00000	42-1166764				Surgery Center of Des Moines, LLC	DE	NIA NIA	Surgery Center Holding, LLC SC Affiliates, LLC	Ownership		UnitedHealth Group Incorporated		
			72-1349752 62-1179537				Surgery Center of Easton, LLC	DE DE	NIA NIA	SC Affiliates, LLC SC Affiliates, LLC	Ownership		UnitedHealth Group Incorporated UnitedHealth Group Incorporated		
		00000	63-1231944				Surgery Center of Louisville, LLC Surgery Center of Maui, LLC	DE	NIA	SC Affiliates, LLC	Ownership		UnitedHealth Group Incorporated		
							Surgery Center of Maul, LLC Surgery Center of Muskogee, LLC	DE	NIA NIA	SC Affiliates, LLC SC Affiliates, LLC	Ownership		UnitedHealth Group Incorporated		
			. 11-3701564				Surgery Center of Rockville, L.L.C.	MD DE	NIA	SCA-Rockville, LLC	Ownership		UnitedHealth Group Incorporated		1
		00000 00000	63-1212214 63-1184216				Surgery Center of Southern Pines, LLC Surgery Center of Summerlin, LLC	DE	NIA NIA	Surgery Center Holding, LLC SC Affiliates, LLC	Ownership Ownership		UnitedHealth Group Incorporated UnitedHealth Group Incorporated		
									NIA NIA		Ownership				
							Surgery Center of Vero Beach, Inc.	TN	NIA NIA	Surgical Health, LLC SCA-Wilson, LLC	Ownership		UnitedHealth Group Incorporated		
							Surgery Center of Wilson, LLC						UnitedHealth Group Incorporated		1
		00000 00000	36-3562598 68-0282268				Surgery Centers of Des Moines, Ltd.	I A DE	NIA NIA	Surgery Center of Des Moines, LLC Surgical Care Affiliates, LLC	Ownership Ownership		UnitedHealth Group Incorporated UnitedHealth Group Incorporated		
							Surgery Centers-West Holdings, LLC		NI A	Surgical care Attillates, LLC	ownersnip		Unitedneatth Group Incorporated		
		00000	22 1107400				Surgical Care Affiliates Political Action	A1	NUA	Surgical Care Affiliates, LLC	Omerekiz	100,000	United last the Constant Incompared of		
							Committee	AL	NIA	SCAI Holdings. LLC	Ownership	100.000	UnitedHealth Group Incorporated		
		00000	46-2971080				Surgical Care Affiliates, LLC	DE DE	NIA NIA	SCAI Holdings, LLC SHC Melbourne. Inc.	Ownership		UnitedHealth Group Incorporated UnitedHealth Group Incorporated		
		00000					Surgical Care Partners of Melbourne, LLC		NIA	Smc weidourne, inc.	Ownership	68.327	Unitedmeaith Group Incorporated		
		00000	00.0700004				Surgical Center of South Jersey, Limited		ALL A	004 Quette Jana 11 C	0	F4 000			
			. 22-2709324				Partnership	NJ	NIA	SCA-South Jersey, LLC	Ownership		UnitedHealth Group Incorporated		
		00000	63-1138507				Surgical Center of Tuscaloosa Holdings, LLC .	AL	NIA	Surgical Care Affiliates, LLC	Ownership		UnitedHealth Group Incorporated		
		00000					Surgical Health of Orlando, Inc.	FL	NIA	Surgical Health, LLC	Ownership	100.000	UnitedHealth Group Incorporated		
				1	1		Surgical Health, LLC	DE	NIA	Surgical Care Affiliates, LLC	Ownership	100.000	UnitedHealth Group Incorporated		

1	2	3	4	5	6	7	8	9	10	11	12	13	14	15	16
•	2	U	-	0	0	,	e e e e e e e e e e e e e e e e e e e		10		Type	lf	17	10	10
							1								
							1				of Control	Control			
							1				(Ownership,	is		ls an	
						Name of Securities	1		Relation-		Board,	Owner-		SCA	
						Exchange	1	Domi-	ship		Management,	ship		Filing	1
		NAIC				if Publicly Traded	Names of	ciliary	to		Attorney-in-Fact,	Provide		Re-	
Group		Company	ID	Federal		(U.S. or	Parent, Subsidiaries	Loca-	Reporting	Directly Controlled by	Influence.	Percen-	Ultimate Controlling	auired	12
	One in Norma														
Code	Group Name	Code	Number	RSSD	CIK	International)	Or Affiliates	tion	Entity	(Name of Entity/Person)	Other)	tage	Entity(ies)/Person(s)	(Y/N)	/ <u>^</u>
			26-5429310				Surgical Holdings, Inc	DE	NIA	Surgical Care Affiliates, LLC	Ownership	100.000	_ UnitedHealth Group Incorporated		
			27-0168681				Surgical Hospital Holdings of Oklahoma, LLC .	DE	NI A	SCA Surgery Holdings, LLC	Ownership	100.000	. UnitedHealth Group Incorporated		
							1			Surgical Hospital Holdings of Oklahoma, LLC					
			73-1521890				Surgical Hospital of Oklahoma, L.L.C.	OK	NI A		Ownership		UnitedHealth Group Incorporated		1
		00000	75-2157730				Surgicare of Belleville, LLC	DE	NIA	Surgery Center Holding, LLC	Ownership	100.000	UnitedHealth Group Incorporated		
		00000	64-0629000				Surgicare of Jackson, LLC	DE	NIA	Surgery Center Holding, LLC	Ownership	100.000	UnitedHealth Group Incorporated		
			75-2287141				Surgicare of Joliet, Inc.	IL	NIA	Surgery Center Holding, LLC	Ownership	100.000	UnitedHealth Group Incorporated		
			75-2501191				Surgicare of La Veta, Inc.		NIA	Surgery Centers-West Holdings, LLC	Ownership	100.000	UnitedHealth Group Incorporated		
			41-1437636				Surgicare of Minneapolis, LLC		NIA	Surgery Center Holding, LLC	Ownership	100.000	UnitedHealth Group Incorporated		
			41-1624905				Surgicare of Minneapolis, Ltd.		NIA	Surgicare of Minneapolis, LLC	Ownership.		UnitedHealth Group Incorporated		
			75-2459713				Surgicare of Mobile, LLC		NIA.	Surgery Center Holding, LLC	Ownership	100.000	UnitedHealth Group Incorporated		
					'										
			75-2448926				Surgicare of Oceanside, Inc.	CA	NIA	Surgery Center Holding, LLC	Ownership	100.000	UnitedHealth Group Incorporated		
			75-2184730				Surgicare of Owensboro, LLC	DE	NIA	Surgery Center Holding, LLC	Ownership	100.000	UnitedHealth Group Incorporated		
			75-2200171				Surgicare of Salem, LLC			. Surgery Center Holding, LLC	Ownership	100.000	UnitedHealth Group Incorporated		
			95-3329855				Surgicenters of Southern California, Inc	CA	NI A	Surgery Center Holding, LLC	Ownership	100.000	. UnitedHealth Group Incorporated		
		00000					SXC Comet, LLC	DE	NIA	. OptumRx Administrative Services, LLC	Ownership	100.000	UnitedHealth Group Incorporated		
			46-1536748				Symphonix Health Holdings, LLC	DE	NI A	United HealthCare Services, Inc	Ownership	100.000	UnitedHealth Group Incorporated		
0707 Unite	edHealth Group Incorporated		38-2044243				Symphonix Health Insurance, Inc.	IL	IIA	Symphonix Health Holdings, LLC	Ownership	100.000	UnitedHealth Group Incorporated		
	· ·	00000	47-4751035				TeamMD Holdings, Inc.	DE	NI A	AmeriChoice Corporation	Ownership	100.000	UnitedHealth Group Incorporated		
			47-4850893				TeamMD Iowa, Inc.	DE	NIA	TeamMD Holdings, Inc.	Ownership	100.000	UnitedHealth Group Incorporated		
			35-2584893				TeamMD Physicians of Texas. Inc.	ТХ	NIA	TeamMD Holdings, Inc.	Ownership	100.000	UnitedHealth Group Incorporated	-	
			56-1970224		0001284028		The Lewin Group, Inc.	NC	NIA	Optum Public Sector Solutions, Inc.	Ownership	100.000	UnitedHealth Group Incorporated		
			72-1349755		0001201020		The Surgery Center of Easton, L.P.		NIA	Surgery Center of Easton, LLC	Ownership		UnitedHealth Group Incorporated		
			26-1479919				Thomas Johnson Surgery Center, LLC		NIA	SCA-Frederick. LLC	Ownership	60.000	UnitedHealth Group Incorporated		
			77-0367271				Thousand Oaks Endoscopy Center, LLC		NIA	Endoscopy Center Affiliates, Inc.	Ownership				!!
									NIA.						
			25-1825549				Three Rivers Holdings, Inc.	DE		AmeriChoice Corporation	Ownership	100.000	UnitedHealth Group Incorporated		
			63-1194203				Three Rivers Surgical Care, L.P.	TN	NIA	Muskogee Surgical Investors, LLC	Ownership		UnitedHealth Group Incorporated		
		00000	59-3143128				Tmesys, LLC	FL	NIA	PMSI Holdings, LLC	Ownership	100.000	_ UnitedHealth Group Incorporated		
							I			Esho — Empresa de Serviços Hospitalares					
			98-1287904				Topimagem Diagnóstico por Imagem Ltda	BRA	NI A	S.A	Ownership		. UnitedHealth Group Incorporated		11
			52-1431155				Travel Express Incorporated	MD	NI A	FrontierMEDEX, Inc.	Ownership	100.000	. UnitedHealth Group Incorporated		
			47-5088596				TriMed, LLC	UT	NI A	National MedTrans, LLC	Ownership	100.000	UnitedHealth Group Incorporated		
			94-3077084				U.S. Behavioral Health Plan, California	CA	IA	United Behavioral Health	Ownership	100.000	UnitedHealth Group Incorporated		
		00000	98-1388279				UHC Finance (Ireland) Unlimited Company	IRL	NI A	OptumRx, Inc.	Ownership	100.000	UnitedHealth Group Incorporated		
			98-1113428				UHC Global Health Services BC Ltd.		NI A	UnitedHealthcare Global Canada Limited	Ownership.		UnitedHealth Group Incorporated		
			41-1913059				UHC International Services, Inc.	DE	NI A	UnitedHealth Group Incorporated	Ownership	100.000	UnitedHealth Group Incorporated		
			95-2931460		0001225831		UHC of California	CA	IA	United HealthCare Services, Inc.	Ownership		UnitedHealth Group Incorporated		
							UHCFI LLC		NIA	OptumRx. Inc.	Ownership	100.000	UnitedHealth Group Incorporated	-	
			98-1372063				UHCG Holdings (Ireland) Limited	IRL	NIA	United HealthCare Services, Inc.	Ownership.	100.000	UnitedHealth Group Incorporated		
			98-1372064				UHCG Services (Ireland) Limited	IRL	NIA	UHCG Holdings (Ireland) Limited	Ownership		UnitedHealth Group Incorporated		
			00 1012004							Polar II Fundo de Investimento em	owner on p			-	
			98-1122490		1	1	UHG Brasil Participações S.A	BRA	NIA	Participacoes Multiestrategia	Ownership	100.000	UnitedHealth Group Incorporated		
			41-1921008						NIA			100.000			
							UHIC Holdings, Inc.	DE		United HealthCare Services, Inc.	Ownership		UnitedHealth Group Incorporated		
			39-1995276				UMR, Inc	DE		United HealthCare Services, Inc	Ownership	100.000	UnitedHealth Group Incorporated		
0707 Unite	edHealth Group Incorporated	91529	52-1996029				Unimerica Insurance Company		IA	. OptumHealth Holdings, LLC	Ownership	100.000	_ UnitedHealth Group Incorporated		
					1	1	Unimerica Life Insurance Company of New York		1			1			1
0707 Unite	edHealth Group Incorporated		01-0637149					NY	IA	UnitedHealthcare Insurance Company	Ownership	100.000	_ UnitedHealth Group Incorporated		
			25-1877716				Unison Administrative Services, LLC	PA	NI A	Three Rivers Holdings, Inc	Ownership	100.000	. UnitedHealth Group Incorporated		
		00000	20-5917714				Unison Health Plan of Delaware, Inc	DE	IA	Three Rivers Holdings, Inc.	Ownership	100.000	UnitedHealth Group Incorporated		
			94-2649097		1		United Behavioral Health	CA	NI A	OptumHealth Holdings, LLC	Ownership		UnitedHealth Group Incorporated		
							United Behavioral Health of New York, I.P.A.,								
			41-1868911	1	1	1	Inc.	., NY	NIA	United Behavioral Health	Ownership	100.000	UnitedHealth Group Incorporated	1	
			41-1941615				United Health Foundation		NIA	United Benavioral Hearth	Ownership	100.000	UnitedHealth Group Incorporated		
			41-1289245	3410132	0001310133		United HealthCare Services, Inc.			UnitedHealth Group Incorporated	Ownership	100.000	UnitedHealth Group Incorporated		
			41-1209240	3410132	000 13 10 133	L	United nearthoare bervices, Inc.	MN	jyur	Join teunearth group incorporated	owner stilp		Jonnieunearin Group Incorporated	<u></u>	

	2	3	4	5	0	1	0	9	10	11	12	13	14	15	16
								1	-		Turno	If			1
											Туре				
											of Control	Control			
'											(Ownership,	is		ls an	
						Name of Securities			Relation-		Board,	Owner-		SCA	
.						Exchange		Domi-	ship		Management,	ship		Filing	
		NAIC				if Publicly Traded	Names of	ciliary	to		Attorney-in-Fact,	Provide		Re-	
Group		Company	ID	Federal		(U.S. or	Parent, Subsidiaries	Loca-	Reporting	Directly Controlled by	Influence.	Percen-	Ultimate Controlling	auired?	2
Code	Crown Nama	Code	Number	RSSD	CIK	International)	Or Affiliates		Entity	(Name of Entity/Person)	Other)		Entity(ies)/Person(s)	(Y/N)	
Code	Group Name	Code	Indumber	R99D	CIK	international)		tion	Enuty	(Name of Entity/Person)	Otrier)	tage	Entity(les)/Person(s)	(1/N)	
							United Resource Networks IPA of New York,								
			30-0318238				Inc.	NY	NI A	OptumHealth Care Solutions, LLC	Ownership		UnitedHealth Group Incorporated		
			01-0538317				UnitedHealth Advisors, LLC	ME	NIA	United HealthCare Services, Inc	Ownership	100.000	UnitedHealth Group Incorporated		
			41-1321939	4665014	0000731766	New York Stock Exchange	UnitedHealth Group Incorporated	DE	UIP						
			98-1079826				UnitedHealth Group International GP	CYM	NIA	UnitedHealth Group Incorporated	Ownership	100.000	UnitedHealth Group Incorporated		
			98-1080118				UnitedHealth Group International L.P.	CYM	NI A	UnitedHealth Group International GP	Ownership		.UnitedHealth Group Incorporated		
			98-1080118				UnitedHealth Group International L.P	CYM	NIA	FMG Holdings, LLC	Ownership		_UnitedHealth Group Incorporated		40
			98-1080118				UnitedHealth Group International L.P	CYM	NI A	Hygeia Corporation	Ownership		.UnitedHealth Group Incorporated		
		00000	46-3311984				UnitedHealth Group Ventures, LLC	DE	NIA	UnitedHealth Group Incorporated	Ownership		UnitedHealth Group Incorporated		
			41-1917398				UnitedHealth International, Inc	DE	NI A	UnitedHealth Group Incorporated	Ownership		UnitedHealth Group Incorporated		
.							UnitedHealth Military & Veterans Services,					1			
			26-2574977				LLC	DE	NI A	United HealthCare Services, Inc	Ownership		UnitedHealth Group Incorporated		
		00000	98-0559902				UnitedHealth UK Limited	GBR	NI A	Optum Solutions UK Holdings Limited	Ownership	100.000	UnitedHealth Group Incorporated		
0707 Un	nitedHealth Group Incorporated		33-0115163		0001225840		UnitedHealthcare Benefits of Texas, Inc.	ТХ	IA	United HealthCare Services, Inc.	Ownership	100.000	UnitedHealth Group Incorporated		
							UnitedHealthcare Benefits Plan of California				·				
			47-3221444					CA	IA	United HealthCare Services, Inc.	Ownership	100.000	UnitedHealth Group Incorporated		
							UnitedHealthcare Community Plan of								
		00000	46-4348775				California, Inc.	CA	IA	United HealthCare Services, Inc.	Ownership	100.000	UnitedHealth Group Incorporated		
							UnitedHealthcare Community Plan of Georgia,				canol on p		en toulour in or oup moor per atou		
0707 Un	nitedHealth Group Incorporated	13168	26-2688274				Inc.	GA	IA	AmeriChoice Corporation	Ownership.	100,000	UnitedHealth Group Incorporated		
			20 2000211				UnitedHealthcare Community Plan of Ohio, Inc.				owner en p				
0707 Un	nitedHealth Group Incorporated	12323	56-2451429				office and are community rial of office, me.	0H	IA	Three Rivers Holdings, Inc.	Ownership	100.000	UnitedHealth Group Incorporated		
	integrication of oup integritica		00 2401420				UnitedHealthcare Community Plan of Texas,			nin de ninvers hordings, nie.	owner amp		on toulearth droup moorporated		
0707 Un	nitedHealth Group Incorporated		91-2008361				L.L.C.	ТХ	IA	Ovations, Inc.	Ownership	100.000	UnitedHealth Group Incorporated		
	nitedHealth Group Incorporated		38-3204052				UnitedHealthcare Community Plan. Inc.	I A	IIA	AmeriChoice Corporation	Ownership	100.000	UnitedHealth Group Incorporated		
	Inteunearth droup moorporated		30-3204032				UnitedHealthcare Consulting & Assistance				ownership		on teunearth droup incorporateu		
		00000	98-1200034				Service (Beijing) Co., Ltd.	CHN	NI A	UnitedHealthcare International B.V	Ownership	100.000	UnitedHealth Group Incorporated		
			98-1200034				UnitedHealthcare Europe S.á r.I.	LUX	NIA	UnitedHealthcare International S.á r.I.	Ownership	100.000	UnitedHealth Group Incorporated		
									NIA	UnitedHealthcare International B.V.					
		00000	98-1104429				UnitedHealthcare Global Canada Limited UnitedHealthcare Global Medical (UK) Limited	CAN	NIA	UnitedHealthcare International I B.V.	Ownership		UnitedHealth Group Incorporated		
			98-1029201				Unitedmeatthcare Giobal wedical (UK) Limited	GBR	NU A	UnitedHealthcare International B.V.	0	100.000	United to the Oness Incomented		
							In the discussion of the local states of the	IND	NI A		Ownership		UnitedHealth Group Incorporated		
			98-1099116				UnitedHealthcare India Private Limited		NIA	UnitedHealthcare International II B.V	Ownership		UnitedHealth Group Incorporated		
			98-1099116				UnitedHealthcare India Private Limited	IND CT	NIA	UnitedHealth International, Inc.	Ownership		.UnitedHealth Group Incorporated		
0707 Un	nitedHealth Group Incorporated		36-2739571				UnitedHealthcare Insurance Company		IA	UHIC Holdings, Inc.	Ownership	100.000	UnitedHealth Group Incorporated		
0707		00040	00.0000040				UnitedHealthcare Insurance Company of				a 11	100.000			
0707 Un	nitedHealth Group Incorporated		36-3800349				Illinois	IL	IA	UnitedHealthcare Insurance Company	Ownership	100.000	UnitedHealth Group Incorporated		
							UnitedHealthcare Insurance Company of New								
0707 Un	nitedHealth Group Incorporated	60093	11-3283886				York	NY	IA	UnitedHealthcare Insurance Company	Ownership		UnitedHealth Group Incorporated		
							UnitedHealthcare Insurance Company of the			UnitedHealthcare Services Company of the		1			
0707 Un	nitedHealth Group Incorporated		20-1902768				River Valley	IL	IA	River Valley, Inc	Ownership		UnitedHealth Group Incorporated		
			86-0618309				UnitedHealthcare Integrated Services, Inc	AZ	IA	Ovations, Inc.	Ownership	100.000	UnitedHealth Group Incorporated		
			41-1988797				UnitedHealthcare International Asia, LLC	DE		UnitedHealth Group Incorporated	Ownership		UnitedHealth Group Incorporated		
			98-1100512				UnitedHealthcare International B.V	NLD	NIA	UnitedHealth Group International L.P	Ownership		UnitedHealth Group Incorporated		
			98-1079595				UnitedHealthcare International S.á r.I	LUX	NI A	UnitedHealth Group International L.P	Ownership		UnitedHealth Group Incorporated		
			98-1100980				UnitedHealthcare International II B.V.	NLD	NI A	UnitedHealthcare Europe S.á r.I	Ownership		UnitedHealth Group Incorporated		
			98-1079459				UnitedHealthcare International II S.á r.I	LUX	NI A	UnitedHealthcare Europe S.á r.I	Ownership		UnitedHealth Group Incorporated		
			98-1340853				UnitedHealthcare International III B.V	NLD	NI A	UnitedHealthcare International II B.V	Ownership		UnitedHealth Group Incorporated		
		00000	98-1077436				UnitedHealthcare International III S.á r.l	LUX	NI A	UnitedHealthcare Europe S.á r.I	Ownership		UnitedHealth Group Incorporated		
.										UnitedHealthcare International II S.á r.I.		1			
		00000	98-1077436				UnitedHealthcare International III S.á r.I	LUX	NI A		Ownership		.UnitedHealth Group Incorporated		
			98-1372054				UnitedHealthcare International IV B.V.	NLD	NIA	UnitedHealthcare International V S.à r.l.	Ownership	_100.000	UnitedHealth Group Incorporated		
			98-1080926				UnitedHealthcare International IV S.á r.l	LUX.	NIA	UnitedHealthcare International III B.V.	Ownership	100.000	UnitedHealth Group Incorporated		[
			98-1387355				UnitedHealthcare International IX S.à r.I.	LUX	NIA	UHC Finance (Ireland) Unlimited Company	Ownership	100.000	UnitedHealth Group Incorporated		
			98-1257473				UnitedHealthcare International V S.á r.l.	LUX		Optum Services (Ireland) Limited	Ownership	100.000	UnitedHealth Group Incorporated	-	

									-						
1	2	3	4	5	6	7	8	9	10	11	12	13	14	15	16
											Type	lf			
											of Control	Control			
											(Ownership,	is		ls an	
						Name of Coourition			Deletion					SCA	
						Name of Securities		. .	Relation-		Board,	Owner-			
						Exchange		Domi-	ship		Management,	ship		Filing	
		NAIC				if Publicly Traded	Names of	ciliary	to		Attorney-in-Fact,	Provide		Re-	
Group		Company	ID	Federal		(U.S. or	Parent, Subsidiaries	Loca-	Reporting	Directly Controlled by	Influence,	Percen-	Ultimate Controlling	quired?	
Code	Group Name	Code	Number	RSSD	CIK	International)	Or Affiliates	tion	Entity	(Name of Entity/Person)	Other)	tage	Entity(ies)/Person(s)	(Y/N)	*
			98-1372058		-	,	UnitedHealthcare International VI S.à r.l.	LUX	NIA	UnitedHealth Group International L.P.	Ownership		UnitedHealth Group Incorporated	· · /	<u> </u>
			98-1372060				UnitedHealthcare International VII S.à r.I.	LUX.	NIA	UnitedHealth Group International L.P.	Ownership	100.000	UnitedHealth Group Incorporated		
			00 10/2000				UnitedHealthcare International VIII S.à r.l.			UnitedHealthcare International VII S.à r.I.					
		00000	98-1372062					LUX	NIA		Ownership	100.000	UnitedHealth Group Incorporated		
0707	UnitedHealth Group Incorporated		86-0207231				UnitedHealthcare Life Insurance Company		IA	Golden Rule Financial Corporation	Ownership	100.000	UnitedHealth Group Incorporated		
	UnitedHealth Group Incorporated		63-0899562				UnitedHealthcare of Alabama. Inc.	AL	IA	UnitedHealthcare. Inc.	Ownership	100.000	UnitedHealth Group Incorporated		
	UnitedHealth Group Incorporated		86-0507074				UnitedHealthcare of Arizona, Inc.		IA	UnitedHealthcare, Inc.	Ownership	100.000	UnitedHealth Group Incorporated		
	UnitedHealth Group Incorporated		63-1036819				UnitedHealthcare of Arkansas, Inc.		IA	UnitedHealthcare, Inc.	Ownership		UnitedHealth Group Incorporated		
	UnitedHealth Group Incorporated		84-1004639				UnitedHealthcare of Colorado, Inc.		IA	UnitedHealthcare, Inc.	Ownership		UnitedHealth Group Incorporated		
	UnitedHealth Group Incorporated		59-1293865				UnitedHealthcare of Florida, Inc.		IA	UnitedHealthcare, Inc.	Ownership		UnitedHealth Group Incorporated		1
	UnitedHealth Group Incorporated		58-1653544				UnitedHealthcare of Georgia, Inc.	FL	IA	UnitedHealthcare, Inc.	Ownership	100.000	UnitedHealth Group Incorporated		
			36-3280214						IA IA		Ownership	100.000			+
	UnitedHealth Group Incorporated						UnitedHealthcare of Illinois, Inc.	IL		UnitedHealthcare, Inc.			UnitedHealth Group Incorporated		44
	UnitedHealth Group Incorporated		62-1240316				UnitedHealthcare of Kentucky, Ltd.		IA	United HealthCare Services, Inc.	Ownership		UnitedHealth Group Incorporated		
	UnitedHealth Group Incorporated		62-1240316				UnitedHealthcare of Kentucky, Ltd.		IA	UnitedHealthcare, Inc.	Ownership		UnitedHealth Group Incorporated		
	UnitedHealth Group Incorporated		72-1074008				UnitedHealthcare of Louisiana, Inc	LA	IA	UnitedHealthcare, Inc.	Ownership		UnitedHealth Group Incorporated		
	UnitedHealth Group Incorporated		63-1036817				UnitedHealthcare of Mississippi, Inc.	MS	IA	UnitedHealthcare, Inc.	Ownership		UnitedHealth Group Incorporated		
	UnitedHealth Group Incorporated	95149	05-0413469				UnitedHealthcare of New England, Inc	RI	RE	United HealthCare Services, Inc	Ownership		UnitedHealth Group Incorporated		
	UnitedHealth Group Incorporated		26-2697886				UnitedHealthcare of New Mexico, Inc	NM	IA	UnitedHealthcare Insurance Company	Ownership		UnitedHealth Group Incorporated		
	UnitedHealth Group Incorporated		06-1172891				UnitedHealthcare of New York, Inc	NY	IA	AmeriChoice Corporation	Ownership		UnitedHealth Group Incorporated		
	UnitedHealth Group Incorporated		56-1461010				UnitedHealthcare of North Carolina, Inc	NC	IA	UnitedHealthcare, Inc	Ownership		UnitedHealth Group Incorporated		
	UnitedHealth Group Incorporated		31-1142815				UnitedHealthcare of Ohio, Inc	OH	IA	United HealthCare Services, Inc	Ownership		UnitedHealth Group Incorporated		
0707	UnitedHealth Group Incorporated		33-0115166				UnitedHealthcare of Oklahoma, Inc	OK	IA	United HealthCare Services, Inc	Ownership		UnitedHealth Group Incorporated		
	UnitedHealth Group Incorporated	95893	93-0938819		0001225824		UnitedHealthcare of Oregon, Inc.	OR	IA	United HealthCare Services, Inc	Ownership		UnitedHealth Group Incorporated		
	UnitedHealth Group Incorporated	95220	25-1756858				UnitedHealthcare of Pennsylvania, Inc.	PA	IA	Three Rivers Holdings, Inc.	Ownership		UnitedHealth Group Incorporated		
	UnitedHealth Group Incorporated	95765	95-3939697				UnitedHealthcare of Texas, Inc	TX	IA	UnitedHealthcare, Inc	Ownership		UnitedHealth Group Incorporated		
	UnitedHealth Group Incorporated		52-1130183				UnitedHealthcare of the Mid-Atlantic, Inc	MD	IA	UnitedHealthcare, Inc.	Ownership		UnitedHealth Group Incorporated		
	UnitedHealth Group Incorporated		47-0676824				UnitedHealthcare of the Midlands, Inc.	NE	IA	UnitedHealthcare, Inc.	Ownership.	100.000	UnitedHealth Group Incorporated		
	UnitedHealth Group Incorporated	96385	43-1361841				UnitedHealthcare of the Midwest, Inc.	MO	IA	UnitedHealthcare, Inc.	Ownership	100.000	UnitedHealth Group Incorporated		
	UnitedHealth Group Incorporated		41-1488563				UnitedHealthcare of Utah. Inc.	UT	IA	UnitedHealthcare. Inc.	Ownership.	100.000	UnitedHealth Group Incorporated		
	UnitedHealth Group Incorporated	48038	91-1312551		0001225843		UnitedHealthcare of Washington, Inc.	WA	IA	United HealthCare Services, Inc.	Ownership	100.000	UnitedHealth Group Incorporated		
	UnitedHealth Group Incorporated		39-1555888		0001220010		UnitedHealthcare of Wisconsin, Inc.		IA	United Healthcare. Inc.	Ownership	100.000	UnitedHealth Group Incorporated		
	on tealearth aroup meetperated		00 1000000				UnitedHealthcare Plan of the River Valley,	" !		UnitedHealthcare Services Company of the	owner amp		on toulearth droup moorporated		
0707	UnitedHealth Group Incorporated	95378	36-3379945				Inc.	IL.	IA	River Valley, Inc.	Ownership	100.000	UnitedHealth Group Incorporated		
	on touroarth aroup moorporated		0+00100+0				UnitedHealthcare Risk Designated Activity	16		111 VOI VALIEY, 110.	owner ant p		on touroarth or oup moor por a red		
1			98-1372065				Company	IRL	NIA	UHCG Holdings (Ireland) Limited	Ownership		UnitedHealth Group Incorporated	1	1
			47-0854646				UnitedHealthcare Service LLC		NIA	UnitedHealthcare Insurance Company	Ownership Ownership	100.000	UnitedHealth Group Incorporated		
			+/-0004040				UnitedHealthcare Service LLC		NI A	on reunear theare thousance company	omici 200		on teomeanth droup incorporated		+
1		00000	36-3355110					DE	NIA	UnitedHealthcare. Inc.	Ownership	100.000	Unitallantth Course to courted	1	1
							River Valley, Inc.						UnitedHealth Group Incorporated		+
			01-0518346				UnitedHealthcare Specialty Benefits, LLC	ME	NIA	Specialty Benefits, LLC	Ownership		UnitedHealth Group Incorporated		
		00000	41-1922511				UnitedHealthcare, Inc.	DE	NIA	United HealthCare Services, Inc.	Ownership		UnitedHealth Group Incorporated		
			33-0812827				Upland Outpatient Surgical Center, L.P	CA	NIA	NSC Upland, LLC	Ownership		UnitedHealth Group Incorporated		
			26-0382877		0001453198		Urgent Care Holdings, Inc.	DE	NI A	Optum Clinics Intermediate Holdings, Inc	Ownership		UnitedHealth Group Incorporated		+
			26-3667220				Urgent Care MSO, LLC	DE	NIA	Urgent Care Holdings, Inc.	Ownership		UnitedHealth Group Incorporated		
		00000	75-2613230				Urology Associates of North Texas, P.L.L.C.	TX	NI A	USMD Affiliated Services	Ownership		UnitedHealth Group Incorporated		·
		00000	20-8048861				USMD Administrative Services, L.L.C.	TX	NI A	USMD Inc	Ownership		UnitedHealth Group Incorporated		
			27-2956222				USMD Affiliated Services	TX	NI A	USMD Inc	Ownership		UnitedHealth Group Incorporated		
			27-2866866		0001507881		USMD Holdings, Inc	DE	NI A	WellMed Medical Management, Inc	Ownership		UnitedHealth Group Incorporated		
			20-8050318		0001404693		USMD Inc.	TX	NI A	USMD Holdings, Inc	Ownership		UnitedHealth Group Incorporated		
			35-2446102				USMD PPM, LLC	TX	NIA	USMD Inc.	Ownership		UnitedHealth Group Incorporated		
			87-0757396				Valley Physicians Network, Inc	CA	NI A	PrimeCare Medical Network, Inc.	Ownership		UnitedHealth Group Incorporated		
			36-3469841				Wauwatosa Outpatient Surgery Center, LLC	DE	NIA	Surgery Centers-West Holdings, LLC	Ownership	100.000	UnitedHealth Group Incorporated		
							Wauwatosa Surgery Center, Limited Partnershi	p		••••					
		00000	36-3469839					WI	NIA	Wauwatosa Outpatient Surgery Center, LLC	Ownership	51.000	UnitedHealth Group Incorporated	1	
			20-5429310				Wayland Square Surgicare Acquisition, L.P.	RI	NIA	Wayland Square Surgicare GP, Inc.	Ownership		UnitedHealth Group Incorporated		44
			LO UTLUUIU				Inagrana oquaro ourgroaro noquior(1011, L.I.,			Indyrand equate ourgreate or, the.	omioronitp		on tourour in droup moor por a teu		······································

1	2	3	4	5	6	7	8	9	10	11	12	13	14	15	16
											Туре	lf			
											of Control	Control			
											(Ownership,	is		ls an	
						Name of Securities			Relation-		Board,	Owner-		SCA	
						Exchange		Domi-	ship		Management,	ship		Filing	
		NAIC				if Publicly Traded	Names of	ciliary	to		Attorney-in-Fact,	Provide		Re-	
Group		Company	ID	Federal		(U.Ś. or	Parent, Subsidiaries	Loca-	Reporting	Directly Controlled by	Influence,	Percen-	Ultimate Controlling	quired?	
Code	Group Name	Code	Number	RSSD	CIK	International)	Or Affiliates	tion	Entity	(Name of Entity/Person)	Other)	tage	Entity(ies)/Person(s)	(Y/N)	*
		00000	75-2500274				Wayland Square Surgicare GP, Inc	RI	NIA	Surgery Center Holding, LLC	Ownership		UnitedHealth Group Incorporated		
		00000	74-2797745				WellMed Medical Management of Florida, Inc.	FL		WellMed Medical Management, Inc	Ownership		UnitedHealth Group Incorporated		
		00000	74-2786364				WellMed Medical Management, Inc	TX		······································	Ownership		UnitedHealth Group Incorporated		
		00000	41-2250215				WellMed Networks - DFW, Inc.	TX		WellMed Medical Management, Inc.	Ownership		UnitedHealth Group Incorporated		
			27-2809113				West Coast Endoscopy Holdings, LLC	DE		SCA Surgery Holdings, LLC	Ownership		UnitedHealth Group Incorporated		
			45-0636596				WESTMED Practice Partners LLC	DE		Collaborative Care Holdings, LLC	Ownership		UnitedHealth Group Incorporated		
			46-5548304				Winchester Endoscopy, LLC	IL		SCA-Winchester, LLC	Ownership	51.000	UnitedHealth Group Incorporated		
			62-1587564				Winter Park, LLC	TN		SCA-Winter Park, Inc.	Ownership		UnitedHealth Group Incorporated		
			52-2102846		0001314524		XLHealth Corporation	MD		United HealthCare Services, Inc.	Ownership		UnitedHealth Group Incorporated		
		00000	98-1107695				XLHealth Corporation India Private Limited .		NI A	XLHealth Corporation	Ownership		UnitedHealth Group Incorporated		
		00000	11-3764012				Your Health Options Insurance Services, Inc		NIA	PrimeCare Medical Network, Inc.	Ownership	100,000	UnitedHealth Group Incorporated		
			11-3/04012					UA		North American Medical Management -	ownersnip		Unitedmeatth Group Incorporated		
		00000	27-0172594				Your Partner in Health Services, Inc.	п	NIA	Illinois, Inc.	Ownership	100,000	UnitedHealth Group Incorporated		
			21-0112334				four farther in hearth Services, inc.			1111101S, Inc	owner simp		on rediearth droup meorporated		

Asterisk	Explanation
1 TBD - minority ownership information will be disclose	d in a future reporting period
2 The remaining percentage is owned by the former contr	olling shareholders of the Company.
3 NSC Lancaster, LLC holds a 81.24% limited partnership	interest and a 1% general partnership interest in Antelope Valley Surgery Center, L.P.
4 Surgery Center Holding, LLC holds a 51% general partn	ership interest and a 23.94% limited partnership interest in B.R.A.S.S. Partnership in Commendam
	nterest and a 71% limited partnership interest in Bakersfield Physicians Plaza Surgical Center, L.P.
6 Blackstone Valley Surgicare GP, LLC holds a 40% generation	al partnership interest and a 59% limited partnership interest in Blackstone Valley Surgicare Acquisition, L.P.
7 SCA-Citrus, Inc. holds a 52% general partnership inter	rest and a 5% limited partnership interest in Citrus Regional Surgery Center, L.P.
8 The remaining percentage is owned by a non-affiliated	
	ship interest and a 44% limited partnership interest in Colorado Springs Surgery Center, Ltd.
10 Connecticut Surgical Center, LLC holds a 51% general (partnership interest and a 14% limited partnership interest in Connecticut Surgery Center, Limited Partnership.
11 The remaining percentage is owned by external shareho	
	s and 0.016254% owned by Treasury Shares.
	erest in Florence Surgery Center, L.P.
14 The remaining percentage is owned by officer(s) of th	
	ership interest and a 6.5% limited partnership interest in Gadsden Surgery Center, Ltd.
	partnership interest and a 35% limited partnership interest in Gainesville Surgery Center, L.P.
	d partnership interest and a 1% general partnership interest in Golden Triangle Surgicenter, L.P.
	e Taguatinga Ltda. and 29.576% is owned by external shareholders.
	I partnership interest and a 59% limited partnership interest in Indian River Surgery Center, Ltd.
	I partnership interest and a 7.22% limited partnership interest in Inland Surgery Center, L.P. SC Affiliates also holds a 13.03% limited partnership interest in Inland Surgery Center, L.P.
	partnership interest and a 14.4% limited partnership interest in Louisville S.C., Ltd.
	rest and a 41% limited partnership interest in McKenzie Surgery Center, L.P.
	partnership interest and a 59% limited partnership interest in Mississippi Surgical Center Limited Partnership.
	interest and a 44.41% limited partnership interest in Mt. Pleasant Surgery Center, L.P.
	I partnership interest and a 4.25% limited partnership interest in Northern Rockies Surgery Center, L.P.
	hip interest and a 5% limited partnership interest in Northwest Surgicare, Ltd., an IL Limited Partnership
27 The remaining percentage is owned by the Companies of	
	eral partnership interest and a 27.706% limited partnership interest in Pasteur Plaza Surgery Center, L.P.
	75% general partnership interest and 6% limited partnership interest in Pomerado Outpatient Surgical Center, L.P.
30 The remaining percentage is owned by a non-affiliated	
	lds a 99% general partnership interest and Physicians Plaza Holdings, LLC holds a 1% limited partnership interest in Southwest Surgical Center of Bakersfield, L.P.
32 SCA-Merritt, LLC holds a 50.08% general partnership in	nterest in Space Coast Surgery Center, Ltd.

Asterisk	Explanation
33	SCA Stonegate Holdings, LLC holds a 52% general partnership interest in Stonegate Surgery Center, L.P.
34	SCA of Clarksville, Inc. holds a 51% general partnership interest and a 49% limited partnership interest in Surgery Center of Clarksville, L.P.
35	Surgery Center of Des Moines, LLC holds a 51% general partnership interest and a 14.85% limited partnership interest in Surgery Centers of Des Moines, Ltd., an IA Limited Partnership
36	SCA-South Jersey, LLC holds a 51% general partnership interest and a 19.95% limited partnership interest in Surgical Center of South Jersey, Limited Partnership. SC Affiliates, LLC also holds a 0.73% limited partnership interest in Surgical Center of South Jersey, Limited Partnership.
37	Surgicare of Minneapolis, LLC holds a 50% general partnership interest and a 30.5% limited partnership interest in Surgicare of Minneapolis, Ltd., a NN Limited Partnership
38	Surgery Center of Easton, LLC holds a 57% general partnership interest in The Surgery Center of Easton, L.P.
39	Muskogee Surgical Investors, LLC holds a 51% general partnership interest and a 17.5% limited partnership interest in Three Rivers Surgical Care, L.P.
40	UnitedHealth Group International GP is the general partner.
41	The general partnership interest of 89.77% is held by United HealthCare Services, Inc. (UHS) and 10.23% is held by UnitedHealthcare, Inc. (UHC). UHS also holds 100% of the limited partnership interests. When combining general and limited partner interests, UHS owns 94.18% and UHC owns 5.82%.
	NSC Upland, LLC holds an 80% general partnership interest and a 12.81% limited partnership interest in Upland Outpatient Surgical Center, L.P.
43	Wauwatosa Outpatient Surgery Center, LLC holds a 51% limited partnership interest in Wauwatosa Surgery Center, Limited Partnership.
44	Wayland Square Surgicare GP, Inc. holds a 40% general partnership interest and a 59% limited partnership interest in Wayland Square Surgicare Acquisition, L.P.

SUPPLEMENTAL EXHIBITS AND SCHEDULES INTERROGATORIES

The following supplemental reports are required to be filed as part of your statement filing. However, in the event that your company does not transact the type of business for which the special report must be filed, your response of NO to the specific interrogatory will be accepted in lieu of filing a "NONE" report and a bar code will be printed below. If the supplement is required of your company but is not being filed for whatever reason enter SEE EXPLANATION and provide an explanation following the interrogatory questions.

Response

1. Will the Medicare Part D Coverage Supplement be filed with the state of domicile and the NAIC with this statement? ...

NO

- Explanation:
- 1. No business written
- Bar Code:
- 1. Medicare Part D Coverage Supplement [Document Identifier 365]



SCHEDULE A - VERIFICATION

	Real Estate		
		1	2
			Prior Year Ended
		Year to Date	December 31
1.	Book/adjusted carrying value, December 31 of prior year		
2.	Cost of acquired:		
	2.1 Actual cost at time of acquisition		
	2.2 Additional investment made after acquisition		
3.	Current year change in encumbrances		
4.	Total gain (loss) on disposals		
5.	Deduct amounts received on disposals		
6.	Total foreign exchange change in book/adjusted en rying the sum of		
7.	Deduct current year's other than temporary impairment recognized		
8.	Deduct current year's depreciation		
9.	Book/adjusted carrying value at the end of current period (Lines 1+2+3+4-5+6-7-8)		
10.	Deduct total nonadmitted amounts		
11.	Statement value at end of current period (Line 9 minus Line 10)		

SCHEDULE B - VERIFICATION

	Mongage Loans	1	2
			Prior Year Ended
		Year to Date	December 31
1.	Book value/recorded investment excluding accrued interest, December 31 of prior year		
2.	Cost of acquired:		
	2.1 Actual cost at time of acquisition		
	2.2 Additional investment made after acquisition		
3.	Capitalized deferred interest and other		
4.	Accrual of discount		
5.	Unrealized valuation increase (decrease)		
6.	Total gain (loss) on disposals		
7.	Deduct amounts received on disposals		
8.	Deduct amortization of premium and mortgage in test plana and a mitma wees a		
9.	Total foreign exchange change in book value/recorded invocation exchange accrued interest		
10.	Deduct current year's other than temporary impairment recognized		
11.	Book value/recorded investment excluding accrued interest at end of current period (Lines 1+2+3+4+5+6-7-8+9-10)		
12.	Total valuation allowance		
13.	Subtotal (Line 11 plus Line 12)		
14.	Deduct total nonadmitted amounts		
15.	Statement value at end of current period (Line 13 minus Line 14)		

SCHEDULE BA - VERIFICATION

	Other Long-Term Invested Assets		
		1	2
			Prior Year Ended
		Year to Date	December 31
1.	Book/adjusted carrying value, December 31 of prior year		
2.	Cost of acquired:		
	2.1 Actual cost at time of acquisition		
	2.2 Additional investment made after acquisition		
3.	Capitalized deferred interest and other		
4.	Accrual of discount		
5.	Unrealized valuation increase (decrease)		
6.	Total gain (loss) on disposals		
7.	Deduct amounts received on disposals		
8.	Deduct amortization of premium and depreciation		
9.	Total foreign exchange change in book/adjusted carrying value		
10.	Deduct current year's other than temporary impairment recognized		
11.	Book/adjusted carrying value at end of current period (Lines 1+2+3+4+5+6-7-8+9-10)		
12.	Deduct total nonadmitted amounts		
13.	Statement value at end of current period (Line 11 minus Line 12)		

SCHEDULE D - VERIFICATION

Bonds and Stocks

		1	2
			Prior Year Ended
		Year to Date	December 31
1.	Book/adjusted carrying value of bonds and stocks, December 31 of prior year		
2.	Cost of bonds and stocks acquired		
3.	Accrual of discount		
4.	Unrealized valuation increase (decrease)		
5.	Total gain (loss) on disposals		1,296,636
6.	Deduct consideration for bonds and stocks disposed of		
7.	Deduct amortization of premium		1,219,519
8.	Total foreign exchange change in book/adjusted carrying value		
9.	Deduct current year's other than temporary impairment recognized		
10.	Book/adjusted carrying value at end of current period (Lines 1+2+3+4+5-6-7+8-9)		
11.	Deduct total nonadmitted amounts		
12.	Statement value at end of current period (Line 10 minus Line 11)	310,301,171	212,454,482

SCHEDULE D - PART 1B

Showing the Acquisitions, Dispositions and Non-Trading Activity During the Current Quarter for all Bonds and Preferred Stock by NAIC Designation

200	1	2	3	4	5	6	7	8
	Book/Adjusted Carrying Value	Acquisitions	Dispositions	Non-Trading Activity	Book/Adjusted Carrying Value	Book/Adjusted Carrying Value	Book/Adjusted Carrying Value	Book/Adjusted Carrying Value
	Beginning	During	Dispositions	During	End of	End of	End of	December 31
NAIC Designation	of Current Quarter	Current Quarter	Current Quarter	Current Quarter	First Quarter	Second Quarter	Third Quarter	Prior Year
BONDS								
1. NAIC 1 (a)				(238,447)				
2. NAIC 2 (a)		0		(117)				
3. NAIC 3 (a)	0				0	0	0	
4. NAIC 4 (a)					0	0	0	
5. NAIC 5 (a)					0	0	0	
6. NAIC 6 (a)						0	0	
	212,524,473	48,069,850	46,840,596	(238,564)	210,998,297	212,524,473	213,515,163	209,786,015
7. Total Bonds	212,524,475	40,009,000	40,040,090	(230,304)	210,990,297	212,324,473	213,313,103	209,700,010
PREFERRED STOCK								
8. NAIC 1	0				0	0	0	
9. NAIC 2	0				0	0	0	
10. NAIC 3	0				0	0	0	
11. NAIC 4	0			-	0	0	0	
12. NAIC 5					0	0	0	
13. NAIC 6					0	0	0	(
14. Total Preferred Stock	0	0	0	0	0	0	0	(
15. Total Bonds and Preferred Stock	212,524,473	48,069,850	46,840,596	(238,564)	210,998,297	212,524,473	213,515,163	209,786,015

(a) Book/Adjusted Carrying Value column for the end of the current reporting period includes the following amount of short-term and cash equivalent bonds by NAIC designation:

SCHEDULE DA - PART 1

	Short-Te	erm Investments			
	1	2	3	4	5 Paid for
	Book/Adjusted Carrying Value	Par Value	Actual Cost	Interest Collected Year-to-Date	Accrued Interest Year-to-Date
9199999 Totals	9,075,416	xxx	9,075,416	19,542	0

SCHEDULE DA - VERIFICATION Short-Term Investments

	Short-renn investments	1	2
		Year To Date	Prior Year Ended December 31
1.	Book/adjusted carrying value, December 31 of prior year	6,961,423	
2.	Cost of short-term investments acquired		
3.	Accrual of discount		
4.	Unrealized valuation increase (decrease)		
5.	Total gain (loss) on disposals		
6.	Deduct consideration received on disposals	40,140,080	
7.	Deduct amortization of premium		
8.	Total foreign exchange change in book/adjusted carrying value		
9.	Deduct current year's other than temporary impairment recognized		
10.	Book/adjusted carrying value at end of current period (Lines 1+2+3+4+5-6-7+8-9)	9,075,416	6,961,423
11.	Deduct total nonadmitted amounts		
12.	Statement value at end of current period (Line 10 minus Line 11)	9,075,416	6,961,423

Schedule DB - Part A - Verification - Options, Caps, Floors, Collars, Swaps and Forwards **NONE**

Schedule DB - Part B - Verification - Futures Contracts **NONE**

Schedule DB - Part C - Section 1 - Replication (Synthetic Asset) Transactions (RSATs) Open **NONE**

Schedule DB-Part C-Section 2-Reconciliation of Replication (Synthetic Asset) Transactions Open **NONE**

Schedule DB - Verification - Book/Adjusted Carrying Value, Fair Value and Potential Exposure of Derivatives

ΝΟΝΕ

SCHEDULE E - VERIFICATION (Cash Equivalents)

	· · · · · · · · · · · · · · · · · · ·	1	2
		Year To Date	Prior Year Ended December 31
1.	Book/adjusted carrying value, December 31 of prior year	2,996,895	
2.	Cost of cash equivalents acquired	6,495,459	2,996,182
3.	Accrual of discount		713
4.	Unrealized valuation increase (decrease)		
5.	Total gain (loss) on disposals		
6.	Deduct consideration received on disposals	3,000,000	
7.	Deduct amortization of premium		
8.	Total foreign exchange change in book/adjusted carrying value		
9.	Deduct current year's other than temporary impairment recognized		
10.	Book/adjusted carrying value at end of current period (Lines 1+2+3+4+5-6-7+8-9)	6,495,796	2,996,895
11.	Deduct total nonadmitted amounts		
12.	Statement value at end of current period (Line 10 minus Line 11)	6,495,796	2,996,895

Schedule A - Part 2 - Real Estate Acquired and Additions Made

ΝΟΝΕ

Schedule A - Part 3 - Real Estate Disposed **NONE**

Schedule B - Part 2 - Mortgage Loans Acquired and Additions Made **NONE**

Schedule B - Part 3 - Mortgage Loans Disposed, Transferred or Repaid **NONE**

Schedule BA - Part 2 - Other Long-Term Invested Assets Acquired and Additions Made **NONE**

Schedule BA - Part 3 - Other Long-Term Invested Assets Disposed, Transferred or Repaid

ΝΟΝΕ

SCHEDULE D - PART 3

Show All Long-Term Bonds and Stock Acquired During the Current Quarter

	-	-			-	_		-	
1	2	3	4	5	6	7	8	9	10
									NAIC Desig-
									nation or
					Number of			Paid for Accrued	Market
CUSIP			Date		Shares of			Interest and	Indicator
Identification	Description	Foreign	Acquired	Name of Vendor	Stock	Actual Cost	Par Value	Dividends	(a)
36179Q-JS-1	GNMA Pool MA2073 MBS 3.500% 07/20/44			CitiGroup		1,977,900	1,892,444		1
3622A2-Z8-8	GNMA Pool 784367 MBS 4.000% 03/15/44			Stephen Inc.					
0599999. Subt	otal - Bonds - U.S. Governments					4, 102, 588	3,892,444	11,336	XXX
31335B-C9-5	FHLMC Pool G60996 MBS 3.500% 05/01/47		08/16/2017	JP Morgan Chase		2,032,405	1,958,207		1
	FHLMC Pool G61002 MBS 4.000% 05/01/47			RBC Capital Markets		2,086,741			1
	FNMA Note Non Call 1.500% 07/30/20		07/28/2017	Barclays Group Inc				0	1
	otal - Bonds - U.S. Special Revenues					7,110,060	6,921,765	9,044	XXX
	APPLE INC Corp Note Call MW 2.100% 09/12/22			Goldman Sachs Asset Managment				0	1FE
	CITIBANK NA Corp Note Call 1.850% 09/18/19		09/13/2017	CitiGroup			1,000,000	0	1FE
375558-BR-3	GILEAD SCIENCES Corp Note MW 1.850% 09/20/19		09/14/2017	Merrill Lynch				0	1FE
	3M CO Corp Note Call NW 2.250% 03/15/23		09/21/2017	Merrill Lynch				0	1FE
92826C-AG-7	VISA INC Corp Note Call MW 2.150% 09/15/22		09/06/2017	JP Morgan Chase				0	1FE
	BANK NOVA SCOTIA Corp Note Non Call 2.450% 09/19/22	A	09/14/2017	Scotia Capital				0	1FE
05565Q-DP-0 363190-BM-3	BP CAPITAL PLC Corp Note Call MW 2.520% 09/19/22	D		JP Morgan Chase				0	1FE
	Galaxy CLO LTD GALXY 2015-19A A1R ABS Prv Pic 2.533% 07/24/30	U		Goldman Sachs			,		
	otal - Bonds - Industrial and Miscellaneous (Unaffiliated)					7,262,843	7,270,000	1,114	
	I - Bonds - Part 3					18,475,491	18,084,209	21,494	
	I - Bonds - Part 5					XXX	XXX	XXX	XXX
8399999. Tota	I - Bonds					18,475,491	18,084,209	21,494	
8999997. Tota	I - Preferred Stocks - Part 3					0	XXX	0	XXX
8999998. Tota	I - Preferred Stocks - Part 5					XXX	XXX	XXX	XXX
8999999. Tota	- Preferred Stocks					0	XXX	0	XXX
000000-00-0	UHC Liquidity Pool Pro Rata Share Portion		09/29/2017	JP Morgan Pool				0	L
9099999. Subt	otal - Common Stocks - Industrial and Miscellaneous (Unaffiliated)					351,517,964	XXX	0	XXX
9799997. Tota	I - Common Stocks - Part 3					351,517,964	XXX	0	XXX
9799998, Tota	I - Common Stocks - Part 5					XXX	XXX	XXX	XXX
	I - Common Stocks					351,517,964	XXX	0	XXX
	- Preferred and Common Stocks					351,517,964	XXX	،	XXX
9999999 - Tota						369,993,455	XXX	21.494	
	mon stock bearing the NAIC market indicator "I I" provide: the number of su					000,000,400	,000	21,404	,,,,,

(a) For all common stock bearing the NAIC market indicator "U" provide: the number of such issues

SCHEDULE D - PART 4

Show All Long-Term Bonds and Stock Sold, Redeemed or Otherwise Disposed of During the Current Quarter

Liber Fig Depared Number of Parcel Control Parcel		0	•		-								Ŭ.			10	47	40	10	00	01	00
List Function Function <th< td=""><td>1</td><td>2</td><td>3</td><td>4</td><td>5</td><td>6</td><td>/</td><td>8</td><td>9</td><td>10</td><td></td><td><u>u</u></td><td></td><td></td><td></td><td>16</td><td>17</td><td>18</td><td>19</td><td>20</td><td>21</td><td>22</td></th<>	1	2	3	4	5	6	/	8	9	10		<u>u</u>				16	17	18	19	20	21	22
Link Fin Number											11	12	13	14	15							
Andres Part of an original P														Total	Total							NAIC
Andres Part of an original P													Current	Change in	Foreign							Desig-
Bit Description D																Book/				Bond		
Description Fig. Protect of Order Table 1 Protect of Order Table 2 Protect of Order Table 2 Protect of Order Table 2 <th< td=""><td></td><td></td><td></td><td></td><td></td><td></td><td></td><td></td><td></td><td></td><td></td><td>. .</td><td></td><td></td><td></td><td></td><td>F</td><td></td><td></td><td></td><td>01.1.1</td><td></td></th<>												. .					F				01.1.1	
CLSP Description										Prior Year		Current	Other Thar	Adjusted C	hange in	Adjusted						-
CLSP Fig Decode (m)										Book/	Unrealized	Year's	Temporary	Carrving	Book	Carrying	Exchange	Realized		Stock	Con-	Market
Identifiation Description Origination Description Control of the Description Description Control of the Description Description <thdescription< th=""></thdescription<>	CUSIP					Number of				Δdiusted							Gain	Gain	Total Gain	Dividends	tractual	In-
Instant Description Open A O			F = =	Disease	Nama		Ostalid		A													
Jiff C-1 Bin Re 1997 BD Jan Color																						
0000000 0000000 0000000 0000	ification	Description	eign	Date	of Purchaser	Stock	eration	Par Value	Cost	Value	(Decrease)	Accretion	nized	13)	Value	Date	Disposal	Disposal	Disposal	DuringYear	Date	(a)
0000000 0000000 0000000 0000	361790-JS-1	GNMA Pool MA2073 MBS 3.500% 07/20/44		09/01/2017	Pavdown		39,452	39,452	41,233	0	0	(1.782)	0	(1.782)	0	39, 452	. 0	0	0	115	07/20/2044	1FE
Server II Binkey II Bang GL, II SAB, BUTUT							,			0	0		0		0		0	0	0			
BBB BBB <td></td> <td></td> <td>1</td> <td>00/04/0047</td> <td>1</td> <td></td> <td></td> <td></td> <td></td> <td>0.014.505</td> <td>-</td> <td></td> <td>0</td> <td></td> <td>0</td> <td></td> <td>-</td> <td>0</td> <td>-</td> <td></td> <td></td> <td></td>			1	00/04/0047	1					0.014.505	-		0		0		-	0	-			
BMB2H3 BMB2H3 BMB2H3 C Stress Stres Stress													0		0		0	0	0			IFE
Description Large if the Grif Large if the G											0		0		0		0	0	0			1
PTR: C-1 0.0000 0.0000 0.0000 0.0000 0.0000 0.0000 0.00000 0.000000 0.000000													0		0		0	0	0			
1796909 Salardia 180001 6.0 190000 6 1900000 6 1900000 1900000 19000000 19000000 190000000 190000000 1900000000 19000000000000000000000000000000000000													0	(17,928)	0		0	0	0			
31988 47 48 F by 11714 88 1100 48 F by 11714 88 <t< td=""><td>677521-ZU-3</td><td>OHIO ST GO Non Call 5.000% 08/01/17</td><td></td><td>08/01/2017 .</td><td>_ Maturity</td><td></td><td>4,000,000</td><td>4,000,000</td><td>4,715,600</td><td>4,094,845</td><td>0</td><td>(94,845)</td><td>0</td><td></td><td>0</td><td>4,000,000</td><td>0</td><td>0</td><td>0</td><td></td><td>_08/01/2017</td><td>1FE</td></t<>	677521-ZU-3	OHIO ST GO Non Call 5.000% 08/01/17		08/01/2017 .	_ Maturity		4,000,000	4,000,000	4,715,600	4,094,845	0	(94,845)	0		0	4,000,000	0	0	0		_08/01/2017	1FE
31988 47 48 F by 11714 88 1100 48 F by 11714 88 <t< td=""><td>1799999, S</td><td>Subtotal - Bonds - U.S. States, Territo</td><td>ries ar</td><td>nd Possess</td><td>ions</td><td></td><td>9 250 000</td><td>9 250 000</td><td>10 601 051</td><td>9 408 431</td><td>0</td><td>(158,431)</td><td>0</td><td>(158,431)</td><td>0</td><td>9 250 000</td><td>0</td><td>0</td><td>0</td><td>472 500</td><td>XXX</td><td>XXX</td></t<>	1799999, S	Subtotal - Bonds - U.S. States, Territo	ries ar	nd Possess	ions		9 250 000	9 250 000	10 601 051	9 408 431	0	(158,431)	0	(158,431)	0	9 250 000	0	0	0	472 500	XXX	XXX
1308-45 15.00 1017 1904-4 1.507 .507 .507 .5			1		1						n		Ŷ		Ő		0	0				1
3000-04 442 For 00877 08 3000 07/14 601/07 902 4 4 6 6 5 5 1											0		0		·····		0 ^	0 ^	0 ^			1
3088-44 HK Fm 1981768 S 300, 100/19						-					······		0		·····v -··			0	0			4
1988 4-5 MS. Fei 1981 128 4 000 60/14			·										·····0				0	0	0			l
JBP2-44 HM # 01805 88 5 4.000 (01/2)						-					0		·0		0		0	0	0			l
3072+04 HL PA 018008 S 000 6011/20											0		0		0		0	0	0			1
JBBB-00 HUR Proc 180006 89 JSDS -00 JSDS -00 S						-					0		0		0		0	0	0			1
3350-00 PM bits hold Diffs						-				6,601	0		0		0		0	0	0			1
Name Name <th< td=""><td>31335B-C9-5</td><td>FHLMC Pool G60996 MBS 3.500% 05/01/47</td><td></td><td>09/01/2017 .</td><td>Paydown</td><td></td><td></td><td></td><td></td><td>Q</td><td>0</td><td></td><td>0</td><td></td><td>0</td><td></td><td>0</td><td>0</td><td>0</td><td></td><td></td><td>1</td></th<>	31335B-C9-5	FHLMC Pool G60996 MBS 3.500% 05/01/47		09/01/2017 .	Paydown					Q	0		0		0		0	0	0			1
3386-74 Map 31 + 50 00 1000 127.32 99010207 Pythem 9.94 77 9.8 80 0.04 701 0.14 70	3135G0-MZ-3	FNMA Note Non Call 0.875% 08/28/17		08/28/2017	Maturity			9,500,000	9,497,150	9,499,624	0		0		0		0		0		.08/28/2017	1
3386-74 Map 31 + 50 00 1000 127.32 99010207 Pythem 9.94 77 9.8 80 0.04 701 0.14 70		FNMA FNA 2013-M4 ASQ2 CMBS 1.451% 02/25/18																				
3834-67 Number 1 Number 4	3136AC-3C-3			09/01/2017	Paydown		204 776	204 776	206 824	204 944	0	(168)	0	(168)	0	204 776	0	0	0	1 940	02/25/2018	1
3380 - F NN 2015 # At 000 3 000 12075 (257) grights 000/2017 Physics 6.70 7.70 6.70 7.70 </td <td></td> <td>ENMA 2013-15 0D CM0 3 000% 12/25/38</td> <td></td> <td></td> <td></td> <td></td> <td></td> <td></td> <td></td> <td></td> <td>0</td> <td></td> <td>0</td> <td></td> <td>0</td> <td></td> <td>0</td> <td>0</td> <td>0</td> <td></td> <td></td> <td>1</td>		ENMA 2013-15 0D CM0 3 000% 12/25/38									0		0		0		0	0	0			1
30171-07 Nucley 12553 88 5000, 110/0719 (901/071) (901/											0		0		0		0	0	0			1
3071-6-0 PMA Prol 2000 07/07/20 0001/2071 Prodes 1.788 1.774 1.776 0 1.777 0 0 0.000 0.000 0001 0001/2071 Prodes 1.788 3.88 4.600 1.677 0 1.677 0 3.838 0 0.010 1.788 0.000 1.788 3.83 0.000 0.0100000 Prodes 1.788 0.000 1.677 0 3.838 0.000 0.0100000 Prodes 0.0100000 Prodes 0.0000000 1.788 0.000 0.0100000 1.788 0.000 0.010000 Prodes 0.000000 0.000000 0.000000 0.000000 0.000000 0.000000 0.000000 0.000000 0.000000 0.0000000 0.000000 0.000000 0.000000 0.0000000 0.0000000 0.0000000 0.0000000 0.0000000 0.0000000 0.0000000 0.0000000 0.0000000 0.0000000 0.00000000 0.0000000 0.0000000 0.0000000 0.0000000 0.0000000 0.0000000 0.0000000 0.0000000 0.00000000 0.00000000 0.00000000 0.00000000000 0.00000000000000000000					.,								0		0		0	0	0			4
31378-55 FWA FOR 15702 BKS 4.000 60/118 0.000707 Prodom 3.83 3.83 3.83 4.000 3.838 0.000707 Prodom 3.83													0		0		0	0	0			I
3383-04 PRA Proj 5444 BB 5.000. 60/178 .001. 50/178 .0179 .507/283 . 3383-04 PRA Proj MASH BB 5.000. 60/178 .001.0001 .0170 .507/283 . 3383-04 PRA Proj MASH BB 5.000. 60/178 .001/0707 Phylon																	0	0	0			
3388-26 PMA Feel MH444 His 5 3000 C2/07.8 (00) (01/207 Produm 41,134 41,114 42,007 0 (1,474) 0 41,134 0													0		0		0	0	0			1
31384-44 PMA Fool ASS0 01/07/27 System Asta											0		0		0		0	0	0			1
3388-44 PMA ProJ LASS US 4 000 10/1/2 100/1/2 100/1/2<													0		0		0	0	0			1
3382-97 PNA Pol JAP8 165 400% 120/141 090/1207 Pryson 48, 490 48, 490 55, 865				09/01/2017 _	Paydown						0		0		0		0	0	0			1
31382-14-1 PML Pol LAUMI HS 3 0.001 1071/28 QU0712017 Prydom 48,478 69,028 49,887 0 1.389 0 48,478 0 0 970 11/01/228 1 200011011 Prydom 48,078 0				09/01/2017 .	Paydown						0		0		0		0	0	0		.01/01/2042	1
31382-J2 Num Pool AL288 MBS 4.0000 12071/L2 0.901/1207 Psycham 48.809 51.860 51.867 0.9 (3.088) 0 98.877 0.0 0 0.777 0 0 0 0.777 0 0 0 0.777 0 <	3138E0-RK-7	FNMA Pool AJ7689 MBS 4.000% 12/01/41		09/01/2017 .	Paydown						0	(1,824)	0	(1,824)	0		0	0	0	1 , 169	.12/01/2041	1
31382-0-0 PMR Pot 14371 MS 4.000 1/01/07 9/00/0707 Paydom 5.6 5.7 0 0 7.6 12/07042 1. 31382-0-0 PMR Pot 14371 MS 4.000 1/01/07 9/00/0707 Paydom 5.6 5.6 0 0 7.6 1.000 1/01/07 0 0 0 1.000 1/01/07 1.000 1/01/07 1.000 1/01/07 1.000 1/01/07 1.000 1/01/07 0 0 0 0 0 0 0 0.00 1/01/07 0 0 0 0 0.00 1/01/07 1.000 1/01/07	3138EH-BN-1	FNMA Pool AL0944 MBS 3.000% 11/01/26		09/01/2017 .	Paydown						0	(1,389)	0	(1,389)	0		0	0	0		11/01/2026	1
31382-0-0 PMR Pot 14371 MS 4.000 1/01/07 9/00/0707 Paydom 5.6 5.7 0 0 7.6 12/07042 1. 31382-0-0 PMR Pot 14371 MS 4.000 1/01/07 9/00/0707 Paydom 5.6 5.6 0 0 7.6 1.000 1/01/07 0 0 0 1.000 1/01/07 1.000 1/01/07 1.000 1/01/07 1.000 1/01/07 1.000 1/01/07 0 0 0 0 0 0 0 0.00 1/01/07 0 0 0 0 0.00 1/01/07 1.000 1/01/07	3138EJ-XZ-6	FNMA Pool AL2495 MBS 4,000% 03/01/42		09/01/2017	Pavdown		48,809	48,809	51,966	51.897	0	(3.088)	0	(3.088)	0	48.809	0	0	0	1,293	03/01/2042	1
31382-H-0 Nuk Fold 1/327 US 4.500 (1/01/42 0											0		0		0		0	0	0			1
31388-74-7 Fild Poil Alg73 M85 3.000 10/01/47 .000 10/01/247 .000			1			- [[-					ñ		n				۵. ۱	۵. ۱	n			1
31388-H4-4 FMA Peol A42600 MBS 3.0003 1/10/146 0.90/12077 Paydom 11/10/1204 1. 31388-H4-5 FMA Pool A42500 MBS 3.0003 1/10/142 0.90/12017 Paydom 21.165 22.20 20.045 0.0 0.77 0 20.112 0 0 0.9111 0.9111 0.9112 0 0 0.91111 0.9111 0.9111 0.91111 0.91111 0.91111 0.91111 0.91111 0.91111 0.91111 0.91111 0.91111 0.91111 0.91111 0.91111 0.91111 0.911111 0.911111 0.911111 0.911111											ň		<u>ہ</u>						0 ^			1
313884-9-8 PMA Pel JAM298 IBS 3.500 11/01/42 0.907/2077 Paydon 21,165 22,233 22,235 0.0 11,060) 0 77 0 21,165 0.0 0.0 0.488 11/01/2024 1. 313884-U-D PMA Pel JASS88 IBS 30005 07/01/46 0.907/2077 Paydon 15,854 16,854 16,854 16,854 0.0 0 0.55 0 0.65 0 0.65 0 0.65 0 0.65 0 0.65 0 0.0 0.0 1.077/07/026 1. 0.070/07/076 1.0777 0 0.777 0 0.0 0 1.3180 0.005 0.001/0717 Paydon 0.070/07/076 1.0761 0 0.0										v			0				0	0	0			1
31381H-L-D FMM Pol A32466 MB 3.000 07/01/46 99/01/2017 Paydon 20.122 20.045 0 .77 0 20.122 0 0 .131 07/01/246 1. 31381H-L-D FMM Pol A32466 MB 3.000 07/01/46 .90/01/2017 Paydon .588 .000 .77 0 .577 0 0 .031 0.7701/2464 1. 31381H-L-D FMM Pol A1229 MB 3.0000 07/01/28 .0000 07/01/28 .0001/191 .0001/2017 Paydon .588 .508 .000 .00 .0 .011 .0 .011/176 .0 .011/176 .0 .011/176 .0 .00 .0 .0 .0 .001/128 .000 .00 .0 .00 .0 .00 .0 .00 .0 .00 .0 .00 .0 .00 .0 .00 .0 .00 .0 .00 .0 .00 .0 .00 .00 .00 .00 .00 .00 .00 .00 .00 .00 .00 .00 .00 .00 .00 .00 .00						-				V	0						0	0	0			4
31388-LH-UP PMN Pool A3752 M8 3.0006 07/01/46 0.001/2017 Paydom 416.854 16.854 0.0 .0 .65 0.0 16.854 0.0 0.0 .318 07/07/2046 1. 31380-LH-UP PMN Pool A1289 M8 3.0005 07/01/28 .0001/2017 Paydom .47.517 .48.80 .46.16 0.0 .11011 .0 .47.517 .0.0 .0					.,	-					v		⁰		·····			0	0			4
31380/L-F2 FNM Pool All/269 HIGS 3.000/6 7/01/28 0.0 0.0 0.0 0.0 0.0 0.0 0.0 17761 0.0 0.0 0.0 1870/L-F2 FNM Pool All/269 HIGS 3.000/6 7/01/28 0.0 0.0 1186 5.000 0.0 1186 5.000 0.0 0.0 1186 5.000 0.0 0.0 0.0 1186 5.000 0.0 0.0 0.0 1186 5.000 0.0 0.0 1186 5.000 0.0 0.0 0.0 1186 5.000 0.0 0.0 0.0 1186 5.000 0.0 0.0 0.0 1186 5.000 0.0 0.0 0.0 0.0 1186 5.000 0.0 0.0 0.0 1186 5.000 0.0 0.0 0.0 0.0 1186 3.000 3.010										Q	0		0				0	0	0			I
31397/46-7-1 FNAX Apol 124469 MBS 3.5000 60/01/45 0.901/2017 Psydom 50.827 52.637 52.637 52.602 0 (11.776) 0 58.89 0 0 0 1.914 00/01/2017 Psydom 58.89 5.981 5.971 0 (32) 0 5.89 0 0 0 0 0 0 1.914 00/01/2017 Psydom 3.010											0		0				0	0	0			L
31488-82-3 FNUM Pol 79126 MBS 5.500 09/01/19 09/01/2017 Paydom 214 09/01/2017 Paydom 214 09/01/2017 Paydom 0.0											0		0		0		0	0	0			1
31407+P3-3 FMM Pool 83442 MBS 5.000% 12/01/20 09/01/2017 Paydon 3.010 </td <td></td> <td></td> <td></td> <td></td> <td></td> <td> -</td> <td></td> <td></td> <td></td> <td></td> <td></td> <td></td> <td>0</td> <td></td> <td>0</td> <td></td> <td>0</td> <td>0</td> <td>0</td> <td></td> <td></td> <td>1</td>						-							0		0		0	0	0			1
31407h-Fr-4 FNA Pool 835470 MBS 5.000k 9/01/20 0/01/2017 Paydom 3.010 3.010 2.966 2.985 0 2.5 0 3.010 0 0 0.99 0.9901/2020 1. 31406P-W-9 FNA Pool 835470 MBS 5.000k 9/01/2017 Paydom 75.342 75.342 75.342 75.342 0 0 0 0 0.83 11/01/2040 1. 31400F-W-7 FNA Pool 835713 MBS 5.000k 9/01/21 Paydom 75.342 75.342 75.342 0 0 0 0.83 11/01/2040 1. 31410C-W-7 FNA Pool 885713 MBS 5.000k 01/01/41 0.90/01/2017 Paydom 15.666 15.677 15.661 0 3.86 0 1.683 0 0.553 0.01/0241 1. 31410C-W-5 FNA Pool 885470 MBS 5.000k 03/01/41 0.90/01/2017 Paydom 1.832 20.070 20.008 0 1.4760 0 1.832 0.0 0.0 3.85 0.00 0.0 3.85 0.00/01/2017 Paydom 0.0 0.0 0.0 0.0 0.0 0.0<											0		0		0		0	0	0			1
.31407+FK-4 FNMA Pool 835470 MBS 5.0001 0/01/20 .9901/2017 Paydom .9400+m .9,010 .2,966 .2,966 .0,25 .0 .3,010 .0 .0 .0 .0,99 .9901/2017 Paydom .1,017 .0					Paydown						0		0		0		0	0	0		12/01/2020	1
31408-Wh-9 FMA Pool 89421 MBS 5.000%, 11/01/201 Paydown 75,342 79,521 79,481 0 4.139 0 75,342 0 0.00% 0.60/1/21 0.90/1/2017 Paydown 75,342 79,521 79,481 0 4.139 0 75,342 0 0.0 1.878 0.00%	31407N-FK-4	FNMA Pool 835470 MBS 5.000% 09/01/20		09/01/2017 _	Paydown			3,010			0		0		0		0	0	0		_09/01/2020	1
.3140P=FF-3 FNM Pool B0373 MBS 3.500% 08/01/46 .09/01/2017 Paydown .75,342 .79,541 .0 .(4,139) .0 .75,342 .0 0 .0											0		0		0	1.878	0	0	0			1
31410K-N6-7 FNMA Pool 889713 M8S 5.000% 06/01/21 09/01/2017 Paydown 15,696 15,697 15,696 0 36 0 15,696 0 0.0 </td <td></td> <td></td> <td>1</td> <td></td> <td></td> <td></td> <td></td> <td></td> <td></td> <td></td> <td>0</td> <td></td> <td>٥</td> <td></td> <td>0</td> <td></td> <td>n</td> <td>n</td> <td>n</td> <td></td> <td></td> <td>1</td>			1								0		٥		0		n	n	n			1
31410L-C5-9 FNMA Pool 890292 MBS 4.500% 01/01/41 09/01/2017 Paydown 18,532 20,070 20,008 0 (1,476) 0 18,532 0 0 0.555 01/01/2011 1 31410H-T3-6 FNMA Pool AB1469 MBS 4.500% 09/01/40 09/01/2017 Paydown 10,701 11,683 11,665 0 (964) 0 10,701 0 1 <t< td=""><td></td><td></td><td></td><td></td><td></td><td></td><td></td><td></td><td></td><td></td><td>ñ</td><td></td><td>n</td><td></td><td></td><td></td><td>۰</td><td>۰ ۱</td><td>۰ ۱</td><td></td><td></td><td>1</td></t<>											ñ		n				۰	۰ ۱	۰ ۱			1
.31416W-T3-6 FNMA Pool AB1469 MBS 4.500% 09/01/40 .09/01/2017 Paydown .01,0701 .10,701 .0,01											0		<u>ہ</u>				۰					1
.31416W-ZW-5 FNMA Pool AB1656 MBS 4.000% 10/01/40 .09/01/2017 Paydown .27,842 .29,561 .29,520 .0 .1,678) .0													0				0 ^	0 ^	0 ^			1
.31178-HL-4 FNMA Pool AB4734 MBS 3.00% 03/01/27 .09/01/2017 Paydown .76,120 .79,533 .78,841 .0 .(2,720) .0 .76,120						-					······································							0	0			4
											0		·0		·····v		0	0	0			4
											ù		0		n		0	0	0			L
											0		0		0		0	0	0			1
						 -							0		0		0	0	0			1
3199999. Subtotal - Bonds - U.S. Special Revenues 10,748,095 10,748,095 10,748,095 10,795,097 10,631,459 0 (40,882) 0 (40,882) 0 10,748,095 0 0 0 0 108,814 XXX XXX										6,067	0		0		0		0	0	0			1
3199999. Subtotal - Bonds - U.S. Special Revenues 10,748,095 10,748,095 10,748,095 10,748,095 0 (40,882) 0 (40,882) 0 10,748,095 0 0 0 0 108,814 XXX XXX	31419D-B5-9	FNMA Pool AE2759 MBS 3.500% 08/01/26		09/01/2017 .	Paydown			9,864	10 , 123		0	(195)	0	(195)	0		0	0	0		_08/01/2026	1
ALLY AUTO RECEIV ALLYA 2015-1 A3 ABS 1.390%			nues				10 748 095	10 748 095	10 795 097		0		0		0		0	0	٥	108 814		XXX
				1		1	10,140,000	10,110,000	10,100,001	10,001,100	v	(10,002)	0	(10,002)	v	10,170,000	J	0	0	100,014		
			U.	00/15/0017	Paydown		EE 100	EE 400	EE 175	EE 170		0	•		_	EE 400	~	^	^	E10	00/16/0010	100
	UZUUUT-AU-9	שו זטו זפט	1	10/2017 _	rayuuwii						U				U			0	0	213	20110/2019	IFE

SCHEDULE D - PART 4

Show All Long-Term Bonds and Stock Sold, Redeemed or Otherwise Disposed of During the Current Quarter

USP For Description Number of For Number of For For	. 1				-		, v	nos ano Sto					Ŭ.									1
Burker For Data Name Name <t< td=""><td>1</td><td>2</td><td>3</td><td>4</td><td>5</td><td>6</td><td>7</td><td>8</td><td>9</td><td>10</td><td></td><td>- J</td><td></td><td></td><td>1</td><td>16</td><td>17</td><td>18</td><td>19</td><td>20</td><td>21</td><td>22</td></t<>	1	2	3	4	5	6	7	8	9	10		- J			1	16	17	18	19	20	21	22
List Image: Proving and Pr											11	12	13		-							
Line Line <thlin< th=""> Line Line L</thlin<>														Total	Total							-
bit bit< bit bit< bit< bit bit bit<													Current	Change in	Foreign							Desig-
Burney March Fin Data Number of States Number of St													Year's	Book/	Exchange	Book/				Bond		nation
CLSSP Procession Procession Names Scoression Parket all Constant										Prior Year		Current	Other Than	Adjusted	Change in	Adjusted	Foreign			Interest/	Stated	or
CLUSP Description Barbare of (mailer Name of States Name of States Name of States </td <td></td> <td></td> <td></td> <td></td> <td></td> <td></td> <td></td> <td></td> <td></td> <td>Book/</td> <td>Unrealized</td> <td>Year's</td> <td></td> <td></td> <td>•</td> <td>Carrying</td> <td>Exchange</td> <td>Realized</td> <td></td> <td>Stock</td> <td>Con-</td> <td>Market</td>										Book/	Unrealized	Year's			•	Carrying	Exchange	Realized		Stock	Con-	Market
Idention Fine Disposition Name Share Consist C	CUSIP					Number of				Adjusted		(Amor-			/Adjusted	Value at	Gain	Gain	Total Gain	Dividends	tractual	In-
iffauto Description eign Date Offaurbas Par Value Cote Value Description Date Depced Depced <th< td=""><td></td><td></td><td>For-</td><td>Disposal</td><td>Name</td><td>Shares of</td><td>Consid-</td><td></td><td>Actual</td><td></td><td></td><td></td><td></td><td></td><td></td><td></td><td></td><td>(Loss) on</td><td></td><td>Received</td><td></td><td>dicator</td></th<>			For-	Disposal	Name	Shares of	Consid-		Actual									(Loss) on		Received		dicator
Bill Section Frace Weil Section Section Section Section Section Frace Weil F		Description						Par Value					•									
Description Owner of the second	moution		oigii	Duto		Otook	oration	i di valuo	0001	Value	(Decrease)	71001011011	mzcu	10)	Value	Duto	Biopodal	Biopodai	Diopodai	During Four	Duto	(u)
matrix matrix<	03065N-AD-7			09/08/2017	Pavdown		143.550	143.550	143.529	143.540	0	9	0	9	0	143.550	0	0	0	1.465	03/09/2020	1FE
Description Original																						
stander de viring string strin string string </td <td>03523T-BN-7</td> <td></td> <td></td> <td>07/15/2017</td> <td>Maturity</td> <td></td> <td></td> <td></td> <td></td> <td></td> <td>0</td> <td></td> <td>0</td> <td></td> <td>0</td> <td></td> <td>0</td> <td>0</td> <td>0</td> <td></td> <td>_07/15/2017</td> <td>2FE</td>	03523T-BN-7			07/15/2017	Maturity						0		0		0		0	0	0		_07/15/2017	2FE
Bull 201-2 A 0 BULL 201-2 A 0 BULL 201-2 AV Diff 2010 Hydra FUL 00 600,00 200,00 <		CNH EQUIPMENT TR CNH 2015-C A2A ABS 1.100%																				
non-star no-star no-star n				07/15/2017 .	Paydown						0	1	0	1	0		0	0	0		. 12/17/2018 .	. 1FE
AMAGE 40 PMI CEP CO FORM NAME AND																						
add2-42 bit if				07/15/2017 _	Paydown						0		0		0	670,000	0	0	0	4,925	07/15/2019 .	. 1FE
Base Lise Car base in 12.58 Base Inter Car base in 12.58									000 570	000.054				10						o		100
22864-84 07/570 ⁻¹ 07/500 ⁻¹ 07/500 ⁻¹ 07/500 ⁻¹ 0 0				09/18/2017 .	. Maturity						0		0		0		0	0	0	6,440	09/18/2017 .	. 1FE
Assist as large regression Mode And Regr				07/15/2017	Maturity		260,000	360,000	250 705	250 077	0	22	0	22	0	360,000	0	0	0	4 960	07/15/2017	255
Altitudy 3 Model 2019 Model 2019 <td></td> <td></td> <td></td> <td>0// 13/2017 _</td> <td></td> <td></td> <td></td> <td></td> <td></td> <td></td> <td>0</td> <td></td> <td>0</td> <td>20</td> <td>0</td> <td></td> <td>0</td> <td>0</td> <td>0</td> <td>4,000</td> <td>0// 13/2017 _</td> <td>. 21 L</td>				0// 13/2017 _							0		0	20	0		0	0	0	4,000	0// 13/2017 _	. 21 L
Bill ONE Corp Into Cal Lift 5.7000 Bit Virt Y SS.000 C.55.00 S.65.00 S.66.00 S.66.00<				09/21/2017	Pavdown		16 139	16 139	16 137	16 138	0	1	0	1	0	16 139	0	0	0	149	09/23/2019	1EE
ABBOD ABBOD <th< td=""><td></td><td></td><td></td><td></td><td></td><td></td><td></td><td></td><td></td><td></td><td></td><td></td><td></td><td></td><td></td><td></td><td></td><td></td><td></td><td></td><td></td><td></td></th<>																						
setember 49 3.000 01/5/47 00/01/207 Prodom 148,27 152,276 100.01 0 1.6877 0 <td>459200-GJ-4</td> <td></td> <td></td> <td>09/14/2017</td> <td>Maturity</td> <td></td> <td></td> <td></td> <td></td> <td></td> <td>0</td> <td>(1,418)</td> <td>0</td> <td>(1,418)</td> <td>0</td> <td></td> <td>0</td> <td>0</td> <td>0</td> <td></td> <td>09/14/2017 _</td> <td>1FE</td>	459200-GJ-4			09/14/2017	Maturity						0	(1,418)	0	(1,418)	0		0	0	0		09/14/2017 _	1FE
SMD DIE00 18 ECar bits W 1944 GR/17/371 Cal I 10 0.000 7857		JPMBB COMMERCIAL JPMBB 2013-C17 A2 CMBS			·																	
9244-6-10 02/01/22				09/01/2017 .	Paydown		148,521				0	(1,667)	0	(1,667)	0	148,521	0	0	0	5,098	01/15/2047 .	. 1FM
galary Reprint Autor 2012-44. A 48 Pr Pic ALSS CHT LS 027 Molt No CUTS-194 A 48 Pr Pic ALSS CHT LS 04 Pr Pic ALSS CHT LS																						
3888 1,388 7/15/2017 Paydon 775,000 776,965 749,965 749,965 0 55 0 55 0 555 0				08/01/2017 .	_ Call 100.0000						0	0	0	0	0		0	0	0		02/01/2022 _	. 1FE
cliss: Cell resp: Corp. Write Win Call Prive Ic. Bails vo. D. ID OLLY 2015 WAI ALS Prive Ic. Bails vo. D. ID OLLY 2015 WAI ALS Prive Ic. Bails vo. D. ID OLLY 2015 WAI ALS Prive Ic. Bails vo. D. ID OLLY 2015 WAI ALS Prive Ic. Bails vo. D. ID OLLY 2015 WAI ALS Prive Ic. Bails vo. D. ID OLLY 2015 WAI ALS Prive Ic. Bails vo. D. ID OLLY 2015 WAI ALS Prive Ic. Bails vo. D. ID OLLY 2015 WAI ALS Prive Ic. Bails vo. D. ID OLLY 2015 WAI ALS Prive Ic. Bails vo. D. ID OLLY 2015 WAI ALS Prive Ic. Bails vo. D. ID VIZ 2017 Waits W				07 /15 /00 /7			750.000	750.000	740.005	710.015						750.000				0.004	07/15/00/0	100
solar -0 1.500 6/12/2017 -0 -0 -0 -0 -0 -7.58 6/12/2017 +FE solar -0 2853 0/12/2017 -1 -0 <t< td=""><td></td><td></td><td>A</td><td>0//15/201/ .</td><td>Paydown</td><td></td><td></td><td></td><td></td><td></td><td>0</td><td></td><td>0</td><td></td><td>0</td><td></td><td>0</td><td>0</td><td>0</td><td>6,081</td><td>0//15/2019 .</td><td>. 1FE</td></t<>			A	0//15/201/ .	Paydown						0		0		0		0	0	0	6,081	0//15/2019 .	. 1FE
glaw QL UD GLW V2015-9M AIA #85 PV PIc			٨	00/12/2017	Maturity		495 000	495 000	494 579	494 000	0	100	0	100	0	495 000	0	0	0	7 519	00/12/2017	100
38319-44 0 2.863: 01/24/27 0			n		_ maturity		405,000	405,000	404,370		0	100	0	100	0	405,000	0	0	0			
Number of the stram (0, Lid kB2 3015-19, All (0, Lid kB2 3015-11, All (0, Lid kB2 3015-11, All (0, Lid kB2 3015-10, All (0,			D	08/24/2017	Pavdown		500.000	500.000	499.245	499.973	0	27	0	27	0	500.000	0	0	0	10.998	01/24/2027	1FE
gende-be-be- wide wide image: wide wide image: wide <t< td=""><td></td><td></td><td></td><td></td><td></td><td></td><td></td><td></td><td></td><td></td><td></td><td></td><td></td><td></td><td></td><td></td><td></td><td></td><td></td><td></td><td></td><td></td></t<>																						
www.db www.db<	64130C-AA-0	Prv Plc 2.724% 07/15/27	D	07/17/2017 .	Paydown						0	0	0	0	0		0	0	0		07/15/2027 _	. 1FE
yg3149-A4-0 2 0.1/1/4/27 0.1/1/4/27 0.0/1/4/27 0.0 0.0 0.0 0.0 0.0 0.0 0.0 0.0/1/4/200 1/E 3899999. Subtotal - Bonds - Industrial and Miscellaneous (Unaffiliated) 6.839,988 6.839,988 6.848,562 6.839,984 0 1/2 0 6.839,986 0 0 0 1668,37XX XXX XXX </td <td></td> <td></td> <td>D</td> <td>09/03/2017 _</td> <td>Call 100.0000</td> <td></td> <td>1,460,000</td> <td>1,460,000</td> <td>1,453,591</td> <td></td> <td>0</td> <td>1,671</td> <td>0</td> <td>1,671</td> <td>0</td> <td>1,460,000</td> <td>0</td> <td>0</td> <td>0</td> <td></td> <td>04/10/2018 _</td> <td>1FE</td>			D	09/03/2017 _	Call 100.0000		1,460,000	1,460,000	1,453,591		0	1,671	0	1,671	0	1,460,000	0	0	0		04/10/2018 _	1FE
3899999. Subtotal - Bonds - Industrial and Miscellaneous (Unaffiliated) 6,839,988 6,839,988 6,639,984 0 192 0 192 0 6,839,988 0 0 0 116,885 XXX XXX 8399999. Total - Bonds - Part 4 26,877,545 28,877,545 28,877,545 28,879,694 0 (200,903) 0 26,877,545 0 0 0 0 688,324 XXX																						
8399997. Total - Bonds - Part 4 28,877,545 28,877,545 28,877,545 28,877,545 28,877,545 28,877,545 28,877,545 28,877,545 28,877,545 0					/						0		0	,	0	,	0	0	0			
839998. Total - Bonds - Part 5 XXX			ellaneo	ous (Unaffil	iated)			6,839,998		1	0		0		0		0	0				
8399999. Total - Bonds 28,877,545 28,877,545 28,287,943 0 (200,903) 0 26,877,545 0 0 689,324 XXX XXX 8999997. Total - Preferred Stocks - Part 4 0 XXX							26,877,545	26,877,545	28,285,943	26,879,694	0	(200,903)	0	(200,903)	0	26,877,545	0	0	0	698,324	XXX	XXX
8399999. Total - Bonds 28,877,545 28,877,545 28,287,943 0 (200,903) 0 26,877,545 0 0 689,324 XXX XXX 8999997. Total - Preferred Stocks - Part 4 0 XXX	8399998. T	otal - Bonds - Part 5					XXX	XXX	XXX	XXX	XXX	XXX	XXX	XXX	XXX	XXX	XXX	XXX	XXX	XXX	XXX	XXX
899997. Total - Preferred Stocks - Part 4 0 XXX													0		0							XXX
8999998. Total - Preferred Stocks - Part 5 XXX							1 1	1 1	1	1 - 1 -	-		0		0	1 1	v	•	-	000,014		
8999999. Total - Preferred Stocks 0 XXX 0							0		•	0	-	0		0	VYY U	-	-	0	-	VVV		
															~~~							
9099999. Subtotal - Common Stocks - Industrial and Miscellaneous (Unaffiliated)       259, 320, 510       XXX       259, 320, 510       0       0       0       0       0       0       0       0       0       0       0       0       0       0       0       0       0       0       0       0       0       0       0       0       0       0       0       0       0       0       0       0       0       0       0       0       0       0       0       0       0       0       0       0       0       0       0       0       0       0       0       0       0       0       0       0       0       0       0       0       0       0       0       0       0       0       0       0       0       0       0       0       0       0       0       0       0       0       0       0       0       0       0       0       0       0       0       0       0       0       0       0       0       0       0       0       0       0       0       0       0       0       0       0       0       0       0       0       0			<b>.</b>	00 (00 (00 )=		050 000 540 555	0	XXX	•	0	•	0	0		0	•	0	, i	-	0	XXX	XXX
9799997. Total - Common Stocks - Part 4       259,320,510       XX       259,320,510       0       0       0       0       0       0       0       0       0       0       0       0       0       0       0       0       0       0       0       0       0       0       0       0       0       0       0       0       0       0       0       0       0       0       0       0       0       0       0       0       0       0       0       0       0       0       0       0       0       0       0       0       0       0       0       0       0       0       0       0       0       0       0       0       0       0       0       0       0       0       0       0       0       0       0       0       0       0       0       0       0       0       0       0       0       0       0       0       0       0       0       0       0       0       0       0       0       0       0       0       0       0       0       0       0       0       0       0       0       0       0       0						258,320,510.000							0		0		0					<u>. L</u>
9799998. Total - Common Stocks - Part 5       XXX			and M	liscellaneo	us (Unaffiliated)					-	0	0	0	0	0		0	0				
9799999. Total - Common Stocks       258,320,510       XX       258,320,510       0       0       0       0       0       0       0       0       0       0       0       0       0       0       0       0       0       0       0       0       0       0       0       0       0       0       0       0       0       0       0       0       0       0       0       0       0       0       0       0       0       0       0       0       0       0       0       0       0       0       0       0       0       0       0       0       0       0       0       0       0       0       0       0       0       0       0       0       0       0       0       0       0       0       0       0       0       0       0       0       0       0       0       0       0       0       0       0       0       0       0       0       0       0       0       0       0       0       0       0       0       0       0       0       0       0       0       0       0       0       0       0	9799997. T	otal - Common Stocks - Part 4								0	0	0	0	0	0	258, 320, 510	0	0	0	102,959	XXX	XXX
9899999. Total - Preferred and Common Stocks 258,320,510 XXX 258,320,510 0 0 0 0 0 0 0 0 0 0 0 0 0 0 0 0 0 0	9799998. T	otal - Common Stocks - Part 5					XXX	XXX	XXX	XXX	XXX	XXX	XXX	XXX	XXX	XXX	XXX	XXX	XXX	XXX	XXX	XXX
9899999. Total - Preferred and Common Stocks 258,320,510 XXX 258,320,510 0 0 0 0 0 0 0 0 0 0 0 0 0 0 0 0 0 0												0	0	0	0					102,959		XXX
										-	-	-	0	,	0		0	-				
2003/00/200,100,000 200,000,403 20,8/9,094 U (200,903) U 280,198,000 U U U U 801,283 AAA AAA							- /- /-			0	•	v	0	Ŷ	0		v	v	-	1		
(a) For all common stock bearing the NAIC market indicator "U" provide: the number of such issues			at in di			of such is a set	285, 198,055	~~~	286,606,453	20,879,694	0	(200,903)	0	(200,903)	0	285, 198,055	0	0	0	801,283	~~~	~~~

(a) For all common stock bearing the NAIC market indicator "U" provide: the number of such issues.....

Schedule DB - Part A - Section 1 - Options, Caps, Floors, Collars, Swaps and Forwards Open **NONE** 

> Schedule DB - Part B - Section 1 - Futures Contracts Open **NONE**

Schedule DB - Part B - Section 1B - Brokers with whom cash deposits have been made **NONE** 

Schedule DB - Part D - Section 1 - Counterparty Exposure for Derivative Instruments Open **NONE** 

Schedule DB - Part D-Section 2 - Collateral for Derivative Instruments Open - Pledged By **NONE** 

Schedule DB - Part D-Section 2 - Collateral for Derivative Instruments Open - Pledged To **NONE** 

> Schedule DL - Part 1 - Reinvested Collateral Assets Owned **NONE**

> Schedule DL - Part 2 - Reinvested Collateral Assets Owned

### NONE

SCH	IED			RT 1 - C	ASH	C .		
1	2	3	End Depository 4	5		ance at End of Eac uring Current Quarte		9
		Rate of		at Current	6	7	8	
Depository	Code	Interest	Quarter	Statement Date	First Month	Second Month	Third Month	*
JP Morgan Chase New York, NY								
Bank of America					. , , ,	(1,263,439)	. , , ,	XXX
Bank of NY Mellon         New York, NY           0199998. Deposits in         depositories that do not exceed the allowable limit in any one depository (See instructions) - Open Depositories	xxx	xxx					1,346	
0199999. Totals - Open Depositories	XXX	XXX	0	0	(838,846)	(762,727)	(974,168)	XXX
0299998. Deposits in depositories that do not exceed the allowable limit in any one depository (See instructions) - Suspended Depositories	xxx	xxx						xxx
0299999. Totals - Suspended Depositories	XXX	XXX	0	0	0	0	0	XXX
0399999. Total Cash on Deposit	XXX	XXX	0	0	(838,846)	(762,727)	(974,168)	XXX
0499999. Cash in Company's Office	XXX	XXX	XXX	XXX				XXX
	 							·····
0599999. Total - Cash	XXX	XXX	0	0	(838,846)	(762,727)	(974, 168)	XXX

### **SCHEDULE E - PART 2 - CASH EQUIVALENTS**

Show Investments Owned End of Current Quarter

	Show investments O			1			
1	2	3	4	5	6	7	8
					Book/Adjusted	Amount of Interest	Amount Received
Description	Code	Date Acquired	Rate of Interest	Maturity Date	Carrying Value	Due and Accrued	During Year
US Treasury Bill		09/28/2017	0.931		6,495,795	0	
0199999. Subtotal - Bonds - U.S. Governments - Issuer Obligations					6,495,795	0	3
0599999. Total - U.S. Government Bonds					6,495,795	0	3
1099999. Total - All Other Government Bonds					0	0	
1799999. Total - U.S. States, Territories and Possessions Bonds					0	0	
2499999. Total - U.S. Political Subdivisions Bonds					0	0	
3199999. Total - U.S. Special Revenues Bonds					0	0	
3899999. Total - Industrial and Miscellaneous (Unaffiliated) Bonds					0	0	
4899999. Total - Hybrid Securities					0	0	
5599999. Total - Parent, Subsidiaries and Affiliates Bonds					0	0	
6099999. Subtotal - SVO Identified Funds					<u> </u>	<u> </u>	
7799999. Total - Issuer Obligations					6,495,795	0	3
7899999. Total - Residential Mortgage-Backed Securities					0,400,700	0	
7999999. Total - Commercial Mortgage-Backed Securities					0	0	
8099999. Total - Other Loan-Backed and Structured Securities					0	0	
8199999. Total - SVO Identified Funds					0	0	
8399999. Total Bonds					0	0	
8399999. Total Bonds					6,495,795	0	3
·							
		+					
8699999 - Total Cash Equivalents					6,495,795		3