

HEALTH QUARTERLY STATEMENT

AS OF SEPTEMBER 30, 2019 OF THE CONDITION AND AFFAIRS OF THE

UnitedHealthcare of New England, Inc.

NA		707 NAIC Company rior)	Code <u>95149</u> Employer's I	D Number 05-0413469
Organized under the Laws of	Rhode Is	,	_ , State of Domicile or Port of E	ntry RI
Country of Domicile		United Stat	es of America	
Licensed as business type:		Health Mainten	ance Organization	
Is HMO Federally Qualified?	Yes[] No[X]			
Incorporated/Organized	11/14/1984		Commenced Business	12/27/1984
Statutory Home Office	475 Kilvert Street, S	Suite 310	_,	Narwick, RI, US 02886-1392
	(Street and Nur	mber)	(City or	Town, State, Country and Zip Code)
Main Administrative Office			Orive, 5th Floor	
	Shelton, CT, US 06484	(Street a	nd Number)	203-447-4444
(City or	Town, State, Country and Zip Co	ode)	(Ar	rea Code) (Telephone Number)
Mail Address	4 Research Drive, 5th F	loor	,	Shelton, CT, US 06484
	(Street and Number or P.C	D. Box)	(City or	Town, State, Country and Zip Code)
Primary Location of Books and	d Records	4 Research	Drive, 5th Floor	
	Shelton, CT, US 06484	(Street a	nd Number)	203-447-4444
(City or	Town, State, Country and Zip Co	ode)	(Ar	rea Code) (Telephone Number)
Internet Website Address		www.united	healthcare.com	
-	lease l			000 447 4444
Statutory Statement Contact		ames Dewey Name)	·	203-447-4444 (Area Code) (Telephone Number)
	joseph_j_dewey@uhc.com	•	_,	203-447-4451 (FAX Number)
	(E-mail Address)			(FAX Number)
	0		ICERS	0 1 4 1 0 0 0
	Stephen John Sarah Ann Mu		Chief Financial Officer Treasurer	
Georetary _	Odian 7 min Ma			r eter warshan em
Patrice Evelyn Cooper.	Vice President, Medicaid	01	HER	
Oper	ations		ngton, Vice President	Heather Anastasia Lang, Assistant Secretary
Mary Rachel Snyder,	Chief Executive Officer	Jessica Leigii Zui	pa, Assistant Secretary	
Patrico Ev	elyn Cooper		OR TRUSTEES John Farrell	Many Pachal Snydor
Fatilice Evi	eryri Cooper	Stepher	Joint Faireii	Mary Rachel Snyder
State of	Rhode Island			
County of	Kent	— SS: —		
all of the herein described as statement, together with relate condition and affairs of the sai in accordance with the NAIC rules or regulations require respectively. Furthermore, the	sets were the absolute property id exhibits, schedules and explan d reporting entity as of the report Annual Statement Instructions ar differences in reporting not relate escope of this attestation by the	of the said reporting entiations therein contained, ing period stated above, and Accounting Practices at the described officers also it described officers also it.	ty, free and clear from any liens annexed or referred to, is a full an and of its income and deductions and Procedures manual except to ces and procedures, according includes the related corresponding	orting entity, and that on the reporting period stated above, or claims thereon, except as herein stated, and that this not true statement of all the assets and liabilities and of the therefrom for the period ended, and have been completed to the extent that: (1) state law may differ; or, (2) that state to the best of their information, knowledge and belief, g electronic filing with the NAIC, when required, that is an be requested by various regulators in lieu of or in addition
Stephen John Presiden			nn Murdock cretary a. Is this an original filing	Craig Andrew Stillman Chief Financial Officer ?
Subscribed and sworn to befo day of	re me this Octobe	or 2019	b. If no, 1. State the amendme 2. Date filed	ent number

Claudette I. Levesque Notary Public - State of Rhode Island May 14, 2023

ASSETS

			Current Statement Date		4
		1 Assets	2 Nonadmitted Assets	3 Net Admitted Assets (Cols. 1 - 2)	December 31 Prior Year Net Admitted Assets
1.	Bonds	207,304,169		207,304,169	214,926,319
	Stocks:				
	2.1 Preferred stocks			0	0
	2.2 Common stocks			31,305,784	11,621,975
3.	Mortgage loans on real estate:				
	3.1 First liens			0	0
	3.2 Other than first liens			0	0
4.	Real estate:				
	4.1 Properties occupied by the company (less \$				
	encumbrances)			0	0
	4.2 Properties held for the production of income (less				
	\$ encumbrances)			0	0
	4.3 Properties held for sale (less \$				
	encumbrances)			0	0
5.	Cash (\$(1,467,886)), cash equivalents				
	(\$18,014,574) and short-term				
	investments (\$0)	16,546,688		16,546,688	5,663,402
6.	Contract loans (including \$ premium notes)				0
7.	Derivatives			_	0
8.	Other invested assets				0
9.	Receivables for securities	0		0	0
10.	Securities lending reinvested collateral assets			0	0
11.	Aggregate write-ins for invested assets		0		0
12.	Subtotals, cash and invested assets (Lines 1 to 11)			255, 156, 641	232,211,696
13.	Title plants less \$ charged off (for Title insurers				
	only)			0	0
14.	Investment income due and accrued			1,336,358	
15.	Premiums and considerations:				
	15.1 Uncollected premiums and agents' balances in the course of collection	31,490,695	447,425	31,043,270	21,580,495
	15.2 Deferred premiums, agents' balances and installments booked but				
	deferred and not yet due (including \$				
	earned but unbilled premiums)			0	0
	15.3 Accrued retrospective premiums (\$				
	contracts subject to redetermination (\$36,984,943)	36,984,943		36,984,943	43,170,090
16.	Reinsurance:				
	16.1 Amounts recoverable from reinsurers	225,583		225,583	749, 162
	16.2 Funds held by or deposited with reinsured companies			0	0
	16.3 Other amounts receivable under reinsurance contracts	15,733		15,733	14,583
17.	Amounts receivable relating to uninsured plans		8,581	6,170,344	2,236,239
	Current federal and foreign income tax recoverable and interest thereon			0	0
18.2	Net deferred tax asset	3,267,621		3,267,621	3,278,398
19.	Guaranty funds receivable or on deposit			0	0
20.	Electronic data processing equipment and software			0	0
21.	Furniture and equipment, including health care delivery assets				
	(\$				0
22.	Net adjustment in assets and liabilities due to foreign exchange rates				0
23.	Receivables from parent, subsidiaries and affiliates			, ,	0
24.	Health care (\$28,734,744) and other amounts receivable			28,734,744	
25.	Aggregate write-ins for other than invested assets	417,711	25	417,686	152,281
26.	Total assets excluding Separate Accounts, Segregated Accounts and	074 000 000	7 540 000	000 000 744	000 075 474
	Protected Cell Accounts (Lines 12 to 25)	3/1,339,606	/,510,892	363,828,714	330,9/5,171
27.	From Separate Accounts, Segregated Accounts and Protected Cell Accounts			0	0
28.	Total (Lines 26 and 27)	371,339,606	7,510,892		330,975,171
	DETAILS OF WRITE-INS	, ,	, ,	, ,	, ,
1101.	22.7.125 G. THATE III.0				
1102.					
1103.					
1198.	Summary of remaining write-ins for Line 11 from overflow page		0		0
1199.	Totals (Lines 1101 through 1103 plus 1198)(Line 11 above)	0	0	0	0
2501.	Premium Tax Receivable	_	_		152,281
	Prepaid Expenses		25	0	0
2502. 2503.					
2503. 2598.	Summary of remaining write-ins for Line 25 from overflow page	Ω	0	0	
	, ,	417,711	25	417,686	0
2599.	Totals (Lines 2501 through 2503 plus 2598)(Line 25 above)	411,111		411,000	132,281

LIABILITIES, CAPITAL AND SURPLUS

	LIABILITIES, CAP	117 (2 / 1112	Current Period		Prior Year
		1	2	3	4
		Covered	Uncovered	Total	Total
1.	Claims unpaid (less \$1,451,475 reinsurance ceded)	138,827,053		138,827,053	112,847,609
2.	Accrued medical incentive pool and bonus amounts	9,457,488		9,457,488	5,225,174
3.	Unpaid claims adjustment expenses				916,943
4.	Aggregate health policy reserves, including the liability of				
	\$0 for medical loss ratio rebate per the Public				
	Health Service Act	2.452.942		2.452.942	11,267,481
5.	Aggregate life policy reserves				
6.	Property/casualty unearned premium reserve				
7.	Aggregate health claim reserves				
8.	Premiums received in advance	*		,	,
9.	General expenses due or accrued	944,031		944,031	3,801,830
10.1	ğ . ,				
	(including \$0 on realized gains (losses))				
10.2	Net deferred tax liability				0
11.	Ceded reinsurance premiums payable			398,277	553,531
12.	Amounts withheld or retained for the account of others	154,975		154,975	156,925
13.	Remittances and items not allocated	17,324		17,324	34,355
14.	Borrowed money (including \$ current) and				
	interest thereon \$ (including				
	\$ current)			0	0
15.	Amounts due to parent, subsidiaries and affiliates				334,718
16.	Derivatives				
17.	Payable for securities				
	Payable for securities lending				
18.					0
19.	Funds held under reinsurance treaties (with \$				
	authorized reinsurers, \$ unauthorized				
	reinsurers and \$ certified reinsurers)			0	0
20.	Reinsurance in unauthorized and certified (\$				
	companies				0
21.	Net adjustments in assets and liabilities due to foreign exchange rates			0	0
22.	Liability for amounts held under uninsured plans	15,947,191		15,947,191	6,932,065
23.	Aggregate write-ins for other liabilities (including \$14,723				
	current)	14,723	0	14,723	6,253
24.	Total liabilities (Lines 1 to 23)		0	210,783,601	198,370,386
25.	Aggregate write-ins for special surplus funds				0
26.	Common capital stock				5,862,835
27.	Preferred capital stock				
	Gross paid in and contributed surplus				
28.					
29.	Surplus notes				
30.	Aggregate write-ins for other than special surplus funds				0
31.	Unassigned funds (surplus)	XXX	XXX	116,578,213	114,741,950
32.	Less treasury stock, at cost:				
	32.1 shares common (value included in Line 26				
	\$)	XXX	XXX		
	32.2 shares preferred (value included in Line 27				
	\$	XXX	XXX		
33.	Total capital and surplus (Lines 25 to 31 minus Line 32)		xxx		132.604.785
34.	Total liabilities, capital and surplus (Lines 24 and 33)	XXX	XXX	363,828,714	330,975,171
01.	DETAILS OF WRITE-INS	7000	7001	000,020,	333,010,111
		14 700		14 700	0.050
2301.	Unclaimed Property				6,253
2302.					
2303.					
2398.	Summary of remaining write-ins for Line 23 from overflow page		0	0	0
2399.	Totals (Lines 2301 through 2303 plus 2398)(Line 23 above)	14,723	0	14,723	6,253
2501.	Section 9010 ACA Subsequent Fee Year Assessment	XXX	xxx	18,604,065	0
2502.		XXX	xxx		
2503.		XXX	XXX		
2598.	Summary of remaining write-ins for Line 25 from overflow page				
2599.	Totals (Lines 2501 through 2503 plus 2598)(Line 25 above)	XXX	XXX	18,604,065	0
1					
3001.			XXX		
3002.					
3003.					
3098.	Summary of remaining write-ins for Line 30 from overflow page	XXX	XXX		0
3099.	Totals (Lines 3001 through 3003 plus 3098)(Line 30 above)	XXX	XXX	0	0

STATEMENT OF REVENUE AND EXPENSES

		Current To Da	ate	Prior Year To Date	Prior Year Ended December 31
		1 Uncovered	2 Total	3 Total	4 Total
1.	Member Months	XXX	1,426,121	1,383,987	1,845,237
2.	Net premium income (including \$ non-health				
	premium income)				
3.	Change in unearned premium reserves and reserve for rate credits				
4.	Fee-for-service (net of \$ medical expenses)	XXX			
5.	Risk revenue				
6.	Aggregate write-ins for other health care related revenues				
7.	Aggregate write-ins for other non-health revenues				
8.	Total revenues (Lines 2 to 7)	XXX	9/8,3/5,7/4	874,781,958	1,160,842,788
9.	Hospital and Medical: Hospital/medical benefits		720, 402, 150	620, 650, 165	040 005 060
10.	Other professional services				
11.	Outside referrals				
12.	Emergency room and out-of-area				
13.	Prescription drugs				
14.	Aggregate write-ins for other hospital and medical				
15.	Incentive pool, withhold adjustments and bonus amounts				
16.	Subtotal (Lines 9 to 15)				
	Less:				
17.	Net reinsurance recoveries				
18.	Total hospital and medical (Lines 16 minus 17)	0	846,428,275	749,039,811	976,789,133
19.	Non-health claims (net)				
20.	Claims adjustment expenses, including \$22, 191,274 cost				
	containment expenses				
21.	General administrative expenses		70,927,448	76,499,365	111,860,474
22.	Increase in reserves for life and accident and health contracts				
	(including \$ increase in reserves for life only)				
23.	Total underwriting deductions (Lines 18 through 22) Net underwriting gain or (loss) (Lines 8 minus 23)				
24. 25.	Net underwriting garri or (loss) (Lines o minus 23) Net investment income earned				
26.	Net realized capital gains (losses) less capital gains tax of				0,220,040
20.	\$105,453		325.218	(7,904)	(8.890)
27.	Net investment gains (losses) (Lines 25 plus 26)			4,571,683	
28.	Net gain or (loss) from agents' or premium balances charged off [(amount		, ,	, ,	
	recovered \$102,080)				
	(amount charged off \$		(321,035)	(265,084)	(361,489)
29.	Aggregate write-ins for other income or expenses	0	0	0	0
30.	Net income or (loss) after capital gains tax and before all other federal	VVV	07 545 000	17,417,671	28, 101, 934
31.	income taxes (Lines 24 plus 27 plus 28 plus 29)		5,193,026		9,705,173
32.	Net income (loss) (Lines 30 minus 31)	XXX	22,352,964	9,379,582	18,396,761
32.	DETAILS OF WRITE-INS	XXX	22,002,004	0,070,002	10,000,701
0601.	DETAILS OF WINTE-ING	YYY			
0602.		XXX			
0603.					
0698.			0	0	
0699.	Totals (Lines 0601 through 0603 plus 0698)(Line 6 above)	XXX	0	0	0
0701.	Totals (Ellies 6601 tillough 6600 plus 6600),Ellie 6 ubove)	2007	Ů	J .	
0702.		1001			
0703.					
0798.	Summary of remaining write-ins for Line 7 from overflow page		0	0	
0799.	Totals (Lines 0701 through 0703 plus 0798)(Line 7 above)	XXX	0	0	0
1401.	Totals (Lines 0701 tillough 0700 plus 0730)(Line 7 above)	7001		3	
1402.					
1403					
1498.	Summary of remaining write-ins for Line 14 from overflow page	0	0	0	n
1499.	Totals (Lines 1401 through 1403 plus 1498)(Line 14 above)	0	0	0	0
2901.	Totals (Lines 1401 tillough 1400 plus 1400)(Line 14 usovo)	-	,	,	
2902.					
2902.					
2998.	Summary of remaining write-ins for Line 29 from overflow page		0	n	n
2990. 2999.	Totals (Lines 2901 through 2903 plus 2998)(Line 29 above)	0	0	0	0
∠∃∃∃.	Totale (Lilice 2001 tillough 2000 plus 2000)(Lilie 28 80076)	υĮ	U	U	U

STATEMENT OF REVENUE AND EXPENSES (Continued)

T	STATEMENT OF REVENUE AND EX	LENSES (Jontinued	,
		1 Current Year to Date	2 Prior Year to Date	3 Prior Year Ended December 31
	CAPITAL AND SURPLUS ACCOUNT			
33.	Capital and surplus prior reporting year	132,604,785	113,865,940	113,865,940
34.	Net income or (loss) from Line 32	22,352,964	9,379,582	18,396,761
35.	Change in valuation basis of aggregate policy and claim reserves			
36.	Change in net unrealized capital gains (losses) less capital gains tax of \$14,968	56,309	91,766	99,234
37.	Change in net unrealized foreign exchange capital gain or (loss)			
38.	Change in net deferred income tax	4, 191	419,248	(379,362)
39.	Change in nonadmitted assets	(1,973,136)	(539,738)	622,212
40	Change in unauthorized and certified reinsurance	0	0	0
41.	Change in treasury stock	0	0	0
42.	Change in surplus notes	0	0	0
43.	Cumulative effect of changes in accounting principles			
44.	Capital Changes:			
	44.1 Paid in		0	0
	44.2 Transferred from surplus (Stock Dividend)	0	0	0
	44.3 Transferred to surplus.			
45.	Surplus adjustments:			
	45.1 Paid in	0	0	0
	45.2 Transferred to capital (Stock Dividend)			
	45.3 Transferred from capital			
46.	Dividends to stockholders			
47.	Aggregate write-ins for gains or (losses) in surplus	0	0	0
48.	Net change in capital & surplus (Lines 34 to 47)	20,440,328	9,350,858	18,738,845
49.	Capital and surplus end of reporting period (Line 33 plus 48)	153,045,113	123,216,798	132,604,785
	DETAILS OF WRITE-INS			
4701.				
4702.				
4703.				
4798.	Summary of remaining write-ins for Line 47 from overflow page	0	0	0
4799.	Totals (Lines 4701 through 4703 plus 4798)(Line 47 above)	0	0	0

CASH FLOW

	CASH FLOW			
		1 Current Year To Date	2 Prior Year To Date	3 Prior Year Ended December 31
Ì	Cash from Operations			
1.	Premiums collected net of reinsurance	953,937,155	839, 187, 388	1,110,604,343
2.	Net investment income	5,893,984	5,214,508	6,943,678
3.	Miscellaneous income	0	0	0
4.	Total (Lines 1 to 3)	959,831,139	844,401,896	1,117,548,021
5.	Benefit and loss related payments	819,982,597	731,323,813	967,018,331
6.	Net transfers to Separate Accounts, Segregated Accounts and Protected Cell Accounts			
7.	Commissions, expenses paid and aggregate write-ins for deductions	107,750,727	111,349,657	175,811,351
8.	Dividends paid to policyholders			
9.	Federal and foreign income taxes paid (recovered) net of \$	5,651,238	(4,965,207)	4 426 201
40	gains (losses)			4,436,291
10.	Total (Lines 5 through 9)	933,384,562	837,708,262	1,147,265,973
11.	Net cash from operations (Line 4 minus Line 10)	26,446,577	6,693,634	(29,717,952)
l	Cash from Investments			
12.	Proceeds from investments sold, matured or repaid:			
	12.1 Bonds	49,680,146	36,607,505	41,045,729
	12.2 Stocks	997,899,968	876,970,909	1, 188, 192, 047
	12.3 Mortgage loans	0	0	0
	12.4 Real estate			
	12.5 Other invested assets	0	0	0
	12.6 Net gains or (losses) on cash, cash equivalents and short-term investments	24	0	0
	12.7 Miscellaneous proceeds	0	6,356,213	4,001,250
	12.8 Total investment proceeds (Lines 12.1 to 12.7)	1,047,580,138	919,934,627	1,233,239,026
13.	Cost of investments acquired (long-term only):			
	13.1 Bonds	42,264,904	35,897,046	46,504,393
	13.2 Stocks	1,017,583,777	860,994,656	1, 147, 237, 303
	13.3 Mortgage loans	0	0	0
	13.4 Real estate	0	0	0
	13.5 Other invested assets	0	0	0
	13.6 Miscellaneous applications	2,473,730	0	0
	13.7 Total investments acquired (Lines 13.1 to 13.6)	1,062,322,411	896,891,702	1, 193, 741, 696
14.	Net increase (or decrease) in contract loans and premium notes	0	0	0
15.	Net cash from investments (Line 12.8 minus Line 13.7 and Line 14)	(14,742,273)	23,042,925	39,497,330
	Cash from Financing and Miscellaneous Sources			
16.	Cash provided (applied):			
	16.1 Surplus notes, capital notes	0	0	0
	16.2 Capital and paid in surplus, less treasury stock			0
	16.3 Borrowed funds	0	0	0
	16.4 Net deposits on deposit-type contracts and other insurance liabilities	0	0	0
	16.5 Dividends to stockholders		0	0
	16.6 Other cash provided (applied)	(821,018)	(3,824,012)	(5,643,441)
17.	Net cash from financing and miscellaneous sources (Line 16.1 through Line 16.4 minus Line 16.5 plus Line 16.6)	(821,018)	(3,824,012)	(5,643,441)
	DECONCILIATION OF CASH CASH FOUNTAINED AND GUIDET TERM INVESTMENTS			
40	RECONCILIATION OF CASH, CASH EQUIVALENTS AND SHORT-TERM INVESTMENTS	10 000 000	05 040 547	A 10E 007
18.	,,,,,,,,,,,,,,,,,,,,,,,,,,,,,,,,,,,,,,,	10,883,286	25,912,547	4, 135,937
19.	Cash, cash equivalents and short-term investments:			
	19.1 Beginning of year	5,663,402	1 507 465	1,527,465

Note: Supplemental disclosures of cash flow information for non-cash transactions:		

EXHIBIT OF PREMIUMS, ENROLLMENT AND UTILIZATION

	1	Comprehe (Hospital &	ensive Medical)	4	5	6	7	8	9	10
	Total	2 Individual	3 Group	Medicare Supplement	Vision Only	Dental Only	Federal Employees Health Benefit Plan	Title XVIII Medicare	Title XIX Medicaid	Other
Total Members at end of:										
1. Prior Year	153,749	34	1,414	0	0	0	0	61,674	90,627	
2. First Quarter	158,885	31	1,246	0	0	0	0	68,536	89,072	
3. Second Quarter	158,373	31	1, 191	0	0	0	0	69,299	87,852	
4. Third Quarter	157,465	29	1,202					70,331	85,903	
5. Current Year	0									
Current Year Member Months	1,426,121	277	11,046					622,262	792,536	
Total Member Ambulatory Encounters for Period:										
7 Physician	1,705,218	295	8,279					1,048,832	647,812	
8. Non-Physician	882,470	21	189					507,402	374,858	
9. Total	2,587,688	316	8,468	0	0	0	0	1,556,234	1,022,670	
10. Hospital Patient Days Incurred	135,254	5	153					53,621	81,475	
11. Number of Inpatient Admissions	34,090	2	42					9,882	24,164	
12. Health Premiums Written (a)	968,802,922	109, 161	5,157,205					587,864,617	375,671,939	
13. Life Premiums Direct	0									
14. Property/Casualty Premiums Written	0									
15. Health Premiums Earned	983,441,279	109, 161	5, 158,029					590,566,508	387,607,581	
16. Property/Casualty Premiums Earned	0									
17. Amount Paid for Provision of Health Care Services	823,445,621	91,167	4,560,764					477,423,000	341,370,690	
18. Amount Incurred for Provision of Health Care Services	849,057,943	85,753	3,707,121					494,227,587	351,037,482	

CLAIMS UNPAID AND INCENTIVE POOL, WITHHOLD AND BONUS (Reported and Unreported)

Aging Analy	sis of Unpaid Claims					
1	2	3	4	5	6	7
Account	1 - 30 Days	31 - 60 Days	61 - 90 Days	91 - 120 Days	Over 120 Days	Total
Claims Unpaid (Reported)						
0299999 Aggregate accounts not individually listed-uncovered						0
0399999 Aggregate accounts not individually listed-covered	38,911,220	873,829	481,963		1,330,749	42,010,297
0499999 Subtotals	38,911,220	873,829	481,963	412,536	1,330,749	42,010,297
0599999 Unreported claims and other claim reserves						97,361,253
0699999 Total amounts withheld						906,975
0799999 Total claims unpaid	·		·			140,278,525
0899999 Accrued medical incentive pool and bonus amounts						9,457,488

UNDERWRITING AND INVESTMENT EXHIBIT

ANALYSIS OF CLAIMS UNPAID - PRIOR YEAR - NET OF REINSURANCE

ANALYSIS OF CLAIMS UNPAID - PRIOR Y	Claims		Liabi	IL.		•
	Year to		End of Curre		5	6
	1	2 2	3	- 11 Qualiti Δ		
Line of Business	On Claims Incurred Prior to January 1 of Current Year	On Claims Incurred During the Year	On Claims Unpaid Dec. 31 of Prior Year	On Claims Incurred During the Year	Claims Incurred in Prior Years (Columns 1 + 3)	Estimated Claim Reserve and Claim Liability December 31 of Prior Year
		<u> </u>				
Comprehensive (hospital and medical)	618,330	1,208,514	(7,473)	338,265	610,857	662,239
Medicare Supplement					0	0
3. Dental Only					0	0
4. Vision Only					0	0
5. Federal Employees Health Benefits Plan					0	0
6. Title XVIII - Medicare	51,743,789	421,575,858	3,104,868	89,551,711	54,848,657	74,496,699
7 Title XIX - Medicaid	27,768,657	313,449,876	1, 131, 182	45,377,064	28,899,839	38,282,155
8. Other health					0	0
9. Health subtotal (Lines 1 to 8)	80 , 130 , 776	736,234,248	4,228,577	135,267,040	84,359,353	113,441,093
10. Healthcare receivables (a)	5,051,715	28,232,626		2,504,961	5,051,715	31,424,867
11. Other non-health					0	0
12. Medical incentive pools and bonus amounts	2,878,532	1,262,316	2,869,683	6,587,805	5,748,215	5,225,174
13. Totals (Lines 9-10+11+12)	77,957,593	709,263,938	7,098,260	139,349,884	85,055,853	87,241,400

NOTES TO FINANCIAL STATEMENTS

1. SUMMARY OF SIGNIFICANT ACCOUNTING POLICIES AND GOING CONCERN

A. Accounting Practices

The statutory basis financial statements of the UnitedHealthcare of New England, Inc. ("the Company") are presented on the basis of accounting practices prescribed and permitted by the Rhode Island Department of Business Regulation ("the Department").

The Department recognizes only statutory accounting practices, prescribed and permitted by the state of Rhode Island ("the State"), for determining and reporting the financial condition and results of operations of an HMO, for determining its solvency under Rhode Island Insurance Law. The State prescribes the use of the National Association of Insurance Commissioners' ("NAIC") Accounting Practices and Procedures manual ("NAIC SAP") in effect for the accounting periods covered in the statutory basis financial statements.

No significant differences exist between the practices prescribed and permitted by the State and those prescribed and permitted by the NAIC SAP which materially affect the statutory basis net income and capital and surplus, as illustrated in the table below:

	SSAP#	F/S Page #	F/S Line #	September 30, 2019	December 31, 2018
Net Income		e. age			
(1) Company state basis (Page 4, Line 32, Columns 2 & 4)(2) State prescribed practices that is an increase/(decrease) from NAIC SAP:	XXX	xxx	xxx	\$ 22,352,964	\$ 18,396,761
10.110 07.11.	N/A	N/A	N/A	-	-
(3) State permitted practices that is an increase/(decrease) from NAIC SAP:					
	N/A	N/A	N/A		
(4) NAIC SAP (1 - 2 - 3 = 4)	XXX	XXX	XXX	\$ 22,352,964	\$ 18,396,761
Capital and Surplus					
(5) Company state basis (Page 3, Line 33, Columns 3 & 4)(6) State prescribed practices that is an increase/(decrease) from NAIC SAP:	XXX	xxx	xxx	\$ 153,045,113	\$ 132,604,785
	N/A	N/A	N/A	-	-
(7) State permitted practices that is an increase/(decrease) from NAIC SAP:					
-	N/A	N/A	N/A		
(8) NAIC SAP (5 - 6 - 7 = 8)	XXX	XXX	XXX	\$ 153,045,113	\$ 132,604,785

B. Use of Estimates in the Preparation of the Statutory Basis Financial Statements

No significant change.

C. Accounting Policy

(1-5) No significant change.

(6) U.S. government and agency securities and corporate debt securities include loan-backed securities (mortgage-backed securities and asset-backed securities), which are valued using the retrospective adjustment methodology. Prepayment assumptions for the determination of the book/adjusted carrying value, commonly referred to as amortized cost, of loan-backed securities are based on a three-month constant prepayment rate history obtained from external data source vendors. The Company's investment policy limits investments in nonagency residential mortgage-backed securities, including home equity and sub-prime mortgages, to 10% of total cash and invested assets. Total combined investments in mortgage-backed securities and asset-backed securities cannot exceed more than 30% of total cash and invested assets.

(7-13) No significant change.

D. Going Concern

The Company has the ability and will continue to operate for a period of time sufficient to carry out its commitments, obligations and business objectives.

2. ACCOUNTING CHANGES AND CORRECTION OF ERRORS

No significant change.

3. BUSINESS COMBINATIONS AND GOODWILL

A-D. No significant change.

4. DISCONTINUED OPERATIONS

A. Discontinued Operation Disposed of or Classified as Held for Sale

(1-4) No significant change.

- B. Change in Plan of Sale of Discontinued Operations Not applicable.
- C. Nature of any Significant Continuing Involvement with Discontinued Operations after Disposal Not applicable.
- D. Equity Interest Retained in the Discontinued Operation after Disposal Not applicable.

5. INVESTMENTS

A. Mortgage Loans, including Mezzanine Real Estate Loans

No significant change.

B. Debt Restructuring

No significant change.

C. Reverse Mortgages

No significant change.

D. Loan-Backed Securities

- (1) U.S. government and agency securities and corporate debt securities include loan-backed securities (mortgage-backed securities and asset-backed securities), which are valued using the retrospective adjustment methodology. Prepayment assumptions for the determination of the book/adjusted carrying value, commonly referred to as amortized cost, of loan-backed securities are based on a three-month constant prepayment rate history obtained from external data source vendors.
- (2) The Company did not recognize any other-than-temporary impairments ("OTTIs") on loan-backed securities as of September 30, 2019.
- (3) The Company did not have any loan-backed securities with OTTIs to report by CUSIP as of September 30, 2019.

(4) The following table illustrates the fair value, gross unrealized losses, and length of time that the loan-backed securities have been in a continuous unrealized loss position as of September 30, 2019 and December 31, 2018:

	Septe	mber 30, 2019
The aggregate amount of unrealized losses: 1. Less than 12 months 2. 12 months or longer	\$	18,495 31,043
The aggregate related fair value of securities with unrealized losses: 1. Less than 12 months 2. 12 months or longer		7,916,484 6,178,910
	Decer	mber 31, 2018
The aggregate amount of unrealized losses: 1. Less than 12 months 2. 12 months or longer	Decer \$	190,281 716,011

- (5) The Company believes that it will collect all principal and interest due on all investments that have an amortized cost in excess of fair value. The unrecognized unrealized losses as of September 30, 2019 were primarily caused by interest rate increases and not by unfavorable changes in the credit ratings associated with these securities.
- E. Dollar Repurchase Agreements and/or Securities Lending Transactions Not applicable.
- F. Repurchase Agreements Transactions Accounted for as Secured Borrowing Not applicable.
- **G.** Reverse Repurchase Agreements Transactions Accounted for as Secured Borrowing Not applicable.
- H. Repurchase Agreements Transactions Accounted for as a Sale Not applicable.
- I. Reverse Repurchase Agreements Transactions Accounted for as a Sale Not applicable.
- **J.** Real Estate Not applicable.
- K. Low-Income Housing Tax Credits Not applicable.
- L. Restricted Assets No significant change.
- M. Working Capital Finance Investments Not applicable.
- N. Offsetting and Netting of Assets and Liabilities

The Company does not have any offsetting or netting of assets and liabilities as it relates to derivatives, repurchase and reverse repurchase agreements, and securities borrowing and securities lending activities.

O. Structured Notes

The details of structured notes by CUSIP as of September 30, 2019 and December 31, 2018 are presented below:

	Septembe	er 30, 2019		
CUSIP Identification	Actual Cost	Fair Value	Book/ Adjusted Carrying Value	Mortgage Referenced Security (Yes/No)
912828Q60 912828SA9	\$ 2,066,820 2,163,898	\$ 2,141,154 2,244,554	\$ 2,157,784 2,257,719	No No
Total	\$ 4,230,718	\$ 4,385,708	\$ 4,415,502	
	Decembe	er 31, 2018		
CUSIP Identification	Actual Cost	Fair Value	Book/ Adjusted Carrying Value	Mortgage Referenced Security (Yes/No)
912828Q60 912828SA9	\$ 2,066,820 2,163,898	\$ 2,071,383 2,165,235	\$ 2,119,528 2,218,352	No No

\$ 4,230,718

P. 5GI Securities

Total

The Company does not have any investments with an NAIC designation of 5GI as of September 30, 2019 and December 31, 2018.

\$ 4,236,618

\$ 4,337,880

- Q. Short Sales Not applicable.
- R. Prepayment Penalty and Acceleration Fees Not applicable.

6. JOINT VENTURES, PARTNERSHIPS, AND LIMITED LIABILITY COMPANIES

A-B. No significant change.

7. INVESTMENT INCOME

A–B. No significant change.

8. DERIVATIVE INSTRUMENTS

A-H. No significant change.

9. INCOME TAXES

- A-C. No significant change.
- D. The ratio between the provision for federal income taxes incurred and net income before federal income taxes and net realized capital losses has changed from the prior year primarily due to the annual health insurer fee ("HIF") under Section 9010 of the Patient Protection and Affordable Care Act. The HIF was included in the statutory basis statements of operations, but was non-deductible for income tax purposes in 2018. The Company was required to expense 100% of the estimated annual fee on January 1, 2018. The Company's HIF expense was \$20,008,166 in 2018, which was paid in September 2018. Due to the moratorium in 2019, there is no HIF included in the 2019 statutory basis statements of operations.
- **E-I.** No significant change.

10. INFORMATION CONCERNING PARENT, SUBSIDIARIES, AND AFFILIATES

A-O. Material Related Party Transactions

No significant change.

11. **DEBT**

A–B. The Company had no outstanding debt with third-parties or outstanding Federal Home Loan Bank agreements during 2019 and 2018.

12. RETIREMENT PLANS, DEFERRED COMPENSATION, POSTEMPLOYMENT BENEFITS AND COMPENSATED ABSENCES, AND OTHER POSTRETIREMENT BENEFIT PLANS

A–I. The Company has no defined benefit plans, defined contribution plans, multiemployer plans, consolidated/holding company plans, postemployment benefits, and compensated absences plans and is not impacted by the Medicare Modernization Act on postretirement benefits, since all personnel are employees of United HealthCare Services, Inc. ("UHS"), which provides services to the Company under the terms of a management agreement ("the Agreement").

13. CAPITAL AND SURPLUS, SHAREHOLDERS' DIVIDEND RESTRICTIONS, AND QUASI-REORGANIZATIONS

(1-13) No significant change.

14. LIABILITIES, CONTINGENCIES AND ASSESSMENTS

A-E. No significant change.

F. All Other Contingencies

The Company has been, or is currently involved, in various governmental investigations, audits and reviews. These include routine, regular and special investigations, audits and reviews by the Center for Medicare and Medicaid Services ("CMS"), state insurance and health and welfare departments and other governmental authorities. Certain aspects of the Company's businesses have been reviewed or are currently under review, for reasons including compliance with coding and other requirements under the Medicare risk-adjustment model.

On February 14, 2017, the Department of Justice ("DOJ") announced its decision to pursue certain claims within a lawsuit initially asserted against the Company and filed under seal by a whistleblower in 2011. The whistleblower's complaint, which was unsealed on February 15, 2017, alleges that the Company made improper risk adjustment submissions and violated the False Claims Act. On February 12, 2018, the court granted in part and denied in part the Company's motion to dismiss. In May 2018, the DOJ moved to dismiss the Company's counterclaims, which were filed in March 2018, and moved for partial summary judgment. In March 2019, the court denied the government's motion for partial summary judgment and dismissed the Company's counterclaims without prejudice. The Company cannot reasonably estimate the outcome that may result from this matter given its procedural status.

Risk Adjustment Data Validation Audit – No significant change.

There are no assets that the Company considers to be impaired at September 30, 2019.

15. LEASES

A-B. No significant change.

16. INFORMATION ABOUT FINANCIAL INSTRUMENTS WITH OFF-BALANCE-SHEET RISK AND FINANCIAL INSTRUMENTS WITH CONCENTRATIONS OF CREDIT RISK

(1-4) No significant change.

17. SALE, TRANSFER, AND SERVICING OF FINANCIAL ASSETS AND EXTINGUISHMENTS OF LIABILITIES

A–C. The Company did not participate in any transfers of receivables, financial assets, or wash sales as of September 30, 2019 or December 31, 2018.

18. GAIN OR LOSS TO THE REPORTING ENTITY FROM UNINSURED PLANS AND THE UNINSURED PORTION OF PARTIALLY INSURED PLANS

A-B. No significant change.

C. Medicare or Other Similarly Structured Cost Based Reimbursement Contract

The Medicare Part D program is a partially insured plan. The Company recorded a payable in liability for amounts held under uninsured plans in the statutory basis statements of admitted assets, liabilities, and capital and surplus of \$8,834,520 and \$6,113,833 at September 30, 2019 and December 31, 2018, respectively, for cost reimbursement under the Medicare Part D program for the catastrophic reinsurance and low-income member cost-sharing subsidies. The Company also recorded a receivable of \$6,170,344 and \$2,236,239 and also a payable of \$5,821,996 and \$818,232 at September 30, 2019 and December 31, 2018, respectively, for the Medicare Part D Coverage Gap Discount Program in amounts receivable relating to uninsured plans and liability for amounts held under uninsured plans, respectively, in the statutory basis statements of admitted assets, liabilities, and capital and surplus.

19. DIRECT PREMIUM WRITTEN/PRODUCED BY MANAGING GENERAL AGENTS/THIRD-PARTY ADMINISTRATORS

No significant change.

20. FAIR VALUE MEASUREMENT

The NAIC SAP defines fair value, establishes a framework for measuring fair value, and outlines the disclosure requirements related to fair value measurements. The fair value hierarchy is as follows:

Level 1 — Quoted (unadjusted) prices for identical assets in active markets.

Level 2 — Other observable inputs, either directly or indirectly, including:

- Quoted prices for similar assets in active markets;
- Quoted prices for identical or similar assets in nonactive markets (few transactions, limited information, noncurrent prices, high variability over time, etc.);
- Inputs other than quoted prices that are observable for the asset (interest rates, yield curves, volatilities, default rates, etc.);
- Inputs that are derived principally from or corroborated by other observable market data.

Level 3 — Unobservable inputs that cannot be corroborated by observable market data.

The estimated fair values of bonds, common stocks, and cash equivalents are based on quoted market prices, where available. The Company obtains one price for each security primarily from a third-party pricing service ("pricing service"), which generally uses quoted prices or other observable inputs for the determination of fair value. The pricing service normally derives the security prices through recently reported trades for identical or similar securities, making adjustments through the reporting date based upon available observable market information. For securities not actively traded, the pricing service may use quoted market prices of comparable instruments or discounted cash flow analyses, incorporating inputs that are currently observable in the markets for similar securities. Inputs that are often used in the valuation methodologies include, but are not limited to, non-binding broker quotes, benchmark yields, credit spreads, default rates and prepayment speeds. As the Company is responsible for the determination of fair value, it performs quarterly analyses on the prices received from the pricing service to determine whether the prices are reasonable estimates of fair value. Specifically, the Company compares the prices received from the pricing service to a secondary pricing source; prices reported by its custodian, its investment consultant and third-party investment advisors. Additionally, the Company compares changes in the reported market values and returns to relevant market indices to test the reasonableness of the reported prices. The Company's internal price verification procedures and review of fair value methodology documentation provided by independent pricing services have not historically resulted in an adjustment in the prices obtained from the pricing service.

In instances in which the inputs used to measure fair value fall into different levels of the fair value hierarchy, the fair value measurement has been determined based on the lowest-level input that is significant to the fair value measurement in its entirety. The Company's assessment of the significance of a particular item to the fair value measurement in its entirety requires judgment, including the consideration of inputs specific to the asset or liability.

A. Fair Value

(1) Fair Value Measurements at Reporting Date

The following tables present information about the Company's financial assets that are measured and reported at fair value at September 30, 2019 and December 31, 2018, in the statutory basis statements of admitted assets, liabilities, and capital and surplus according to the valuation techniques the Company used to determine their fair values:

Description for Each Class of Asset or Liability	(Level 1)	(Level 2)	eptember 30,	Net Asset Value (NAV)	Total
Assets at fair value: Perpetual preferred stock: Industrial and misc Parent, subsidiaries, and affiliates	\$ - -	\$ - 	\$ - 	\$ - 	\$ - -
Total perpetual preferred stocks					
Bonds: U.S. governments Industrial and misc Hybrid securities Parent, subsidiaries, and affiliates	- - -	- - - -	- - - -	- - - -	
Total bonds					
Common stock: Industrial and misc Parent, subsidiaries, and affiliates	31,305,784		<u>-</u>	<u>-</u>	31,305,784
Total common stock	31,305,784				31,305,784
Derivative assets: Interest rate contracts Foreign exchange contracts Credit contracts Commodity futures contracts Commodity forward contracts	- - - - -	- - - -	: : : :	- - - - -	: : : :
Total derivatives	-	-	-	-	-
Money-market funds Separate account assets	18,014,573	-		<u>-</u>	18,014,573
Total assets at fair value/NAV	\$ 49,320,357	\$ -	\$ -	\$ -	\$ 49,320,357
Liabilities at fair value: Derivative liabilities	\$ -	<u>\$ -</u> _	<u>\$ -</u>	\$ -	
Total liabilities at fair value	\$ -	\$ -	\$ -	\$ -	\$ -

	December 31, 2018											
Description for Each Class of Asset or Liability	(Level 1)	(Level 2)	(Level 3)	Net Asset Value (NAV)	Total							
Assets at fair value: Perpetual preferred stock: Industrial and misc Parent, subsidiaries, and affiliates	\$ - 	\$ - 	\$ - 	\$ - 	\$ - 							
Total perpetual preferred stocks	<u> </u>											
Bonds: U.S. governments Industrial and misc Hybrid securities Parent, subsidiaries, and affiliates	- - - -	- - - -	- - - -	- - - -	- - - - -							
Total bonds	<u> </u>											
Common stock: Industrial and misc Parent, subsidiaries, and affiliates	11,621,975 -			<u>-</u>	11,621,975 -							
Total common stock	11,621,975				11,621,975							
Derivative assets: Interest rate contracts Foreign exchange contracts Credit contracts Commodity futures contracts Commodity forward contracts	- - - - -	- - - -	- - - -	- - - -	- - - - -							
Total derivatives	-	-	-	-	-							
Money-market funds Separate account assets	7,234,802	<u>-</u>	<u>-</u>	<u>-</u>	7,234,802							
Total assets at fair value/NAV	\$ 18,856,777	<u>\$ - </u>	<u>\$ - </u>	<u>\$ - </u>	\$ 18,856,777							
b. Liabilities at fair value:												
Derivative liabilities	<u>\$ -</u>	<u>\$ -</u>	<u>\$ -</u>	<u>\$ -</u>								
Total liabilities at fair value	\$ -	\$ -	\$ -	\$ -	\$ -							

There were no transfers between Levels 1 and 2 during the nine months ended September 30, 2019 and the year ended December 31, 2018.

- (2) The Company does not have any financial assets with a fair value hierarchy of Level 3 that were measured and reported at fair value for the nine months ended September 30, 2019 and the year ended December 31, 2018.
- (3) Transfers between fair value hierarchy levels, if any, are recorded as of the beginning of the reporting period in which the transfer occurs. There were no transfers between Levels 1, 2 or 3 of any financial assets or liabilities during the nine months ended September 30, 2019 and the year ended December 31, 2018.
- (4) The Company has no investments reported with a fair value hierarchy of Level 2 or Level 3 as of September 30, 2019 and December 31, 2018 and therefore have no valuation technique to disclose.
- (5) The Company has no derivative assets and liabilities to disclose.
- B. Fair Value Combination Not applicable.

C. Aggregate Fair Value Hierarchy

The aggregate fair value by hierarchy of all financial instruments as of September 30, 2019 and December 31, 2018, is presented in the table below:

					_						
Types of Financial Investment	Aggregate Fair Value	Admitted Assets		(Level 1)	Sep	tember 30, 201 (Level 2)	(Level 3)	Ne	t Asset Value (NAV)		Practicable ying Value)
U.S. government and agency securities	\$ 80,341,166	\$ 78,049,350	\$	36,141,802	\$	44,199,364	\$ -	\$	-	\$	-
State and agency municipal securities	24,108,888	22,860,981		-		24,108,888	-		-		-
City and county municipal securities	18,698,861	17,755,181		-		18,698,861	-		-		-
Corporate debt securities	90,286,727	88,638,657		-		90,286,727	-		-		-
Cash equivalents	18,014,573	18,014,573		18,014,573		-	-		-		-
Equity (including marketable common stock)	31,305,784	31,305,784		31,305,784	_	-					-
Total bonds, cash equivalents and equity (including marketable common stocks)	¢ 262.755.000	¢ 256 624 526	s	85,462,159	•	177 202 040	\$ -	¢		\$	
(including marketable common stocks)	\$ 262,755,999	\$ 256,624,526	φ	00,402,109	φ	177,293,840	\$ -	\$		ş	
					Dec	cember 31, 201	8				
Types of Financial Investment	Aggregate Fair Value	Admitted Assets		(Level 1)		(Level 2)	(Level 3)	Ne	t Asset Value (NAV)		Practicable ying Value)
U.S. government and agency securities	\$ 83.591.512	\$ 84.249.909	\$	52,476,195	\$	31.115.317	\$ -	\$	-	\$	_
State and agency municipal securities	22,396,056	22,228,375				22,396,056	-		-		-
City and county municipal securities	16,270,482	16.167.397		_		16,270,482	-		_		-
Corporate debt securities	91,000,305	92,280,638		-		91,000,305					
Cash equivalents	7.234.802	7,234,802		7.234.802			-		_		-
Equity (including marketable common stock)	11,621,975	11,621,975		11,621,975	_	-			-		
Total bonds and equity											
(including marketable common stocks)	\$ 232,115,132	\$ 233,783,096	\$	71,332,972	\$	160,782,160	\$ -	\$	-	\$	-

- D. Not Practicable to Estimate Fair Value Not applicable.
- E. Investments Measured Using the NAV Practical Expedient Not applicable.

21. OTHER ITEMS

The Company is now including money-market funds in the 2019 Note 20A (1) Fair Value Measurements at Reporting Date table. The Company has elected to present similar activity in the 2018 Note 20A (1) Fair Value Measurements at Reporting Date table for comparability. Similarly, the Company is now including cash equivalents (which includes money-market funds) in the 2019 Note 20C Aggregate Fair Value Hierarchy table. The Company has elected to present similar activity in the 2018 Note 20C Aggregate Fair Value Hierarchy table for comparability.

A–H. No significant change.

22. EVENTS SUBSEQUENT

Subsequent events have been evaluated through November 13, 2019, which is the date these statutory basis financial statements were available for issuance.

There are no recognized or non-recognized Type I or Type II events subsequent to September 30, 2019, that require recognition or disclosure.

23. REINSURANCE

A-D. No significant change.

24. RETROSPECTIVELY RATED CONTRACTS AND CONTRACTS SUBJECT TO REDETERMINATION

A–B. No significant change.

C. Pursuant to the ACA, the Company's commercial business is subject to retrospectively rated features based on the actual medical loss ratios experienced on the commercial lines of business. The formula is calculated pursuant to the ACA guidance. The total amount of direct premiums written for the commercial lines of business subject to the retrospectively rated features was \$5,266,366 and \$9,770,334, representing 1% of total direct premiums written as of September 30, 2019 and December 31, 2018.

Pursuant to the ACA, the Company's Medicare business is subject to retrospectively rated features based on the actual medical loss ratios experienced on the Medicare line of business. The formula is calculated pursuant to the ACA guidance. The total amount of direct premiums written for the Medicare line of business subject to the retrospectively rated features was \$587,864,617 and \$625,746,989, representing 60% and 54% of total direct premiums written as of September 30, 2019 and December 31, 2018, respectively.

The Company has Medicare Part D risk-corridor amounts from CMS which are subject to a retrospectively rated feature related to Part D premiums. The Company has estimated accrued retrospective premiums related to certain Part D premiums based on guidelines determined by CMS. The formula is tiered and based on the bid medical loss ratio. The amount of Medicare Part D direct premiums written subject to the retrospectively rated feature was \$20,078,294 and \$26,800,137 representing 2% of total direct premiums written for September 30, 2019 and December 31, 2018.

CMS has released the final Medicaid Managed Care Rule which is subject to each State's administration elections. This rule is the first major update to the Medicaid Managed Care regulations in more than a decade. Many items including a minimum loss ratio requirement were implemented for contracts with an effective date starting on or after July 1, 2017 while other elements of the regulation will be implemented over the following decade. Pursuant to the regulations, for contracts effective on or after July 1, 2017 premiums associated with the Company's Medicaid line of business is subject to retrospectively rated features based on the actual medical loss ratios experienced on this product. The calculation is pursuant to the Medicaid Managed Care guidance. The total amount of direct premiums written for the Medicaid line of business for which a portion is subject to the retrospectively rated features was \$375,671,939 and \$526,685,356, representing 39% and 45% of total direct premiums written as of September 30, 2019 and December 31, 2018, respectively.

D. The Company is required to maintain a specific minimum loss ratio on the comprehensive commercial and Medicare lines of business. The following table discloses the minimum medical loss ratio rebate liability which is included in aggregate health policy reserves in the statutory basis statements of admitted assets, liabilities, and capital and surplus for the nine months ended September 30, 2019 and the year ended December 31, 2018:

	1	2 Small Group	3 Large Group	4 Other Categories	5
	Individual	Employer	Employer	with Rebates	Total
Prior reporting year					
(1) Medical loss ratio rebates incurred	\$ -	\$ -	\$ 4,240	\$ -	\$ 4,240
(2) Medical loss ratio rebates paid	-	197	4,042	5,639,093	5,643,332
(3) Medical loss rebates unpaid	-	-	-	2,190,529	2,190,529
(4) Plus reinsurance assumed amounts	XXX	XXX	XXX	XXX	-
(5) Less reinsurance ceded amounts	XXX	XXX	XXX	XXX	-
(6) Rebates unpaid net of reinsurance	XXX	XXX	XXX	XXX	2,190,529
Current reporting year-to-date					
(7) Medical loss ratio rebates incurred	-	-	-	-	-
(8) Medical loss ratio rebates paid	-	-	-	2,190,529	2,190,529
(9) Medical loss rebates unpaid	-	-	-	-	-
(10) Plus reinsurance assumed amounts	XXX	XXX	XXX	XXX	-
(11) Less reinsurance ceded amounts	XXX	XXX	XXX	XXX	-
(12) Rebates unpaid net of reinsurance	XXX	XXX	XXX	XXX	-

E. Risk-Sharing Provisions of the Affordable Care Act

(1) The Company has accident and health insurance premiums in 2019 and 2018 subject to the risk-sharing provisions of the ACA.

The ACA imposed fees and premium stabilization provisions on health insurance issuers offering comprehensive commercial health insurance. The three premium stabilization programs are commonly referred to as the 3Rs – risk adjustment, reinsurance, and risk corridors.

Risk Adjustment – The permanent risk adjustment program, designed to mitigate the potential impact of adverse selection and provide stability for health insurance issuers, applies to all nongrandfathered not subject to transitional relief in the individual and small group markets both inside and outside of the insurance exchanges. Premium adjustments pursuant to the risk adjustment program are accounted for as premium subject to redetermination and user fees are accounted for as assessments.

Reinsurance – The transitional reinsurance program was designed to protect issuers in the individual market from an expected increase in large claims due to the elimination of preexisting condition limitations. The transitional reinsurance program was effective from 2014 through 2016 and applied to all issuers of major medical commercial products and third party administrators. Contributions attributable to enrollees in ACA compliant individual plans, including program administrative costs, were accounted for as ceded premium and payments received were accounted for as ceded benefit recoveries. The portion of the individual contributions earmarked for the U.S. Treasury was accounted for as an assessment. Contributions made for enrollees in fully insured plans other than ACA compliant individual plans, including program administrative costs and payments to the U.S. Treasury, were treated as assessments.

Risk Corridors – The temporary risk corridors program, designed to provide some aggregate protection against variability for issuers in the individual and small group markets during the period 2014 through 2016, applied to Qualified Health Plans in the individual and small group markets both inside and outside of the insurance exchanges. Premium adjustments pursuant to the risk corridors program were accounted for as premium adjustments for retrospectively rated contracts.

September 30, 2019

(2) The following table presents the current year impact of risk-sharing provisions of the ACA on assets, liabilities and operations.

a. Permanent ACA Risk Adjustment Program

. Fermanent ACA Nisk Adjustment Frogram	Septen	11061 30, 2013
<u>Assets</u>		
 Premium adjustments receivable due to ACA Risk Adjustment (including high-risk pool payments) 	\$	9,134
<u>Liabilities</u>		
2. Risk adjustment user fees payable for ACA Risk Adjustment		1,671
Premium adjustments payable due to ACA Risk Adjustment (including high risk pool premium)		257,821
Operations (Revenue & Expense)		
 Reported as revenue in premium for accident and health contracts (written/collected) due to ACA Risk Adjustment 		(142,260)
Reported in expenses as ACA risk adjustment user fees (incurred/paid)		1,685
Transitional ACA Reinsurance Program		
<u>Assets</u>	•	
 Amounts recoverable for claims paid due to ACA Reinsurance Amounts recoverable for claims unpaid due to ACA Reinsurance (Contra Liability) 	\$	-
Amounts receivable relating to uninsured plans for contributions for ACA Reinsurance		-
<u>Liabilities</u>		
Liabilities for contributions payable due to ACA Reinsurance not reported as ceded premium		-
5. Ceded reinsurance premiums payable due to ACA Reinsurance		-
Liability for amounts held under uninsured plans contributions for ACA Reinsurance		_
Operations (Revenue & Expense)		
7. Ceded reinsurance premiums due to ACA Reinsurance		-
8. Reinsurance recoveries (income statement) due to ACA		
reinsurance payments or expected payments		975
ACA Reinsurance contributions - not reported as ceded premium		-
Temporary ACA Risk Corridors Program		
<u>Assets</u>		
Accrued retrospective premium due to ACA Risk Corridors	\$	-
Liabilities		
Reserve for rate credits or policy experience rating refunds due to ACA Risk Corridors		-
Operations (Revenue & Expense)		
3. Effect of ACA Risk Corridors on net premium income (paid/received)4. Effect of ACA Risk Corridors on change in reserves for rate credits		-

The following table is a rollforward of prior year ACA risk-sharing provisions for asset and liability (3) balances, along with reasons for adjustments to prior year balances.

					Diffe	rences	Adju	stments			Balances as of orting Date		
	the Pr on Busin before De	ed During rior Year ess Written ecember 31 Prior Year	the Cur on Busine before De	or Paid as of rent Year ess Written ecember 31 rior Year	Prior Year		To Prior Year Balances	To Prior Year Balances 8	_	Cumulative Balance from Prior Years (Col 1 - 3 + 7)	Cumulative Balance from Prior Years (Col 2 - 4 + 8)		
	1 Receivable	(Payable)	3 Receivable	(Payable)			Receivable (Payable		Ref	9 Receivable	10 (Payable)		
Permanent ACA Risk Adjustment Program 1. Premium Adjustment Receivable (including high-risk pool payments) 2. Premium Adjustment (Payable)	\$ -	\$ -	\$ 276	\$ -	\$ (276)	\$ -	\$ 1,548	\$ -	Α	\$ 1,272	\$ -		
(including high-risk pool premium)		(137,187)		(31,037)		(106,150)		106,150	В				
Subtotal ACA Permanent Risk Adjustment Program		(137,187)	276	(31,037)	(276)	(106,150)	1,548	106,150		1,272			
Transitional ACA Reinsurance Program Amounts recoverable for claims paid Amounts recoverable for claims	1,235	-	2,210	-	(975)	-	975	-	С	-	-		
unpaid (contra liability) 3. Amounts receivable relating to	-	-	-	-	-	-	-	-	D	-	-		
uninsured plans 4. Liabilities for contributions payable due to ACA Reinsurance—not	-	-	-	-	-	-	-	-	Е	-	-		
reported as ceded premium 5. Ceded reinsurance premiums payable	-	-	-	-	-	-	-	-	F G	-	-		
Liability for amounts held under uninsured plans	-	-	-	-	-	-	-	-	н	-	-		
7. Subtotal ACA Transitional Reinsurance Program	1,235		2,210		(975)		975						
Temporary ACA Risk Corridors Program Accrued retrospective premium Reserve for rate credits or policy	-	-	-	-	-	-	-	-	ı	-	-		
experience rating refunds									J				
Subtotal ACA Risk Corridors Program													
d. Total for ACA Risk-Sharing Provisions	\$ 1,235	<u>\$ (137,187</u>)	\$ 2,486	\$ (31,037)	\$ (1,251)	<u>\$ (106,150</u>)	\$ 2,523	\$ 106,150		\$ 1,272	\$ -		

(4) The Company does not have any risk corridor receivables or payables to present in the table below.

	Accr	ued Dur	ina th	e Prior		Received or Paid as of			Differences			Adjustments					Unsettled Balances as of the Reporting Date					
	Year	on Busi ore Dec	ness embe	Written 31 of	th Busi	the Current Year on Business Written Before December 31 of the Prior Year		Acc L Pay	r Year crued ess ments	Prior Year Accrued Less Payments (Col 2–4)		To Prior Year Balances		To Prior Year Balances		Year			Cumulative Balance from Prior Years (Col 1–3+7)		Prior Years	
		1		2		3		4		5		6		7		8		9	•		10	
Risk Corridors Program Year:	Rece	eivable	(Pa	yable)	Rece	eivable	(Pa	yable)	Rece	eivable	(Pa	yable)	Rece	ivable	(Pay	yable)	Ref	Rece	ivable	(Pa	yable)	
a. 2014																						
1. Accrued retrospective premium	\$	-	\$	-	\$	-	\$	-	\$	-	\$	-	\$	-	\$	-	Α	\$	-	\$	-	
Reserve for rate credits or policy experience rating refunds		-		-		-		-		-		-		-		-	В		-		-	
b. 2015																						
Accrued retrospective premium		-		-		-		-		-		-		-		-	С		-		-	
Reserve for rate credits or policy experience rating refunds		-		-		-		-		-		-		-		-	D		-		-	
c. 2016																						
1. Accrued retrospective premium		-		-		-		-		-		-		-		-	Ε		-		-	
Reserve for rate credits or policy experience rating refunds		-		-		-		-		-		-		-		-	F		-		-	
d. Total for Risk Corridors	\$	-	\$	-	\$	-	\$	-	\$	-	\$	-	\$	-	\$	-	_	\$	-	\$	-	

В.

C.

D.

A. The risk adjustment receivable as of September 30, 2019 was adjusted based on the final CMS Summary Report on Permanent Risk Adjustment Transfers for the 2018 Benefit Year. The risk adjustment receivable as of December 31, 2018 utilized paid claims through October 31, 2018. The adjustment to the December receivable balance reflects the true up to final results for the 2018 Benefit Year. The risk adjustment receivable was further adjusted based on the CMS Summary Report of 2017 Benefit Year Risk Adjustment Data Validation Adjustments to Risk Adjustment Transfers.

B. The risk adjustment payable as of September 30, 2019 was adjusted based on the final CMS Summary Report on Permanent Risk Adjustment Transfers for the 2018 Benefit Year. The risk adjustment payable as of December 31, 2018 utilized paid claims through October 31, 2018. The adjustment to the December payable balance reflects the true up to final results for the 2018 Benefit Year. The risk adjustment payable as of September 30, 2019 was further adjusted based on the CMS Summary Report of 2017 Benefit Year Risk Adjustment Data Validation Adjustments to Risk Adjustment Transfers.

C. Actual reinsurance receipts exceeded anticipated results due to a higher final coinsurance rate.

D. N/A

E. N/A

F. N/A

G. N/A

H. N/A

J. N/A

J. N/A

(5) The following table discloses ACA risk corridor receivable balances by risk corridor program year.

	1	2	3	4	5	6
Risk Corridors Program Year:	Estimated Amou to be Filed or Fin Amount Filed with CMS	al Amounts for		Asset Balanc (Gross of Nor ved admissions) (1-2-3))-	I Net Admitted Asset (4-5)
a. 2014	\$ 76	63 \$	35 \$	128 \$	- \$ -	- \$ -
b. 2015	-	-		-		
c. 2016		-		-		<u> </u>
d. Total (a+b+c)	\$ 76	63 \$	35 \$	128 \$	- \$ -	- \$ -

25. CHANGE IN INCURRED CLAIMS AND CLAIMS ADJUSTMENT EXPENSES

Changes in estimates related to the prior year incurred claims are included in total hospital and medical expenses in the current year in the statutory basis statements of operations. The following tables disclose paid claims, incurred claims, and the balance in the claims unpaid, accrued medical incentive pool and bonus amounts, aggregate health claim reserves, health care and other amounts receivable and reinsurance recoverables at September 30, 2019 and December 31, 2018:

	Se	ptember 30, 2019	
•	Current Year	Prior Years	
	Incurred	Incurred	
	Claims	Claims	Total
Beginning of year claim reserve Paid claims—net of health care receivables*	\$ -	\$(118,666,267)	\$(118,666,267)
and reinsurance recoveries collected	737,707,823	82,274,470	819,982,293
End of year claim reserve	 141,854,844	7,098,259	148,953,103
Incurred claims excluding the change in health care receivables and reinsuance recoverables as presented below	879,562,667	(29,293,538)	850,269,129
Beginning of year health care receivables* and reinsurance recoverables End of year health care receivables*	-	32,174,030	32,174,030
and reinsurance recoverables	 (30,948,845)	(5,066,039)	(36,014,884)
Total incurred claims	\$ 848,613,822	\$ (2,185,547)	\$ 846,428,275

^{*}Health care receivables excludes provider loans and advances not yet expensed of \$303 and \$0 for 2019 and 2018, respectively.

	D	ecember 31, 2018	
	Current Year Incurred Claims	Prior Years Incurred Claims	Total
Beginning of year claim reserve Paid claims—net of health care receivables*	\$ -	\$(103,441,185)	\$(103,441,185)
and reinsurance recoveries collected End of year claim reserve	 885,091,656 115,869,226	81,926,798 2,797,041	967,018,454 118,666,267
Incurred claims excluding the change in health care receivables and reinsuance recoverables as presented below	1,000,960,882	(18,717,346)	982,243,536
Beginning of year health care receivables* and reinsurance recoverables End of year health care receivables*	-	26,719,627	26,719,627
and reinsurance recoverables Total incurred claims	\$ (29,743,448) 971,217,434	(2,430,582) \$ 5,571,699	(32,174,030) \$ 976,789,133

^{*}Health care receivables excludes provider loans and advances not yet expensed of \$0 and \$123 for 2018 and 2017, respectively.

The liabilities for claims unpaid, accrued medical incentive pool and bonus amounts, aggregate health claim reserves, net of health care receivable and reinsurance recoverables as of December 31, 2018 was \$86,492,237. As of September 30, 2019, \$82,274,470 has been paid for incurred claims attributable to insured events of prior years. Reserves remaining for prior years, net of healthcare receivable and reinsurance recoverables are now \$2,032,220 as a result of re-estimation of unpaid claims. Therefore, there

has been \$2,185,547 favorable prior year development since December 31, 2018 to September 30, 2019. The primary drivers consist of favorable development as a result of a change in the provision for adverse deviations in experience of \$5,273,199 and \$1,275,876 in capitation expenses; partially offset by unfavorable development of \$2,587,868 in retroactivity for inpatient, outpatient, physician, and pharmacy claims, \$1,130,938 in provider settlements and \$501,306 in stop-loss recoveries. At December 31, 2018, the Company recorded \$5,571,699 unfavorable prior year development related to \$6,217,608 in retroactivity for inpatient, outpatient, physician, and pharmacy claims and \$2,817,768 in ARO recoveries; partially offset by favorable development as a result of a change in the provision for adverse deviations in experience of \$3,940,798. Original estimates are increased or decreased, as additional information becomes known regarding individual claims, which could have an impact to the accruals for medical loss ratio rebates and retrospectively rated contracts. As a result of the prior year effects, on a regular basis, the Company adjusts revenue and the corresponding liability and/or receivable related to retrospectively rated policies and the impact of the change is included as a component of change in unearned premium reserves and reserve for rate credits in the statutory basis statements of operations.

The Company incurred claims adjustment expenses of \$38,681,763 and \$49,941,411 for the nine months ended September 30, 2019 and the year ended December 31, 2018, respectively. These costs are included in the management service fees paid by the Company to UHS as a part of its management agreement. The following tables disclose paid claims adjustment expense ("CAE"), incurred CAE, and the balance in the unpaid claim adjustment expenses reserve for the nine months ended September 30, 2019 and the year ended December 31, 2018:

	Sep	otember 30, 2019	December 31, 2018		
Total claims adjustment expenses incurred Less current year unpaid claims adjustment expenses Add prior year unpaid claims adjustment expenses	\$	38,681,763 (1,139,680) 916,943	\$	49,941,411 (916,943) 965,946	
Total claims adjustment expenses paid	\$	38,459,026	\$	49,990,414	

26. INTERCOMPANY POOLING ARRANGEMENTS

A-G. No significant change.

27. STRUCTURED SETTLEMENTS

A-B. No significant change.

28. HEALTH CARE AND OTHER AMOUNTS RECEIVABLE

A-B. No significant change.

29. PARTICIPATING POLICIES

No significant change.

30. PREMIUM DEFICIENCY RESERVES

The following table summarizes the Company's premium deficiency reserves as of September 30, 2019 and December 31, 2018:

September 30, 2019

	•	•
Liability carried for premium deficiency reserves	\$	-
2. Date of the most recent evaluation of this liability	9/30/2	2019
3. Was anticipated investment income utilized in this calculation?	Yes X	No
	December	r 31, 2018
1. Liability carried for premium deficiency reserves	\$	-
2. Date of the most recent evaluation of this liability	12/31	1/2018
3. Was anticipated investment income utilized in this calculation?	Yes X	No

31. ANTICIPATED SALVAGE AND SUBROGATION

No significant change.

GENERAL INTERROGATORIES

PART 1 - COMMON INTERROGATORIES

GENERAL

1.1	Did the reporting entity experience any material transactions requiring the filing of Disclosure of Material Transactions with the State of Domicile, as required by the Model Act?					Yes [] N	lo [X]	
1.2							Yes [] N	lo []
2.1] N	lo [X]
2.2	If yes, date of change:								
3.1	Is the reporting entity a member of an Insurance Holding Company System consisting of two or more affiliated persons, one or more of which is an insurer? If yes, complete Schedule Y, Parts 1 and 1A.						Yes [X] N	lo []
3.2	Have there been any substantial changes in the organizational chart s	since the prior q	uarter end?				Yes [X] N	lo []
3.3	If the response to 3.2 is yes, provide a brief description of those chan July 19, 2019 Greater Phoenix Collaborative Care, P.C., a Arizona pro Delaware corporation, acquired all of the outstanding equity of 4C Me July 23, 2019Equian Parent Corp., and its subsidiaries, became a August 30, 2019USHEALTH Group, Inc., a Delaware corporation Golden Rule Financial Corporation, a Delaware corporation. September 30, 2019POMCO of Florida Ltd., Inc., a Florida limited lia September 30, 2019Pomcoplus, LLC, a New York limited lia September 30, 2019MAMSI Insurance Resources, LLC, a Maryl Maryland limited liability company. September 30, 2019	ofessional corpo edical Group, PL a wholly owned a n, and its subside ability company, corporation, me ability company, land limited liabi	C, a Arizona private limi subsidiary of OptumInsig liaries, was incorporated merged with and into UI rged with and into POM merged with and into UI lity company, merged wi	ted company wight, Inc., a Delay I as a wholly ow MR, Inc., a Dela CO, Inc., a Dela MR, Inc., a Dela thand into One	th subsidiarie vare corpora ned subsidia ware corpora ware corpora ware corpora Net PPO, LL	es. ation. ary of ation. ation. ation. ation.			
3.4	Is the reporting entity publicly traded or a member of a publicly traded	I group?					Yes [X] N	lo []
3.5	If the response to 3.4 is yes, provide the CIK (Central Index Key) cod	e issued by the	SEC for the entity/group	•			000	07317	766
4.1	<u> </u>						Yes [] N	lo [X]
4.2	If yes, provide the name of the entity, NAIC Company Code, and state ceased to exist as a result of the merger or consolidation.	e of domicile (us	e two letter state abbrev	viation) for any e	ntity that has	3			
	1 Name of Entity		2 NAIC Company Code	3 State of Don	nicile				
5.	If the reporting entity is subject to a management agreement, includir in-fact, or similar agreement, have there been any significant changes If yes, attach an explanation.					Yes [] No [х]	N/A [
6.1	State as of what date the latest financial examination of the reporting	entity was made	e or is being made				12/3	31/20	018
6.2	State the as of date that the latest financial examination report becan date should be the date of the examined balance sheet and not the d	ne available fron late the report w	n either the state of dom as completed or release	icile or the repo	rting entity. T	「his 	12/3	31/20	014
6.3	State as of what date the latest financial examination report became the reporting entity. This is the release date or completion date of the date).	examination rep	port and not the date of t	the examination	(balance sh	eet	06/0	06/20	016
6.4	By what department or departments?								
6.5	Rhode Island Department of Business Regulation Have all financial statement adjustments within the latest financial ex- statement filed with Departments?	amination report	been accounted for in a	a subsequent fir	ancial	Yes [] No []	N/A [X
6.6	Have all of the recommendations within the latest financial examination	on report been o	complied with?			Yes [] No []	N/A [X
7.1	Has this reporting entity had any Certificates of Authority, licenses or registrations (including corporate registration, if applicable) suspended or revoked by any governmental entity during the reporting period?						Yes [] N	lo [X]
7.2	If yes, give full information:								
8.1	.1 Is the company a subsidiary of a bank holding company regulated by the Federal Reserve Board?						Yes [] N	lo [X]
8.2	If response to 8.1 is yes, please identify the name of the bank holding	g company.							
8.3	Is the company affiliated with one or more banks, thrifts or securities	firms?					Yes [X] N	lo []
8.4	If response to 8.3 is yes, please provide below the names and location regulatory services agency [i.e. the Federal Reserve Board (FRB), the Insurance Corporation (FDIC) and the Securities Exchange Commission (FDIC) and the Securities (FDIC) (FDIC	e Office of the C	omptroller of the Curren	cy (OCC), the F	ederal Depo				
	1 Affiliata Nama		2		3 4 3P 000	5	6		
	Affiliate Name Optum Bank, Inc.	Salt Lake City	ocation (City, State)	FF	RB OCC	FDIC YES	SEC NO		

GENERAL INTERROGATORIES

9.1	Are the senior officers (principal executive officer, principal financial officer, principal accounting officer or controller, or persons performing similar functions) of the reporting entity subject to a code of ethics, which includes the following standards?	Yes [X] No []
	(c) Compliance with applicable governmental laws, rules and regulations;	
	(d) The prompt internal reporting of violations to an appropriate person or persons identified in the code; and (e) Accountability for adherence to the code.	
9.11	If the response to 9.1 is No, please explain:	
0.0	Has the code of ethics for senior managers been amended?	V [V] N- []
9.2 9.21	If the response to 9.2 is Yes, provide information related to amendment(s).	Yes [X] No []
9.21	Non-material updates to existing Code.	
9.3	Have any provisions of the code of ethics been waived for any of the specified officers?	Yes [] No [X]
9.31	If the response to 9.3 is Yes, provide the nature of any waiver(s).	100 [] No [X]
	FINANCIAL	
10.1	Does the reporting entity report any amounts due from parent, subsidiaries or affiliates on Page 2 of this statement?	Yes [X] No []
10.2	If yes, indicate any amounts receivable from parent included in the Page 2 amount:\$	475,791
	INVESTMENT	
11.1	Were any of the stocks, bonds, or other assets of the reporting entity loaned, placed under option agreement, or otherwise made available for	V
11.2	use by another person? (Exclude securities under securities lending agreements.) If yes, give full and complete information relating thereto:	Yes [] No [X]
12.	Amount of real estate and mortgages held in other invested assets in Schedule BA:	
13.	Amount of real estate and mortgages held in short-term investments:	
14.1 14.2	If yes, please complete the following:	res [] No [X]
	Prior Year-End	Current Quarter
	Book/Adjusted Carrying Value	Book/Adjusted Carrying Value
14.21	Bonds	\$0
	Preferred Stock \$ 0	\$ 0
14.23	Common Stock \$ 0	\$0
14.24	Short-Term Investments \$0	\$0
	Mortgage Loans on Real Estate	\$0
	All Other\$0	\$0
	Total Investment in Parent, Subsidiaries and Affiliates (Subtotal Lines 14.21 to 14.26)	\$0
14.28	Total Investment in Parent included in Lines 14.21 to 14.26 above	\$0
15.1	Has the reporting entity entered into any hedging transactions reported on Schedule DB?	Yes [] No [X]
	If yes, has a comprehensive description of the hedging program been made available to the domiciliary state?	
16.	For the reporting entity's security lending program, state the amount of the following as of the current statement date:	
10.		e n
	 16.1 Total fair value of reinvested collateral assets reported on Schedule DL, Parts 1 and 2. 16.2 Total book adjusted/carrying value of reinvested collateral assets reported on Schedule DL, Parts 1 and 2. 	φ
	16.3 Total payable for securities lending reported on the liability page.	
	10.0 10tal payable for accurrica ichania reported on tile llability bade,	U

GENERAL INTERROGATORIES

	1					2				
5	Name of Custod	lian(s)			<u> </u>	Custodian Addr	ess	V 1 NV 1000		
Bank of New York Mel										
Northern Trust				J S. Lasalle, C	nicago, iL	00075				
For all agreements that location and a comple		n the requirement	ts of the NAIC Fin	ancial Conditior	Examiner	s Handbook, p	rovide the nam	ne,		
1 2 Name(s) Location(s)			='		C	3 Complete Expla	nation(s)			
Have there been any of If yes, give full informa			the custodian(s) i	identified in 17.	during the	e current quarte	er?	,	Yes [] No
1 Old Custo	odian		2 ustodian	3 Date of C	hange		4 Reason			
Investment management make investment deci such. ["that have ac	sions on behalf of th	ne reporting entity	. For assets that a	are managed in						
	Name of Firm o	r Individual		2 Affiliation						
JPMorgan Investment	Management Inc.			U						
Deutsche Investment										
Internally Managed										
managou										
17.5097 For those firm	ns/individuals listed i	in the table for Qu	uestion 17.5, do a	ıny firms/individu					v .	
17.5097 For those firm		in the table for Qu	uestion 17.5, do a	ıny firms/individu					Yes [[X] No
17.5097 For those firm designated w	ns/individuals listed i	in the table for Quonore than 10% of	uestion 17.5, do a the reporting entit	iny firms/individuy's assets?					Yes [[X] No
17.5097 For those firm designated w	ns/individuals listed iith a "U") manage m	in the table for Quonore than 10% of with the reporting	uestion 17.5, do a the reporting entit entity (i.e. designa	iny firms/individuty's assets?	listed in the	e table for Que	estion 17.5, doe	es the		-
17.5097 For those firm designated w	ns/individuals listed i ith a "U") manage m viduals unaffiliated v inder management a	in the table for Qu nore than 10% of with the reporting aggregate to more	uestion 17.5, do a the reporting entit entity (i.e. designa e than 50% of the	iny firms/individuy's assets?ated with a "U") reporting entity	listed in the s assets?	e table for Que	estion 17.5, doe	es the	Yes [-
17.5097 For those firm designated w 17.5098 For firms/indi total assets u	ns/individuals listed i ith a "U") manage m viduals unaffiliated v inder management a	in the table for Quore than 10% of with the reporting aggregate to more table for 17.5 with	uestion 17.5, do a the reporting entit entity (i.e. designa e than 50% of the	iny firms/individuy's assets?ated with a "U") reporting entity	listed in the s assets?	e table for Que	estion 17.5, doe	es the	Yes [-
17.5097 For those firm designated w 17.5098 For firms/indi total assets u For those firms or indi	ns/individuals listed i ith a "U") manage m viduals unaffiliated v inder management a	in the table for Qu nore than 10% of with the reporting aggregate to more	uestion 17.5, do a the reporting entit entity (i.e. designa e than 50% of the	iny firms/individuy's assets?ated with a "U") reporting entity	listed in the s assets?	e table for Que	estion 17.5, doe	es the	Yes [[X] No
17.5097 For those firm designated w 17.5098 For firms/indi total assets u For those firms or inditable below. 1 Central Registration	ns/individuals listed ith a "U") manage m viduals unaffiliated v inder management a	in the table for Quore than 10% of with the reporting aggregate to more table for 17.5 with	uestion 17.5, do a the reporting entit entity (i.e. designa e than 50% of the n an affiliation cod	iny firms/individu ty's assets? ated with a "U") reporting entity le of "A" (affiliate	listed in the s assets?	e table for Que	estion 17.5, doe	mation for the	Yes [5 Investme
17.5097 For those firm designated w 17.5098 For firms/indi total assets u For those firms or inditable below. 1 Central Registration Depository Number	ns/individuals listed ith a "U") manage m viduals unaffiliated v inder management a viduals listed in the t	in the table for Quore than 10% of with the reporting aggregate to more table for 17.5 with 2	uestion 17.5, do a the reporting entit entity (i.e. designate than 50% of the an an affiliation code	iny firms/individu by's assets?ated with a "U") reporting entity le of "A" (affiliate	listed in the sassets?ed) or "U" (e table for Que unaffiliated), pr	rovide the infor	mation for the	Yes [5 Investme fanagem Agreeme (IMA) Fil
17.5097 For those firm designated w 17.5098 For firms/indi total assets u For those firms or inditable below. 1 Central Registration Depository Number 107038	ns/individuals listed if the a "U") manage mividuals unaffiliated vinder management aviduals listed in the fill the state of the state	in the table for Quantitation in the table for 10% of with the reporting aggregate to more table for 17.5 with 2 Name of Firm or lat Management Inc.	uestion 17.5, do a the reporting entit entity (i.e. designe than 50% of the n an affiliation cod	iny firms/individu by's assets?ated with a "U") reporting entity le of "A" (affiliate	listed in the sassets? ed) or "U" (e table for Que unaffiliated), pr dentifier (LEI)	rovide the information Registress	mation for the	Yes [5 Investme Ianagem Agreeme (IMA) Fil
17.5097 For those firm designated w 17.5098 For firms/indi total assets u For those firms or inditable below. 1 Central Registration Depository Number 107038 104518	ns/individuals listed ith a "U") manage m viduals unaffiliated v inder management a viduals listed in the t	in the table for Quore than 10% of with the reporting aggregate to more table for 17.5 with 2 Name of Firm or lat Management Incut Management American Incut Incu	uestion 17.5, do a the reporting entit entity (i.e. designate than 50% of the man affiliation cod Individual c	iny firms/individu ty's assets?	listed in the sassets? ed) or "U" (continued) or "General Continued) or "General Continued Co	e table for Que unaffiliated), pr	rovide the informal Registress SEC	mation for the	Yes [5 Investme danagem Agreeme (IMA) Fil 0
17.5097 For those firm designated w 17.5098 For firms/indi total assets u For those firms or inditable below. 1 Central Registration Depository Number 107038 104518	ns/individuals listed ith a "U") manage m viduals unaffiliated v inder management a viduals listed in the t Under management a	in the table for Quore than 10% of with the reporting aggregate to more table for 17.5 with 2 Name of Firm or 1 th Management Incut Management American Incut	uestion 17.5, do a the reporting entit entity (i.e. designate than 50% of the man affiliation cod Individual c. er icas Inc.	ated with a "U") reporting entity le of "A" (affiliate Le 549:	listed in the sassets? ed) or "U" (in a sassets) and the same same same same same same same sam	e table for Que unaffiliated), pr dentifier (LEI) XMM6K69 CT3B128	revide the informal RegistressEC SEC SEC	mation for the	Yes [5 Investme Ianagem Agreeme (IMA) Fil 0
17.5097 For those firm designated w 17.5098 For firms/indi total assets u For those firms or inditable below. 1 Central Registration Depository Number 107038 104518	ns/individuals listed ith a "U") manage m viduals unaffiliated v inder management a viduals listed in the t Under management a	in the table for Quore than 10% of with the reporting aggregate to more table for 17.5 with 2 Name of Firm or 1 th Management Incut Management American Incut	uestion 17.5, do a the reporting entit entity (i.e. designate than 50% of the man affiliation cod Individual c. er icas Inc.	ated with a "U") reporting entity le of "A" (affiliate Le 549:	listed in the sassets? ed) or "U" (in a sassets) and the same same same same same same same sam	e table for Que unaffiliated), pr dentifier (LEI) XMM6K69 CT3B128	revide the informal RegistressEC SEC SEC	mation for the	Yes [5 Investme Ianagem Agreeme (IMA) Fil 0
17.5097 For those firm designated w 17.5098 For firms/indi total assets u For those firms or inditable below. 1 Central Registration Depository Number 107038 104518 Have all the filing requ	ns/individuals listed ith a "U") manage m viduals unaffiliated v inder management a viduals listed in the t Under management a	in the table for Quore than 10% of with the reporting aggregate to more table for 17.5 with 2 Name of Firm or 1 th Management Incut Management American Incut	uestion 17.5, do a the reporting entit entity (i.e. designate than 50% of the man affiliation cod Individual c. er icas Inc.	ated with a "U") reporting entity le of "A" (affiliate Le 549:	listed in the sassets? ed) or "U" (in a sassets) and the same same same same same same same sam	e table for Que unaffiliated), pr dentifier (LEI) XMM6K69 CT3B128	revide the informal RegistressEC SEC SEC	mation for the	Yes [5 Investme Ianagem Agreeme (IMA) Fil 0
17.5097 For those firm designated w 17.5098 For firms/inditotal assets u For those firms or inditable below. 1 Central Registration Depository Number 107038 104518 Have all the filing requiff no, list exceptions:	ns/individuals listed in the a "U") manage moviduals unaffiliated vander management aviduals listed in the function of the properties of the Purplements of the Purpl	in the table for Quore than 10% of with the reporting aggregate to more table for 17.5 with 2 Name of Firm or Int Management Incut Management American posses and Proceed	uestion 17.5, do a the reporting entit entity (i.e. designe than 50% of the n an affiliation cod Individual c. er icas Inc.	any firms/individuly's assets? ated with a "U") reporting entity le of "A" (affiliate Le 549: CZ8:	gal Entity It 800W78QHV4)	e table for Que unaffiliated), pr dentifier (LEI) XXM6K69 CT3B128	rovide the information Registres SEC	mation for the	Yes [5 Investme Ianagem Agreeme (IMA) Fil 0
17.5097 For those firm designated w 17.5098 For firms/inditotal assets u For those firms or inditable below. 1 Central Registration Depository Number 107038	ns/individuals listed in the a "U") manage moviduals unaffiliated winder management a viduals listed in the functional street in the function of the Purpular Street in the report of the Purpular securities, the report in the report of the Purpular securities, the report in the purpular securities, the report of the Purpular securities and the purpular securities are securities.	in the table for Quore than 10% of with the reporting aggregate to more table for 17.5 with 2 Name of Firm or 1 th Management Inches the Management American Sposes and Proceed orting entity is cerein the table for 17.5 with the management American Sposes and Proceed orting entity is cerein the management and the management American Sposes and Proceed orting entity is cerein the management and the management	uestion 17.5, do a the reporting entit entity (i.e. designate than 50% of the n an affiliation cod Individual c. er icas Inc. dures Manual of the	any firms/individuly's assets?	listed in the sassets? ed) or "U" (case of the sassets of the sasset of the sa	e table for Que unaffiliated), pr dentifier (LEI) XXMM6K69 CT3B128 sis Office been designated 5GI	rovide the information Registrates SEC SEC SEC SEC security:	mation for the	Yes [5 Investme Ianagem Agreeme (IMA) Fil 0
17.5097 For those firm designated w 17.5098 For firms/inditotal assets u For those firms or inditable below. 1 Central Registration Depository Number 107038	ns/individuals listed in the a "U") manage moviduals unaffiliated winder management aviduals listed in the full state of the properties of the Purpose of th	in the table for Quore than 10% of with the reporting aggregate to more table for 17.5 with 2 Name of Firm or 1 th Management Inches the Management American Sposes and Proceed orting entity is cerein the table for 17.5 with the management American Sposes and Proceed orting entity is cerein the management and the management American Sposes and Proceed orting entity is cerein the management and the management	uestion 17.5, do a the reporting entit entity (i.e. designate than 50% of the n an affiliation cod Individual c. er icas Inc. dures Manual of the	any firms/individuly's assets?	listed in the sassets? ed) or "U" (case of the sassets of the sasset of the sa	e table for Que unaffiliated), pr dentifier (LEI) XXMM6K69 CT3B128 sis Office been designated 5GI	rovide the information Registrates SEC SEC SEC SEC security:	mation for the	Yes [5 Investme Ianagem Agreeme (IMA) Fil 0
17.5097 For those firm designated w 17.5098 For firms/indi total assets u For those firms or inditable below. 1 Central Registration Depository Number 107038 104518 14518 1670, list exceptions: By self-designating 50 a. Documentation security is not a b. Issuer or obligo	ns/individuals listed in the a "U") manage moviduals unaffiliated vinder management aviduals listed in the following management aviduals listed in the following management aviduals listed in the following management available. The securities is the representation of the purpose available. The securities is the representation of the purpose available. The securities is the representation of the purpose available.	in the table for Questioner than 10% of with the reporting aggregate to more table for 17.5 with table for	uestion 17.5, do a the reporting entit entity (i.e. designate than 50% of the man affiliation code Individual c. er icas Inc. dures Manual of the rtifying the followingsis of the securit and principal payr	nny firms/individulty's assets?	listed in the s assets? ed) or "U" ((gal Entity II) 300W78QHV4) 8K4EEEX8QV0 ment Analyst each self-cor an NAIG	e table for Que unaffiliated), pr dentifier (LEI) XMM6K69 CT3B128 sis Office been designated 5GI C CRP credit ra	rovide the information Registrates SEC SEC SEC SEC security:	mation for the	Yes [5 Investme Ianagem Agreeme (IMA) Fil 0
17.5097 For those firm designated w 17.5098 For firms/indi total assets u For those firms or inditable below. 1 Central Registration Depository Number 107038 104518 Have all the filing requal fino, list exceptions: By self-designating 50 a. Documentation security is not a b. Issuer or obligo c. The insurer has	ns/individuals listed in the "U") manage moviduals unaffiliated vander management aviduals listed in the function of the Purposition of the Purpos	in the table for Questioner than 10% of with the reporting aggregate to more table for 17.5 with table for 17.5 with table for 17.5 with Management Incut Management American American and Process and Process and Process and Process and Incurrence to a full credit analymitracted interest on of ultimate pages.	uestion 17.5, do a the reporting entit entity (i.e. designate than 50% of the man affiliation code Individual c. er icas Inc. dures Manual of the rtifying the following tysis of the securit and principal payryment of all contra	any firms/individuly's assets?	listed in the s assets? ed) or "U" ((gal Entity II 300W780HV4) 8K4EEEX80V0 ment Analys each self-c or an NAIG	e table for Que unaffiliated), pr dentifier (LEI) XMM6K69 CT3B128 sis Office been designated 5GI C CRP credit ra	Register SEC SEC SEC SEC security:	mation for the	Yes [5 Investme Ianagem Agreeme (IMA) Fil 0
17.5097 For those firm designated w 17.5098 For firms/indi total assets u For those firms or inditable below. 1 Central Registration Depository Number 107038 104518 14518 1670, list exceptions: By self-designating 50 a. Documentation security is not a b. Issuer or obligo	ns/individuals listed in the "U") manage moviduals unaffiliated vander management aviduals listed in the function of the Purposition of the Purpos	in the table for Questioner than 10% of with the reporting aggregate to more table for 17.5 with table for 17.5 with table for 17.5 with Management Incut Management American American and Process and Process and Process and Process and Incurrence to a full credit analymitracted interest on of ultimate pages.	uestion 17.5, do a the reporting entit entity (i.e. designate than 50% of the man affiliation code Individual c. er icas Inc. dures Manual of the rtifying the following tysis of the securit and principal payryment of all contra	any firms/individuly's assets?	listed in the s assets? ed) or "U" ((gal Entity II 300W780HV4) 8K4EEEX80V0 ment Analys each self-c or an NAIG	e table for Que unaffiliated), pr dentifier (LEI) XMM6K69 CT3B128 sis Office been designated 5GI C CRP credit ra	Register SEC SEC SEC SEC security:	mation for the	Yes [5 Investme Ianagem Agreeme (IMA) Fil 0
17.5097 For those firm designated w 17.5098 For firms/inditotal assets u For those firms or inditable below. 1 Central Registration Depository Number 107038	ns/individuals listed in the a "U") manage moviduals unaffiliated winder management a viduals listed in the following management and the second of the properties of the Purpose of the Pu	in the table for Queen than 10% of with the reporting aggregate to more table for 17.5 with table for 17.5 with table for 17.5 with table for 18.5 with table for 19.5	uestion 17.5, do a the reporting entity (i.e. designe than 50% of the n an affiliation code of the nericas Inc	any firms/individulty's assets?	gal Entity It 300W780HV4 3K4EEEX8QV0 nent Analys each self-cor an NAIG	e table for Que unaffiliated), pr dentifier (LEI) XXM6K69 CT3B128 sis Office been designated 5GI C CRP credit ra	Registres SEC SEC Security:	mation for the	Yes [5 Investme Ianagem Agreeme (IMA) Fil 0
17.5097 For those firm designated w 17.5098 For firms/indi total assets u For those firms or inditable below. 1 Central Registration Depository Number 107038 104518 104518 105 a. Documentation security is not a b. Issuer or obligor. The insurer has the reporting entit By self-designating PL a. The security warb. The reporting er	Ins/individuals listed in the a "U") manage moviduals unaffiliated winder management aviduals listed in the fill by the fill b	in the table for Questioner than 10% of with the reporting aggregate to more table for 17.5 with table for	uestion 17.5, do a the reporting entity (i.e. designate than 50% of the man affiliation code in an affiliation code in a filiation code in a code in a filiation code in a code in	ated with a "U") reporting entity le of "A" (affiliate le of "A" (affili	listed in the sassets? ed) or "U" (gal Entity Id 300W78QHV4) 3044EEEX8QV0 ment Analys each self-cor an NAIC and principal f each self-ed for the self-ed for the self-ed	e table for Que unaffiliated), pr dentifier (LEI) XMM6K69 CT3B128 sis Office been designated 5GI C CRP credit ra l. designated PL security.	restion 17.5, does revide the information of the in	mation for the	Yes [5 Investme Ianagem Agreeme (IMA) Fil 0
17.5097 For those firm designated w 17.5098 For firms/indi total assets u For those firms or inditable below. 1 Central Registration Depository Number 107038 104518 104518 104518 105 a. Documentation security is not a b. Issuer or obligor. The insurer has the reporting entit By self-designating PL a. The security was b. The reporting er c. The NAIC Designation of the security was b. The reporting er c. The NAIC Designation of the security was b. The reporting er c. The NAIC Designation of the security was b. The reporting er c. The NAIC Designation of the security was b. The reporting er c. The NAIC Designation of the security was b. The reporting er c. The NAIC Designation of the security was b. The reporting er c. The NAIC Designation of the security was b. The reporting er c. The NAIC Designation of the security was b. The reporting er c. The NAIC Designation of the security was b. The reporting er c. The NAIC Designation of the security was b. The reporting er c. The NAIC Designation of the security was b. The reporting er c. The NAIC Designation of the security was b. The reporting er c. The NAIC Designation of the security was b. The reporting er c. The NAIC Designation of the security was b. The reporting er c. The NAIC Designation of the security was b. The security was b. The reporting er c. The NAIC Designation of the security was because	ns/individuals listed in the a "U") manage moviduals unaffiliated winder management a viduals listed in the following management and the second of the properties of the Purpose of the Pu	in the table for Questioner than 10% of with the reporting aggregate to more table for 17.5 with table for	uestion 17.5, do a the reporting entity (i.e. designate than 50% of the man affiliation code in an affiliation code in a filiation code in an affiliation code in a filiation code in	ated with a "U") reporting entity le of "A" (affiliate Le Caracter and le of "A" (affiliate	listed in the s assets? ed) or "U" ((gal Entity II 300W78QHV4) 8K4EEEX8QV0 nent Analys each self-cor an NAIC and principal	e table for Que unaffiliated), pr dentifier (LEI) XMM6K69 CT3B128 sis Office been designated 5GI C CRP credit ra designated PL security. apacity as a NF	restion 17.5, does not	mation for the	Yes [5 Investme Ianagem Agreeme (IMA) Fil 0
17.5097 For those firm designated w 17.5098 For firms/indi total assets u For those firms or inditable below. 1 Central Registration Depository Number 107038 104518 Have all the filing requal fino, list exceptions: By self-designating 50 a. Documentation security is not a b. Issuer or obligo c. The insurer has the reporting entit By self-designating PL a. The security was b. The reporting er c. The NAIC Design on a current privators.	ns/individuals listed in the "U") manage moviduals unaffiliated winder management aviduals listed in the fundament in the fun	in the table for Queen than 10% of with the reporting aggregate to more table for 17.5 with table for 17.5	uestion 17.5, do a the reporting entity (i.e. designer than 50% of the man affiliation code in an affiliation code in its incomplex in a control in the its incomplex in a control in	ated with a "U") reporting entity le of "A" (affiliate Le Le S49: C28: he NAIC Investruments acted interest and NAIC CRP in kamination by state security with the security wit	gal Entity In 300W780HV4) sk4EEEX80V0 anent Analysteach self-cor an NAIO and principal feach self-ed for the salits legal cate insurar e SVO.	e table for Que unaffiliated), pr dentifier (LEI) XXM6K69 CT3B128 sis Office been designated 5GI C CRP credit ra designated PL security. apacity as a Nface regulators.	Register SEC	es the mation for the ered With or PL	Yes [5 Investme danagem Agreeme (IMA) Fil 0

GENERAL INTERROGATORIES

PART 2 - HEALTH

1. Operating Percentages:

	1.1 A&H loss percent		
	1.2 A&H cost containment percent		2.3 %
	1.3 A&H expense percent excluding cost containment expenses		8.9 %
2.1	Do you act as a custodian for health savings accounts?		Yes [] No [X]
2.2	If yes, please provide the amount of custodial funds held as of the reporting date	.\$	
2.3	Do you act as an administrator for health savings accounts?		Yes [] No [X]
2.4	If yes, please provide the balance of the funds administered as of the reporting date	.\$	
3.	Is the reporting entity licensed or chartered, registered, qualified, eligible or writing business in at least two states?		Yes [X] No []
3.1	If no, does the reporting entity assume reinsurance business that covers risks residing in at least one state other than the state of domicile of the reporting entity?		Yes [] No []

Showing All New Reinsurar	nce Treaties	- Current \	ear to Date

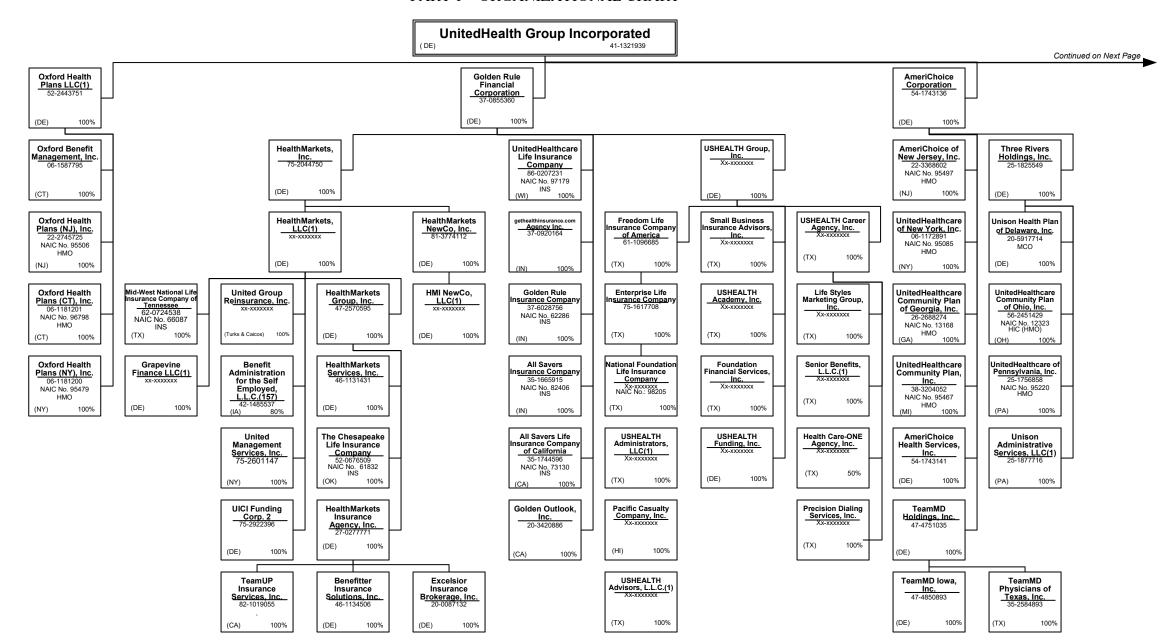
		Snowing All New Reinsurar	ice rreaties	- Current Yea	ar to Date		
1	2	Showing All New Reinsurar 3 4	5	6	7	8 Certified	9 Effective Date of
NAIC	ID	Effective	Domiciliary	Type of		Reinsurer Rating	Certified Reinsurer
Company Code	Number	Date Name of Reinsurer	Jurisdiction	Reinsurance Ceded	Type of Reinsurer	(1 through 6)	Rating
· · · · · · · · · · · · · · · · · · ·						t	
						·	
	 					t	
						ļ	
						t	
	 					f	
	t			-		f	
						[
						}	
						<u> </u>	
· · · · · · · · · · · · · · · · · · ·							
						<u> </u>	
	 					t	
			<u> </u>			[
· · · · · · · · · · · · · · · · · · ·						ļ	
·						t	
							
						<u> </u>	
	 					t	
						[
· · · · · · · · · · · · · · · · · · ·						ļ	
						f	
·						[
ļ	 			-		ł	
l	 					t	
	 			-		t	
	İ			-		[
	I						
						<u> </u>	
	 			-		t	
	l			1	l		

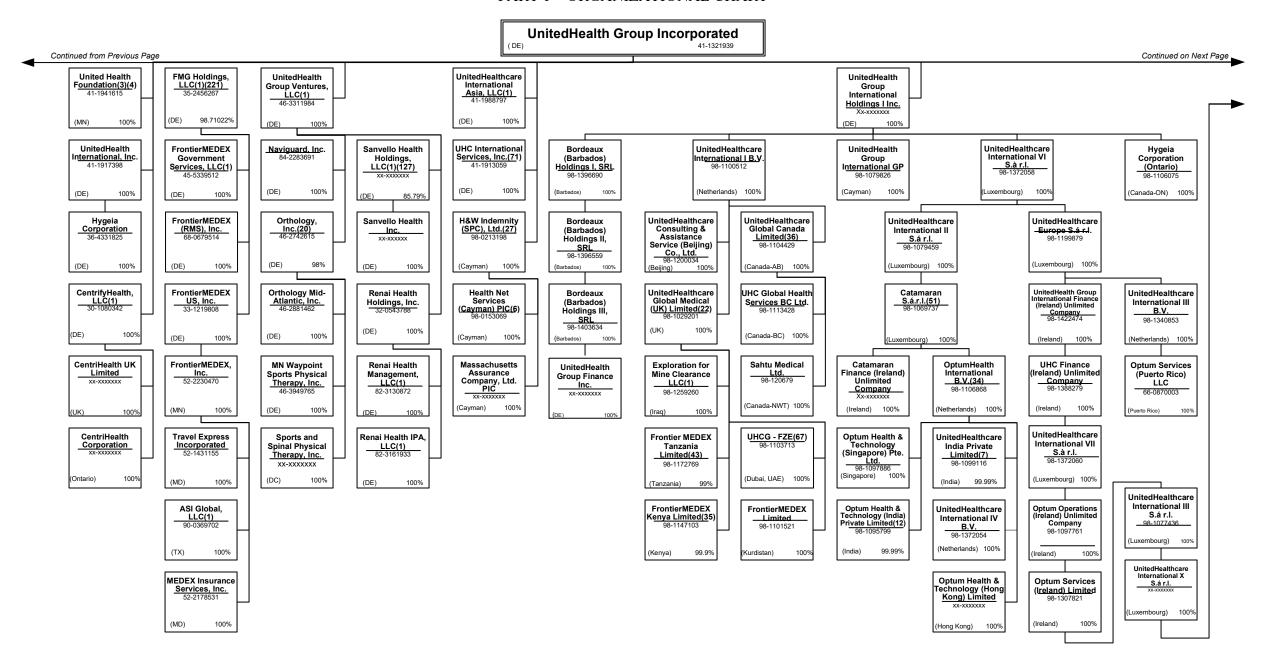
SCHEDULE T - PREMIUMS AND OTHER CONSIDERATIONS

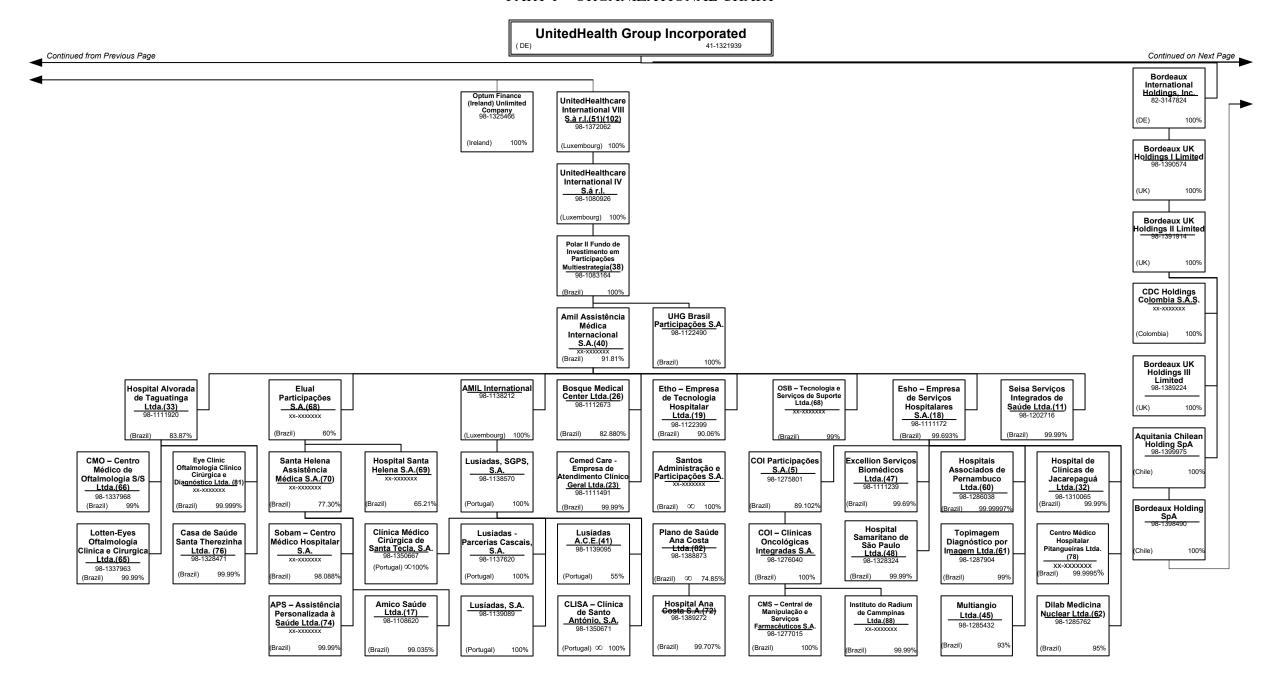
Current Year to Date - Allocated by States and Territories Direct Business Only Federal Employees Life and Health Annuity Active Accident and **Benefits** Premiums & Property/ Total Status Other Casualty Medicaid Columns 2 Deposit-Type Health Program Premiums States, etc (a) Title XVIII Title XIX Premiums Consideration Premiums Through 7 Contracts 1. Alabama ALN. Alaska 2. ΑK N 0 3. Arizona ΑZ .N. 0 4. Arkansas AR N 0 5. California CA N 0 6. Colorado . CO N 0 7. Connecticut ... CT N 0 8. Delaware 0 DE N District of Columbia DC 9. N 0 10. Florida. FL N. 0 Georgia .. 11. GΑ N 0 12. Hawaii .. ΗΙ .N. 0 13. Idaho .. ID N 0 Illinois 14. Ш N 0 15. Indiana .. IN N 0 16. lowa .. IΑ N 0 17. Kansas KS N 0 18. Kentucky. ΚY N 0 19. Louisiana LA N. 0 20. Maine. MF N 0 21. Maryland . MD .N. 0 155.281.104 22. Massachusetts ... 155.281.104 MA 23. Michigan . М N 0 24. Minnesota 0 MN N Mississippi 25. MS N 0 26. Missouri . 0 MO N. 27. Montana MT N 0 28. Nebraska. NE .N. 0 29. Nevada .. NV N 0 73 385 110 73 385 110 30. New Hampshire NH 1 31. New Jersey .. . N.I N 0 32. New Mexico NM N 0 33. New York . NY N 0 North Carolina ... 34. NC N 0 35. North Dakota ... - ND N. 0 36. Ohio. ОН N 0 37. Oklahoma ... OK .N. 0 38. Oregon .. OR N 0 134 179 895 39. 134 179 895 Pennsylvania ... PΑ 1 572.757.677 40. Rhode Island. 5.266.366 375.671.939 RI L ..191,819,372 South Carolina ... 41. SC N 0 42. South Dakota ... 0 SD N 43. Tennessee ... TN N 0 44. Texas TX N. 0 45. Utah .. UT N 0 .33.199.136 46. Vermont. VT L .33.199.136 47. Virginia .. VA N 0 48. Washington . WA N 0 West Virginia .. 49. . WV N 0 50. Wisconsin ... WI N 0 51. Wyoming. WY N. 0 American Samoa AS 52. N 0 53. Guam . GU .N. 0 Puerto Rico .. 54. PR N 0 55. U.S. Virgin Islands ... VI N 0 Northern Mariana 56. N 0 Islands MP 57. Canada CAN N 0 Aggregate Other 58. 0 0 OT XXX 0 0 0 0 59. 587.864.617 375.671.939 968 802 922 Subtotal XXX 5 266 366 0 0 0 0 Reporting Entity 60. Contributions for Employee Benefit Plans XXX 61. Totals (Direct Business) 587,864,617 0 0 968,802,922 0 5,266,366 375,671,939 XXX **DETAILS OF WRITE-INS** 58001. XXX 58002. XXX 58003 58998. Summary of remaining write-ins for Line 58 from overflow page ..0 ..0 ..0 .0 ..0 .0 ..0 .0 XXX Totals (Lines 58001 through 58003 plus 58998)(Line 58 58999 0 0 0 0 0 0 0 0 above) XXX

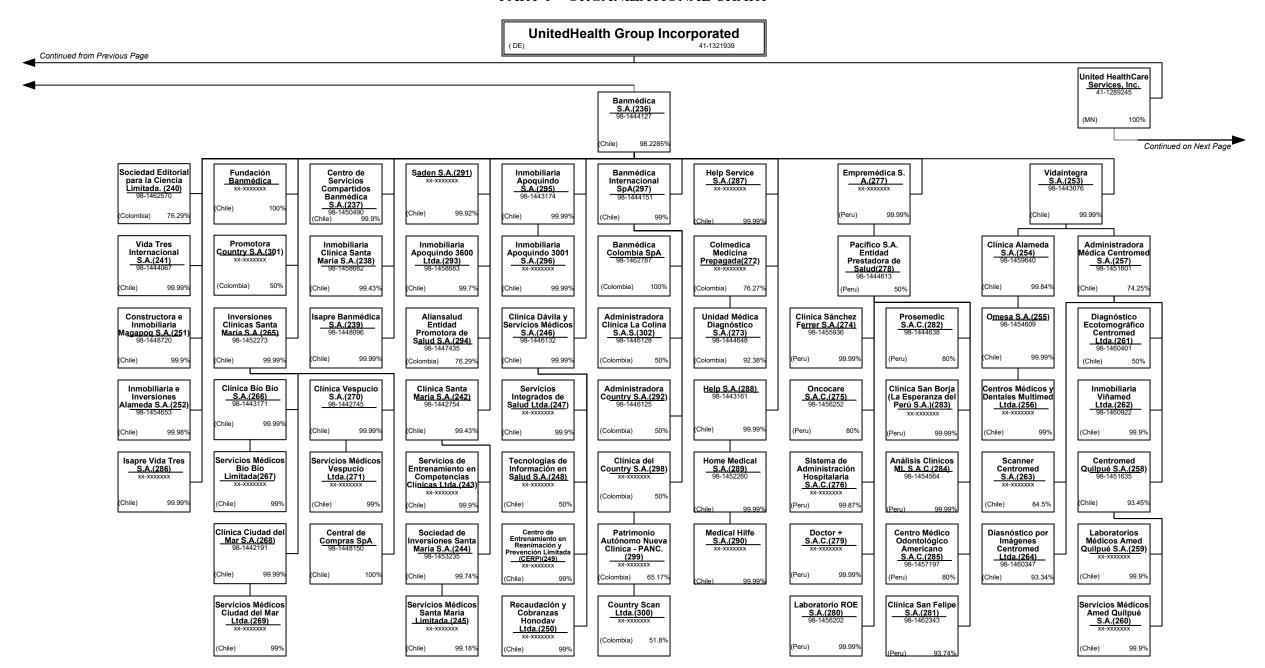
ı) Active Status Counts:	
L - Licensed or Chartered - Licensed Insurance carrier or domiciled RRG5	R - Registered - Non-domiciled RRGs0
E - Eligible - Reporting entities eligible or approved to write surplus lines in the state0	Q - Qualified - Qualified or accredited reinsurer0
N - None of the above - Not allowed to write business in the state	

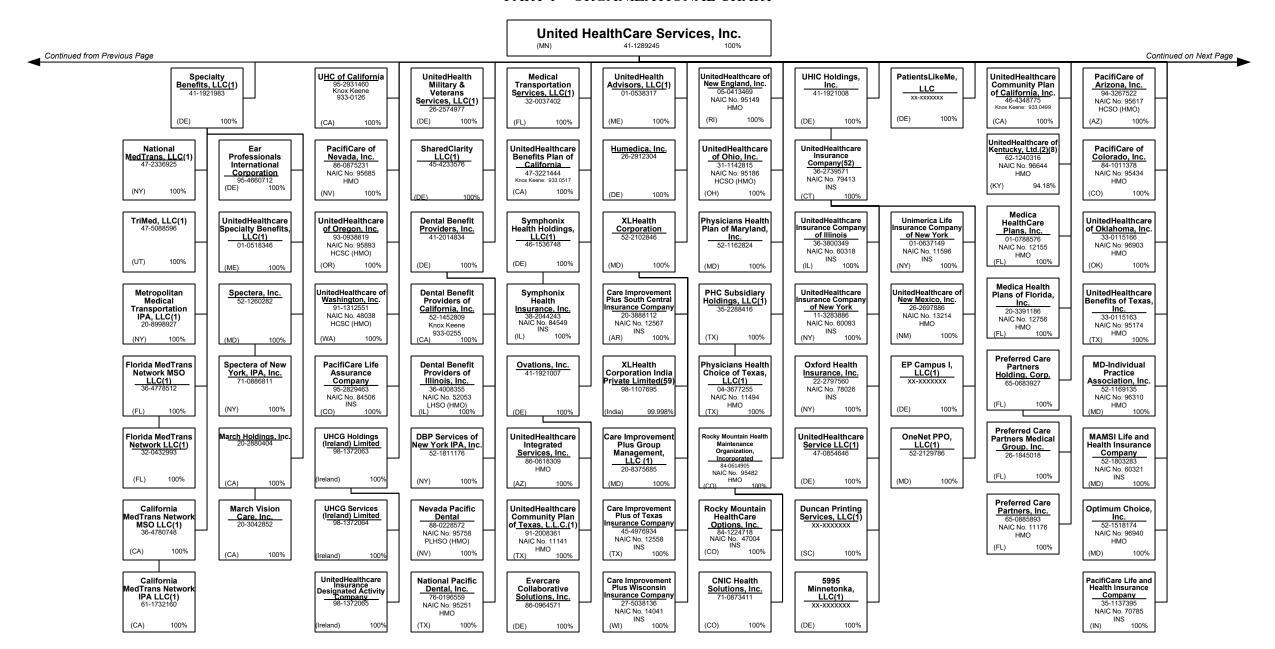
Premiums are allocated by state based on geographic market.

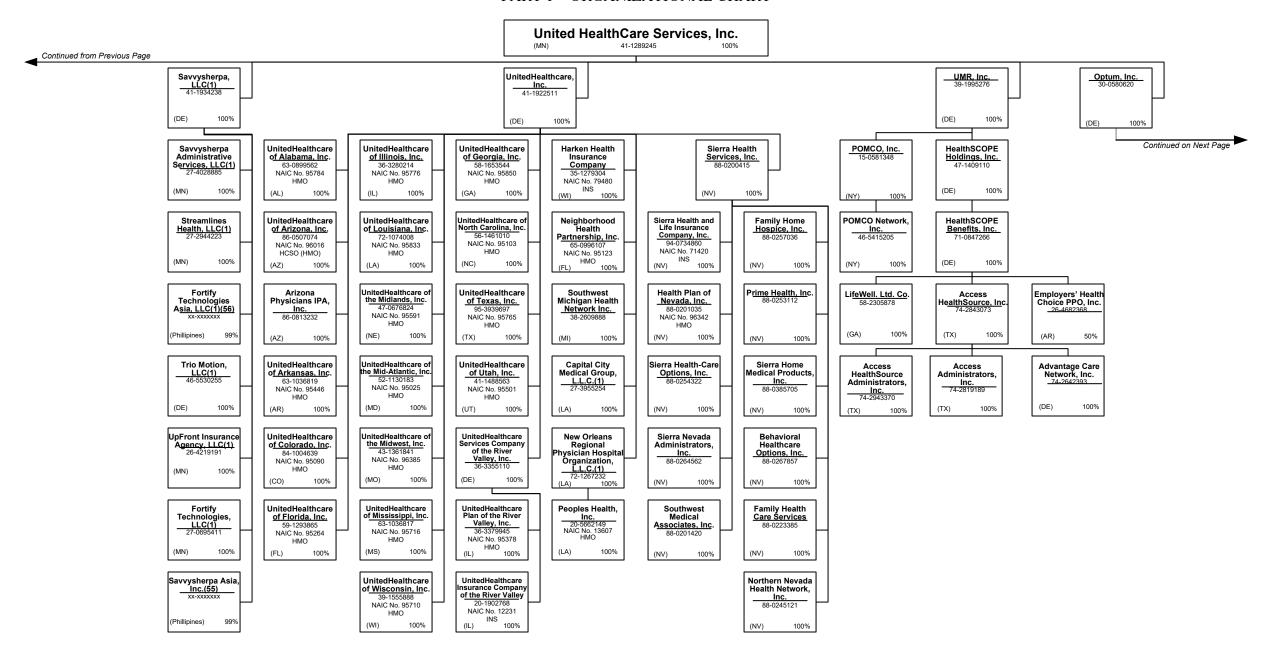


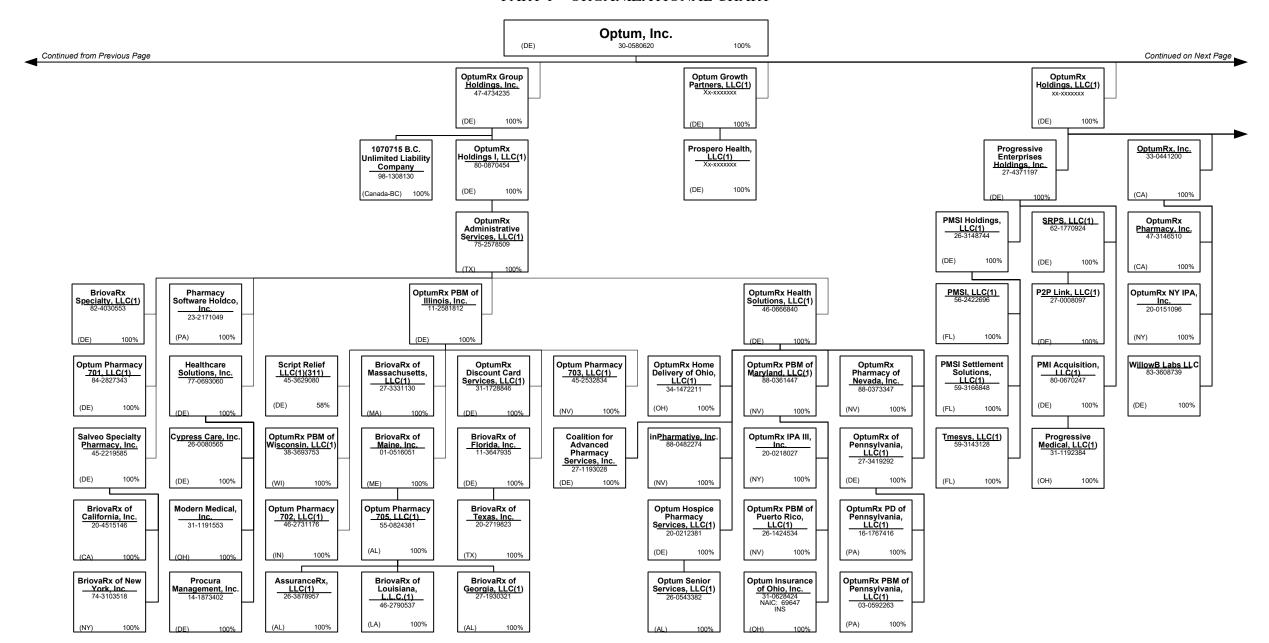


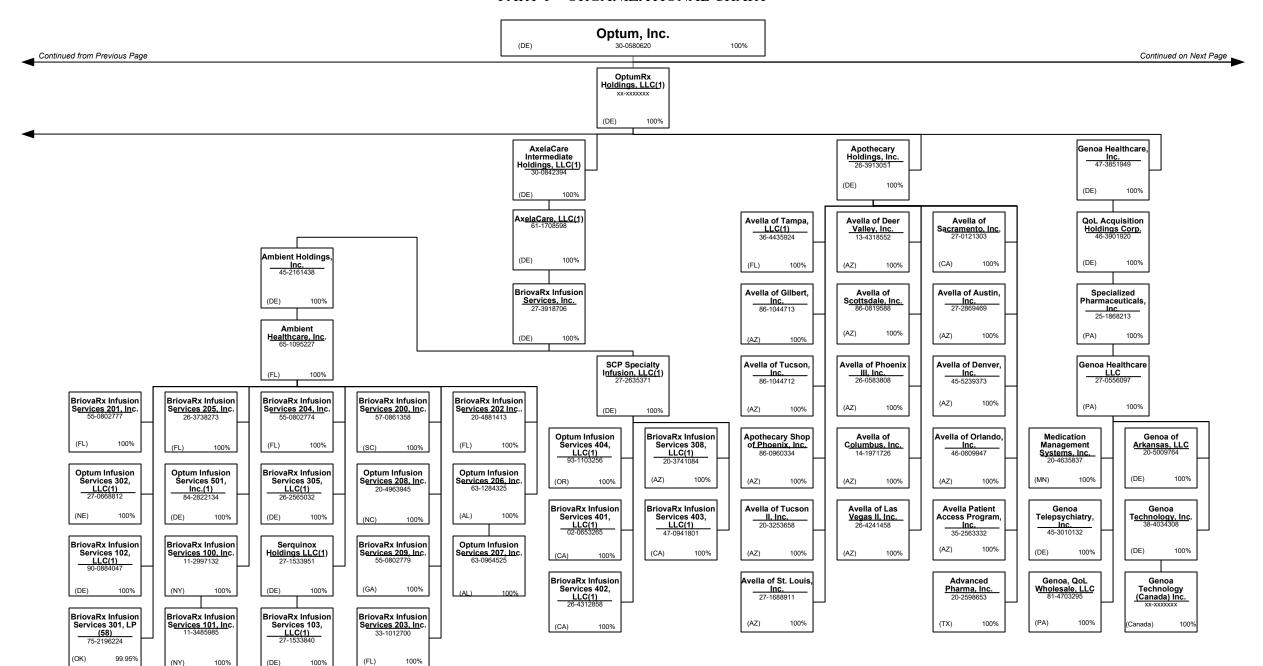


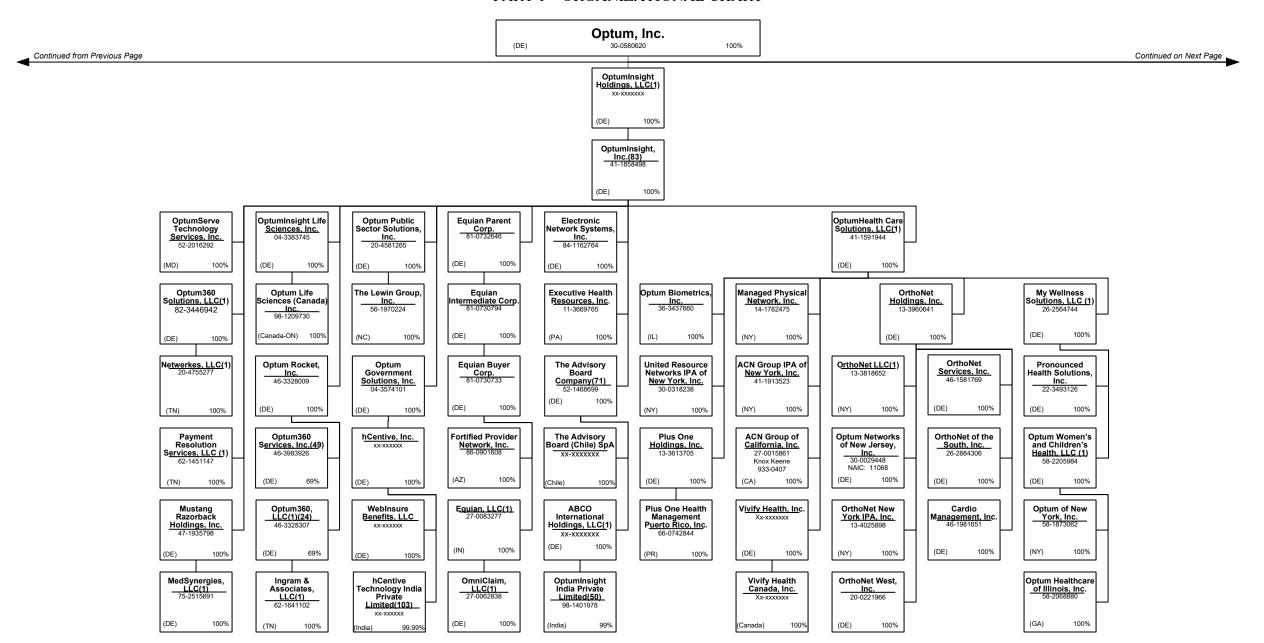


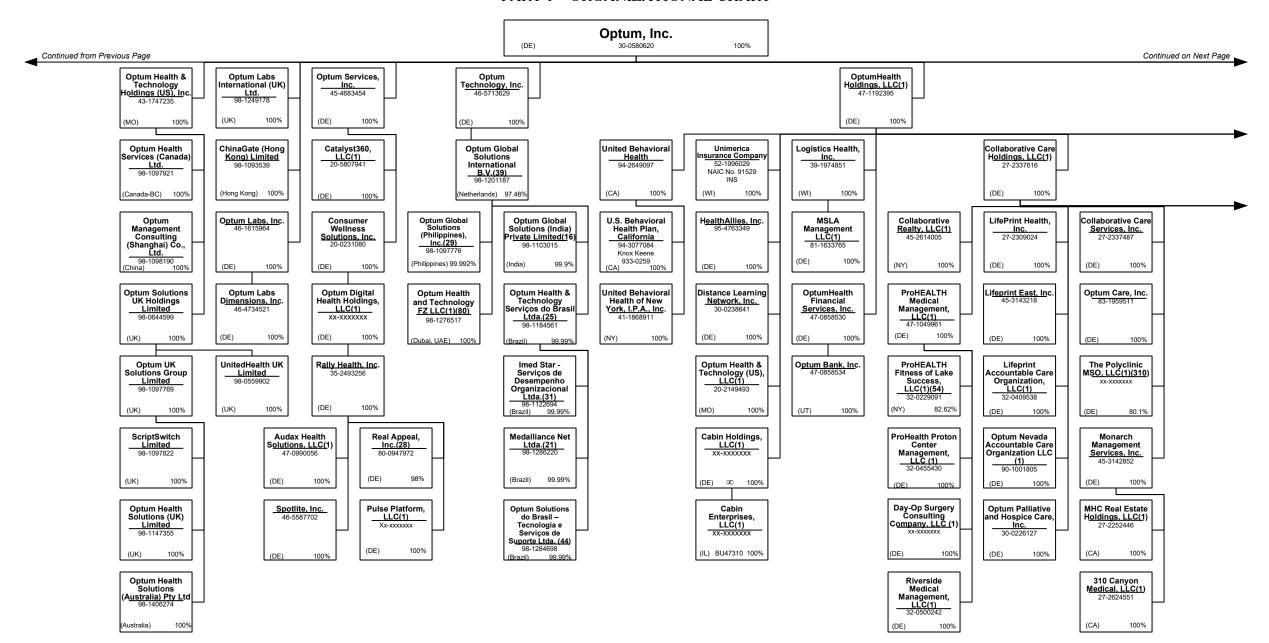


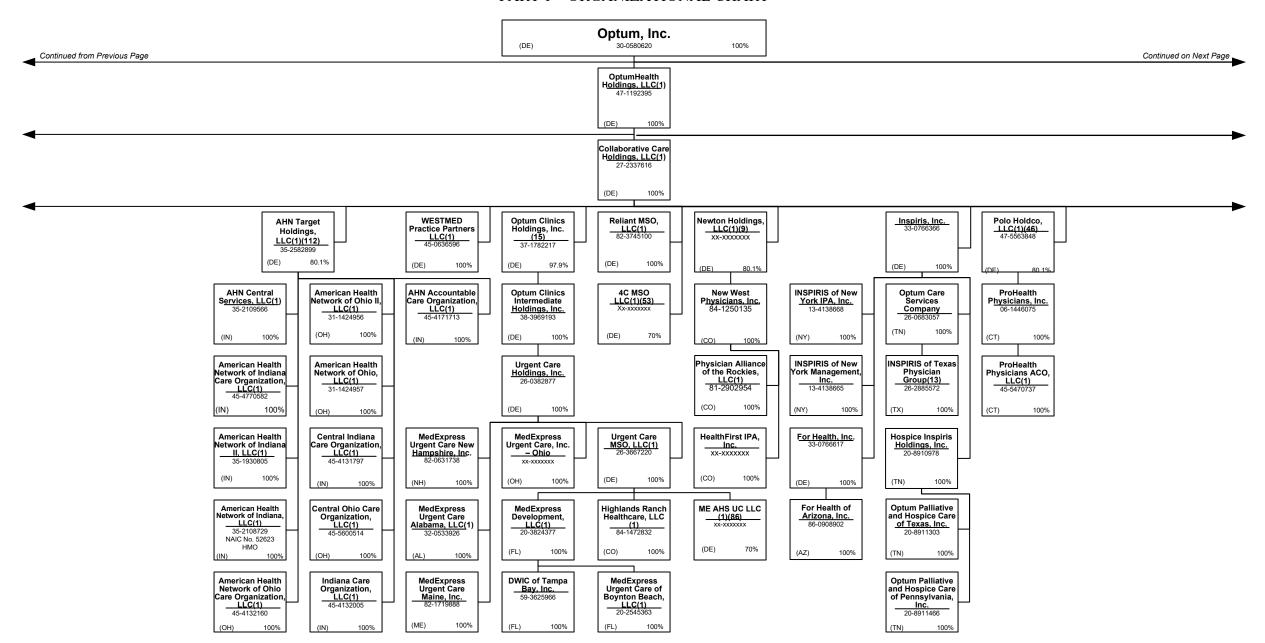


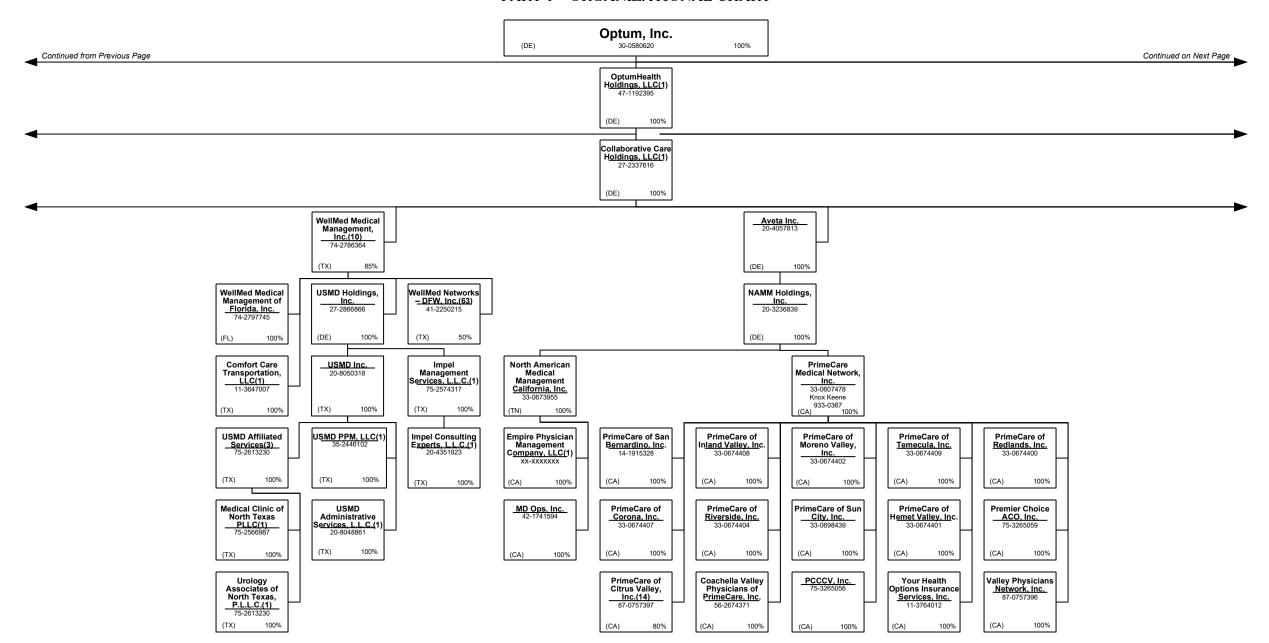


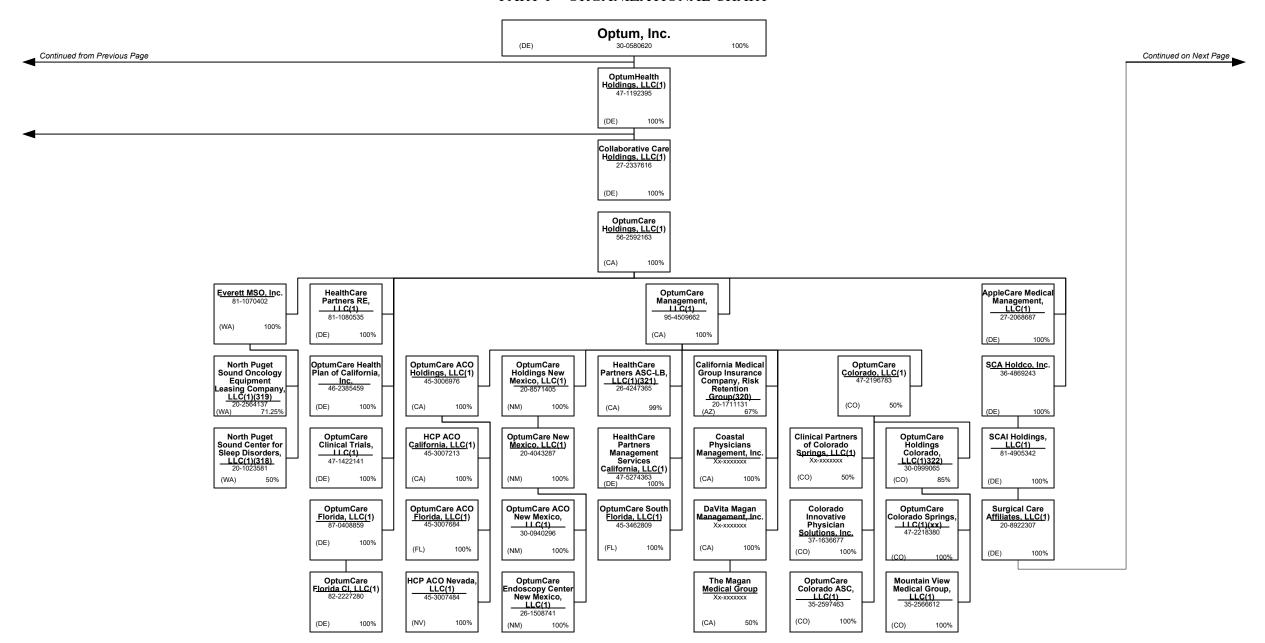












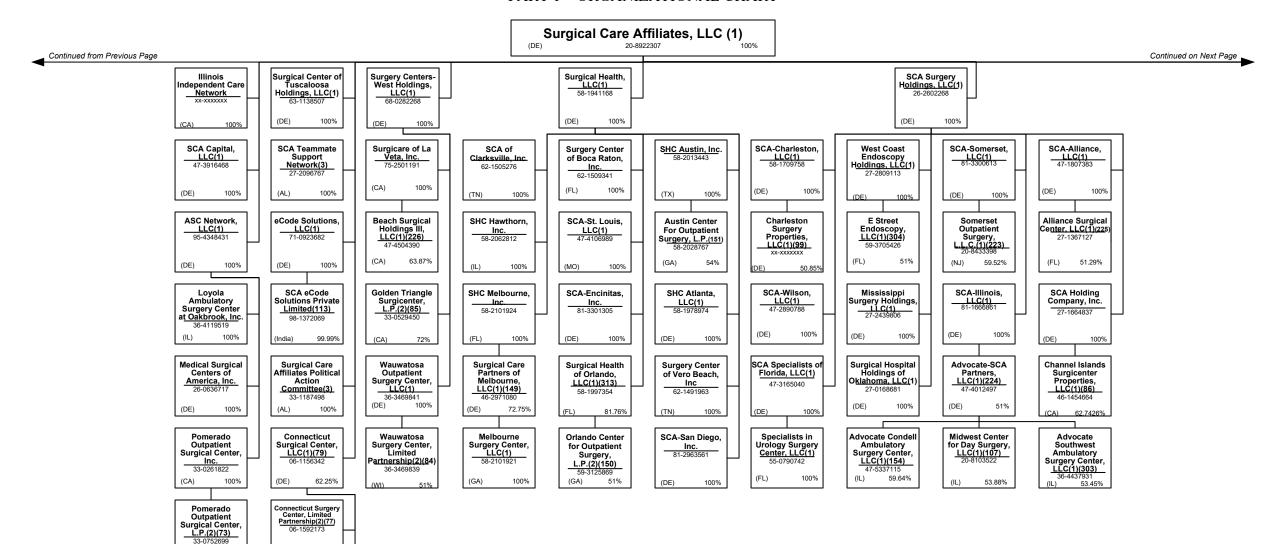
(CT)

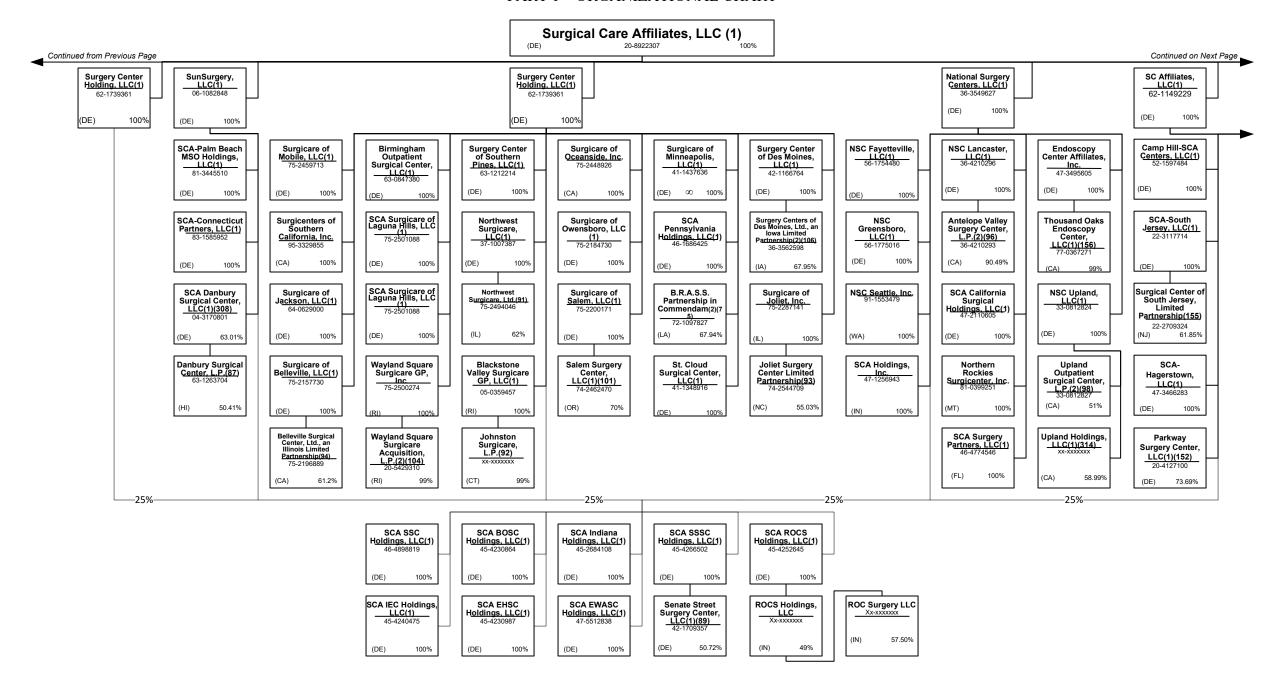
57.50%


51%


Connecticut Surgery Properties, <u>LLC(1)</u> 26-1313646 (DE) 1009

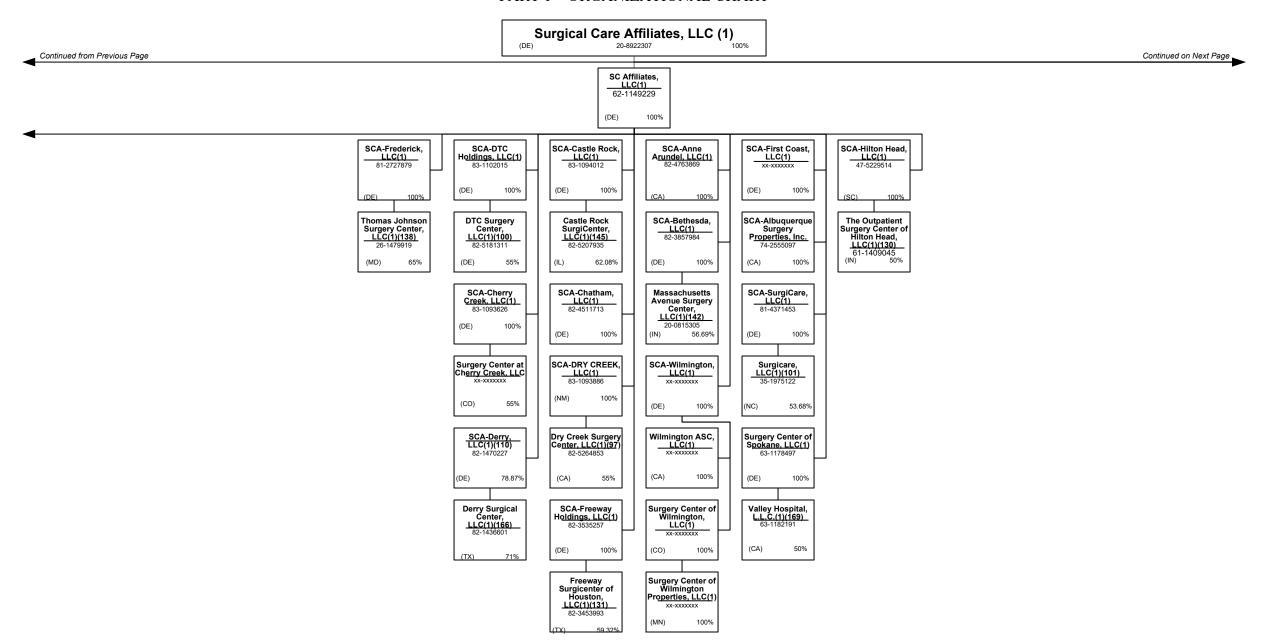
SCHEDULE Y – INFORMATION CONCERNING ACTIVITIES OF INSURER MEMBERS OF A HOLDING COMPANY GROUP





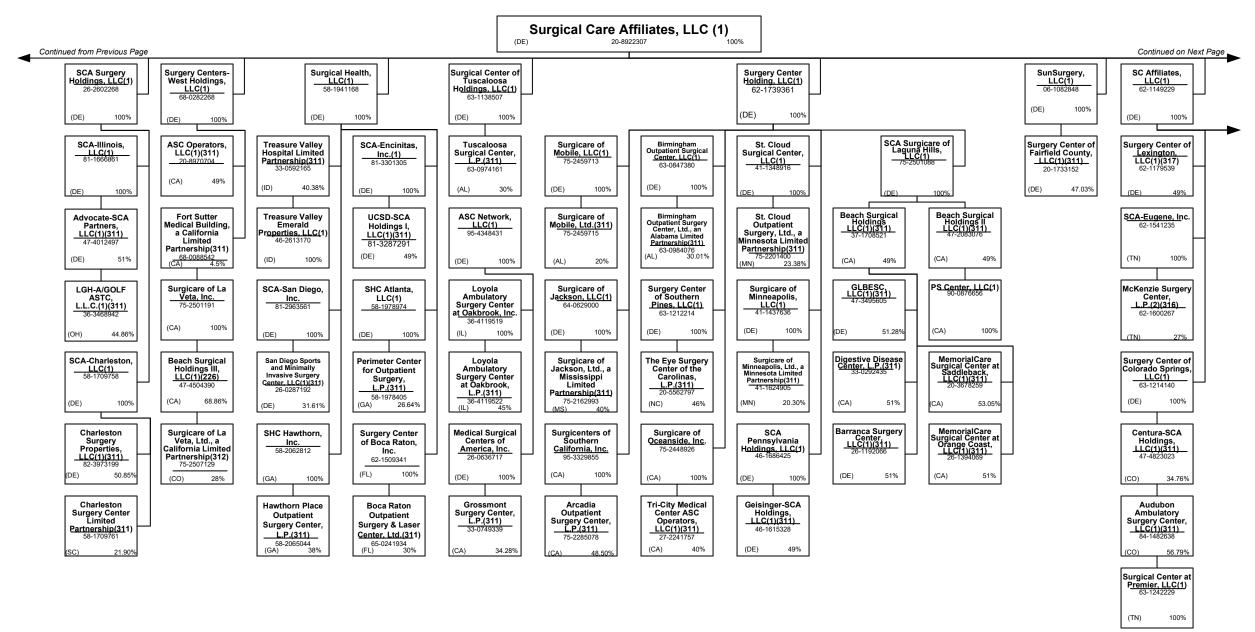






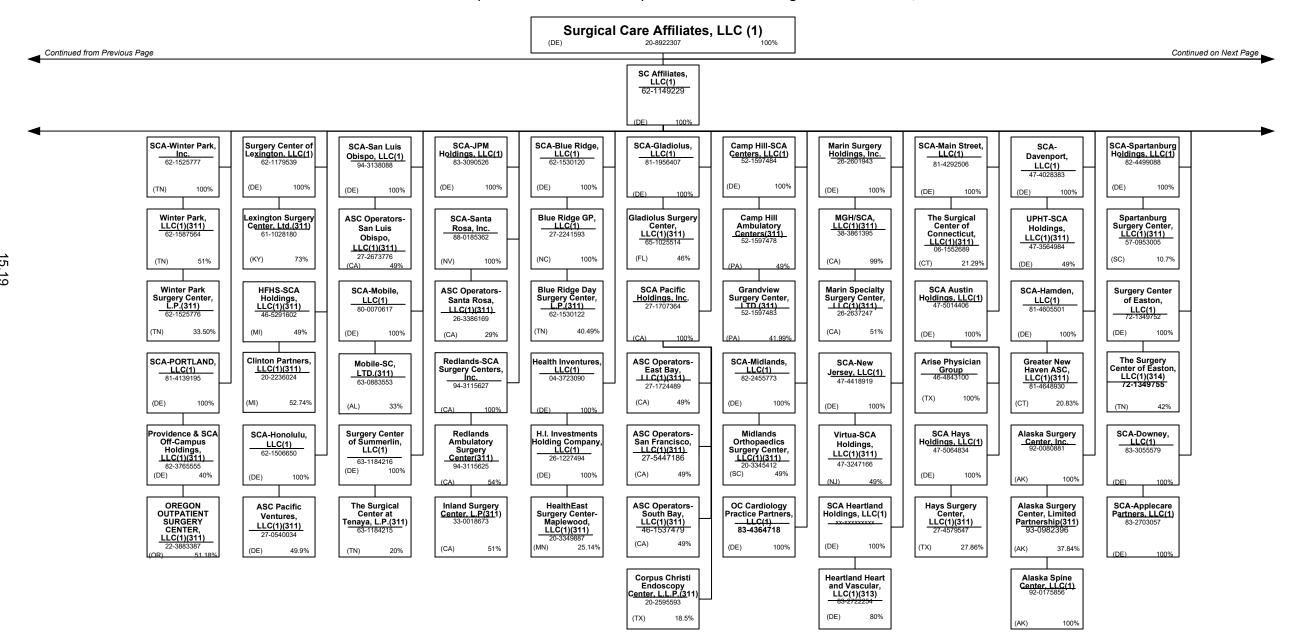
PART 1 – ORGANIZATIONAL CHART

NOTE: All Companies below are minority owned entities of Surgical Care Affiliates, LLC.



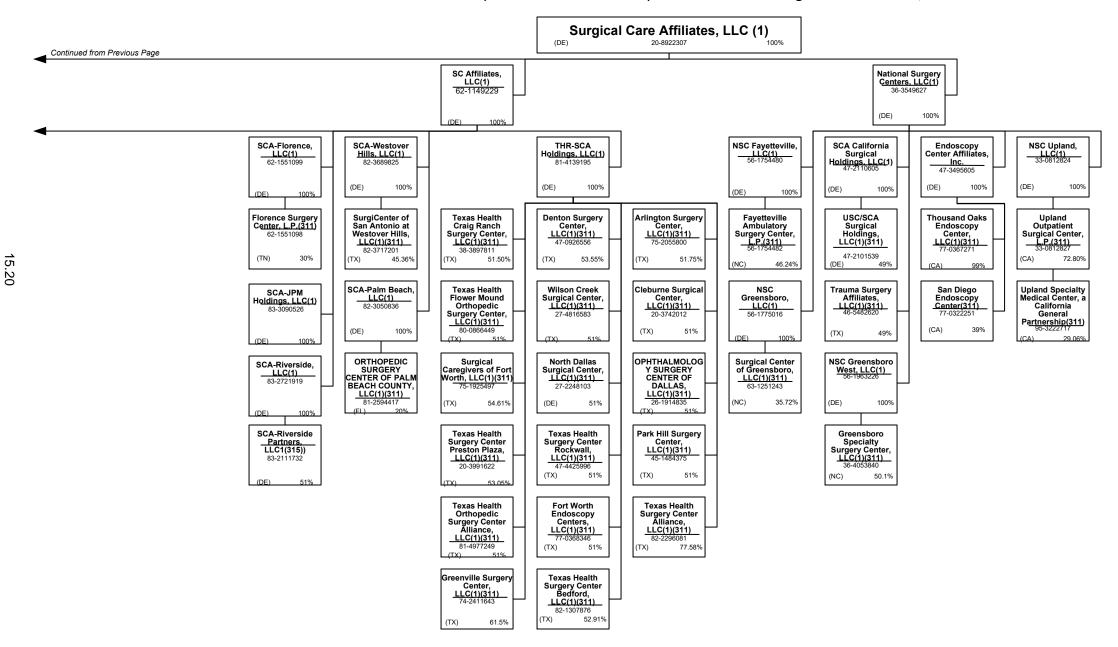
PART 1 – ORGANIZATIONAL CHART

NOTE: All Companies below are minority owned entities of Surgical Care Affiliates, LLC.



PART 1 – ORGANIZATIONAL CHART

NOTE: All Companies below are minority owned entities of Surgical Care Affiliates, LLC.



PART 1 – ORGANIZATIONAL CHART

Physician Owned Entities

	Domiciliary			Domiciliary			Domiciliary	
Name	Location	ID Number	Name	Location	ID Number	Name	Location	ID Number
4C Medical Group, PLC	AZ	45-2402948	Empire Physicians' Medical Group, Inc.	CA	33-0181426	McKenzie Surgery Center, L.P.	TN	62-1600267
Aeromil Táxi Aéreo Ltda.	BRA		Everett Physicians, Inc. P.S.	WA	81-1625636	ME Urgent Care Nebraska, Inc.	NE	81-0936574
Alaska Spine Center, LLC	AK	92-0175856	First Hill Surgery Center, LLC	WA		MedExpress Primary Care Arizona P.C.	AZ	81-4550969
Alaska Surgery Center, Limited Partnership	AK	93-0982396	Florence Surgery Center, L.P.	TN	62-1551098	MedExpress Primary Care Maryland, P.C.	MD	82-3384324
Anne Arundel-SCA Holdings, LLC	MD	82-5124069	Fort Worth Endoscopy Centers, LLC	TX	77-0368346	MedExpress Primary Care Massachusetts, P.C.	MA	82-1096099
Anne Arundel-SCA Surgicenter, LLC	MD	82-4763728	Foundation Financial Services, Inc.	NV		MedExpress Primary Care Minnesota P.C.	MN	81-4396738
AppleCare Hospitalists Medical Group, Inc.	CA	14-1890491	GLBESC, LLC	DE	47-3495605	MedExpress Primary Care Oklahoma, P.C.	OK	83-1077269
AppleCare Medical ACO, LLC	CA	45-2852872	Grandview Surgery Center, LTD.	PA	52-1597483	MedExpress Primary Care South Carolina, P.C.	sc	83-0764858
AppleCare Medical Group St. Francis, Inc.	CA	33-0845269	Greater Phoenix Collaborative Care, P.C.	AZ	27-2337725	MedExpress Primary Care Virginia, P.C.	VA	82-3395792
AppleCare Medical Group, Inc.	CA	33-0898174	Greensboro Specialty Surgery Center, LLC	NC	36-4053840	MedExpress Primary Care West Virginia, Inc.	wv	82-4401181
Arcadia Outpatient Surgery Center, L.P.	CA	75-2285078	Greenville Surgery Center, LLC	TX	74-2411643	MedExpress Primary Care Wisconsin, S.C.	wi	81-4563448
Arlington Surgery Center, LLC	TX	75-2055800	Grossmont Surgery Center, L.P.	CA	33-0749339	MedExpress Urgent Care - New Jersey, P.C.	NJ	45-5388778
ARTA Health Network, P.C.	CA	46-1772418	Grossmont Surgery Center, L.P.	CA	33-0749339	MedExpress Urgent Care - Northern New Jersey PC	NJ	83-2089623
ARTA Western California, Inc.	CA	33-0658815	Hawthorn Place Outpatient Surgery Center, L.P.	GA	58-2065044	MedExpress Urgent Care Arizona, P.C.	AZ	81-4030280
ASC Operators, LLC	CA	20-8970704	Hays Surgery Center, LLC	TX	27-4579547	MedExpress Urgent Care Arkansas, P.A.	AR	46-4348120
Aspectus, Inc.	MA	04-3403101	HealthCare Partners Affiliates Medical Group	CA	95-4526112	MedExpress Urgent Care California, P.C.	CA	82-0930142
Beach Surgical Holdings II LLC	CA	47-2083076	HealthCare Partners Associates Medical Group, P.C.	CA	45-5273760	MedExpress Urgent Care Connecticut, P.C.	CT	81-1956812
Better Health Value Network, LLC	WA		HealthCare Partners Medical Group, P.C.	CA	95-4340584	MedExpress Urgent Care Idaho, P.C.	ID	82-1135336
Bexar Imaging Center, LLC	TX	22-3858211	HealthEast Surgery Center-Maplewood, LLC	MN	20-3349887	MedExpress Urgent Care Illinois, P.C.	IL	47-4308614
Blue Ridge Day Surgery Center, L.P.	TN	62-1530122	Hemonefro - Hemodiálise e Nefrologia Ltda	BRA		MedExpress Urgent Care Iowa, P.C.	IA	81-5353472
Blue Ridge Properties, LLC	DE	37-1945431	HFHS-SCA Holdings, LLC	MI	46-5291602	MedExpress Urgent Care Kansas, P.A.	KS	47-1919283
Boca Raton Outpatient Surgery & Laser Center, Ltd.	FL	65-0241934	Homecare Dimensions of Florida, Inc.	TX		MedExpress Urgent Care Minnesota P.C.	MN	81-1125396
California Spring Holdings, PC	CA	81-0881243	Homecare Dimensions, Inc.	TX		MedExpress Urgent Care Missouri P.C.	MO	47-3132625
Camp Hill Ambulatory Centers	PA	52-1597478	IN Style OPTICAL, LLC	MA	27-3296953	MedExpress Urgent Care North Carolina, P.C.	NC	81-5138747
CCEC Anesthesia Management, LLC	TX	82-1715584	Indian River Surgery Center, Ltd.	FL	62-1484043	MedExpress Urgent Care Oregon, P.C.	OR	82-1919436
Centers for Family Medicine, GP	CA	33-0483510	Inland Faculty Medical Group, Inc.	CA	33-0618077	MedExpress Urgent Care Rhode Island, P.C.	RI	81-5362765
Charleston Surgery Center Limited Partnership	SC	58-1709761	Inland Surgery Center, L.P.	CA	33-0018673	MedExpress Urgent Care South Carolina, P.C.	SC	81-5380706
Charlotte Surgery Center, LLC	NC	56-1449531	Inspiris Medical Services of New Jersey, P.C.	NJ	45-2563134	MedExpress Urgent Care Texas, P.A.	TX	47-5147441
Cleburne Surgical Center, LLC	TX	20-3742012	INSPIRIS of Michigan Medical Services, P.C.	MI	27-1561674	MedExpress Urgent Care Washington, P.C.	WA	82-2443118
Clinton Partners, LLC	MI	20-2236024	INSPIRIS of New York Medical Services, P.C.	NY	13-4168739	MedExpress Urgent Care Wisconsin, S.C.	WI	81-4281678
COI - Clínicas Oncológicas Integradas S.A.	BRA	98-1276040	INSPIRIS of Pennsylvania Medical Services, P.C.	PA	26-2895670	MedExpress Urgent Care, Inc West Virginia	WV	26-4546400
Colonial Outpatient Surgery Center, LLC	FL	83-1529015	Lexington Surgery Center, Ltd.	KY	61-1028180	MedExpress Urgent Care, P.C Georgia	GA	47-1804667
Corpus Christi Endoscopy Center, L.L.P.	TX	20-2595593	LGH-A/GOLF ASTC, L.L.C.	IL	36-3468942	MedExpress Urgent Care, P.C Indiana	IN	90-0929572
David Moen, M.D. P.C.	NY	81-5101448	Liberty Anesthesia Services, LLC	IL	81-4465348	MedExpress Urgent Care, P.C Maryland	MD	45-3461101
David R. Ferrell, M.D., P.C.	NV	45-2380022	Loyola Ambulatory Surgery Center at Oakbrook, L.P.	IL	36-4119522	MedExpress Urgent Care, P.C Massachusetts	MA	47-1857908
Day-OP Center Of Long Island Inc.	NY	11-2811353	March Vision Care Group, Incorporated	CA	95-4874334	MedExpress Urgent Care, P.C Michigan	MI	46-4793937
Denton Endoscopy Surgery Center, LLC	TX		March Vision Care IPA, Inc.	NY	27-3115058	MedExpress Urgent Care, P.C Oklahoma	ОК	47-1824365
Denton Surgery Center, LLC	TX	47-0926556	Marin Health Ventures, LLC	CA	94-3377073	MedExpress Urgent Care, P.C Pennsylvania	PA	26-3750502
Digestive Disease Center, L.P.	CA	33-0292435	Marin Specialty Surgery Center, LLC	CA	26-2637247	MedExpress Urgent Care, P.CTennessee	TN	45-4973138
Durable Medical Equipment, Inc.	MA	04-3106404	MAT-RX DEVELOPMENT, L.L.C.	TX	43-1967820	MedExpress Urgent Care, P.C Virginia	VA	45-3123110

PART 1 – ORGANIZATIONAL CHART

Physician Owned Entities

	Domiciliary			Domiciliary			Domiciliary	
Name	Location	ID Number	Name	Location	ID Number	Name	Location	ID Number
MedExpress Urgent Care, P.S.C Kentucky	KY	83-1565124	Prime Community Care, Inc.	CA	30-0516440	Texas Health Flower Mound Orthopedic Surgery Center, LLC	TX.	80-0866449
MedExpress, Inc Delaware	DE	45-5436856	ProHEALTH Accountable Care Medical Group, PLLC	NY	45-4469117	Texas Health Orthopedic Surgery Center Alliance, LLC	TX	81-4977249
Medical Clinic of North Texas PLLC	TX	75-2566987	ProHEALTH Ambulatory Surgery Center, Inc.	NY	11-3447394	Texas Health Surgery Center Alliance, LLC	TX	82-2296081
Medical Support Los Angeles, A Medical Corporation	CA	95-4708497	ProHEALTH Care Associates LLP	NY	11-3355604	Texas Health Surgery Center Bedford, LLC	TX	82-1307876
Memorial Healthcare IPA, GP	CA	95-4688463	ProHealth Physicians, P.C.	CT	06-1469068	Texas Health Surgery Center Las Colinas, LLC	TX	83-0781259
MemorialCare Surgical Center at Orange Coast, LLC	CA	26-1394069	ProHEALTH Urgent Care Medicine of New Jersey LLP	NJ	47-5661535	Texas Health Surgery Center Preston Plaza, LLC	TX	20-3991622
MemorialCare Surgical Center at Saddleback, LLC	CA	20-3678259	ProHEALTH Urgent Care Medicine, PLLC	NY	46-1883579	Texas Health Surgery Center Rockwall, LLC	TX	47-4425996
MGH/SCA, LLC	CA	38-3861395	Providence & SCA Off-Campus Holdings, LLC	DE	82-3765555	The Everett Clinic, PLLC	WA	91-0214500
MGH/SCA, LLC	CA	38-3861395	Providence & SCA On-Campus Holdings, LLC	DE	82-3270499	The Eye Surgery Center of the Carolinas, L.P.	NC	20-5562797
MHCH, Inc.	CA	80-0507474	Providence & SCA Outreach Markets Holdings, LLC	DE	83-1591205	The Polyclinic, PLLC	WA	
Midlands Orthopaedics Surgery Center, LLC	SC	20-3345412	PS Center, LLC	CA	90-0876656	The Surgery Center of Easton, L.P.	TN	72-1349755
Mississippi Surgical Center Limited Partnership	MS	62-1417391	Redlands Family Practice Medical Group, Inc.	CA	56-2627067	The Surgical Center at Tenaya, L.P.	TN	63-1184215
Mobile Medical Services, P.C.	NY	30-0445773	Redwood City Endoscopy Suite, LLC	CA	94-3323051	The Surgical Center of Connecticut, LLC	CT	06-1552689
Mobile-SC, LTD.	AL	63-0883553	Reliant Medical Group, Mc.	MA	22-2912515	Trauma Surgery Affiliates, LLC	TX	46-5482620
Monarch Health Plan, Inc.	CA	22-3935634	Riverside Electronic Healthcare Resources, Inc.	CA	20-3420379	Treasure Valley Emerald Properties, LLC	DE	46-2613170
Monarch HealthCare, A Medical Group, Inc.	CA	33-0587660	Riverside Pediatric Group, P.C.	NJ	22-3624559	Treasure Valley Hospital Limited Partnership	ID	33-0592165
Monarch Hospice, LLC	CA	30-0606451	Robert B. McBeath, M.D. II, P.C.	NV	86-0857176	Tuscaloosa Surgical Center, L.P.	AL	63-0974161
Montgomery Surgery Center Limited Partnership	MD	52-1401868	Robert B. McBeath, M.D. III, P.C.	NV	46-2662506	UnitedHealthcare of Kentucky, Ltd.	KY	62-1240316
Mosaic Management Services, Inc.	CA	20-5892451	San Diego Endoscopy Center	CA	77-0322251	UnitedHealthcare of Kentucky, Ltd.	KY	62-1240316
NAMM Medical Group Holdings, Inc.	CA	56-2627070	Sanvello Behavioral Health Services, P.A.	DE	84-1754732	Urgent Care New York, P.C.	NY	82-2400620
NAMM MGH, Inc.	CA	61-1627269	SCA-JPM Holdings, LLC	DE	83-3090526	Urology Associates of North Texas, P.L.L.C.	TX	75-2613230
North Dallas Surgical Center, LLC	DE	27-2248103	Small Business Insurance Advisors, Inc.	TX		USHEALTH Academy, Inc.	TX	
Northern Rockies Surgery Center, L.P.	TN	63-1240726	Spartanburg Surgery Center, LLC	SC	57-0953005	USHEALTH Administrators, LLC	DE	
Northridge Medical Group, Inc.	CA	95-4748023	St. Cloud Outpatient Surgery, Ltd., a Minnesota Limited Partnership	MN	75-2201400	USHEALTH Career Agency, Inc.	DE	
NPN IPA Washington, PLLC	WA	61-1855159	Surgery Center at Cherry Creek, LLC	co	82-5164277	USHEALTH Funding, Inc.	DE	
NSC Greensboro West, LLC	DE	56-1963226	Surgery Center at St. Vincent, LLC	OR	81-3129674	USMD of Arlington GP, L.L.C.	TX	73-1662757
NYSCA, LLC	NY	46-5025690	Surgery Center of Fairfield County, LLC	DE	20-1733152	Virtual Therapeutics Corporation	DE	
OPHTHALMOLOGY SURGERY CENTER OF DALLAS, LLC	TX	26-1914835	Surgery Center of Lexington, LLC	DE	62-1179539	Waypoint Minnesota PC	MN	46-2854394
Optum Clinic, P.A.	TX	75-2778455	Surgical Caregivers of Fort Worth, LLC	TX	75-1925497	WellMed Medical Group, P.A.	TX	74-2574229
Optum Medical Services of California, P.C.	CA	30-0826311	Surgical Center of Greensboro, LLC	NC	63-1251243	WellMed Network of Florida, Inc.	TX	35-2314192
Optum Medical Services, P.C.	NC	45-3866363	Surgical Eye Experts, LLC	MA	65-1321064	WellMed Networks, Inc.	TX	74-2889447
OptumCare Florida, LLC	DE	87-0408859	Surgicare of Jackson, Ltd., a Mississippi Limited Partnership	MS	75-2162993	WellMed of Las Cruces, Inc.	TX	92-0183013
OREGON OUTPATIENT SURGERY CENTER, LLC	OR	22-3883387	Surgicare of La Veta, Ltd., a California Limited Partnership	CA	75-2507129	Wilson Creek Surgical Center, LLC	TX	27-4816583
ORTHOPEDIC SURGERY CENTER OF PALM BEACH COUNTY, LLC	FL	81-2594417	Surgicare of Minneapolis, Ltd., a Minnesota Limited Partnership	MN	41-1624905	Winter Park Surgery Center, L.P.	TN	62-1525776
Pacific Casualty Company, Inc.	HI		Surgicare of Mobile, Ltd.	AL	75-2459715	Winter Park Surgery Center, L.P.	TN	62-1525776
Park Hill Surgery Center, LLC	TX	45-1484375	SurgiCenter of San Antonio at Westover Hills, LLC	TX	82-3717201	WND Medical, PLLC	TX	45-2158334
Perimeter Center for Outpatient Surgery, L.P.	GA	58-1978405	Taidene Medical Ltd.	CAN	98-1260384	XLHome Michigan, P.C.	MI	46-3537249
Physician Partners Medical Group, Inc.	CA	30-0516435	Talbert Medical Group, P.C.	CA	93-1172065	XLHome Northeast, P.C.	NJ	45-5530241
PPH Holdings, LLC	DE	27-1454121	TeamMD Physicians, P.C.	IA	30-0445773	XLHome Oklahoma, Inc.	ОК	46-2931689
Primary Care Associated Medical Group, Inc.	CA	33-0527335	Texas Health Craig Ranch Surgery Center, LLC	TX	38-3897811	XLHome, P.C.	MD	27-3543997

PART 1 – ORGANIZATIONAL CHART

Notes

All legal entities on the Organization Chart are Corporations unless otherwise indicated.

- (1) Entity is a Limited Liability Company
- (2) Entity is a Partnership
- (3) Entity is a Non-Profit Corporation
- (4) Control of the Foundation is based on sole membership, not the ownership of voting securities
- (5) COI Participações S.A. is 89.10289% owned by Esho Empresa de Serviços Hospitalares S.A. and 10.8971% owned by COIPAR Participações S.A.
- (6) Health Net Services (Cayman) PIC is a Cayman exempted company
- 7) UnitedHealthcare India Private Limited is 99.999335% owned by OptumHealthInternational B.V. and 0.000665% owned by UnitedHealth International, Inc. OptumHealth International BV holds 100% of the issued preference shares.
- (8) General partnership interests are held by United HealthCare Services, Inc. (89.77%) and by UnitedHealthcare, Inc. (10.23%). United HealthCare Services, Inc. also holds 100% of the limited partnership interests. When combining general and limited partner interests, United HealthCare Services, Inc. owns 94.18% and UnitedHealthcare. Inc. owns 5.83%.
- (9) Newton Holdings, LLC, is 80.1% owned by Collaborative Care Holdings, LLC and the remaining 19.9% is owned by outside shareholders.
- (10) WellMed Medical Management, Inc. is 85% owned by Collaborative Care Holdings, LLC and 15% owned by WMG Healthcare Partners, L.P.
- (11) Seisa Serviços Integrados de Saúde Ltda is 99.99% owned by Amil Assistência Médica Internacional S.A. and 0.00001% owned by Cemed Care – Empresa de Atendimento Clinico Geral Ltda.
- (12) Optum Health & Technology (India) Private Limited is 99.9995% owned by OptumHealth International B.V. and 0.0005 % owned by United Behavioral Health.
- (13) INSPIRIS of Texas Physician Group is a Texas non-profit (taxable) whose sole member is Inspiris Services Company.
- (14) PrimeCare of Citrus Valley, Inc. is 80% owned by PrimeCare Medical Network, Inc. and 20% owned by Citrus Valley Medical Associates. Inc.
- (15) Optum Clinics Holdings, Inc. is 97.9% owned by Collaborative Care Holdings, LLC and 2.1% is owned by external shareholders.
- (16) Optum Global Solutions (India) Private Limited is 99.999466 % owned by Optum Global Solutions International BV and 0.000534% UnitedHealth International, Inc. as nominee of Optum Global Solutions International BV per India requirement to have two shareholders.
- (17) Amico Saúde Ltda. is 98.927933% owned by Santa Helena Assistência Médica S.A. and 1.072067% owned by Cemed Care – Empresa de Atendimento Clinico Geral Ltda.
- (18) Esho Empresa de Serviços Hospitalares S.A. is 99.667% owned by Amil Assistência Médica Internacional S.A.and the remaining 0.31798923769% is owned by external shareholders and 0.01462081847% is owned by Treasury Shares.
- (19) Etho Empresa de Technologia Hospitalar Ltda. 82.642% owned by Amil Assistência Médica Internacional S.A. and 17.358% owned by an external shareholder.
- (20) Orthology, Inc. is 98% owned by UnitedHealth Group Ventures, LLC and 2% owned by external shareholders.
- (21) Medalliance Net Ltda. is owned 99.999985% by Optum Health & Technology Serviços do Brasil Ltda. and 0.000015% by UHG Brasil Participações S.A.
- (22) Branch offices in Iraq and Uganda.
- (23) Cemed Care Empressa de Atendimento Clínico Geral Ltda. Is 99.999996% owned by Amil Assistência Médica Internacional S.A. and 0.000004% owned by Esho – Empresa de Serviços Hospitalares S.A.
- (24) Optum 360, LLC is 69% owned by Optum Rocket, Inc; the remaining 31% is owned by external holders.

- (25) Optum Health & Technology Serviços do Brasil Ltda. is 99.998364% owned by Optum Global Solutions International B.V. and the remaining 0.001636% is owned by OptumInsight, Inc.
- (26) Bosque Medical Center Ltda. is 82.64% owned by Amil Assistência Médica Internacional S.A.and 17.3521% owned by Esho – Empresa de Servicos Hospitalares S.A.
- (27) H&W Indemnity (SPC), Ltd. is an exempted segregated portfolio company organized under the laws of the Cayman Islands and holds a Cayman insurance license.
- (28) Real Appeal, Inc. is 98% owned by Rally Health, and the remaining 2% is owned by external shareholders.
- (29) Optum Global Solutions (Philippines), Inc. is 99.992% owned by Optum Global Solutions International B.V., and the remaining 0.008% is held by individual shareholders who are directors of the company.
- (30) Amil Clinical Research Participações Ltda. is 99.95% owned by Esho Empresa de Serviços Hospitalares S.A. and 0.05% owned by Cemed Care – Empresa de Atendimento Clinico Geral Ltda.
- (31) Imed Star Serviços de Desempenho Organizacional Ltda. is 99.99998% owned by Optum Health & Technology Serviços do Brasil Ltda and 0.00002% owned by UHG Brasil Participações S.A.
- (32) Hospital de Clínicas de Jacarepaguá Ltda. is 99.999999% owned by Esho Empresa de Serviços Hospitalares S.A. and 0.000001% is owned by Cemed Care – Empresa de Atendimento Clínico Geral Ltda.
- (33) Hospital Alvorada Taguatinga Ltda. is 83.87% owned by Amil Assistência Médica Internacional S.A,8.62433% by Bosque Medical Center Ltda., and 7.49% is owned by Hospital Samaritano de São Paulo Ltda.
- (34) Registered as foreign shareholder in Brazil.
- (35) FrontierMEDEX Kenya Limited is 99.9% owned by UnitedHealthcare Global Medical (UK) Limited and 0.1% owned by UnitedHealthcare International I B.V.
- (36) UnitedHealthcare Global Canada Limited is registered in Nova Scotia and Newfoundland& Labrador.
- (37) The limited partners of UnitedHealth Group International, L.P. include FMG Holdings, LLC (29.39634%), and UnitedHealth Group Incorporated (70.60366%).
- (38) Polar II Fundo de Investimento em Participações is a Brazilian private equity investment fund incorporated in the form of a closed-end condominium.
- (39) Optum Global Solutions International B.V. is 97.48% owned by Optum Technology, Inc. and 2.52% is owned by OptumHealth International B.V.
- (40) Amil Assistência Médica Internacional S.A. is 91.81% owned by Polar II Fundo de Investimento em Participações and the remaining 8.19% is owned by the former controlling shareholders of Amil Assistência Médica Internacional S.A.
- (41) Lusíadas A.C.E. is 55% owned by Lusíadas, SGPS, S.A., 10% owned by Lusíadas – Parcerias Cascais, S.A., 20% owned by Lusiadas, S.A., 5% owned by Clínica Médico Cirúrgica de Santa Tecla, S.A. and 10% owned by CLISA – Clínica de Santo António. S.A.
- (42) TBD
- (43) Frontier Medex Tanzania Limited is 99% owned by UnitedHealthcare Global Medical (UK) Limited. The remaining 1% is owned by a former officer of Frontier MEDEX Limited and is being transferred to UnitedHealthcare International I BV.
- (44) Optum Solutions do Brasil Tecnologia e Serviços de Suporte Ltda., is 99.9999983%owned by Optum Health & Technology Serviços do Brasil Ltda and the remaining 0.0000017% (1 quota) is owned by OptumInsight, Inc.
- (45) Multiangio Ltda. is 93% owned by Esho Empresa de Serviços Hospitalares S.A. and the remaining 7% is owned by external shareholders.
- (46) Polo Holdco, LLC is 80.1% owned by Collaborative Care Holdings, LLC and the remaining 19.9% being owned by an outside third party.

- (47) Excellion Serviços Biomédicos Ltda is 99.999997% owned by Esho Empresa de Serviços Hospitalares S.A. and 0.000003% is owned by Cemed Care - Empresa de Atendimento Clínico Geral Ltda.
- (48) Hospital Samaritano de São Paulo Ltda. is 99.999998% owned by Esho Empresa de Serviços Hospitalares S.A.and the remaining 0.0000002% is owned by Hospital Alvorada Taquatinga Ltda.
- (49) Optum360 Services, Inc. is 69% owned by Optum Rocket, Inc. and the remaining 31% is owned by external investors.
- (50) OptumInsight India Private Limited is 99% owned by ABCO International Holdings, LLC and 1% owned by The Advisory Board Company.
- (51) Branch office located in the United States.
- (52) UnitedHealthcare Insurance Company has a representative office in Beijing, China.
- (53) 4C MSO LLC, is 70% owned by Collaborative Care Holdings, LLC and 30% is owned by 5C Holdings LLC.
- (54) ProHEALTH Fitness of Lake Success, LLC is 82.62% owned by ProHEALTH Medical Management, LLC and 17.38% by an external shareholder.
- (55) Savvysherpa Asia, Inc. is 99% owned by Savvysherpa, LLC and the remaining 1% is owned by a number of individual shareholders.
- (56) Fortify Technologies Asia, LLC is 99% owned by Savvysherpa, LLC and the remaining 1% is owned by a number of individual shareholders.
- (57) Virtual Therapeutics Corporation is 67% owned by Savvysherpa, LLC and the remaining 33.4% is owned by an outside third party.
- (58) BriovaRx Infusion Services 301, LP is 99.95% owned by AxelaCare Holdings, Inc. with the remaining 0.05% interest as a limited partner being held by BriovaRx Infusion Services 305, LLC.
- (59) XLHealth Corporation holds 99.998%. UnitedHealth International, Inc. holds .002%.
- (60) Hospitais Associados de Pernambuco Ltda. is 99.99992% owned by Esho –
 Empresa de Serviços Hospitalares S.A. and the remaining 0.00008% is owned by
 Hospital Alvorada Taquatinga Ltda
- (61) Topimagem Diagnóstico por Imagem Ltda.is 99% owned by Esho Empresa de Serviços Hospitalares S.A., and the remaining 1% interest is owned by external shareholders.
- (62) Dilab Medicina Nuclear Ltda is 95% owned by Esho Empresa de Serviços Hospitalares S.A. and the remaining 5% is owned by external shareholders.
- (63) WellMed Networks DFW, Inc. is 50% owned by WellMed Networks, Inc. and 50% owned by USMD Inc. WellMed Medical Management, Inc. controls 100% of WellMed Networks DFW.
- (64) Clinica Oftalmologica Danilo de Castro Sociedade Simples is 99.66% owned by Hospital Alvorada de Taguatinga Ltda. and the remaining 0.333333% is owned by Lotten-Eyes Oftalmologia Clinica e Cirurgica Ltda.
- (65) Lotten-Eyes Oftalmologia Clinica e Cirurgica Ltda. is 99.99% owned by Hospital Alvorada de Taguatinga Ltda.and the remaining 0.000012% is owned by Esho – Empresa de Serviços Hospitalares S.A.
- (66) CMO Centro Médico de Oftalmologia S/S Ltda. is 99% owned by Hospital Alvorada de Taguatinga Ltda. and the remaining 1% is owned by Lotten-Eyes Oftalmologia Clinica e Cirurgica Ltda.
- (67) UHCG-FZE is registered in the Dubai Silicon Oasis free zone.
- (68) Elual Participações S.A. is 60% owned by Amil Assistência Médica Internacional S.A. and 40% by Esho Empresa de Servicos Hospitalares S.A.
- (69) Hospital Santa Helena S.A. is 65.21% owned by Elual Participações S.A. and 33.60% owned by Esho – Empresa de Serviços Hospitalares S.A. and 1.19% is owned by external shareholder
- (70) Santa Hélena Assistência Médica S.A. is 77.30% owned by Elual Participações S.A. and The remaining 22.29222% is owned by Amil Assistência Médica Internacional S.A. and 0.40649% is owned by external shareholder.
- (71) Registered branches in Australia and the UK.

PART 1 – ORGANIZATIONAL CHART

Notes

All legal entities on the Organization Chart are Corporations unless otherwise indicated.

- (72) Hospital Ana Costa S.A. is 99.52% owned by Plano de Saúde Ana Costa Ltda... 0.375900% is owned by Hospital Alvorada de Taguatinga Ltda, and 0.104634107% is owned by external shareholders.
- (73) The remaining 42.50% is owned by multiple sources.
- (74) The remaining 0.0001% is owned by Amil Assistência Médica Internacional S.A.
- (75) The remaining 32.06% is owned by multiple sources.
- (76) Hospital Alvorada de Taguatinga Ltda. decreased its ownership in Casa de Saúde Santa Therezinha S.A. from 100% to 99.99%. The remaining 0.000001% is owned by Esho – Empresa de Servicos Hospitalares S.A.
- (77) The remaining 49% is owned by multiple sources.
- (78) The remaining 0.0005% is owned by Hospital Alvorada Taguatinga Ltda.
- (79) The remaining 37.75% is owned by multiple sources.
- (80) Registered in the Dubai Healthcare City free zone.
- (81) Hospital Alvorada Taguatinga Ltda. owns 99.99944% of Eye Clinic Oftalmologia Clínico Cirúrgica e Diagnóstico Ltda, and the remaining 0,00056% is owned by Lotten-Eves Oftalmologia Clinica e Cirurgica Ltda.
- (82) Plano de Saúde Ana Costa Ltda. is 74.85961% owned by Amil Assistência Médica. Internacional S.A. and the remaining 25.14039% is owned by Santos Administração e Participações S.A.
- (83) OptumInsight, Inc. is registered as foreigh shareholders in Brazil.
- (84) The remaining 49% is owned by multiple sources.
- (85) The remaining 28% is owned by multiple sources.
- (86) The remaining 37.26% is owned by multiple sources.
- (87) The remaining 49.59% is owned by multiple sources.
- (88) COI Clínicas Oncológicas Integradas S.A. owns 99.999997% of Instituto do Radium de Cammpinas Ltda. And the remaining 0.000003%) is owned by Esho – Empresa de Servicos Hospitalares S.A.
- (89) The remaining 49.28% is owned by multiple sources...
- (90) The remaining 23.55% is owned by multiple sources.
- (91) The remaining 38% is owned by multiple sources.
- (92) The remaining 1% is owned by multiple sources.
- (93) The remaining 44.97% is owned by multiple sources.
- (94) The remaining 38.80% is owned by multiple sources.
- (95) TBD
- (96) The remaining 9.51% is owned by multiple sources.
- (97) The remaining 45% is owned by multiple sources.
- (98) The remaining 49% is owned by multiple sources.
- (99) The remaining 49.15% is owned by multiple sources.
- (100) The remaining 45% is owned by multiple sources.
- (101) The remaining 30% is owned by multiple sources.
- (102) UnitedHealthcare International X S.á.r.l. holds 100% of the common shares. 403.948.524 common shares.
 - UnitedHealthcare International III S.á.r.l. holds 100% of the preferred shares, 513.899.520 preferred shares.
- (103) The remaining 0.01% is owned by an individual shareholder.
- (104) The remaining 1% is owned by multiple sources.
- (105) The remaining 49.82% is owned by multiple sources.
- (106) The remaining 32.05% is owned by multiple sources.
- (107) The remaining 46.12% is owned by multiple sources.
- (108) The remaining 40.60% is owned by multiple sources.
- (109) The remaining 41.58% is owned by multiple sources.

- (110) The remaining 21.13% is owned by multiple sources.
- (111) The remaining 50% is owned by multiple sources.
- (112) The remaining 19.9% is owned by Nineteen, Nine Holdings, LLC.
- (113) The remaining 0.01% is owned by an individual shareholder.
- (114) The remaining 44.64% is owned by multiple sources.
- (115) The remaining 49% is owned by multiple sources.
- (116) The remaining 48.55% is owned by multiple sources.
- (117) The remaining 1% is owned by multiple sources.
- (118) The remaining 46.15% is owned by multiple sources.
- (119) The remaining 23% is owned by multiple sources.
- (120) The remaining 3% is owned by multiple sources.
- (122) The remaining 43% is owned by multiple sources.
- (124) The remaining 47.81% is owned by multiple sources.
- (125) The remaining 45% is owned by multiple sources.
- (126) The remaining 41% is owned by multiple sources.
- (127) The co-founders of Pacifica Labs. Inc. own the remaining 14.21%.
- (128) The remaining 50% is owned by multiple sources.
- (129) The remaining 41% is owned by multiple sources.
- (130) The remaining 50% is owned by multiple sources.
- (131) The remaining 40.68% is owned by multiple sources.
- (132) The remaining 51.50% is owned by multiple sources.
- (133) The remaining 49.9% is owned by multiple sources.
- (134) The remaining 13% is owned by multiple sources.
- (135) The remaining 38.28% is owned by multiple sources.
- (136) The remaining 46.48% is owned by multiple sources.
- (137) The remaining 41.20% is owned by multiple sources.
- (138) The remaining 35% is owned by multiple sources.
- (139) The remaining 48.06% is owned by multiple sources.
- (140) The remaining 46% is owned by multiple sources.
- (141) The remaining 45% is owned by multiple sources.
- (142) The remaining 43.31% is owned by multiple sources.
- (143) The remaining 49.02% is owned by multiple sources.
- (144) The remaining 47.36% is owned by multiple sources.
- (145) The remaining 37.92% is owned by multiple sources.
- (146) The remaining 27.47% is owned by multiple sources. (147) The remaining 45.46% is owned by multiple sources.
- (148) The remaining 41.33% is owned by multiple sources.
- (149) The remaining 27.25% is owned by multiple sources.
- (150) The remaining 49% is owned by multiple sources.
- (151) The remaining 46% is owned by multiple sources. (152)The remaining 26.31% is owned by multiple sources.
- (153) The remaining 26.96% is owned by multiple sources.
- (154) The remaining 40.35% is owned by multiple sources (155) The remaining 38.14% is owned by multiple sources.
- (156) The remaining 1% is owned by another source.
- (157) The remaining 20% is owned by an individual manager of the entity.
- (158-165) TBD
- (166) The remaining 29% is owned by multiple sources.
- (167) The remaining 49% is owned by multiple sources.
- (168) The remaining 49% is owned by multiple sources.
- (169) The remaining 50% is owned by multiple sources. (170) The remaining 38.62% is owned by multiple sources.
- (171) The remaining 44.21% is owned by multiple sources.

- (172) The remaining 49% is owned by multiple sources.
- (173-218) TBD
- (219) The remaining 49% is owned by multiple sources.
- (220) The remaining 50% is owned by multiple sources.
- (221) Hygeia Corporation, a Delaware corporation, acquired a 1.28978% ownership interest in FMG Holdings LLC, a Delaware limited liability company.
- (223) The remaining 40.48% is owned by multiple sources.
- (224) The remaining 49% is owned by multiple sources.
- (225) The remaining 48.7% is owned by multiple sources.
- (226) The remaining 36.13% is owned by multiple sources.
- (227) The remaining 49% is owned by multiple sources.
- (228) The remaining 49% is owned by multiple sources. (229) The remaining 35.75% is owned by multiple sources.
- (231) The remaining 49% is owned by multiple sources.
- (232) The remaining 46.55 is owned by multiple sources.
- (233) The remaining 49% is owned by multiple sources.
- (234) The remaining 26% is owned by multiple sources.
- (235) The remaining 29.29% is owned by multiple sources (236) The remaining 1.77% is owned by external shareholders.
- (237) The remaining 0.1% is owned by Inversiones Clínicas Santa María S.A.
- (238) Minority ownership is held by thid party shareholders. Corporate name is Inmobiliaria Santa María S A
- (239) The remaining 0.0001% is owned by Clínica Dávila y Servicios Médicos S.A.
- (240) Constructora Inmobiliaria Megapog S.A owns 1 share.
- (241) The remaining 0.0001% is owned by Saden S.A.
- (242) Minority ownership is held by several third party shareholders.
- (243) In acordance to a capital increase executed on 2018, Clínica Santa María S.A. owns 99.9% of the shares. Minority ownership is held by Sociedad de Inversiones Santa
- (244) The remaining 0.2569% is owned by Clínica Dávila v Servicios Médicos S.A.
- (245) The remaining 0.8238% is owned by Clínica Santa María S.A.
- (246) The remaining 0.009% is owned by Clínica Santa María S.A.
- (247) The remaining 0.10% is owned by Clínica Santa María S.A.
- (248) The remaining 50% is owned by Clínica Santa María S.A. (249) The remaining 1% is owned by Servicios Integrados de Salud Ltda.
- (250) The remaining 1% is owned by Servicios Integrados de Salud Ltda.
- (251) The remaining 0.1% is owned by Inmobiliaria Apoquindo 3600 Ltda. (252) The remaining 0.02% is owned by Saden S.A.
- (253) The remaining 0.0001% is owned by Saden S.A.
- (254) The remaining 0.159% is owned by Saden S.A.
- (255) The remaining 0.01% is owned by Saden S.A.
- (256) The remaining 0.01% is owned by Clínica Dávila y Servicios Médicos S.A.
- (257) The remaining 25.75% is owned by several third party shareholders.
- (258) The remaining 6.55% is owned by third party shareholders.
- (259) The remaining 0.1% is owned by Servicios Amed Quilpué S.A.

PART 1 – ORGANIZATIONAL CHART

Notes

All legal entities on the Organization Chart are Corporations unless otherwise indicated.

- (260) The remaining 0.1% is owned by Laboratorios Médicos Amed Quilpué S.A.
- (261) The remaining 50% is owned by Gorki Osorio Vargas (25%) and Danilo Valderrama Torrealba (25%).
- (262) The remaining 0.1% is owned by Simón Sacks Link.
- (263) The remaining 15.5% is owned by third pary shareholders.
- (264) The remaining 6,66% is owned by Centromed Quilpué S.A.
- (265) The remaining 0.000065% is owned by Clínica Dávila y Servicios Médicos S.A.
- (266) The remaining 0.0001% is owned by Banmédica S.A.
- (267) The remaining 1% is owned by Saden S.A.
- (268) The remaining 0.0001% is owned by Banmédica S.A.
- (269) The remaining 1% is owned by Saden S.A.
- (270) The remaining 0.0001% is owned by Banmédica S.A.
- (271) The remaining 1% is owned by Saden S.A.
- (272) Inmobiliaria Megapog S.A owns 1 share (0,0000%)
- (273) The remaining 7.62% is owned by Banmédica Colombia S.A. (7.619%), Juan Guillermo Ruiz (0.000142%) and Servicios Legales Corporativos Ltda. (0.000142%).
- (274) No information of the minority shareholder(s) has been provided.
- (275) No information of the minority shareholder(s) has been provided.
- (276) No information of the minority shareholder(s) has been provided.
- (277) No information of the minority shareholder(s) has been provided.
- (278) The other shareholder, with the other 50% is El Pacífico-Peruano Suiza Compañía de Seguros y Reaseguros S.A., part of the Credicorp Group
- (279) No information of the minority shareholder(s) has been provided.
- (280) No information of the minority shareholder(s) has been provided.
- (281) No information of the minority shareholder(s) has been provided.
- (282) No information of the minority shareholder(s) has been provided.
- (283) No information of the minority shareholder(s) has been provided.
- (284) No information of the minority shareholder(s) has been provided.
- (285) No information of the minority shareholder(s) has been provided.
- (286) The remaining 0.0001% is owned by Clínica Dávila y Servicios Médicos S.A.
- (287) The remaining 0.00004% is owned by Saden S.A.
- (288) The remaining 0.00004% is owned by Saden S.A.
- (289) The remaining 0.0017% is owned by Saden S.A.
- (290) The remaining 0.0001% is owned by Saden S.A.
- (291) The remaining 0.08% is owned by Clínica Dávila y Servicios Médicos S.A.
- (292) The remaining 50% is owned by CDC Holdings Colombia S.A.S.
- (293) No information of the other shareholder(s) has been provided.
- (294) The remaining 0.3% is owned by Inmobiliaria Apoquindo 3001 S.A.

- (294) Inmobiliaria Megapoq S.A owns 1 share (0,0000%)
- (295) The remaining 0.0001% is owned by Saden S.A.
- (296) The remaining 0.0008% is owned by Vida Tres Internacional S.A.
- (297) The remaining 0.01% is owned by Saden S.A.
- (298) The remaining 50% is owned by CDC Holdings Colombia S.A.S.
- (299) No information of the other shareholder(s) has been provided
- (300) No information of the other shareholder(s) has been provided
- (301) Banmédica S.A. owns 9.67% and Promotora del Country S.A. (Colombia) owns 0.23%. This Patrimony has two business units (Conuntry and Hill).
- (302) The remaining 50% is owned by CDC Holdings Colombia S.A.S.
- (303) The remaining 46.55% is owned by multiple sources.
- (304) The remaining 49% is owned by multiple sources
- (305) The remaining 27.47% is owned by multiple sources
- (306) The remaining 49% is owned by multiple sources
- (307) The remaining 50% is owned by multiple sources.
- (308) The remaining 36.99% is owned by multiple sources.
- (309) The remaining 44.64% is owned by multiple sources.
- (310) The remaining 19.9% is owned by an external third party.
- (311) The remaining 42% is owned by OptumRx Health Solutions, LLC.
- (312) The remaining 45.7% is owned by multiple sources.
- (313) The remaining 18.24 is owned by multiple sources.
- (314) The remaining 41.01 is owned by multiple sources.
- (315) This entity has numerous direct and indirect subsidiaries domiciled in several different states. Certain of these entities were divested and certain others had (or have planned) name changes, internal reorganizations and/or changes in legal entity formation. Given the complicated and developing nature of this situation, additional details will be forthcoming.
- (316) The remaining 16.52% is owned by multiple sources.
- (317) The remaining 33% is owned by multiple sources.
- (318) The remaining 50% is owned by an outside third party.
- (319) The remaining 28.75% is owned by an outside third party.
- (320) The remaining 33% is owned by an outside third party.
- (321) The remaining 1% is owned by an outside third party.
- 322) The remaining 15% is owned by an outside third party.

STATEMENT AS OF SEPTEMBER 30, 2019 OF THE UnitedHealthcare of New England, Inc.

SCHEDULE Y

				FA	KI I	A - DE I AI	L OF INSURANCE	J⊏ [JOLL	HING COMPAINT	SISIEW				
1	2	3	4	5	6	7	8	9	10	11	12	13	14	15	16
											Type	If			
											of Control	Control			
											(Ownership,	is		Is an	
						Name of Constition			Deletion		` '				
						Name of Securities		L .	Relation-		Board,	Owner-		SCA	
						Exchange		Domi-	ship		Management,	ship		Filing	
		NAIC				if Publicly Traded	Names of	ciliary	to		Attorney-in-Fact,	Provide		Re-	
Group		Company	ID	Federal		(U.S. or	Parent, Subsidiaries	Loca-	Reporting	Directly Controlled by	Influence,	Percen-	Ultimate Controlling	quired?	
Code	Group Name	Code	Number	RSSD	CIK	International)	Or Affiliates	tion	Entity	(Name of Entity/Person)	Other)	tage	Entity(ies)/Person(s)	(Y/N)	*
		00000	98-1308130				1070715 B.C. Unlimited Liability Company	CAN	NIA	OptumRx Group Holdings, Inc.	Ownership	100.000	UnitedHealth Group Incorporated		
		00000	27-2624551				310 Canyon Medical, LLC	CA	NI A	Monarch Management Services, Inc.	Ownership	100.000	UnitedHealth Group Incorporated		
		00000	45-2402948				4C Medical Group, PLC	AZ	NI A	Greater Phoenix Collaborative Care, P.C	Influence	100.000	UnitedHealth Group Incorporated		5
		00000	84-1900997				4C MSO LLC	DE	NI A	Collaborative Care Holdings, LLC	Ownership	70.000	UnitedHealth Group Incorporated		2
		00000	35-2607738				5995 Minnetonka, LLC	DE	NI A	UnitedHealthcare Insurance Company	Ownership	100.000	UnitedHealth Group Incorporated		
		00000					ABCO International Holdings, LLC	DE	NI A	The Advisory Board Company	Ownership.	100.000	UnitedHealth Group Incorporated		
		00000	74-2819189				Access Administrators, Inc.	TX	NI A	Access HealthSource, Inc.	Ownership	100.000	UnitedHealth Group Incorporated		
		00000	74-2943370				Access HealthSource Administrators, Inc	TX	NI A	Access HealthSource, Inc.	Ownership.	100.000	UnitedHealth Group Incorporated		
		00000	74-2843073				Access HealthSource, Inc.	TX	NI A	HealthScope Benefits, Inc.	Ownership	100.000	UnitedHealth Group Incorporated		
		00000	41-1913523				ACN Group IPA of New York, Inc.	NY	NI A	OptumHealth Care Solutions, LLC	Ownership	100.000	UnitedHealth Group Incorporated		
		00000	27-0015861				ACN Group of California, Inc.	CA	IA	OptumHealth Care Solutions, LLC	Ownership	_100.000	UnitedHealth Group Incorporated	.	
		00000	98-1446128				Administradora Clínica La Colina S.A.S.	COL	NI A	Banmédica Internacional SpA	Ownership	50.000	UnitedHealth Group Incorporated		
		00000	98-1446128				Administradora Clínica La Colina S.A.S.	LOL	NI A	CDC Holdings Colombia S.A.S.	Ownership	50.000	UnitedHealth Group Incorporated		
		00000	98-1446125				Administradora Country S.A.	COL	NI A	Banmédica Internacional SpA	Ownership	50.000	UnitedHealth Group Incorporated		
		00000	98-1446125				Administradora Country S.A.	COL	NI A	CDC Holdings Colombia S.A.S.	Ownership	50.000	UnitedHealth Group Incorporated		
		00000	98-1451601				Administradora Médica Centromed S.A.	CHL	NI A	Vidaintegra S.A.	Ownership	74.250	UnitedHealth Group Incorporated		2
		00000	20-2598653				Advanced Pharma, Inc.	TX	NI A	Apothecary Holdings, Inc.	Ownership	100.000	UnitedHealth Group Incorporated		
		00000	26-4093335				Advanced Surgical Hospital, LLC	PA	NI A	SCA Southwestern PA, LLC	Ownership	53.450	UnitedHealth Group Incorporated		2
		00000	74-2642393				Advantage Care Network, Inc.	DE	NI A	Access HealthSource, Inc.	Ownership	100.000	UnitedHealth Group Incorporated		
							Advocate Condell Ambulatory Surgery Center,								
		00000	47-5337115				LLC	IL	NI A	Advocate-SCA Partners, LLC	Ownership	59.645	UnitedHealth Group Incorporated		2
							Advocate Sherman Ambulatory Surgery Center,								1
		00000					LLC	IL	NI A	Advocate-SCA Partners, LLC	Ownership	100.000	UnitedHealth Group Incorporated		
							Advocate Southwest Ambulatory Surgery Center,	,			•				
		00000	36-4437931				LLC	IL	NI A	Advocate-SCA Partners, LLC	Ownership	53.450	UnitedHealth Group Incorporated		2
		00000	47-4012497				Advocate-SCA Partners, LLC	DE	NI A	SCA-IIIinois, LLC	Ownership	51.000	UnitedHealth Group Incorporated		2
										Amil Assistência Médica Internacional S.A.					
		00000					Aeromil Táxi Aéreo Ltda	BRA	NI A		Influence	20.000	UnitedHealth Group Incorporated		5
		00000	45-4171713				AHN Accountable Care Organization, LLC	IN	NI A	American Health Network of Indiana, LLC	Ownership	100.000	UnitedHealth Group Incorporated		
		00000	35-2109566				AHN Central Services, LLC	IN	NI A	AHN Target Holdings, LLC	Ownership	100.000	UnitedHealth Group Incorporated		
		00000	. 35-2582899				AHN Target Holdings, LLC	DE	NI A	Collaborative Care Holdings, LLC	Ownership	80 . 100	UnitedHealth Group Incorporated		2
										Alaska Surgery Center, Limited Partnership					1
		00000	92-0175856				Alaska Spine Center, LLC	AK	NI A		Influence	100.000	UnitedHealth Group Incorporated		5
		00000	92-0080881				Alaska Surgery Center, Inc.	AK	NI A	SC Affiliates, LLC	Ownership	100.000	UnitedHealth Group Incorporated		
		00000	93-0982396				Alaska Surgery Center, Limited Partnership	AK	NI A	Alaska Surgery Center, Inc	Influence	37.845	UnitedHealth Group Incorporated		5
		00000	98-1447435				Aliansalud Entidad Promotora de Salud S.A	COL	IA	Banmédica S.A.	Ownership	76.290	UnitedHealth Group Incorporated	.	
		00000	98-1447435				Aliansalud Entidad Promotora de Salud S.A	COL	IA	. Constructora e Inmobiliaria Magapoq S.A	Ownership	23.710	UnitedHealth Group Incorporated		
0707	UnitedHealth Group Incorporated	82406	35-1665915				All Savers Insurance Company	IN	IA	Golden Rule Financial Corporation	Ownership	100.000	UnitedHealth Group Incorporated	.	
							All Savers Life Insurance Company of								1
0707	UnitedHealth Group Incorporated	73130	35-1744596				California	CA	IA	Golden Rule Financial Corporation	Ownership	100.000	UnitedHealth Group Incorporated	.	
		00000	27-1367127				Alliance Surgical Center, LLC	FL	NI A	SCA-Alliance, LLC	Ownership	51.290	UnitedHealth Group Incorporated		2
		00000	63-1231942				Aloha Surgical Center, LLC	TN	NI A	Surgery Center of Maui, LLC	Ownership	74.000	UnitedHealth Group Incorporated	.	2
		00000	65-1095227				Ambient Healthcare, Inc.	FL	NI A	Ambient Holdings, Inc.	Ownership	100.000	UnitedHealth Group Incorporated		
		00000	45-2161438				Ambient Holdings, Inc.	DE	NI A	BriovaRx Infusion Services, Inc.	Ownership	100.000	UnitedHealth Group Incorporated	.	
1							American Health Network of Indiana Care								
		00000	45-4770582				Organization, LLC	IN	NI A	AHN Target Holdings, LLC	Ownership	100.000	UnitedHealth Group Incorporated	.	
		00000	35-1930805				American Health Network of Indiana II, LLC	IN	NI A	AHN Target Holdings, LLC	Ownership	100.000	UnitedHealth Group Incorporated		
9707	UnitedHealth Group Incorporated	52623	35-2108729				American Health Network of Indiana, LLC	IN	IA	AHN Target Holdings, LLC	Ownership	100.000	UnitedHealth Group Incorporated	.	
							American Health Network of Ohio Care								
		00000	45-4132160				Organization, LLC	OH	NI A	AHN Target Holdings, LLC	Ownership	100.000	UnitedHealth Group Incorporated		
		00000	31-1424956				American Health Network of Ohio II, LLC	H	NI A	AHN Target Holdings, LLC	Ownership	100.000	UnitedHealth Group Incorporated		
		00000	31-1424957				American Health Network of Ohio, LLC	0H	NI A	AHN Target Holdings, LLC	Ownership	100.000	UnitedHealth Group Incorporated		
		00000	54-1743136				AmeriChoice Corporation	DE	NI A	UnitedHealth Group Incorporated	Ownership	100.000	UnitedHealth Group Incorporated		
		00000	54-1743141				AmeriChoice Health Services, Inc.	DE	NI A	AmeriChoice Corporation	Ownership	100.000	UnitedHealth Group Incorporated	.	

Common C					FA		A - DE I AI	L OF INSURANC	, C I	JOLL	HING COMPAINT	SISIEIVI				
NAC Core Property Propert	1	2	3	4	5	6	7	8	9	10	11	12	13	14	15	16
Name of Securities Cuture Control Cont		_	Ü			ŭ	1									' '
Name																1
NAC COUNTY COUN															lo on	1 '
Comp							None (Contraction			D. L. C.						1 '
Crop Name												,				1
Cougn Coug										- 1						1
Cool Group Name																1
March 1966 1967 1968 1967 1968 1967 1968 1969 1968 1969									Loca-				Percen-			1
March Prince Pr			Code	Number	RSSD	CIK	International)		tion	Entity		Other)	tage		(Y/N)	*
Company Comp	0707 l	UnitedHealth Group Incorporated	95497	22-3368602				AmeriChoice of New Jersey, Inc.	NJ	IA	AmeriChoice Corporation	Ownership	100.000	UnitedHealth Group Incorporated		
Miles Mile			00000	98-1108620				Amico Saúde Ltda.	BRA	NI A		Ownership	99.030	.UnitedHealth Group Incorporated		2
Mail Seat Section Wildle Information 5																1
Main			00000	98-1108620				Amico Saúde Ltda.	BRA	NI A		Ownership	0.960	UnitedHealth Group Incorporated		2
March Marc																1
March Marc			0000Q					Amil Assistência Médica Internacional S.A	BRA	IA		Ownership	91.810	.UnitedHealth Group Incorporated		2
March Marc											Amil Assistência Médica Internacional S.A.					1
March Control Contro																ļ!
1.000 18-146779										1						1
Month Mont																5
December																5
December																2
Description Papel Grain Work March Papel Grain Work Wor																ļ!
December																ļ
March School Sc																4
March Marc																5
Process of the content of the cont																4
APS Assistérica Personal Tarda à Saide Ltds ASSIstérica Personal Personal Tarda à Saide Ltds ASSIstérica Personal Persona																4
Miles			00000	27-2068687				AppleCare Medical Management, LLC	DE	NI A	Collaborative Care Holdings, LLC	Ownership	100.000	UnitedHealth Group Incorporated		
PS - Assistance Personal Lazak à Saide Ltds RB A. Amis Assistance Personal Lazak à Saide Ltds RB A. Amis Assistance								APS — Assistência Personalizada à Saúde Ltda.	201							1
			00000					400 A : 40 : D I: 1 > 0 (1 141	BHA	II A		Ownership	99.990	UnitedHealth Group Incorporated		
Majitania Ohiean Holding SA								APS — Assistência Personalizada à Saúde Ltda.	201		Amil Assistência Médica Internacional S.A.					1
				00 4000075				A 'A ' OI'L HALL OA		II A	D 1 18/11/12 11/12/14 1					
A rise Physician Group Arise Physician Group TX																
																5
December																
46-77248																5
Mark Mestern California Inc. CA. NIA. Physician(s) owned Influence. 0.000. United shift frow proporated																4
Materials Mate																4
ASC Network, LLC																
ASC Operators LIC A. NIA Surgery Centers-liest Holdings, LLC Interes. 4.9,000 Unit tofehalt from Incorporated 19,000 19,00																
SS Global LC								ASC Operators IIIC								5
Aspectus inc.																
AssuranceRr, LLC																4
Athens ASC Holdings, LLC																[
Audia Health Solutions, LLC DE NIA Rally Health, Inc. Ownership. 100,000 UniteHealth Group Incorporated																2
Austin Center for Outpatient Surgery, L.P. GA. NIA SPC Austin, Inc. Ounership. 150,000 Unitedealth Group Incorporated Nevella of Austin, Inc. AZ NIA Apothecary Holdings, Inc. Ounership. 100,000 Unitedealth Group Incorporated Nevella of Columbus, Inc. AZ NIA Apothecary Holdings, Inc. Ounership. 100,000 Unitedealth Group Incorporated Nevella of Denver, Inc. AZ NIA Apothecary Holdings, Inc. Ounership. 100,000 Unitedealth Group Incorporated Nevella of Denver, Inc. AZ NIA Apothecary Holdings, Inc. Ounership. 100,000 Unitedealth Group Incorporated Nevella of Denver, Inc. AZ NIA Apothecary Holdings, Inc. Ounership. 100,000 Unitedealth Group Incorporated Nevella of Gilbert, Inc. AZ NIA Apothecary Holdings, Inc. Ounership. 100,000 Unitedealth Group Incorporated Nevella of Gilbert, Inc. AZ NIA Apothecary Holdings, Inc. Ounership. 100,000 Unitedealth Group Incorporated Nevella of Gilbert, Inc. AZ NIA Apothecary Holdings, Inc. Ounership. 100,000 Unitedealth Group Incorporated Nevella of Gilbert, Inc. AZ NIA Apothecary Holdings, Inc. Ounership. 100,000 Unitedealth Group Incorporated Nevella of Gilbert, Inc. AZ NIA Apothecary Holdings, Inc. Ounership. 100,000 Unitedealth Group Incorporated Nevella of Garamento, Inc. AZ NIA Apothecary Holdings, Inc. Ounership. 100,000 Unitedealth Group Incorporated Nevella of Garamento, Inc. AZ NIA Apothecary Holdings, Inc. Ounership. 100,000 Unitedealth Group Incorporated Nevella of Scartsale, Inc. AZ NIA Apothecary Holdings, Inc. Ounership. 100,000 Unitedealth Group Incorporated Nevella of Scartsale, Inc. AZ NIA Apothecary Holdings, Inc. Ounership. 100,000 Unitedealth Group Incorporated Nevella of Scartsale, Inc. AZ NIA Apothecary Holdings, Inc. Ounership. 100,000 Unitedealth Group Incorporated Nevella of Targa, LLC AZ NIA Apothecary Holdings, Inc. Ounership. 100										NI A		Ownership				
Avella of Austin, Inc. AZ										NIA						2
Avella of Columbus, Inc. AZ NIA Apothecary Holdings, Inc. Ownership. 100.000 UnitedHeal th Group Incorporated Avella of Deer Valley, Inc. AZ NIA Apothecary Holdings, Inc. Ownership. 100.000 UnitedHeal th Group Incorporated New Year New			00000							NI A	Apothecary Holdings, Inc.	Ownership	100.000			<u> </u>
Avella of Denver, Inc. AZ NIA Apothecary Holdings, Inc. Ownership 100.000 UnitedHealth Group Incorporated Noted Health Group I			00000						AZ	NI A		Ownership	100.000	UnitedHealth Group Incorporated		
New Note Note Note Note Note Note Note Note			00000					Avella of Deer Valley, Inc.	AZ	NI A		Ownership		UnitedHealth Group Incorporated		!
New Part			00000					Avella of Denver, Inc.	AZ	NI A	Apothecary Holdings, Inc.	Ownership	100.000			!
New Color New								Avella of Gilbert, Inc.								ļ!
New Properties Note New Properties Note New Properties New Properties New Properties Note New Properties Note New Properties Note New Properties New P																ļ!
Avella of Sacramento, Inc. Avella of Sacramento, Inc. Avella of Sacramento, Inc. Avella of Scottsdale, Inc. Avella of Scottsdale, Inc. Avella of St. Louis, Inc. Avella of Tampa, LIC FL. Avella of Tampa, LIC FL. Avella of Tucson II, Inc. Avella of Tucson, Inc.																!
00000 86-0819588 Avella of Scottsdale, Inc. AZ NIA Apothecary Holdings, Inc. Ownership. 100.000 UnitedHealth Group Incorporated Note Health Group																ļ!
D0000 27-1688911 Avella of St. Louis, Inc. AZ NIA Apothecary Holdings, Inc. Ownership. 100.000 UnitedHealth Group Incorporated D0000 36-4435924 Avella of Tampa, LLC FL NIA Apothecary Holdings, Inc. Ownership. 100.000 UnitedHealth Group Incorporated D0000 20-3253658 Avella of Tucson II, Inc. AZ NIA Apothecary Holdings, Inc. Ownership. 100.000 UnitedHealth Group Incorporated D0000 UnitedHeal																!
Avella of Tampa, LLC FL NIA Apothecary Holdings, Inc. Ownership 100.000 UnitedHealth Group Incorporated 00000 20-3253658 Avella of Tucson II, Inc. AZ NIA Apothecary Holdings, Inc. Ownership 100.000 UnitedHealth Group Incorporated 00000 86-1044712 Avella of Tucson, Inc. AZ NIA Apothecary Holdings, Inc. Ownership 100.000 UnitedHealth Group Incorporated 00000 WindedHealth Group Incorporated 00000 Numership 100.000 UnitedHealth Group Incorporated 00000 Numership 100.000 Numership 100																!
D0000 20-3253658 Avella of Tucson II, Inc. AZ NIA Apothecary Holdings, Inc. Ownership. 100.000 UnitedHealth Group Incorporated D0000 86-1044712 Avella of Tucson, Inc. AZ NIA Apothecary Holdings, Inc. Ownership. 100.000 UnitedHealth Group Incorporated D0000 UnitedHealth Group Incorporated D0000 B0-104712 Avella of Tucson, Inc. AZ NIA D0000 B0-104712 D0000 UnitedHealth Group Incorporated D00000 B0-104712 D0000 B0																
												- · · · · · · · · · · · · · · · · · · ·				!
																ļ!
v			00000	35-2563332				Avella Patient Access Program, Inc.	AZ	NI A	Apothecary Holdings, Inc.	Ownership	100.000	UnitedHealth Group Incorporated		

				r Ai		A - DE I AI	L OF INSURANC	/L I	IOLL	HING COMPAINT	SISILIVI				
1	2	3	4	5	6	7	8	9	10	11	12	13	14	15	16
•	_	ŭ			· ·						Type	If			
											of Control	Control			
														1	
											(Ownership,	is		ls an	
						Name of Securities			Relation-		Board,	Owner-		SCA	
						Exchange		Domi-	ship		Management,	ship		Filing	
		NAIC				if Publicly Traded	Names of	ciliary	to		Attorney-in-Fact,	Provide		Re-	
Group		Company	ID	Federal		(U.Ś. or	Parent, Subsidiaries	Loca-	Reporting	Directly Controlled by	Influence,	Percen-	Ultimate Controlling	quired?	?
Code	Group Name	Code	Number	RSSD	CIK	International)	Or Affiliates	tion	Entity	(Name of Entity/Person)	Other)	tage	Entity(ies)/Person(s)	(Y/N)	
0000	Group Hame	00000	20-4057813	TOOD	Oiit	international)	Aveta Inc.	DE	NIA	Collaborative Care Holdings, LLC	Ownership	100.000	UnitedHealth Group Incorporated	(1/14)	+
		00000	30-0842394				AxelaCare Intermediate Holdings, LLC	DE	NI A	OptumRx. Inc.	Ownership.	100.000	UnitedHealth Group Incorporated		
		00000	61-1708598				AxelaCare, LLC	DE	NI A	AxelaCare Intermediate Holdings, LLC	Ownership.	100.000	UnitedHealth Group Incorporated		
		00000	72-1097827				B.R.A.S.S. Partnership in Commendam	LA	NIA	Surgery Center Holding, LLC	Ownership	67.940	UnitedHealth Group Incorporated		2
		00000	98-1462787				Banmédica Colombia SpA	COL	NI A	Banmédica Internacional SpA	Ownership	100.000	UnitedHealth Group Incorporated		
								CHL	NIA	Banmédica S.A.					
		00000	98-1444151				Banmédica Internacional SpA			Saden S.A.	Ownership		UnitedHealth Group Incorporated		
		00000	98-1444151				Banmédica Internacional SpA	CHL	NI A		Ownership	1.000	UnitedHealth Group Incorporated		
		00000	98-1444127				Banmédica S.A.	CHL	NIA	Bordeaux Holding SpA	Ownership	98.229	UnitedHealth Group Incorporated		
		00000	47-2083076				Beach Surgical Holdings II LLC	CA	NI A	SCA Surgicare of Laguna Hills, LLC	Influence	49.000	UnitedHealth Group Incorporated		5
		00000	47-4504390				Beach Surgical Holdings III, LLC	CA	NI A	Surgicare of La Veta, Inc.	Ownership	63.870	UnitedHealth Group Incorporated		2
		00000	88-0267857				Behavioral Healthcare Options, Inc.	NV	NI A	Sierra Health Services, Inc.	Ownership	100.000	UnitedHealth Group Incorporated		
							Belleville Surgical Center, Ltd., an Illinois		1						
		00000	75-2196889				Limited Partnership	IL	NI A	Surgicare of Belleville, LLC	Ownership	61.200	UnitedHealth Group Incorporated		2
							Benefit Administration for the Self Employed,								
		00000	42-1485537				L.L.C	IA	NI A	HealthMarkets, LLC	Ownership	80.000	UnitedHealth Group Incorporated		2
		00000	46-1134506				Benefitter Insurance Solutions, Inc.	DE	NI A	HealthMarkets Insurance Agency, Inc	Ownership	100.000	UnitedHealth Group Incorporated		
		00000					Better Health Value Network, LLC	WA	NI A	Polyclinic, PLLC	Influence	63.160	UnitedHealth Group Incorporated		5
		00000	22-3858211				Bexar Imaging Center, LLC	TX	NI A	WellMed Networks, Inc.	Influence	0.000	UnitedHealth Group Incorporated		5
										Birmingham Outpatient Surgical Center, LLC					
		00000	63-0984076				Birmingham Outpatient Surgery Center, Ltd	AL	NI A		Ownership	100.000	UnitedHealth Group Incorporated		
		00000	63-0847380	l			Birmingham Outpatient Surgical Center, LLC	DE	NI A	Surgery Center Holding, LLC	Ownership	100.000	UnitedHealth Group Incorporated		
		00000	05-0359457				Blackstone Valley Surgicare GP, LLC	DE	NI A	Surgery Center Holding, LLC	Ownership	100.000	UnitedHealth Group Incorporated		
		00000	62-1530122				Blue Ridge Day Surgery Center, L.P.	TN	NIA	Blue Ridge GP, LLC	Influence	38.208	UnitedHealth Group Incorporated		5
		00000	27-2241593				Blue Ridge GP, LLC	NC	NI A	SCA-Blue Ridge, LLC	Ownership	100.000	UnitedHealth Group Incorporated		
		00000	37-1945431				Blue Ridge Properties, LLC	DE	NI A	Blue Ridge GP, LLC	Influence	0.382	UnitedHealth Group Incorporated		5
							Boca Raton Outpatient Surgery & Laser Center,			Jido mago a , EEO			direction of the control per accounts		
		00000	65-0241934				Ltd.	FL	NIA	Surgery Center of Boca Raton, Inc	Influence	20.000	UnitedHealth Group Incorporated		5
		90000	00 02+100+				Ltu.			UnitedHealth Group International Holdings I	TITI Tuchec	20.000	direction area in corporated		
		00000	98-1396690				Bordeaux (Barbados) Holdings I, SRL	BRB	NI A	Inc	Ownership	100.000	UnitedHealth Group Incorporated		
		00000	98-1396559				Bordeaux (Barbados) Holdings II, SRL	BRB	NIA	Bordeaux (Barbados) Holdings I, SRL	Ownership	100.000	UnitedHealth Group Incorporated		
		00000	98-1403634				Bordeaux (Barbados) Holdings III, SRL	BRB	NIA	Bordeaux (Barbados) Holdings II, SRL	Ownership	100.000	UnitedHealth Group Incorporated		
		00000	98-1398490				Bordeaux (Barbados) Hordrings TTT, ShL	CHL	NI A	Aquitania Chilean Holding SpA	Ownership	100.000	UnitedHealth Group Incorporated		
		00000	82-3147824				Bordeaux International Holdings, Inc.	DE	NIA	UnitedHealth Group Incorporated	Ownership	100.000	UnitedHealth Group Incorporated		
								UE							
		00000	98-1390574 98-1391914				Bordeaux UK Holdings Limited	GBR	NIA NIA	Bordeaux International Holdings, Inc Bordeaux UK Holdings I Limited	Ownership	100.000	UnitedHealth Group Incorporated UnitedHealth Group Incorporated		
		00000	98-1389224				Bordeaux UK Holdings III Limited	GBR	NIA	Bordeaux UK Holdings II Limited	Ownership	100.000	UnitedHealth Group Incorporated		
		*****	00 4440070					200		Amil Assistência Médica Internacional S.A.					
		00000	98-1112673				Bosque Medical Center Ltda	BRA	NI A		Ownership	82.880	UnitedHealth Group Incorporated		2
										Esho — Empresa de Serviços Hospitalares					1 .
		00000	98-1112673				Bosque Medical Center Ltda.	BRA	NI A	S.A	Ownership	17.110	UnitedHealth Group Incorporated		2
		00000	20-2387834				Brandon Ambulatory Surgery Center, LC	FL	NI A	SCA-Brandon, LLC	Ownership	54.540	UnitedHealth Group Incorporated		2
		00000	90-0884047				BriovaRx Infusion Services 102, LLC	DE	NI A	BriovaRx Infusion Services, Inc	Ownership	100.000	UnitedHealth Group Incorporated		
		00000	57-0861358				BriovaRx Infusion Services 200, Inc	SC	NI A	Ambient Healthcare, Inc.	Ownership	100.000	UnitedHealth Group Incorporated		
		00000	55-0802777				BriovaRx Infusion Services 201, Inc	FL	NI A	Ambient Healthcare, Inc.	Ownership	100.000	UnitedHealth Group Incorporated		
		00000	20-4881413				BriovaRx Infusion Services 202, Inc.	FL	NI A	Ambient Healthcare, Inc.	Ownership	100.000	UnitedHealth Group Incorporated		
		00000	33-1012700				BriovaRx Infusion Services 203, Inc	FL	NI A	Ambient Healthcare, Inc.	Ownership	100.000	UnitedHealth Group Incorporated		
		00000	55-0802774				BriovaRx Infusion Services 204, Inc.	FL	NI A	Ambient Healthcare, Inc.	Ownership	100.000	UnitedHealth Group Incorporated		
		00000	26-3738273				BriovaRx Infusion Services 205, Inc	FL	NI A	Ambient Healthcare, Inc.	Ownership	100.000	UnitedHealth Group Incorporated		
		00000	55-0802779				BriovaRx Infusion Services 209, Inc.	GA	NI A	Ambient Healthcare, Inc.	Ownership	100.000	UnitedHealth Group Incorporated		
		00000	26-2565032				BriovaRx Infusion Services 305, LLC	DE	NI A	BriovaRx Infusion Services, Inc.	Ownership	100.000	UnitedHealth Group Incorporated		
		00000	26-4312858				BriovaRx Infusion Services 402, LLC	CA	NI A	SCP Specialty Infusion, LLC	Ownership	100.000	UnitedHealth Group Incorporated		
		00000	27-3918706				BriovaRx Infusion Services, Inc.	DE	NI A	AxelaCare, LLC	Ownership	100.000	UnitedHealth Group Incorporated		
		00000	20-4515146				BriovaRx of California, Inc.	CA	NI A.	Salveo Specialty Pharmacy, Inc.	Ownership	100.000	UnitedHealth Group Incorporated		
		00000	11-3647935				BriovaRx of Florida, Inc.	DE	NI A.	OptumRx PBM of Illinois, Inc.	Ownership.		UnitedHealth Group Incorporated		1

				PA		A - DE I AI	L OF INSURANC	, C I	HOLL	ING COMPANT	SISIEIVI				
1	2	3	4	5	6	7	8	9	10	11	12	13	14	15	16
											Type	If			
											of Control	Control		1 '	
											(Ownership,	is		ls an	
						Name of Securities			Relation-		Board,	Owner-		SCA	
						Exchange		Domi-	ship		Management,	ship		Filina	
		NAIC				if Publicly Traded	Names of	ciliary	to		Attorney-in-Fact,	Provide		Re-	
Group		Company	ID	Federal		(U.S. or	Parent, Subsidiaries	Loca-	Reporting	Directly Controlled by	Influence,	Percen-	Ultimate Controlling	quired?	
Code	Group Name	Code	Number	RSSD	CIK	International)	Or Affiliates	tion	Entity	(Name of Entity/Person)	Other)	tage	Entity(ies)/Person(s)	(Y/N)	*
0000	3.54p . ta5	00000	27-1930321	11002	0	international)	BriovaRx of Georgia, LLC	AL	NIA	Optum Pharmacy 705. LLC	Ownership	100.000	UnitedHealth Group Incorporated	(,	1
		00000	46-2790537				BriovaRx of Louisiana, L.L.C.	LA	NIA	Optum Pharmacy 705, LLC	Ownership	100.000	UnitedHealth Group Incorporated		
		00000	01-0516051				BriovaRx of Maine, Inc.	ME	NI A	OptumRx PBM of Illinois, Inc.	Ownership	100.000	UnitedHealth Group Incorporated	l'	
		00000	27-3331130				BriovaRx of Massachusetts, LLC	MA	NI A	OptumRx PBM of Illinois, Inc	Ownership	100.000	UnitedHealth Group Incorporated		
		00000	74-3103518				BriovaRx of New York, Inc.	NY	NI A	Salveo Specialty Pharmacy, Inc.	Ownership	100.000	UnitedHealth Group Incorporated		
		00000	20-2719823				BriovaRx of Texas, Inc.	TX	NI A	BriovaRx of Florida, Inc.	Ownership	100.000	UnitedHealth Group Incorporated		
		00000	82-4030553				BriovaRx Specialty, LLC	DE	NI A	OptumRx Administrative Services, LLC	Ownership	100.000	UnitedHealth Group Incorporated		
		00000	47-4278378				Cabin Enterprises, LLC	DE	NI A	Cabin Holdings, LLC	Ownership	100.000	UnitedHealth Group Incorporated		
		00000	47-4264867	-			Cabin Holdings, LLC	DE	NIA	OptumHealth Holdings, LLC	Ownership	100.000	UnitedHealth Group Incorporated	[¹	
		00000	20 1711121				California Medical Group Insurance Company,	AZ	NIA	Ontonicana Management III C	Ownership	67.000	Illuitadida ith Cuara Incorporat	1	
		00000	20-1711131				Risk Retention Group	AZ CA	NIA	OptumCare Management, LLC	Ownership	100.000	UnitedHealth Group Incorporated UnitedHealth Group Incorporated	[
		00000	61-1732160 36-4780748				California MedTrans Network IPA LLC California MedTrans Network MSO LLC	CA	NIA	California MedTrans Network MSO LLC National MedTrans. LLC	Ownership.	100.000	UnitedHealth Group Incorporated UnitedHealth Group Incorporated	[4
		0000	81-0881243				California Spring Holdings, PC	CA	NIA	Physician(s) owned	Influence	0.000	UnitedHealth Group Incorporated	1	4
		00000	52-1597478				Camp Hill Ambulatory Centers	PA	NIA	Camp Hill-SCA Centers, LLC	Influence	49.000	UnitedHealth Group Incorporated		5
		00000	52-1597484				Camp Hill-SCA Centers, LLC	DE	NI A	SC Affiliates, LLC	Ownership	100.000	UnitedHealth Group Incorporated		
		00000	27-3955254				Capital City Medical Group, L.L.C.	LA	NIA	UnitedHealthcare. Inc.	Ownership	100.000	UnitedHealth Group Incorporated		
		00000	46-1981651				Cardio Management, Inc.	DE	NI A	OrthoNet Holdings, Inc.	Ownership.	100.000	UnitedHealth Group Incorporated		
		00000	20-8375685				Care Improvement Plus Group Management, LLC .	MD	NI A	XLHealth Corporation	Ownership	100.000	UnitedHealth Group Incorporated		
							Care Improvement Plus of Texas Insurance			·			i i		
0707	UnitedHealth Group Incorporated	12558	45-4976934				Company	TX	IA	XLHealth Corporation	Ownership	100.000	UnitedHealth Group Incorporated		
							Care Improvement Plus South Central Insurance								
9707	UnitedHealth Group Incorporated	12567	20-3888112				Company	AR	IA	XLHealth Corporation	Ownership	100.000	UnitedHealth Group Incorporated		
							Care Improvement Plus Wisconsin Insurance								
0707	UnitedHealth Group Incorporated	14041	27-5038136				Company	WI	IA	XLHealth Corporation	Ownership	100.000	UnitedHealth Group Incorporated		
		00000	98-1328471				Casa de Saude Santa Therezinna Ltda.	BRA	NI A	Hospital Alvorada de Taguatinga Ltda Esho — Empresa de Serviços Hospitalares	Ownership	99.990	UnitedHealth Group Incorporated		2
		00000	98-1328471				Casa de Saúde Santa Therezinha Ltda	BRA	NIA	S.A.	Ownership	0.000	UnitedHealth Group Incorporated		2
		00000	82-5207935				Castle Rock SurgiCenter, LLC	CO	NIA	SCA-Castle Rock, LLC	Ownership	62.080	UnitedHealth Group Incorporated		2
		00000	20-5807941				Catalyst360, LLC	DE	NIA	Optum Services, Inc.	Ownership	100.000	UnitedHealth Group Incorporated		
							Catamaran Finance (Ireland) Unlimited Company				т				
		00000						IRL	NI A	Catamaran S.á.r.I.	Ownership	100.000	UnitedHealth Group Incorporated		
										UnitedHealthcare International II S.á r.I.					
		00000	98-1069737	.			Catamaran S.á.r.I.	LUX	NI A		Ownership	100.000	UnitedHealth Group Incorporated	[l
		00000	82-1715584				CCEC Anesthesia Management, LLC	TX	NI A	Corpus Christi Endoscopy Center, L.L.P	Influence	1.000	UnitedHealth Group Incorporated		5
		00000					CDC Holdings Colombia S.A.S.	COL	NI A	Bordeaux UK Holdings II Limited	Ownership	100.000	UnitedHealth Group Incorporated	[¹	
		00000	27-2533497				Cedar Park Surgery Center, LLC	TX	NI A	SCA Cedar Park Holdings, LLC	Ownership	53.520	UnitedHealth Group Incorporated	[2
		00000	98-1111491				Cemed Care — Empresa de Atendimento Clínico Geral Ltda.	BRA	NIA	Amil Assistência Médica Internacional S.A.	Ownership.	99.990	UnitedHealth Group Incorporated	1	2
		00000	90-1111491				Cemed Care — Empresa de Atendimento Clínico	DNA	NI A	Esho — Empresa de Serviços Hospitalares	Owner Strip		on techearth droup incorporated		£
		00000	98-1111491				Geral Ltda.	BRA	NIA	S A	Ownership.	0.000	UnitedHealth Group Incorporated	1	2
		00000	33-0483510				Centers for Family Medicine, GP	CA	NI A	MHIPA Physician Two Holdco	Influence	0.000	UnitedHealth Group Incorporated		5
		00000	98-1448150				Central de Compras SpA	CHL	NI A	Inversiones Clínicas Santa María S.A.	Ownership.	100.000	UnitedHealth Group Incorporated		
		00000	45-4131797				Central Indiana Care Organization, LLC	IN	NI A	AHN Target Holdings, LLC	Ownership	100.000	UnitedHealth Group Incorporated		
		00000	45-5600514				Central Ohio Care Organization, LLC	OH	NI A	AHN Target Holdings, LLC	Ownership	100.000	UnitedHealth Group Incorporated		
		00000	30-1080342	.			CentrifyHealth, LLC	DE	NI A	UnitedHealth Group Incorporated	Ownership	100.000	UnitedHealth Group Incorporated		l
		00000					CentriHealth Corporation	CAN	NI A	CentrifyHealth, LLC	Ownership	100.000	UnitedHealth Group Incorporated		
		00000	ļ				CentriHealth UK Limited	GBR	NI A	CentrifyHealth, LLC	Ownership	100.000	UnitedHealth Group Incorporated	[
		0					Centro de Entrenamiento en Reanimación y	01.5			l			1	
		00000					Prevención Limitada (CERP)	CHL	NI A	Clínica Dávila y Servicios Médicos S.A	Ownership	99.000	UnitedHealth Group Incorporated		
		00000					Centro de Entrenamiento en Reanimación y	CU.	NII A	Campinian Interveden de Calud I 4de	Ownership	4 000	I haitadhaa ith Cuarra I arra arra d	1	
		00000					Prevención Limitada (CERP) Centro de Servicios Compartidos Banmédica	CHL	NI A	Servicios Integrados de Salud Ltda	Ownership	1.000	UnitedHealth Group Incorporated		
		00000	98-1450490				S.A.	CHL	NI A	Banmédica S.A.	Ownership.	90 000	UnitedHealth Group Incorporated	1	1 1
		00000	06+00+1				V.//.	B IV	.,	Parmourou v.n.	1 omiol on p	006.60	John tourious till or oup Thousput ateu		4

27-1193028

PART 1A - DETAIL OF INSURANCE HOLDING COMPANY SYSTEM 14 15 Type of Control Control (Ownership, is Is an Name of Securities Relation-Board. Owner-SCA Exchange Domiship Management. ship Filina NAIC if Publicly Traded Names of ciliarv Attorney-in-Fact, Provide Re-ID (U.Ś. or Parent, Subsidiaries Directly Controlled by Influence. Ultimate Controlling Group Company Federal Loca-Reporting Percenauired? CIK (Name of Entity/Person) Code Group Name Code Number RSSD International) Or Affiliates Entity Other) tage Entity(ies)/Person(s) (Y/N) - Empresa de Serviços Hospitalares 00000 .BRA. _100.000 Centro Médico Hospitalar Pitangueiras Ltda. NΙΔ Ownership UnitedHealth Group Incorporated Centro Médico Hospitalar Pitangueiras Ltda. BRA UnitedHealth Group Incorporated 00000 NIA. Hospital Alvorada de Taquatinga Ltda. 98-1457197 ..PER. Pacífico S.A. Entidad Prestadora de Salud UnitedHealth Group Incorporated 00000 Centro Médico Odontológico Americano S.A.C. NIA Ownership. 98-1451635 00000 Centromed Quilpué S.A. CHL NIA Administradora Médica Centromed S.A. Ownership 93.450 UnitedHealth Group Incorporated 00000 Centros Médicos y Dentales Multimed Ltda. ...CHL.. NIA Omesa S.A. 99.990 UnitedHealth Group Incorporated)wnership Centros Médicos v Dentales Multimed Ltda. Clínica Dávila v Servicios Médicos S.A. 0.010 UnitedHealth Group Incorporated 00000 CHL NIA Ownership 46-1454664 Channel Islands Surgicenter Properties, LLC SCA Holding Company, Inc. _62.743 UnitedHealth Group Incorporated .00000 ...DE... Ownership. ..2 Charleston Surgery Center Limited Partnership 58-1709761 SCA-Charleston, LLC 00000 Influence UnitedHealth Group Incorporated 82-3973199 SCA-Charleston, LLC UnitedHealth Group Incorporated 00000 Charleston Surgery Properties, LLC DE NIA Ownership 50.850 2 00000 56-1449531 Charlotte Surgery Center, LLC _NC__ NIA Charlotte-SC IIC Influence. ...21.780 UnitedHealth Group Incorporated ...5 .. 62-1262567 Charlotte-SC. LLC SC Affiliates, LLC UnitedHealth Group Incorporated Ownership. 26-2389638 00000 Childrens Surgery Center, LLC SCA-Central Florida, LLC UnitedHealth Group Incorporated ..FL.. NΙA Ownershin 00000 98-1093539 ChinaGate (Hong Kong) Limited CHN NIA Optum. Inc. Ownership 100.000 UnitedHealth Group Incorporated 62-1510209 Citrus Regional Surgery Center, L.P. SCA-Citrus, Inc. UnitedHealth Group Incorporated ...2 .00000 _TN... ..NIA.. Ownership. _57.000 00000 20-3742012 Cleburne Surgical Center, LLC .TX.. NIA THR-SCA Holdings, LLC Influence. 51 000 UnitedHealth Group Incorporated ...5 00000 98-1459640 Clínica Alameda S.A. ...CHL. NIA Vidaintegra S.A. _99.841 ___UnitedHealth Group Incorporated Ownership 98-1459640 00000 Clínica Alameda S.A. NΙA Saden S.A. UnitedHealth Group Incorporated ...CHL. Ownership 00000 98-1443171 Clínica Bío Bío S.A. CHL NIA Inversiones Clínicas Santa María S.A. Ownership UnitedHealth Group Incorporated 00000 98-1442191 Clínica Ciudad del Mar S.A. ...CHL... NIA Inversiones Clínicas Santa María S.A. Ownership. _100.000 UnitedHealth Group Incorporated 00000 98-1446132 Clínica Dávila y Servicios Médicos S.A. ...CHL. NIA Banmédica S.A. Ownership UnitedHealth Group Incorporated 00000 98-1446132 Clínica Dávila y Servicios Médicos S.A. ...CHL. NIA Clínica Santa María S.A. Ownership. UnitedHealth Group Incorporated 00000 Clínica del Country S.A. Banmédica Internacional SpA 50 000 UnitedHealth Group Incorporated __COL_ NIA Ownership .00000 Clínica del Country S.A. CDC Holdings Colombia S.A.S. UnitedHealth Group Incorporated __COL__ Ownership. _50.000 Clínica Médico Cirúrgica de Santa Tecla, S.A PRT 00000 98-1350667 NIA Lusíadas, SGPS, S.A. .. Ownershin UnitedHealth Group Incorporated Clínica San Borja (La Esperanza del Perú 00000 ..PER. NIA Pacífico S.A. Entidad Prestadora de Salud UnitedHealth Group Incorporated Ownershir 00000 98-1462343 Clínica San Felipe S.A. _PER_ NIA Pacífico S.A. Entidad Prestadora de Salud UnitedHealth Group Incorporated 98-1455936 Pacífico S.A. Entidad Prestadora de Salud UnitedHealth Group Incorporated .00000 Clínica Sánchez Ferrer S.A. ...PER. _99.990 NΙA Ownership 98-1442754 Banmédica S.A. Clínica Santa María S.A. CHL NIA Ownership. UnitedHealth Group Incorporated ..2 . Inversiones Clínicas Santa María S.A. UnitedHealth Group Incorporated 00000 98-1442745 Clínica Vespucio S.A. ...CHL ..NIA. Ownership. 100 000 00000 46-2879718 Clinical Partners of Colorado Springs, LLC CO NIA OptumCare Colorado, LLC Ownershin 50.000 UnitedHealth Group Incorporated 00000 20-2236024 Clinton Partners, LLC. NIA HFHS-SCA Holdings, LLC . Influence 52.700 UnitedHealth Group Incorporated ...5 .. 00000 98-1350671 CLISA — Clínica de Santo António, S.A. PRT Lusíadas, SGPS, S.A. UnitedHealth Group Incorporated NIA 100 000 Ownership CMO - Centro Médico de Oftalmologia S/S Ltda. _BRA_ Hospital Alvorada de Taguatinga Ltda. 00000 98-1337968 Ownership UnitedHealth Group Incorporated Lotten-Eyes Oftalmologia Clinica e CMO - Centro Médico de Oftalmologia S/S Ltda. 98-1337968 .BRA.. NIA Cirurgica Ltda. UnitedHealth Group Incorporated CMS — Central de Manipulação e Servicos COI - Clínicas Oncológicas Integradas S.A 98-1277015 Farmacêuticos S.A. _BRA_ Ownershir UnitedHealth Group Incorporated Rocky Mountain Health Maintenance 00000 71-0873411 CNIC Health Solutions, Inc. .. _CO_. NIA Organization, Incorporated Ownership 100.000 UnitedHealth Group Incorporated Coachella Valley Physicians of PrimeCare, .00000 56-2674371 _CA__ ..NIA PrimeCare of Riverside, Inc. _100.000 Ownership. UnitedHealth Group Incorporated Coalition for Advanced Pharmacy Services, ._00000 27-1193028 DE.. _NIA_ OptumRx Health Solutions, LLC Ownership UnitedHealth Group Incorporated Coalition for Advanced Pharmacy Services. 27-1193028 .00000 Inc. .DE... ..NIA. OptumRx PBM of Maryland, LLC Ownership UnitedHealth Group Incorporated Coalition for Advanced Pharmacy Services. 27-1193028 Optum Hospice Pharmacy Services, LLC Ownership UnitedHealth Group Incorporated Coalition for Advanced Pharmacy Services.

OptumRx Home Delivery of Ohio, LLC

UnitedHealth Group Incorporated

				FA		A - DE I AI	L OF INSURANCE	· C	JOLL	HING COMPAINT	SISIEIVI				
1	2	3	4	5	6	7	8	9	10	11	12	13	14	15	16
-	_				_						Type	If			, ' '
											of Control	Control			, ,
											(Ownership,	is		ls an	, ,
						Name of Securities			Relation-		Board,	Owner-		SCA	, ,
						Exchange		Domi-	ship		Management,	ship		Filina	, ,
		NAIC					Nomes of		- 1			- 1		5	, l
		NAIC	ın	F		if Publicly Traded	Names of	ciliary	to	Discoul Controlled	Attorney-in-Fact,	Provide	LHC t - O t H'	Re-	, ,
Group		Company	, ID	Federal	0114	(U.S. or	Parent, Subsidiaries	Loca-	Reporting	Directly Controlled by	Influence,	Percen-	Ultimate Controlling	quired?	!
Code	Group Name	Code	Number	RSSD	CIK	International)	Or Affiliates	tion	Entity	(Name of Entity/Person)	Other)	tage	Entity(ies)/Person(s)	(Y/N)	
		00000	33-0714414				Coastal Physicians Management, Inc.	CA	NIA	OptumCare Management, LLC	Ownership	100.000	UnitedHealth Group Incorporated		_[
		00000	98-1276040				COI — Clínicas Oncológicas Integradas S.A	BRA	NI A	COI Participações S.A.	Influence	100.000	UnitedHealth Group Incorporated		5
		00000	27-2337616				Collaborative Care Holdings, LLC	DE	NI A	OptumHealth Holdings, LLC	Ownership	100.000	UnitedHealth Group Incorporated		[
		00000 00000	27-2337487 45-2614005				Collaborative Care Services, Inc	DE	NI A NI A	Collaborative Care Holdings, LLC Collaborative Care Holdings, LLC	Ownership	100.000 100.000	UnitedHealth Group Incorporated UnitedHealth Group Incorporated		(<u> </u>
		00000	45-26 14005					COL	NIA	Banmédica S.A.	Ownership	76.270	UnitedHealth Group Incorporated		[]
		00000					Colmedica Medicina Prepagada	COL	NIA	Constructora e Inmobiliaria Magapog S.A	Ownership	23.730	UnitedHealth Group Incorporated		
		00000	83-1529015				Colonial Outpatient Surgery Center, LLC	FL	NIA	SCA-Colonial Partners. LLC	Influence	0.530	UnitedHealth Group Incorporated		5
		00000	. 00-1023010				Colorado Innovative Physician Solutions, Inc.			JON-COTOITAL LALLIELS, LLC	IIII Tuelice		offiteurearth droup flicorporated		
1		00000	37-1636677				Solving Timovacive inysteral coluctors, IIIC.	CO	NI A	OptumCare Colorado, LLC	Ownership	100.000	UnitedHealth Group Incorporated		, !
		00000	84-1160450				Colorado Springs Surgery Center, Ltd.	CO	NIA	SCA-Colorado Springs, LLC	Ownership	95.000	UnitedHealth Group Incorporated		2
		00000	11-3647007				Comfort Care Transportation, LLC	TX	NIA	WellMed Medical Management, Inc.	Ownership.	100.000	UnitedHealth Group Incorporated		
		50000	5577607				Connecticut Surgery Center, Limited	/ /			551 6111 p				
l		00000	06-1592173				Partnership	CT	NIA	Connecticut Surgical Center, LLC	Ownership	51.000	UnitedHealth Group Incorporated		2
		00000	26-1313646				Connecticut Surgery Properties, LLC	DE	NIA	Connecticut Surgical Center, LLC	Ownership	100.000	UnitedHealth Group Incorporated		,)
		00000	06-1156342				Connecticut Surgical Center, LLC	DE	NI A	Surgical Care Affiliates, LLC	Ownership.	62.250	UnitedHealth Group Incorporated		2
		00000	98-1448720				Constructora e Inmobiliaria Magapog S.A	CHL	NI A	Banmédica S.A.	Ownership	99.900	UnitedHealth Group Incorporated		
		00000	98-1448720				Constructora e Inmobiliaria Magapog S.A	CHL	NI A	Inmobiliaria Apoquindo 3600 Ltda	Ownership.	0.100	UnitedHealth Group Incorporated		
		00000	20-0231080				Consumer Wellness Solutions, Inc.	DE	NI A	Optum Services, Inc.	Ownership	100.000	UnitedHealth Group Incorporated		اــــا
		00000	20-2595593				Corpus Christi Endoscopy Center, L.L.P.	TX	NI A	SCA Pacific Holdings, Inc.	Influence	18.500	UnitedHealth Group Incorporated		5
		00000					Country Scan Ltda.	COL	NI A	Patrimonio Autónomo Nueva Clínica - PANC.	Ownership	51.800	UnitedHealth Group Incorporated		2
		00000	26-0080565				Cypress Care, Inc.	DE	NI A	Healthcare Solutions, Inc.	Ownership	100.000	UnitedHealth Group Incorporated		اــــا
		00000	63-1263704				Danbury Surgical Center, L.P.	GA	NI A	SCA Danbury Surgical Center, LLC	Ownership	50.419	UnitedHealth Group Incorporated		2
		00000	81-5101448				David Moen, M.D. P.C.	NY	NIA	Orthology, Inc.	Influence	0.000	UnitedHealth Group Incorporated		5
		00000	45-2380022				David R. Ferrell, M.D., P.C.	NV	NI A	Physician(s) owned	Influence	0.000	UnitedHealth Group Incorporated		4
		00000	11-2811353				Day-OP Center Of Long Island Inc.	NY	NI A	Physician(s) owned	Influence	0.000	UnitedHealth Group Incorporated		4
		00000					Day-Op Surgery Consulting Company, LLC	DE	NI A	ProHEALTH Medical Management, LLC	Ownership	100.000	UnitedHealth Group Incorporated		il
		00000	52-1811176				DBP Services of New York IPA, Inc.	NY	NI A	Dental Benefit Providers, Inc.	Ownership	100.000	UnitedHealth Group Incorporated		_{
							Dental Benefit Providers of California, Inc.								, ,
		00000	52-1452809					CA	IA	Dental Benefit Providers, Inc.	Ownership	100.000	UnitedHealth Group Incorporated		_[
0707	UnitedHealth Group Incorporated	52053	. 36-4008355				Dental Benefit Providers of Illinois, Inc	IL	IA	Dental Benefit Providers, Inc.	Ownership	100.000	UnitedHealth Group Incorporated		_[
		00000	41-2014834				Dental Benefit Providers, Inc.	DE	NI A	United HealthCare Services, Inc.	Ownership	100.000	UnitedHealth Group Incorporated		······
		00000	47-0926556				Denton Endoscopy Surgery Center, LLC	TX	NI A	THR-SCA Holdings, LLC	Influence.	0.000	UnitedHealth Group Incorporated		5
		00000	82-1436601				Denton Surgery Center, LLC	TX	NIA NIA	THR-SCA Holdings, LLCSCA-Derry, LLC	Influence	53.600	UnitedHealth Group Incorporated		5
		00000	98-1460401				Derry Surgical Center, LLC Diagnóstico Ecotomográfico Centromed Ltda	NH	NIA NIA	Administradora Médica Centromed S.A.	Ownership	50.000	UnitedHealth Group Incorporated UnitedHealth Group Incorporated		2
		00000	98-1460347				Diasnóstico por Imágenes Centromed Ltda	CHL	NIA	Administradora Médica Centromed S.A	Ownership	93.340	UnitedHealth Group Incorporated		
		00000	98-1460347				Diasnostico por Imagenes Centromed Ltda	CHL	NIA	Centromed Quilpué S.A.	Ownership	6.660	UnitedHealth Group Incorporated		
		00000	33-0292435				Digestive Disease Center, L.P.	CA	NIA	Beach Surgical Holdings LLC	Influence	51.000	UnitedHealth Group Incorporated		5
		0000					Digottive Discuse contel, L.I.	vr		Esho — Empresa de Serviços Hospitalares	in acroc		om tourearth droup moorporated		
1		00000	98-1285762				Dilab Medicina Nuclear Ltda.	BRA	NIA	S A	Ownership.	95.000	UnitedHealth Group Incorporated		2
		00000	30-0238641				Distance Learning Network. Inc.	DE	NIA	OptumHealth Holdings, LLC	Ownership	100.000	UnitedHealth Group Incorporated		
		00000					Doctor + S.A.C.	PER	NIA	Pacífico S.A. Entidad Prestadora de Salud .	Ownership	99.900	UnitedHealth Group Incorporated		1
		00000	82-5264853				Dry Creek Surgery Center, LLC		NIA	SCA-DRY CREEK, LLC	Ownership	55.000	UnitedHealth Group Incorporated		2
		00000	82-5181311				DTC Surgery Center, LLC	00	NIA	SCA-DTC Holdings, LLC	Ownership	55.000	UnitedHealth Group Incorporated		2
		00000	27-2103713				Dublin Surgery Center, LLC	0H	NI A	SCA-Dublin, LLC	Ownership	58.800	UnitedHealth Group Incorporated		22
		00000	1				Duncan Printing Services, LLC	SC	NIA	UnitedHealthcare Insurance Company	Ownership	100.000	UnitedHealth Group Incorporated		
		00000	04-3106404				Durable Medical Equipment, Inc.	MA	NI A	Physician(s) owned	Influence	0.000	UnitedHealth Group Incorporated		4
		00000	59-3625966				DWIC of Tampa Bay, Inc.	FL	NIA	MedExpress Development, LLC	Ownership	100.000	UnitedHealth Group Incorporated		
		00000	59-3705426				E Street Endoscopy, LLC	FL	NI A	West Coast Endoscopy Holdings, LLC	Ownership	51.000	UnitedHealth Group Incorporated	I	2
		00000	95-4660712				Ear Professionals International Corporation	DE	NI A	Specialty Benefits, LLC	Ownership	0.002	UnitedHealth Group Incorporated		2
		00000	02-0593133				East Brunswick Surgery Center, LLC	NJ	NI A	ASC Holdings of New Jersey, LLC	Ownership	51.000	UnitedHealth Group Incorporated		2
		00000	71-0923682				eCode Solutions, LLC	DE	NIA	Surgical Care Affiliates, LLC	Ownership	100.000	UnitedHealth Group Incorporated		اــــا
		00000	84-1162764				Electronic Network Systems, Inc.	DE	NI A	OptumInsight, Inc.	Ownership	100.000	UnitedHealth Group Incorporated		لــــا

				FA		A - DE IA	L OF INSURANC	, C I	JOLL	ING COMPANT	SISIEW				
1	2	3	4	5	6	7	8	9	10	11	12	13	14	15	16
											Type	If			
											of Control	Control			
											(Ownership,	is		Is an	
						Name of Securities			Relation-		Board,	Owner-		SCA	
								Domi-				ship		Filina	
						Exchange		-	ship		Management,	- 1			
_		NAIC				if Publicly Traded	Names of	ciliary	to		Attorney-in-Fact,	Provide		Re-	
Group		Company	ID	Federal		(U.S. or	Parent, Subsidiaries	Loca-	Reporting	Directly Controlled by	Influence,	Percen-	Ultimate Controlling	quired?	
Code	Group Name	Code	Number	RSSD	CIK	International)	Or Affiliates	tion	Entity	(Name of Entity/Person)	Other)	tage	Entity(ies)/Person(s)	(Y/N)	*
										Amil Assistência Médica Internacional S.A.					
		00000	98-1339173				Elual Participações S.A	BRA	NI A		Ownership	60.000	UnitedHealth Group Incorporated		
										Esho — Empresa de Serviços Hospitalares					
		00000	98-1339173				Elual Participações S.A	BRA	NI A	S.A	Ownership	40.000	UnitedHealth Group Incorporated		
										North American Medical Management					
		00000	33-0181426				Empire Physician Management Company, LLC	CA	NI A	California, Inc.	Ownership	100.000	UnitedHealth Group Incorporated		
		00000	33-0181426				Empire Physicians' Medical Group, Inc	CA	NI A	NAMM Medical Group Holdings, Inc.	Influence	100.000	UnitedHealth Group Incorporated		5
		00000	26-4682368				Employers' Health Choice PPO, Inc.	AR	NI A	HealthScope Benefits, Inc.	Ownership	50.000	UnitedHealth Group Incorporated		2
		00000					Empremédica S. A.	PER	NIA	Banmédica S.A.	Ownership	99.990	_UnitedHealth Group Incorporated		1
		00000	47-3495605				Endoscopy Center Affiliates, Inc.	DE	NIA	National Surgery Centers, LLC	Ownership	100.000	UnitedHealth Group Incorporated		
0707	UnitedHealth Group Incorporated	89087	75-1617708	-			Enterprise Life Insurance Company	TX	IA	Freedom Life Insurance Company of America .	Ownership	100.000	UnitedHealth Group Incorporated		
		00000					EP Campus I, LLC	DE	NI A	UnitedHealthcare Insurance Company	Ownership	100.000	UnitedHealth Group Incorporated		
		00000	81-0730733	-			Equian Buyer Corp.	DE	NI A	Equian Intermediate Corp.	Ownership	100.000	UnitedHealth Group Incorporated		
		00000	81-0730794				Equian Intermediate Corp.	DE	NI A	Equian Parent Corp.	Ownership	100.000	UnitedHealth Group Incorporated		
		00000	81-0732646				Equian Parent Corp.	DE	NI A	OptumInsight, Inc.	Ownership	100.000	UnitedHealth Group Incorporated		
		00000	27-0083277				Equian, LLC	IN	NI A	Equian Buyer Corp.	Ownership	100.000	UnitedHealth Group Incorporated		
							Esho — Empresa de Serviços Hospitalares S.A.			Amil Assistência Médica Internacional S.A.					
		00000						BRA	NI A		Ownership	99.667	_UnitedHealth Group Incorporated		2
							Etho — Empresa de Tecnologia Hospitalar Ltda.			Amil Assistência Médica Internacional S.A.					
		00000	98-1122399					BRA	NIA		Ownership	90.060	_UnitedHealth Group Incorporated		2
		00000	86-0964571				Evercare Collaborative Solutions, Inc	DE	NI A	Ovations, Inc.	Ownership	100.000	UnitedHealth Group Incorporated		
		00000	81-1070402				Everett MSO, Inc.	WA	NI A	OptumCare Holdings, LLC	Ownership	100.000	UnitedHealth Group Incorporated		
		00000	81-1625636				Everett Physicians, Inc. P.S	WA	NI A	Physician(s) owned	Influence	0.000	UnitedHealth Group Incorporated		4
										Esho — Empresa de Serviços Hospitalares					
		00000	98-1111239				Excellion Serviços Biomédicos Ltda	BRA	NI A	S.A	Ownership	99.690	.UnitedHealth Group Incorporated		2
		00000	20-0087132				Excelsior Insurance Brokerage, Inc.	DE	NIA	HealthMarkets Insurance Agency, Inc	Ownership	100.000	UnitedHealth Group Incorporated		
		00000	. 11-3669765				Executive Health Resources, Inc.	PA	NI A	OptumInsight, Inc.	Ownership	100.000	UnitedHealth Group Incorporated		
		00000	30-0701899				Executive Surgery Center, LLC	TX	NI A	SCA-Houston Executive, LLC	Ownership	53.850	_UnitedHealth Group Incorporated		2
										UnitedHealthcare Global Medical (UK)					
		00000	98-1259260				Exploration for Mine Clearance LLC	IRQ	NI A	Limited	Ownership	100.000	UnitedHealth Group Incorporated		
							Eye Clinic Oftalmologia Clínico Cirúrgica e	201							
		00000					Diagnóstico Ltda.	BRA	NI A	Hospital Alvorada de Taguatinga Ltda.	Ownership	99.990	_UnitedHealth Group Incorporated		
		00000					Eye Clinic Oftalmologia Clínico Cirúrgica e	DDA	NIA	Lotten-Eyes Oftalmologia Clinica e	0	0.010	Heidedheide Occur Incomend !		
		00000	00 0000005				Diagnóstico Ltda.	BRA		Cirurgica Ltda.	Ownership	0.010	UnitedHealth Group Incorporated		
		00000	88-0223385				Family Health Care Services	NV	NI A	Sierra Health Services, Inc.	Ownership	100.000	UnitedHealth Group Incorporated		
		00000	88-0257036				Family Home Hospice, Inc.	NV	NIA	Sierra Health Services, Inc.	Ownership	100.000	UnitedHealth Group Incorporated		
		00000	60 1551000				First Hill Surgery Center, LLC	WA	NI A	Polyclinic, PLLC	Influence	55.000	UnitedHealth Group Incorporated		5
		00000	62-1551098 32-0432993				Florence Surgery Center, L.PFlorida MedTrans Network LLC	TN	NI A NI A	SCA-Florence, LLC	Ownership.	30.000	UnitedHealth Group Incorporated UnitedHealth Group Incorporated		C
		00000	32-0432993				FIOTIUA MEGIFANS NETWORK LLC	FL	NI A	Florida MedTrans Network MSO LLC	Owner Ship	1	Unitednessia Group incorporated		
		00000	26 4770510				Florido MadTrono Notwork MCO LLC	п	NIA	Metropolitan Medical Transportation IPA,	Ownership	100,000	United the Crew Incompared		
		00000	36-4778512				Florida MedTrans Network MSO LLC	FL	NIA NIA	LLU	Ownership	100.000	UnitedHealth Group Incorporated		
		00000	35-2456267				FMG Holdings, LLC	DE		UnitedHealth Group Incorporated	Ownership	98.710	UnitedHealth Group Incorporated		
		00000	35-2456267				FMG Holdings, LLC		NI A	Hygeia Corporation	Ownership	1.290	UnitedHealth Group Incorporated		
		00000	86-0908902				For Health of Arizona, Inc.	AZ	NI A	For Health, Inc.	Ownership	100.000	UnitedHealth Group Incorporated		
		00000	33-0766617				For Health, Inc.	DE	NIA NIA	Inspiris, Inc.	Ownership	100.000	UnitedHealth Group Incorporated		E
		00000	77-0368346				Fort Worth Endoscopy Centers, LLC	TX			Influence	51.000	UnitedHealth Group Incorporated		5
		00000	86-0901608				Fortified Provider Network, Inc	AZ	NI A	Equian Buyer Corp.	Ownership	100.000	UnitedHealth Group Incorporated		
		00000	27-0695411				Fortify Technologies, LLC	MN	NI A	Savvysherpa, LLCUSHEALTH Group, Inc.	OwnershipInfluence	100.000	UnitedHealth Group Incorporated		E
			00 0440000				Foundation Financial Services, Inc.		NI A				UnitedHealth Group Incorporated		5
		00000	20-3412606				Franklin Surgical Center, LLC	NJ TX	NI A	SCA-Franklin, LLC SCA-Freeway Holdings, LLC	Ownership	52.640	UnitedHealth Group Incorporated		2
		00000	82-3453993				Freeway Surgicenter of Houston, LLC	I Å	NI A	UnitedHealthcare Global Medical (UK)	Ownership	59.320	UnitedHealth Group Incorporated		2
		00000	98-1172769				Frontier Medex Tanzania Limited	TZA	NIA	Limited	Ownership	99.000	UnitedHealth Group Incorporated		2
			68-0679514					IZA DE	NIA		Ownership				4
		00000	41 66/00-00 [FrontierMEDEX (RMS), Inc.	UE	NI A	FMG Holdings, LLC	. Owner sn1p		UnitedHealth Group Incorporated		

				r P		A - DE I A	L OF INSURANC		JOLL	ING COMPANT	SISIEIVI				
1	2	3	4	5	6	7	8	9	10	11	12	13	14	15	16
											Type	lf			
											of Control	Control			1
											(Ownership,	is		ls an	1
						Name of Securities			Relation-		Board,	Owner-		SCA	
						Exchange		Domi-	ship		Management,	ship		Filing	
		NAIC					Names of	-	- 1			- 1			
0			ID	Fadanal		if Publicly Traded	Names of	ciliary	to	Discostin Constraille di la c	Attorney-in-Fact,	Provide Percen-	Lillian ata Cantanilia a	Re-	1
Group	One on Name	Company		Federal RSSD	Olle	(U.S. or	Parent, Subsidiaries Or Affiliates	Loca-	Reporting	Directly Controlled by	Influence,		Ultimate Controlling	quired?	
Code	Group Name	Code	Number	RSSD	CIK	International)		tion	Entity	(Name of Entity/Person)	Other)	tage	Entity(ies)/Person(s)	(Y/N)	
		00000	. 45-5339512				FrontierMEDEX Government Services, LLC	. DE	NI A	FMG Holdings, LLC	Ownership	100.000	UnitedHealth Group Incorporated		
		00000	00 4447400				E 1: NEDEVIK I : : 1	I/EN		UnitedHealthcare Global Medical (UK)		00.000			1
		00000	98-1147103				FrontierMEDEX Kenya Limited	KEN	NIA	Limited	Ownership	99.900	UnitedHealth Group Incorporated		
		00000	. 98–1147103				FrontierMEDEX Kenya Limited	KEN	NI A	UnitedHealthcare International I B.V UnitedHealthcare Global Medical (UK)	Ownership	0.100	.UnitedHealth Group Incorporated		
		00000	98-1101521				FrontierMEDEX Limited	JRQ	NI A	Limited	Ownership	100.000	Haidedta Ida Ocean Income and d		1
		00000	33-1219808				FrontierMEDEX US, Inc.		NIA	FMG Holdings, LLC	Ownership	100.000	UnitedHealth Group Incorporated UnitedHealth Group Incorporated		
		00000	52-2230470				FrontierMEDEX OS, Inc.		NIA	FrontierMEDEX US. Inc.	Ownership	100.000	UnitedHealth Group Incorporated		
		00000	32-22304/0				Fundación Banmédica	MN	NIA NIA	Banmédica S.A.	Ownership	100.000	UnitedHealth Group Incorporated UnitedHealth Group Incorporated		
		00000	63-0833765	-			Gadsden Surgery Center, LLC	. DE	NIA	SC Affiliates. LLC	Ownership	100.000	UnitedHealth Group Incorporated		ļ
		00000	62-1488653				Gadsden Surgery Center, Ltd.	AL	NIA	Gadsden Surgery Center, LLC	Ownership	58.500	UnitedHealth Group Incorporated		2
		00000	62-1600268	-			Gainesville Surgery Center, L.P.	TN	NIA	SCA-Northeast Georgia Health, LLC	Ownership	87.000	UnitedHealth Group Incorporated		2
		00000	. 02 1000200				Gainesville Surgery Properties, LLC		NIA	Gainesville Surgery Center, L.P.	Ownership	100.000	UnitedHealth Group Incorporated		
		00000	27-0556097	1		1	Genoa Healthcare LLC	PA	NIA	Specialized Pharmaceuticals, Inc.	Ownership.	100.000	UnitedHealth Group Incorporated		T
		00000	47-3851949				Genoa Healthcare, Inc.	DE	NIA	OptumRx Holdings, LLC	Ownership	100.000	UnitedHealth Group Incorporated		
		00000	20-5009764				Genoa of Arkansas, LLC	AR	NI A	Genoa Healthcare LLC	Ownership	100.000	UnitedHealth Group Incorporated		
		00000					Genoa Technology (Canada) Inc.	CAN	NIA	Genoa Technology, Inc.	Ownership	100.000	UnitedHealth Group Incorporated		
		00000	38-4034308				Genoa Technology, Inc.	DE	NI A	Genoa Healthcare LLC	Ownership	100.000	UnitedHealth Group Incorporated		
		00000	45-3010132				Genoa Telepsychiatry, Inc.	DE	NI A	Genoa Healthcare LLC	Ownership	100.000	UnitedHealth Group Incorporated		
		00000	81-4703295				Genoa, QoL Wholesale, LLC	DE	NI A	Genoa Healthcare LLC	Ownership	100.000	UnitedHealth Group Incorporated		
		00000	37-0920164				gethealthinsurance.com Agency Inc.	IN	NI A	Golden Rule Financial Corporation	Ownership	100.000	UnitedHealth Group Incorporated		
		00000	65-1025514				Gladiolus Surgery Center, L.L.C.	FL	NI A	SCA-Gladiolus, LLC	Ownership	100.000	UnitedHealth Group Incorporated		
		00000	47-3495605				GLBESC, LLC	DE	NI A	Beach Surgical Holdings LLC	Influence	51.280	UnitedHealth Group Incorporated		5
		00000	33-0595220				Glenwood Surgical Center, L.P.	CA	NI A	Glenwood-SC, Inc.	Ownership	56.730	UnitedHealth Group Incorporated		2
		00000	62-1601450				Glenwood-SC, Inc.	TN	NI A	SC Affiliates, LLC	Ownership	100.000	UnitedHealth Group Incorporated		
		00000	20-3420886				Golden Outlook, Inc.	CA	NIA	Golden Rule Financial Corporation	Ownership	100.000	UnitedHealth Group Incorporated		
		00000	. 37-0855360				Golden Rule Financial Corporation	DE	NI A	UnitedHealth Group Incorporated	Ownership	100.000	UnitedHealth Group Incorporated		
0707	UnitedHealth Group Incorporated	62286	37-6028756	3057283			Golden Rule Insurance Company	IN	IA	Golden Rule Financial Corporation	Ownership	100.000	UnitedHealth Group Incorporated		
		00000	. 33-0529450				Golden Triangle Surgicenter, L.P.	CA	NI A	Surgery Centers-West Holdings, LLC	Ownership	72.000	.UnitedHealth Group Incorporated		2
		00000	. 52-1597483				Grandview Surgery Center, LTD.	PA	NIA	Camp Hill Ambulatory Centers	Influence	41.993	UnitedHealth Group Incorporated		5
		00000	. 93-1237063				GRANTS PASS SURGERY CENTER, LLC	OR	NI A	SCA-GRANTS PASS, LLC	Ownership	51.000	.UnitedHealth Group Incorporated		2
		00000					Grapevine Finance LLC	DE	NI A	HealthMarkets, LLC	Ownership	100.000	UnitedHealth Group Incorporated		·'
		00000					Greater Hartford ASC, LLC	CT	NI A	SCA-Palm Beach MSO Holdings, LLC	Ownership	100.000	UnitedHealth Group Incorporated		·'
		00000	27-2337725				Greater Phoenix Collaborative Care, P.C.	AZ	NIA	Physician(s) owned	Influence	0.000	UnitedHealth Group Incorporated		4
		00000	36-4053840				Greensboro Specialty Surgery Center, LLC	NC	NI A	NSC Greensboro West, LLC	Influence	50.100	UnitedHealth Group Incorporated		5
		00000	74-2411643				Greenville Surgery Center, LLC	TX	NIA	THR-SCA Holdings, LLC	Influence	61.500	UnitedHealth Group Incorporated		5
		00000	. 33-0749339				Grossmont Surgery Center, L.P.	CA	NI A	Medical Surgical Centers of America, Inc.	Influence	33.280	UnitedHealth Group Incorporated		5
		00000	33-0749339 01-0619096				Grossmont Surgery Center, L.P.	CA	NI A NI A	SunSurgery, LLCSCA-Grove Place, LLC	Ownership	1.000 70.710	UnitedHealth Group Incorporated		5 2
		00000	98-0213198				Grove Place Surgery Center, L.L.C	FL CYM	NIA	UnitedHealth Group Incorporated	Ownership	100.000	UnitedHealth Group Incorporated UnitedHealth Group Incorporated		·····4
		00000	98-0213198 26-1227494				H.I. Investments Holding Company, LLC	DE	NIA	Health Inventures, LLC	Ownership	100.000	UnitedHealth Group Incorporated UnitedHealth Group Incorporated		†'
0707	UnitedHealth Group Incorporated	79480	35-1279304				Harken Health Insurance Company	WI	I A	UnitedHealthcare. Inc.	Ownership	100.000	UnitedHealth Group Incorporated		
וטוע	om teunearth droup incorporated	3400	00-12/9004				Hawthorn Place Outpatient Surgery Center,	π1	IA	Uniteureatticate, Inc.	- Owner Still		Jointeunearth Group Micorporated		1
		00000	58-2065044	1			L.P	GA	NI A	SHC Hawthorn. Inc.	Influence	38.000	UnitedHealth Group Incorporated		5
		00000	27-4579547				Hays Surgery Center, LLC	TX	NIA	SCA Havs Holdings, LLC	Influence	27.900	UnitedHealth Group Incorporated		5
		00000					HCentive Technology India Private Limited	I ND	NIA	hCentive. Inc.	Ownership	9.999	UnitedHealth Group Incorporated		2
		00000	1				HCentive Technology India Private Limited	IND	NIA	UnitedHealth International, Inc.	Ownership	0.001	UnitedHealth Group Incorporated		2
		00000	27-0549481				hCentive lecimorogy mara revate Limited	DE	NIA	Optum Government Solutions, Inc.	Ownership	100.000	UnitedHealth Group Incorporated		
		00000	45-3007213	1			HCP ACO California, LLC		NIA	OptumCare ACO Holdings, LLC	Ownership	100.000	UnitedHealth Group Incorporated		
		00000	45-3007484				HCP ACO Nevada, LLC	NV	NIA	OptumCare ACO Holdings, LLC	Ownership	100.000	UnitedHealth Group Incorporated		
		00000					Health Care-ONE Agency, Inc.	CA	NIA	USHEALTH Career Agency, Inc.	Ownership	50.000	UnitedHealth Group Incorporated		2
		00000	20-5944768				Health Inventures Employment Solutions, LLC	DE	NIA	Health Inventures, LLC	Ownership.	100.000	UnitedHealth Group Incorporated		
		00000	04-3723090				Health Inventures, LLC	DE	NIA	SC Affiliates, LLC	Ownership	100.000	UnitedHealth Group Incorporated		1
		00000	98-0153069				Health Net Services (Cayman) PIC	CYM	NIA	H&W Indemnity (SPC), Ltd.	Ownership	100.000	UnitedHealth Group Incorporated		1

1	2	_													
		3	4	5	6	7	8	9	10	11	12	13	14	15	16
	_					•					Type	If			
											of Control	Control			
											(Ownership,	is		ls an	
						Name of Securities			Relation-		Board,	Owner-		SCA	
						Exchange		Domi-	ship		Management,	ship		Filing	
		NAIC					Names of		- 1						
0.11		NAIC	ID.	F		if Publicly Traded	Names of	ciliary	to	Discoult Constanting the	Attorney-in-Fact,	Provide	LING or a to Constanting	Re-	
Group		Company	ID.	Federal	0114	(U.S. or	Parent, Subsidiaries	Loca-	Reporting	Directly Controlled by	Influence,	Percen-	Ultimate Controlling	quired?	
Code	Group Name	Code	Number	RSSD	CIK	International)	Or Affiliates	tion	Entity	(Name of Entity/Person)	Other)	tage	Entity(ies)/Person(s)	(Y/N)	*
0707 U	nitedHealth Group Incorporated	96342	88-0201035				Health Plan of Nevada, Inc.	NV	IA	Sierra Health Services, Inc.	Ownership	100.000	UnitedHealth Group Incorporated		
		00000	95-4763349				HealthAllies, Inc.	DE	NI A	OptumHealth Holdings, LLC	Ownership	100.000	UnitedHealth Group Incorporated		-
		00000	05 4500440				HealthCare Partners Affiliates Medical Group	0.4	NII A	DI		0.000			١.,
		00000	95-4526112					CA	NI A	Physician(s) owned	Influence	0.000	UnitedHealth Group Incorporated		44
		00000	95-4628842				HealthCare Partners ASC-LB, LLC	CA	NI A	OptumCare Management, LLC	Ownership	99.000	UnitedHealth Group Incorporated		2
		00000	45-5273760				HealthCare Partners Associates Medical Group,	CA	NII A	Physician(s) owned	Influence	0.000	UnitedHealth Group Incorporated		
		90000	45-52/3/60				P.C.	UA	NI A	Priysician(s) owned	Inituence	0.000	Onitednearth Group Incorporated		
		00000	47-5274363	1 1			HealthCare Partners Management Services California, LLC	CA	NIA	OptumCare Management, LLC	Ownership	100.000	UnitedHealth Group Incorporated		
		00000	95-4340584				HealthCare Partners Medical Group, P.C.	CA	NIA	Physician(s) owned	Influence.	0.000	UnitedHealth Group Incorporated		4
		00000	46-5349193				Healthcare Partners Plan of Nevada. Inc.	NV NV	NIA	OptumCare Holdings, LLC	Ownership	100.000	UnitedHealth Group Incorporated		1
		00000	81-1080535				HealthCare Partners RE, LLC	DE	NIA	OptumCare Holdings, LLC	Ownership.	100.000	UnitedHealth Group Incorporated		1
		00000	77-0693060				Healthcare Solutions, Inc.	DE	NI A	OptumRx Administrative Services, LLC	Ownership	100.000	UnitedHealth Group Incorporated		1
		0000	20-3349887				HealthEast Surgery Center-Maplewood, LLC	MN		H.I. Investments Holding Company, LLC	Influence.	25.100	.UnitedHealth Group Incorporated		5
		00000					HealthFirst IPA, Inc.	CO	NIA	New West Physicians, Inc.	Ownership		UnitedHealth Group Incorporated		1
		00000	47-2570595				HealthMarkets Group, Inc.	DE	NI A	HealthMarkets, LLC	Ownership.	100.000	UnitedHealth Group Incorporated		1
		00000	27-0277771				HealthMarkets Insurance Agency, Inc.	DE	NIA	HealthMarkets Group, Inc.	Ownership	100.000	UnitedHealth Group Incorporated		1
		00000	81-3774112				HealthMarkets NewCo, Inc.	DE	NI A	HealthMarkets. Inc.	Ownership.	100.000	UnitedHealth Group Incorporated		
		00000	46-1131431				HealthMarkets Services, Inc.	DE	NI A	HealthMarkets Group, Inc.	Ownership	100.000	UnitedHealth Group Incorporated		
		00000	75-2044750	4346649			HealthMarkets, Inc.	DE	NI A	Golden Rule Financial Corporation	Ownership	100.000	UnitedHealth Group Incorporated		
		00000					HealthMarkets, LLC	DE	NI A	HealthMarkets, Inc.	Ownership	100.000	UnitedHealth Group Incorporated		
		00000	71-0847266				HealthScope Benefits, Inc.	DE	NIA	HealthSCOPE Holdings, Inc.	Ownership	100.000	UnitedHealth Group Incorporated		
		00000	47-1409110				HealthSCOPE Holdings, Inc.	DE	NI A	UMR, Inc	Ownership	100.000	UnitedHealth Group Incorporated		
		00000	83-2722254				Heartland Heart and Vascular, LLC	DE	NIA	SCA Heartland Holdings, LLC	Ownership	80.000	UnitedHealth Group Incorporated		2
		00000	98-1443161				Help S.A	CHL	NI A	Banmédica S.A.	Ownership	100.000	UnitedHealth Group Incorporated		
		00000					Help Service S.A.	CHL	NIA	Banmédica S.A.	Ownership	100.000	UnitedHealth Group Incorporated		
										Esho — Empresa de Serviços Hospitalares					
		00000					Hemonefro — Hemodiálise e Nefrologia Ltda	BRA	NIA	S.A	Influence	28.500	UnitedHealth Group Incorporated		5
		00000	46-5291602				HFHS-SCA Holdings, LLC	MI	NI A	SC Affiliates, LLC	Influence	49.000	.UnitedHealth Group Incorporated		5
		00000	84-1472832				Highlands Ranch Healthcare, LLC	CO	NI A	Urgent Care MSO, LLC	Ownership	100.000	UnitedHealth Group Incorporated		-l
		00000					HMI NewCo, LLC	DE	NI A	HealthMarkets NewCo, Inc.	Ownership	100.000	UnitedHealth Group Incorporated		
		00000	98-1452260				Home Medical S.A.	CHL	NI A	Help S.A.	Ownership	99.998	UnitedHealth Group Incorporated		-
		00000	98-1452260				Home Medical S.A.	CHL	NI A	Saden S.A.	Ownership	0.002	UnitedHealth Group Incorporated		
		00000	ł				Homecare Dimensions of Florida, Inc.	TX	NI A	WellMed Networks, Inc.	Influence	0.000	UnitedHealth Group Incorporated		5
		00000	20-8910978				Homecare Dimensions, Inc.	TX TN	NI A	WellMed Networks, Inc.	Influence	0.000	UnitedHealth Group Incorporated		5
		00000	∠U-89109/8				Hospice Inspiris Holdings, Inc.	IN	NI A	Inspiris, Inc.	Ownership	100.000	UnitedHealth Group Incorporated		·
		00000	98-1286038	1 1			Hearitain Annaiadea de Darmambura I 44-	BRA	NIA	Esho — Empresa de Serviços Hospitalares S.A.	Ownership	100,000	United Health Cooks Incompared		
			98-1286038				Hospitais Associados de Pernambuco Ltda Hospitais Associados de Pernambuco Ltda	BRA	NI A NI A	Hospital Alvorada de Taguatinga Ltda		100.000			1
		00000	30-1200038				nuspitais Associados de Pernambuco Lida	pnA	INI A	Amil Assistência Médica Internacional S.A.	Ownership	0.000	UnitedHealth Group Incorporated		1
		00000		1 1			Hospital Alvorada de Taguatinga Ltda	BRA	NIA	Amili Assistencia Medica internacional S.A.	Ownership.	83.870	UnitedHealth Group Incorporated		2
		00000					Hospital Alvorada de Taguatinga Lida	BRA	NI A	Bosque Medical Center Ltda	Ownership	8.620	UnitedHealth Group Incorporated		2
		סטטטע	1				mospital Alvolaua ue laguatiliga Ltua.	אווע	INI M	Esho — Empresa de Servicos Hospitalares	omior attip	020. لا ـــــــــــــــــــــــــــــــــــ	John tourearth Group Hicorporated		1
		00000					Hospital Alvorada de Taguatinga Ltda	BRA	NI A	S.A	Ownership	7.490	.UnitedHealth Group Incorporated		2
			98-1389272				Hospital Ana Costa S.A.	BRA	NI A	Plano de Saúde Ana Costa Ltda.	Ownership.	99.700	UnitedHealth Group Incorporated		2
			98-1389272				Hospital Ana Costa S.A.	BRA	NIA	Hospital Alvorada de Taguatinga Ltda.	Ownership	0.204	UnitedHealth Group Incorporated		2
							1.00p. ta. 7.110 000tu 0.711			Esho — Empresa de Serviços Hospitalares	5				1
		00000	98-1310065				Hospital de Clínicas de Jacarepaguá Ltda	BRA	NIA	S.A	Ownership	100.000	UnitedHealth Group Incorporated		
										Cemed Care — Empresa de Atendimento Clínico					1
		00000	98-1310065	<u> </u>			Hospital de Clínicas de Jacarepaguá Ltda	BRA	NI A	Geral Ltda.	Ownership	0.000	.UnitedHealth Group Incorporated	l	1
		00000	98-1332673				Hospital Santa Helena S.A.	BRA	NI A	Elual Participações S.A.	Ownership.	65.210	UnitedHealth Group Incorporated		2
			1				,			Esho — Empresa de Serviços Hospitalares	,				
		00000	98-1332673				Hospital Santa Helena S.A.	BRA	NI A	S.A	Ownership	33.600	UnitedHealth Group Incorporated		2
7		00000	26-2912304				Humedica, Inc.	DE	NI A	United HealthCare Services, Inc.	Ownership	100.000	UnitedHealth Group Incorporated		

				ГА		A - DE I AI	L OF INSURANCE	, ⊏ [JOLL	HING COMPAINT	SISIEIVI				
1	2	3	4	5	6	7	8	9	10	11	12	13	14	15	16
											Type	If		'	1
											of Control	Control		'	1
											(Ownership,	is		ls an	1
						Name of Securities			Relation-		Board,	Owner-		SCA	1
						Exchange		Domi-	ship		Management,	ship		Filing	1
		NAIC				if Publicly Traded	Names of	ciliary	to		Attorney-in-Fact,	Provide		Re-	1
Croup			ID	Federal		(U.S. or	Parent, Subsidiaries	Loca-	Reporting	Directly Controlled by	Influence,	Percen-	Ultimate Controlling	quired?	, [
Group Code	Craun Nama	Company		RSSD	CIK	International)	Or Affiliates	tion		(Name of Entity/Person)	Other)		Entity(ies)/Person(s)	(Y/N)	*
Code	Group Name	Code 00000	Number 36-4331825	KSSD	CIK	international)		DE	Entity	UnitedHealth International, Inc.	/	tage		(1/N)	
		00000	36-433 1825				Hygeia Corporation	UE	NI A	UnitedHealth Group International Holdings	Ownership	100.000	UnitedHealth Group Incorporated		
		00000	98-1106075				Humaia Comparation (Ontonia)	CAN	NIA	UnitedHealth Group International Holdings	Ownership	100.000	UnitedHealth Group Incorporated	'	1
		00000	82-1341098				Hygeia Corporation (Ontario)	DE	NIA	Surgical Care Affiliates, LLC	Ownership	100.000	UnitedHealth Group Incorporated		
		00000	02-1341090				Imed Star — Serviços de Desempenho		NI A	Optum Health & Technology Serviços do	owner strip	100.000	Torriteunearth droup incorporated		
		00000	98-1122694				Organizacional Ltda.	BRA	NI A	Brasil Ltda.	Ownership	100.000	UnitedHealth Group Incorporated	'	1
							Imed Star — Serviços de Desempenho	Dii/		Diasti Ltua.	omici sirip		on tealearth aroup meorporated		
		00000	98-1122694				Organizacional Ltda.	BRA	NIA	UHG Brasil Participações S.A.	Ownership	0.000	UnitedHealth Group Incorporated	'	1
		00000	20-4351923				Impel Consulting Experts, L.L.C.	TX	NIA	Impel Management Services, L.L.C.	Ownership	100.000	UnitedHealth Group Incorporated		
		00000	75-2574317				Impel Management Services, L.L.C.	TX	NI A	USMD Holdings, Inc.	Ownership	100.000	UnitedHealth Group Incorporated		
		00000	27-3296953				IN Style OPTICAL, LLC	MA	NIA	Physician(s) owned	Influence	0.000	UnitedHealth Group Incorporated		4
		00000	62-1484043				Indian River Surgery Center, Ltd	FL	NIA	Endoscopy Center Affiliates, Inc.	Influence	0.010	UnitedHealth Group Incorporated		5
		00000	26-0711388				Indian River Surgery Properties, LLC	FL	NIA	Surgery Center of Vero Beach, Inc.	Ownership	100.000	UnitedHealth Group Incorporated		
		00000	45-4132005				Indiana Care Organization, LLC	IN	NI A	AHN Target Holdings, LLC	Ownership	100.000	UnitedHealth Group Incorporated		
		00000	62-1641102				Ingram & Associates, LLC	TN	NI A	Optum360, LLC	Ownership	100.000	UnitedHealth Group Incorporated	.	
		00000	33-0618077				Inland Faculty Medical Group, Inc	CA	NI A	NAMM Medical Group Holdings, Inc	Influence	0.000	UnitedHealth Group Incorporated		5
		00000	33-0018673				Inland Surgery Center, L.P.	CA	NI A	Redlands Ambulatory Surgery Center	Influence	51.000	UnitedHealth Group Incorporated	.	5
		00000					Inmobiliaria Apoquindo 3001 S.A.	CHL	NI A	Inmobiliaria Apoquindo S.A	Ownership	99.999	UnitedHealth Group Incorporated		
		00000					Inmobiliaria Apoquindo 3001 S.A	CH L	NI A	Vida Tres Internacional S.A	Ownership	0.001	UnitedHealth Group Incorporated	.	
		00000	98-1458683				Inmobiliaria Apoquindo 3600 Ltda	CHL	NI A	Banmédica S.A.	Ownership	99.700	_UnitedHealth Group Incorporated		
		0000Q	98–1458683				Inmobiliaria Apoquindo 3600 Ltda	CHL	NI A	Inmobiliaria Apoquindo 3001 S.A	Ownership	0.300	.UnitedHealth Group Incorporated	. '	'
		00000	98–1443174				Inmobiliaria Apoquindo S.A.	CHL	NI A	Banmédica S.A.	Ownership	100.000	UnitedHealth Group Incorporated		
		00000	98–1458682				Inmobiliaria Clínica Santa María S.A	CHL	NI A	Banmédica S.A.	Ownership	99.433	UnitedHealth Group Incorporated		2
		00000	98-1454653				Inmobiliaria e Inversiones Alameda S.A.	CHL	NIA	Banmédica S.A.	Ownership	99.980	UnitedHealth Group Incorporated		
		00000	98-1454653				Inmobiliaria e Inversiones Alameda S.A.	CHL	NI A	Saden S.A.	Ownership	0.020	.UnitedHealth Group Incorporated		·'
		00000	98-1460922				Inmobiliaria Viñamed Ltda.	CHL	NIA	Administradora Médica Centromed S.A.	Ownership	99.900	UnitedHealth Group Incorporated		2
		00000	47-5640889 88-0482274				INOV8 Surgical at Memorial City, LLC	TX	NIA NIA	Memorial City Partners, LLC OptumRx Health Solutions, LLC	Ownership	100.000	UnitedHealth Group Incorporated UnitedHealth Group Incorporated		
		00000	00-0402274				Inspiris Medical Services of New Jersey, P.C.	INV	NI A	optumex nearth solutions, LLC	Owner Ship	100.000	Onitednearth Group Incorporated		
		00000	45-2563134				inspires medical services of New Jersey, P.C.	NJ	NIA	Physician(s) owned	Influence	0.000	UnitedHealth Group Incorporated	'	4
		00000	27-1561674				INSPIRIS of Michigan Medical Services, P.C.	MI	NIA	Physician(s) owned	Influence	0.000	UnitedHealth Group Incorporated		4
		00000	13-4138668				INSPIRIS of New York IPA. Inc.	NY	NIA	Inspiris. Inc.	Ownership	100.000	UnitedHealth Group Incorporated		
		00000	13-4138665				INSPIRIS of New York Management, Inc.	NY	NI A	Inspiris, Inc.	Ownership	100.000	UnitedHealth Group Incorporated		1
		00000	13-4168739				INSPIRIS of New York Medical Services, P.C.	NY	NI A	Physician(s) owned	Influence	0.000	UnitedHealth Group Incorporated		4
			10 1100/00				INSPIRIS of Pennsylvania Medical Services,			,			direction out of our moorporation		
		00000	26-2895670				P.C.	PA	NIA	Physician(s) owned	Influence	0.000	UnitedHealth Group Incorporated	.	4
		00000	26-2885572				INSPIRIS of Texas Physician Group	TX	NIA	Optum Care Services Company	Ownership	100.000	UnitedHealth Group Incorporated		
		00000	33-0766366				Inspiris, Inc.	DE	NI A	Collaborative Care Holdings, LLC	Ownership	100.000	UnitedHealth Group Incorporated	.	
		1							1	COI — Clínicas Oncológicas Integradas S.A.			1	'	1
		00000					Instituto do Radium de Cammpinas Ltda	BRA	NI A		Ownership	99.990	UnitedHealth Group Incorporated		
		1							1	Esho — Empresa de Serviços Hospitalares				'	1
		00000					Instituto do Radium de Cammpinas Ltda	BRA	NI A	S.A	Ownership	0.010	UnitedHealth Group Incorporated		
		00000	98–1452273				Inversiones Clínicas Santa María S.A.	CHL	NIA	Banmédica S.A.	Ownership	100.000	. UnitedHealth Group Incorporated		'
		00000	98–1448096	-			Isapre Banmédica S.A.	CHL	IA	Banmédica S.A.	Ownership	100.000	UnitedHealth Group Incorporated		- '
		00000					Isapre Vida Tres S.A.	CHL	IA	Banmédica S.A.	Ownership	100.000	UnitedHealth Group Incorporated		
		00000	20-5337793	-			Johnston Surgicare, L.P.	RI	NI A	Blackstone Valley Surgicare GP, LLC	Ownership	99.000	UnitedHealth Group Incorporated		'
		00000	20-5337793				Johnston Surgicare, L.P.	RI	NI A	Surgery Center Holding, LLC	Ownership	1.000	UnitedHealth Group Incorporated		
		00000	74-2544709				Joliet Surgery Center Limited Partnership	IL	NI A	Surgicare of Joliet, Inc.	Ownership	55.030	UnitedHealth Group Incorporated		2
		00000	98-1456202				Laboratorio ROE S.A.	PER	NIA	Pacífico S.A. Entidad Prestadora de Salud	Ownership	99.990	UnitedHealth Group Incorporated		1
		00000					Laboratorios Médicos Amed Quilpué S.A.	CHL	NI A	Centromed Quilpué S.A.	. Ownership	99.900	UnitedHealth Group Incorporated		
		00000	04 4000400				Laboratorios Médicos Amed Quilpué S.A.	CHL	NIA	Servicios Médicos Amed Quilpué S.A.	Ownership	0.100	UnitedHealth Group Incorporated		· · · · · · · · · · · · · · · · · · ·
		00000	61-1028180				Lexington Surgery Center, Ltd.	KY	NIA	Surgery Center of Lexington, LLC	Influence	73.000	UnitedHealth Group Incorporated		5
		00000	36-3468942				LGH-A/GOLF ASTC, L.L.C.	IL	NIA	Advocate-SCA Partners, LLC	Influence	36.950	UnitedHealth Group Incorporated		5
		00000	81-4465348				Liberty Anesthesia Services, LLC	IL	NI A	SCA-Winchester, LLC	Influence	0.250	UnitedHealth Group Incorporated	· '	5

				FA		A - DE I AI	L OF INSURANC	, C [JOLL	ING COMPANT	SISIEIVI				
1	2	3	4	5	6	7	8	9	10	11	12	13	14	15	16
											Type	lf			
											of Control	Control			
											(Ownership,	is		Is an	
						Name of Securities			Relation-		Board,	Owner-		SCA	
						Exchange		Domi-	ship		Management,	ship		Filing	
		NAIC				if Publicly Traded	Names of	ciliary	to		Attorney-in-Fact,	Provide		Re-	
Croup			ID	Federal		(U.S. or	Parent, Subsidiaries	Loca-	Reporting	Directly Controlled by	Influence,	Percen-	Ultimate Controlling	quired?	
Group Code		Company	Number	RSSD	CIIZ	International)	Or Affiliates	tion		(Name of Entity/Person)	Other)		Entity(ies)/Person(s)	(Y/N)	*
Code	Group Name	Code 00000	Number	KSSD	CIK	international)		DE	Entity NIA	USHEALTH Career Agency, Inc.	,	tage	UnitedHealth Group Incorporated	(1/N)	
							Life Styles Marketing Group, Inc Lifeprint Accountable Care Organization, LLC	UE	NIA	USHEALTH Career Agency, Inc.	Ownership	100.000	UnitedHearth Group Incorporated		
		00000	32-0409538				Liteprint Accountable care organization, LLC	DE	NIA	Collaborative Care Holdings, LLC	Ownership	100.000	UnitedHealth Group Incorporated		
		00000	45-3143218				Lifeprint East. Inc.	DE	NIA	Collaborative Care Holdings, LLC	Ownership	100.000	UnitedHealth Group Incorporated		
		00000	27-2309024				LifePrint Health, Inc.	DE	NIA	Collaborative Care Holdings, LLC	Ownership	100.000	UnitedHealth Group Incorporated		
		00000	58-2305878				LifeWell. Ltd. Co.	GA	NIA	HealthScope Benefits, Inc.	Ownership.	100.000	UnitedHealth Group Incorporated		
		00000	39-1974851				Logistics Health, Inc.	WI	NIA	OptumHealth Holdings, LLC	Ownership	100.000	UnitedHealth Group Incorporated		
							Lotten-Eyes Oftalmologia Clinica e Cirurgica								
		00000	98-1337963				Ltda.	BRA	NI A	Hospital Alvorada de Taguatinga Ltda	Ownership	99.990	UnitedHealth Group Incorporated		2
							Lotten-Eyes Oftalmologia Clinica e Cirurgica			Esho — Empresa de Serviços Hospitalares			, , , , , , , , , , , , , , , , , , , ,		
		00000	98-1337963				Ltda.	BRA	NI A	S.A	Ownership	0.000	UnitedHealth Group Incorporated		2
		00000	62-1179566				Louisville S.C., Ltd.	KY	NI A	Surgery Center of Louisville, LLC	Ownership	59.400	UnitedHealth Group Incorporated		2
		00000	62-1179538				Louisville-SC Properties, Inc.	KY	NI A	SC Affiliates, LLC	Ownership	100.000	UnitedHealth Group Incorporated		
		I					Loyola Ambulatory Surgery Center at Oakbrook,								
		00000	36-4119519				Inc	IL	NI A	ASC Network, LLC	Ownership	100.000	UnitedHealth Group Incorporated		
							Loyola Ambulatory Surgery Center at Oakbrook,			Loyola Ambulatory Surgery Center at					
		00000	36-4119522				L.P	IL	NI A	Oakbrook, Inc.	Influence	45.000	.UnitedHealth Group Incorporated		5
		00000	98-1137620				Lusíadas - Parcerias Cascais, S.A	PRT	NI A	Lusíadas, SGPS, S.A.	Ownership	100.000	UnitedHealth Group Incorporated		
		00000	98-1139095				Lusíadas A.C.E.	PRT	NI A	Lusíadas, SGPS, S.A.	Ownership	55.000	UnitedHealth Group Incorporated		
		00000	98-1139095				Lusíadas A.C.E.	PRT PRT	NI A	Lusíadas, S.A.	Ownership	20.000	UnitedHealth Group Incorporated		
		00000	98-1139095				Lusíadas A.C.E.		NI A	CLISA — Clínica de Santo António, S.A	Ownership	10.000	UnitedHealth Group Incorporated		
		00000	98-1139095				Lusíadas A.C.E.	PRT	NI A	Lusíadas - Parcerias Cascais, S.A.	Ownership	10.000	UnitedHealth Group Incorporated		
		00000	98-1139095				Lusíadas A.C.E.	PRT	NIA	Clínica Médico Cirúrgica de Santa Tecla,	Ownership	5.000	UnitedHealth Group Incorporated		
		00000	98-1139095				Lusíadas, S.A.	PRT	NIA	Lusíadas, SGPS, S.A.	Ownership	100.000	UnitedHealth Group Incorporated		
		00000	98-1138570				Lusíadas, SGPS, S.A.	PRT	NIA	AMIL International	Ownership	100.000	UnitedHealth Group Incorporated		
0707	UnitedHealth Group Incorporated	60321	52-1803283				MAMSI Life and Health Insurance Company	MD	IA	United HealthCare Services, Inc.	Ownership	100.000	UnitedHealth Group Incorporated		
	Som tearearth aroup meorporated	00000	14-1782475				Managed Physical Network, Inc.	NY	NIA	OptumHealth Care Solutions, LLC	Ownership	100.000	UnitedHealth Group Incorporated		
		00000	20-2880404				March Holdings, Inc.	CA	NIA	Specialty Benefits, LLC	Ownership.	7.353	UnitedHealth Group Incorporated		2
		00000	95-4874334				March Vision Care Group, Incorporated	CA	NIA	California Spring Holdings, PC	Influence	0.000	UnitedHealth Group Incorporated		5
		00000	27-3115058				March Vision Care IPA, Inc.	NY	NI A	California Spring Holdings, PC	Influence	0.000	.UnitedHealth Group Incorporated		5
		00000	20-3042852				March Vision Care, Inc.	CA	NI A	March Holdings, Inc.	Ownership	100.000	UnitedHealth Group Incorporated		
		00000	94-3377073				Marin Health Ventures, LLC	CA	NI A	Marin Specialty Surgery Center, LLC	Influence	1.000	UnitedHealth Group Incorporated		5
		00000	26-2637247				Marin Specialty Surgery Center, LLC	CA	NI A	MGH/SCA, LLC	Influence	51.000	UnitedHealth Group Incorporated		5
		00000	26-2601943				Marin Surgery Holdings, Inc.	DE	NI A	SC Affiliates, LLC	Ownership	100.000	UnitedHealth Group Incorporated		
			52-1401791				Maryland-SCA Centers, LLC	DE	NI A	SC Affiliates, LLC	Ownership	100.000	UnitedHealth Group Incorporated		ļ
		00000					Massachusetts Assurance Company, Ltd. PIC	CYM	NI A	H&W Indemnity (SPC), Ltd.	Ownership	100.000	UnitedHealth Group Incorporated		
		00000	20-0815305				Massachusetts Avenue Surgery Center, LLC	MD	NI A	SCA-Bethesda, LLC	Ownership	56.690	UnitedHealth Group Incorporated		2
		00000	43-1967820				MAT-RX DEVELOPMENT, L.L.C.	TX	NIA	WellMed Networks, Inc.	Influence	0.000	UnitedHealth Group Incorporated		5
		00000	62-1600267				McKenzie Surgery Center, L.P.	TN	NI A	SCA-Eugene, Inc North American Medical Management	Influence	0.270	UnitedHealth Group Incorporated	I	5
		00000	42-1741594				MD Ops, Inc	CA	NI A	California. Inc	Ownership	100.000	- UnitedHealth Group Incorporated		
0707	UnitedHealth Group Incorporated	96310	52-1169135				MD-Individual Practice Association, Inc.	MD	IA	United HealthCare Services, Inc.	Ownership	100.000	UnitedHealth Group Incorporated		
וטוע	John touriearth Group Hilderporateu	00000	83-1183650				ME AHS UC LLC	DE	NIA	Urgent Care MSO. LLC	Ownership		UnitedHealth Group Incorporated		2
		00000	81-0936574				ME Urgent Care Nebraska, Inc.	NE	NIA	Physician(s) owned	Influence	0.000	UnitedHealth Group Incorporated		4
	-									Optum Health & Technology Serviços do	7401100				· · · · · · · · · · · · · · · · · · ·
		00000	98-1286220				Medalliance Net Ltda.	BRA	NI A	Brasil Ltda.	Ownership.	100.000	UnitedHealth Group Incorporated		
		00000	98-1286220				Medalliance Net Ltda.	BRA	NIA	UHG Brasil Participações S.A.	Ownership	0.000	UnitedHealth Group Incorporated		
		00000	52-2178531				MEDEX Insurance Services, Inc.	MD	NIA	FrontierMEDEX, Inc.	Ownership	100.000	UnitedHealth Group Incorporated		
		00000	20-3824377				MedExpress Development, LLC	FL	NIA	Urgent Care MSO, LLC	Ownership	100.000	UnitedHealth Group Incorporated		
		00000	81-4550969				MedExpress Primary Care Arizona P.C.	AZ	NIA	Physician(s) owned	Influence	0.000	UnitedHealth Group Incorporated		4
		00000	82-3384324				MedExpress Primary Care Maryland, P.C	MD	NI A	Physician(s) owned	Influence	0.000	UnitedHealth Group Incorporated		4
		00000	82-1096099				MedExpress Primary Care Massachusetts, P.C.	MA	NIA	Physician(s) owned	Influence	0.000	UnitedHealth Group Incorporated		4
L		00000	81-4396738			1	MedExpress Primary Care Minnesota P.C	MN	NI A	Physician(s) owned	Influence	0.000	UnitedHealth Group Incorporated		4

				PA		4 - DE I AI	L OF INSURANC		IOLL	HING COMPAIN I	SISIEW				
1	2	3	4	5	6	7	8	9	10	11	12	13	14	15	16
											Type	If			
											of Control	Control			
											(Ownership,	is		ls an	
						Name of Securities			Relation-		Board,	Owner-		SCA	
								Domi-						Filing	
						Exchange		-	ship		Management,	ship			
_		NAIC				if Publicly Traded	Names of	ciliary	to		Attorney-in-Fact,	Provide		Re-	
Group		Company	ID	Federal		(U.S. or	Parent, Subsidiaries	Loca-	Reporting	Directly Controlled by	Influence,	Percen-	Ultimate Controlling	quired?	
Code	Group Name	Code	Number	RSSD	CIK	International)	Or Affiliates	tion	Entity	(Name of Entity/Person)	Other)	tage	Entity(ies)/Person(s)	(Y/N)	*
		00000	83-1077265				MedExpress Primary Care Oklahoma, P.C.	OK	NI A	Physician(s) owned	Influence	0.000	.UnitedHealth Group Incorporated		4
							MedExpress Primary Care South Carolina, P.C.								
		00000	83-0764858					SC	NI A	Physician(s) owned	Influence	0.000	.UnitedHealth Group Incorporated		4
		00000	82-3395792				MedExpress Primary Care Virginia, P.C	VA	NI A	Physician(s) owned	Influence	0.000	UnitedHealth Group Incorporated		4
		00000	82-4401181				MedExpress Primary Care West Virginia, Inc.	WV	NI A	Physician(s) owned	Influence	0.000	UnitedHealth Group Incorporated		4
		00000	81-4563448				MedExpress Primary Care Wisconsin, S.C.	WI	NI A	Physician(s) owned	Influence	0.000	UnitedHealth Group Incorporated		4
		00000	45–5388778				MedExpress Urgent Care — New Jersey, P.C	NJ	NIA	Physician(s) owned	Influence	0.000	UnitedHealth Group Incorporated		4
		00000	00 0000000				MedExpress Urgent Care - Northern New Jersey	N. I	NII A	Discrete in the first of the second	Influence	0.000	Haidadha Idh Oann Iarra andad		4
		00000	83-2089623				MadEv-yang Hugant Care Al-b 110	NJ	NIA	Physician(s) owned		0.000	UnitedHealth Group Incorporated		4
		00000	 81-4030280				MedExpress Urgent Care Alabama, LLC	AL	NIA NIA	Urgent Care Holdings, Inc	Ownership	100.000 0.000	UnitedHealth Group Incorporated UnitedHealth Group Incorporated		· · · · · · · · · · · · · · · · · · ·
		00000	46-4348120					AZ	NIA	,	Influence				4
		00000	82-0930142				MedExpress Urgent Care Arkansas, P.A	AH	NIA	Physician(s) owned	Influence	0.000 0.000	UnitedHealth Group Incorporated UnitedHealth Group Incorporated		4
		0000	81-1956812				MedExpress Orgent Care California, P.C	CT	NIA	Physician(s) owned	Influence	0.000	UnitedHealth Group Incorporated		4
		00000	82-1135336				MedExpress Urgent Care Idaho, P.C.	ID	NIA	Physician(s) owned	Influence	0.000	UnitedHealth Group Incorporated		/
		00000	47-4308614				MedExpress Orgent Care Illinois, P.C.	IL	NIA	Physician(s) owned	Influence	0.000	UnitedHealth Group Incorporated		4
		00000	81-5353472				MedExpress Urgent Care Towa, P.C.	I A	NIA	Physician(s) owned	Influence	0.000	UnitedHealth Group Incorporated		Δ
		00000	47-1919283				MedExpress Urgent Care Kansas, P.A.	KS	NI A	Physician(s) owned	Influence	0.000	UnitedHealth Group Incorporated		4
		00000	82-1719888				MedExpress Urgent Care Maine, Inc.	ME	NIA	Urgent Care Holdings, Inc.	Ownership	100.000	UnitedHealth Group Incorporated		
		00000	81-1125396				MedExpress Urgent Care Minnesota P.C.	MN	NI A	Physician(s) owned	Influence	0.000	UnitedHealth Group Incorporated		4
		00000	47-3132625				MedExpress Urgent Care Missouri P.C.	MO	NIA	Physician(s) owned	Influence	0.000	UnitedHealth Group Incorporated		4
		00000	82-0631738				MedExpress Urgent Care New Hampshire, Inc	NH	NI A	Urgent Care Holdings, Inc.	Ownership	100.000	UnitedHealth Group Incorporated		
		00000	81-5138747				MedExpress Urgent Care North Carolina, P.C.	NC	NI A	Physician(s) owned	Influence	0.000	UnitedHealth Group Incorporated		4
							MedExpress Urgent Care of Boynton Beach, LLC			, ,					
		00000	20-2545363					FL	NI A	MedExpress Development, LLC	Ownership	100.000	UnitedHealth Group Incorporated		
		00000	82-1919436				MedExpress Urgent Care Oregon, P.C.	OR	NI A	Physician(s) owned	Influence	0.000	UnitedHealth Group Incorporated		4
		00000	81-5362765				MedExpress Urgent Care Rhode Island, P.C	RI	NI A	Physician(s) owned	Influence	0.000	UnitedHealth Group Incorporated		4
		00000	81-5380706				MedExpress Urgent Care South Carolina, P.C.	SC	NI A	Physician(s) owned	Influence	0.000	UnitedHealth Group Incorporated		4
		00000	47-5147441				MedExpress Urgent Care Texas, P.A	TX	NI A	Physician(s) owned	Influence	0.000	UnitedHealth Group Incorporated		4
		00000	82-2443118				MedExpress Urgent Care Washington, P.C.	WA	NI A	Physician(s) owned	Influence	0.000	UnitedHealth Group Incorporated		4
		00000	81-4281678				MedExpress Urgent Care Wisconsin, S.C	WI	NI A	Physician(s) owned	Influence	0.000	.UnitedHealth Group Incorporated		4
		00000					MedExpress Urgent Care, Inc Ohio	H	NI A	Urgent Care Holdings, Inc.	Ownership	100.000	UnitedHealth Group Incorporated		
							MedExpress Urgent Care, Inc. — West Virginia						l		
		00000	26-4546400					WV	NI A	Physician(s) owned	Influence	0.000	UnitedHealth Group Incorporated		4
		00000	47-1804667				MedExpress Urgent Care, P.C. — Georgia	GA	NIA	Physician(s) owned	Influence	0.000	UnitedHealth Group Incorporated		4
		00000	90-0929572				MedExpress Urgent Care, P.C. — Indiana	IN	NIA	Physician(s) owned	Influence	0.000	UnitedHealth Group Incorporated		4
		00000	. 45-3461101				MedExpress Urgent Care, P.C. — Maryland	MD	NIA	Physician(s) owned	Influence	0.000	UnitedHealth Group Incorporated		4
1		00000	47-1857908		I		MedExpress Urgent Care, P.C. — Massachusetts	MA.	NIA	Dhysisian(s) sunad	Influence	0.000	United the Court to the death		,
		00000					MadEverson Heavet Care D.C. Michigan	MA	NIA	Physician(s) owned	Influence	0.000	UnitedHealth Group Incorporated		4
		0000	46-4793937 47-1824365				MedExpress Urgent Care, P.C Michigan		NIA	Physician(s) owned	Influence	0.000 0.000	UnitedHealth Group Incorporated		4
		00000	26-3750502				MedExpress Urgent Care, P.C. — Oklahoma MedExpress Urgent Care, P.C. — Pennsylvania .	0K	NIA	Physician(s) owned Physician(s) owned	Influence	0.000	UnitedHealth Group Incorporated UnitedHealth Group Incorporated		4
		0000	45-4973138				MedExpress Orgent Care, P.C. — Pennsylvania . MedExpress Urgent Care, P.C. — Tennessee	. PA . TN	NIA	Physician(s) owned Physician(s) owned	Influence	0.000	UnitedHealth Group Incorporated		44
		00000	45-3123110				MedExpress Urgent Care, P.C. — Ferniessee	VA	NIA	Physician(s) owned	Influence	0.000	UnitedHealth Group Incorporated		A
		00000	83-1565124				MedExpress Orgent Care, P.C. — Virginia	KY	NIA	Physician(s) owned	Influence	0.000	UnitedHealth Group Incorporated		4
		00000	45-5436856				MedExpress Inc. — Delaware	DE	NIA	Physician(s) owned	Influence	0.000	UnitedHealth Group Incorporated		4
0707	UnitedHealth Group Incorporated	12756	20-3391186				Medica Health Plans of Florida, Inc.	FL	IA	United HealthCare Services, Inc.	Ownership	100.000	UnitedHealth Group Incorporated		
0707	UnitedHealth Group Incorporated	12155	01-0788576				Medica HealthCare Plans, Inc.	FL	IA	United HealthCare Services, Inc.	Ownership	100.000	UnitedHealth Group Incorporated		
		00000	75-2566987				Medical Clinic of North Texas PLLC	TX	NIA	USMD Affiliated Services	Ownership	100.000	UnitedHealth Group Incorporated		
		00000	75-2566987				Medical Clinic of North Texas PLLC	TX	NI A	USMD Affiliated Services	Influence	100.000	UnitedHealth Group Incorporated		5
		00000					Medical Hilfe S.A.	CHL	NI A	Home Medical S.A.	Ownership	100.000	UnitedHealth Group Incorporated		
			I				Medical Support Los Angeles, A Medical								
l		00000	95-4708497	l	l		Corporation	CA	NI A	Physician(s) owned	Influence	0.000	UnitedHealth Group Incorporated		4
			95-4708497				Medical Support Los Angeles, Inc.	CA	NI A	MSLA Management LLC	Ownership		UnitedHealth Group Incorporated		

				PA	AT I	A - DE I AI	L OF INSURANC	, – [TOLL	HING COMPANT	SISIEIVI				
1	2	3	4	5	6	7	8	9	10	11	12	13	14	15	16
											Type	If			
											of Control	Control			
											(Ownership,	is		ls an	
						Name of Constition			Dalatian			_			
						Name of Securities		D	Relation-		Board,	Owner-		SCA	
						Exchange		Domi-	ship		Management,	ship		Filing	
		NAIC				if Publicly Traded	Names of	ciliary	to		Attorney-in-Fact,	Provide		Re-	
Group		Company	ID	Federal		(U.S. or	Parent, Subsidiaries	Loca-	Reporting	Directly Controlled by	Influence,	Percen-	Ultimate Controlling	quired?	
Code	Group Name	Code	Number	RSSD	CIK	International)	Or Affiliates	tion	Entity	(Name of Entity/Person)	Other)	tage	Entity(ies)/Person(s)	(Y/N)	*
		00000	26-0636717				Medical Surgical Centers of America, Inc	DE	NI A	ASC Network, LLC	Ownership	100.000	UnitedHealth Group Incorporated		
		00000	32-0037402				Medical Transportation Services, LLC	FL	NI A	United HealthCare Services, Inc	Ownership	100.000	UnitedHealth Group Incorporated		
		00000	20-4635837				Medication Management Systems, Inc.	MN	NI A	Genoa Healthcare LLC	Ownership	100.000	UnitedHealth Group Incorporated		
		00000	75-2515691				MedSynergies, LLC	DE	NI A	Mustang Razorback Holdings, Inc	Ownership	100.000	UnitedHealth Group Incorporated		
		00000	58-2101921				Melbourne Surgery Center, LLC	GA	NI A	Surgical Care Partners of Melbourne, LLC	Ownership	100.000	UnitedHealth Group Incorporated		
		00000	82-4964787				Memorial City Holdings, LLC	DE	NI A	SCA-Memorial City, LLC	Ownership	51.000	UnitedHealth Group Incorporated		2
		00000	82-3689933				Memorial City Partners, LLC	DE	NI A	Memorial City Holdings, LLC	Ownership	51.000	UnitedHealth Group Incorporated		2
										MHIPA Physician Two Holdco, A Medical					_
		00000	95-4688463				Memorial Healthcare IPA, GP	CA	NI A	Corporation	Influence	0.000	UnitedHealth Group Incorporated		5
					1		MemorialCare Surgical Center at Orange Coast,			L	l	54 aas			_
		00000	26-1394069				LLC	CA	NI A	Beach Surgical Holdings, LLC	Influence	51.000	UnitedHealth Group Incorporated		5
				1	I	1	MemorialCare Surgical Center at Saddleback,				l				_
		00000	20-3678259				LLC	CA	NI A	Beach Surgical Holdings, LLC	Influence	53.050	UnitedHealth Group Incorporated		5
		00000	62-1590322				Memphis-SC, LLC	TN	NI A	SCA-Shelby Development Corp.	Ownership	100.000	UnitedHealth Group Incorporated		
		00000	62-1590324				Memphis-SP, LLC	TN	NI A	Shelby Surgery Properties, Inc.	Ownership	100.000	UnitedHealth Group Incorporated		
		00000	27-0203906				Mesquite Liberty, LLC	NV	NI A	Sierra Health Services, Inc.	Ownership	80.357	UnitedHealth Group Incorporated		2
		00000	52-2303928				Metropolitan Medical Partners, LLC	MD	NI A	SCA-Chevy Chase, LLC	Ownership	61.720	UnitedHealth Group Incorporated		2
							Metropolitan Medical Transportation IPA, LLC			- ··· · · · ·		400.000			
		00000	20-8998927				HOLIOO IIO	NY	NI A	TriMed, LLC	Ownership	100.000	UnitedHealth Group Incorporated		
		00000	38-3861395				MGH/SCA, LLC	CA	NI A	Marin Surgery Holdings, Inc.	Influence	99.000	UnitedHealth Group Incorporated		5
		00000	38-3861395				MGH/SCA, LLC	CA	NI A	Marin Surgery Holdings, Inc.		99.000	UnitedHealth Group Incorporated		5
		00000	27-2252446				MHC Real Estate Holdings, LLC	CA	NI A	Monarch Management Services, Inc.	Ownership	100.000	UnitedHealth Group Incorporated		
		00000 00000	80-0507474 36-4600281				MHCH, Inc.	CA DE	NI A NI A	Monarch HealthCare, A Medical Group, Inc SCA-Doral, LLC	Ownership	0.000 50.180	UnitedHealth Group Incorporated		5
		00000	20-3345412				Midlands Orthopaedics Surgery Center, LLC	SC	NIA	SCA-Midlands, LLC	Influence	49.000	UnitedHealth Group Incorporated		2
		00000	20-3343412				Midwest Center for Day Surgery, LLC	IL	NI A	Advocate-SCA Partners. LLC	Ownership	53.880	UnitedHealth Group Incorporated UnitedHealth Group Incorporated		5 2
		00000	20-0103322				Mid-West National Life Insurance Company of	1	NIA	AUVOCATE-SOA FAITHEIS, LLC	owner strip		on teunearth droup incorporated		· · · · · · · · · · · · · · · · · · ·
0707	UnitedHealth Group Incorporated	66087	62-0724538				Tennessee	TX	1.0	HealthMarkets, LLC	Ownership	100.000	UnitedHealth Group Incorporated		
1010	. Officeulearth Group Theorperated	00000	83-0543458				Mile High SurgiCenter, LLC	CO	NI A	SCA-Mile High Holdings, LLC	Ownership	55.000	UnitedHealth Group Incorporated		2
		00000	27-2439806				Mississippi Surgery Holdings, LLC	DE	NIA	SCA Surgery Holdings, LLC	Ownership	100.000	UnitedHealth Group Incorporated		
		90000	27 2400000				Mississippi Surgical Center Limited			OUR ourgery norumgs, LEC	owner strip		on tearearth aroup meorporated		
		00000	62-1417391				Partnership	MS	NIA	Mississippi Surgery Holdings, LLC	Influence	1.000	UnitedHealth Group Incorporated		5
		00000	30-0445773				Mobile Medical Services, P.C.	NY	NIA	Physician(s) owned	Influence	0.000	UnitedHealth Group Incorporated		4
		00000	63-0883553				Mobile-SC, LTD.	AL.	NIA	SCA-Mobile, LLC	Influence	33.000	UnitedHealth Group Incorporated		5
		00000	31-1191553				Modern Medical, Inc.	0H	NI A	Healthcare Solutions, Inc.	Ownership.	100.000	UnitedHealth Group Incorporated		
		00000	22-3935634				Monarch Health Plan. Inc.	CA	NIA	Monarch HealthCare, A Medical Group, Inc.	Influence	0.000	UnitedHealth Group Incorporated		5
		1								MH Physician Three Holdco, A Medical					
		00000	33-0587660				Monarch HealthCare, A Medical Group, Inc	CA	NI A	Corporation	Influence	0.000	UnitedHealth Group Incorporated		4
		00000	30-0606451				Monarch Hospice, LLC	CA	NI A	MHCH, Inc.	Influence	0.000	UnitedHealth Group Incorporated		5
		00000	45-3142852				Monarch Management Services, Inc.	DE	NI A	Collaborative Care Holdings, LLC	Ownership	100.000	UnitedHealth Group Incorporated		
							Montgomery Surgery Center Limited Partnership								1
		00000	52-1401868					MD	NI A	Maryland Ambulatory Centers	Influence	77.000	UnitedHealth Group Incorporated		5
		00000	20-5892451				Mosaic Management Services, Inc.	CA	NI A	Talbert Medical Group, P.C.	Influence	0.000	UnitedHealth Group Incorporated		5
		00000	35-2566612				Mountain View Medical Group, LLC	CO	NI A	OptumCare Holdings Colorado, LLC	Ownership	100.000	UnitedHealth Group Incorporated		ļ
		00000	81-1633765				MSLA Management LLC	DE	NI A	Logistics Health, Inc.	Ownership	100.000	UnitedHealth Group Incorporated		
		00000	62-1506649				Mt. Pleasant Surgery Center, L.P.	TN	NI A	SCA-Mt. Pleasant, LLC	Ownership	99.000	UnitedHealth Group Incorporated		2
		1		1	I					Esho — Empresa de Serviços Hospitalares					1
		00000	98-1285432				Multiangio Ltda	BRA	NI A	S.A	Ownership	93.000	UnitedHealth Group Incorporated		2
		00000	20-4209261				Muskogee Surgical Investors, LLC	0K	NI A	Surgery Center of Muskogee, LLC	Ownership	100.000	UnitedHealth Group Incorporated		
		00000	47-1935798				Mustang Razorback Holdings, Inc.	DE	NI A	OptumInsight, Inc.	Ownership	100.000	UnitedHealth Group Incorporated		
		00000	26-2564744				My Wellness Solutions, LLC	DE	NI A	OptumHealth Care Solutions, LLC	Ownership	100.000	UnitedHealth Group Incorporated		
		00000	20-3236839				NAMM Holdings, Inc.	DE	NI A	Aveta Inc.	Ownership	100.000	UnitedHealth Group Incorporated		ļ
		00000	56-2627070				NAMM Medical Group Holdings, Inc.	CA	NI A	Physician(s) owned	Influence	0.000	UnitedHealth Group Incorporated		4
		00000	61-1627269				NAMM MGH, Inc.	CA	NI A	Physician(s) owned	Influence	0.000	UnitedHealth Group Incorporated	l	4

PART 1A - DETAIL OF INSURANCE HOLDING COMPANY SYSTEM															
1	2	3	4	5	6	7	8	9	10	11	12	13	14	15	16
											Туре	lf			
											of Control	Control			
											(Ownership,	is		ls an	
						Name of Securities			Relation-		Board,	Owner-		SCA	
						Exchange		Domi-	ship		Management,	ship		Filing	
		NAIC				if Publicly Traded	Names of	ciliary	to		Attorney-in-Fact,	Provide		Re-	
Group		Company	ID	Federal		(U.S. or	Parent, Subsidiaries	Loca-	Reporting	Directly Controlled by	Influence,	Percen-	Ultimate Controlling	quired?	
Code	Group Name	Code	Number	RSSD	CIK	International)	Or Affiliates	tion	Entity	(Name of Entity/Person)	Other)	tage	Entity(ies)/Person(s)	(Y/N)	*
		00000	62-1468431				Nashville-SCA Surgery Centers, Inc	TN	NI A	SC Affiliates, LLC	Ownership	100.000	UnitedHealth Group Incorporated		
0707	UnitedHealth Group Incorporated	98205	73-1187572				National Foundation Life Insurance Company	TX	IA	Enterprise Life Insurance Company	Ownership	100.000	UnitedHealth Group Incorporated		
0707	UnitedHealth Group Incorporated	95251	47-2336925 76-0196559				National MedTrans, LLC	NY	NIA IA	Specialty Benefits, LLC Dental Benefit Providers, Inc.	Ownership	100.000	UnitedHealth Group Incorporated UnitedHealth Group Incorporated		
1010	offiteunearth droup incorporated	00000	36-3549627				National Surgery Centers, LLC	DE	NIA	Surgical Care Affiliates, LLC	Ownership	100.000	UnitedHealth Group Incorporated		
		00000	84-2283691				Naviguard, Inc.	DE	NIA	UnitedHealth Group Ventures, LLC	Ownership.	100.000	UnitedHealth Group Incorporated		
0707	UnitedHealth Group Incorporated	95123	65-0996107				Neighborhood Health Partnership, Inc.	FL	IA	UnitedHealthcare, Inc.	Ownership	100.000	UnitedHealth Group Incorporated		
		00000	20-4755277				Netwerkes, LLC	TN	NI A	Optum360 Solutions, LLC	Ownership	100.000	UnitedHealth Group Incorporated		
0707	UnitedHealth Group Incorporated	95758	88-0228572				Nevada Pacific Dental	NV	IA	Dental Benefit Providers, Inc.	Ownership	100.000	UnitedHealth Group Incorporated		ļl
			70 4007005				New Orleans Regional Physician Hospital				l	400 00-	l		
		00000	72-1267232				Organization, L.L.C.	LA	NI A	UnitedHealthcare, Inc.	Ownership	100.000	UnitedHealth Group Incorporated		
		00000	84-1250135				New West Physicians, Inc.	CO DE	NI A	Newton Holdings, LLC	Ownership	100.000	UnitedHealth Group Incorporated		
		00000					Newton Holdings, LLC North American Medical Management California,	UE	NI A	Collaborative Care Holdings, LLC	Ownership	80.100	UnitedHealth Group Incorporated		2
		00000	33-0673955				Inc.	TN	NI A	NAMM Holdings, Inc	Ownership	100.000	UnitedHealth Group Incorporated		
			27-2248103				North Dallas Surgical Center, LLC	DE	NI A.	THR-SCA Holdings, LLC	Influence	51.000	UnitedHealth Group Incorporated		5
							North Puget Sound Center for Sleep Disorders,								
		00000	20-1023581				LLC	WA	NI A	Everett MSO, Inc.	Ownership	71.250	UnitedHealth Group Incorporated		2
							North Puget Sound Oncology Equipment Leasing								
		00000	20-2564137				Company, LLC	WA	NI A	Everett MSO, Inc.	Ownership	100.000	UnitedHealth Group Incorporated		
		00000	88-0245121				Northern Nevada Health Network, Inc.	NV	NI A	Sierra Health Services, Inc.	Ownership	100.000	UnitedHealth Group Incorporated		
		00000	63-1240726 81-0399251				Northern Rockies Surgery Center, L.P	TN	NI A	Northern Rockies Surgicenter, Inc National Surgery Centers, LLC	Influence	0.400	UnitedHealth Group Incorporated UnitedHealth Group Incorporated		5
		00000	01-0099201				Not them nockies surgicenter, inc.	M1	NI A	Healthcare Partners Affiliates Medical	owner strip	100.000	offiteunearth Group Theorporated		
		00000	95-4748023				Northridge Medical Group, Inc	CA	NI A	Group	Influence	0.000	UnitedHealth Group Incorporated		5
		00000	37-1007387				Northwest Surgicare, LLC	DE	NIA	Surgery Center Holding, LLC	Ownership	100.000	UnitedHealth Group Incorporated		
		00000	75-2494046				Northwest Surgicare, Ltd.	IL	NI A	Northwest Surgicare, LLC	Ownership	62.000	UnitedHealth Group Incorporated		2
		00000	61-1855159				NPN IPA Washington, PLLC	WA	NI A	Everett Physicians, Inc. P.S.	Influence	0.000	UnitedHealth Group Incorporated		5
		00000	56-1754480				NSC Fayetteville, LLC	DE	NI A	National Surgery Centers, LLC	Ownership	100.000	UnitedHealth Group Incorporated		····-
		00000	56-1963226 56-1775016				NSC Greensboro West, LLC	DE	NIA NIA	National Surgery Centers, LLC National Surgery Centers, LLC	Influence	0.490	UnitedHealth Group Incorporated		5
		00000	36-4210296				NSC Lancaster, LLC	DE	NIA	National Surgery Centers, LLC	Ownership	100.000	UnitedHealth Group Incorporated UnitedHealth Group Incorporated		
		00000	91-1553479				NSC Seattle, Inc.	WA	NI A	National Surgery Centers, LLC	Ownership.	100.000	UnitedHealth Group Incorporated		
		00000	33-0812824				NSC Upland, LLC	DE	NI A	National Surgery Centers, LLC	Ownership.	100.000	UnitedHealth Group Incorporated		
		00000	46-5025690				NYSCA, LLC	NY	NI A	Surgical Care Affiliates, LLC	Influence.	0.330	UnitedHealth Group Incorporated		5
		00000	83-4364718				OC Cardiology Practice Partners, LLC	DE	NI A	SC Affiliates, LLC	Ownership	100.000	UnitedHealth Group Incorporated		ļl
		00000	98-1454609				Omesa S.A.	CHL	NI A	Vidaintegra S.A.	Ownership	99.990	UnitedHealth Group Incorporated		
		00000	98-1454609				Omesa S.A.	CHL	NI A	Saden S.A.	Ownership	0.010	UnitedHealth Group Incorporated		
		00000	27-0062838 98-1456252				OmniClaim, LLC	DE PER	NI A NI A	Equian, LLC	Ownership	100.000	UnitedHealth Group Incorporated UnitedHealth Group Incorporated		2
		00000	52-2129786				OneNet PPO, LLC	PEK	NIA	UnitedHealthcare Insurance Company	Ownership	80.000	UnitedHealth Group Incorporated		2
		00000	26-1914835				OPHTHALMOLOGY SURGERY CENTER OF DALLAS, LLC .	TX	NI A	THR-SCA Holdings, LLC	Influence	51.000	UnitedHealth Group Incorporated		5
0707	UnitedHealth Group Incorporated	96940	52-1518174				Optimum Choice, Inc.	MD	IA	United HealthCare Services, Inc.	Ownership	100.000	UnitedHealth Group Incorporated		
		00000	47-0858534	3202702			Optum Bank, Inc.	UT	NI A	OptumHealth Financial Services, Inc.	Ownership	100.000	UnitedHealth Group Incorporated		ļ
		00000	36-3437660				Optum Biometrics, Inc.	IL	NI A	OptumHealth Care Solutions, LLC	Ownership	100.000	UnitedHealth Group Incorporated		
		00000	26-0683057				Optum Care Services Company	TN	NI A	Inspiris, Inc.	Ownership	100.000	UnitedHealth Group Incorporated		ļl
		00000	83-1959511				Optum Care, Inc.	DE	NI A	Collaborative Care Services, Inc.	Ownership	100.000	UnitedHealth Group Incorporated		
		00000	75-2778455 37-1782217				Optum Clinic, P.A Optum Clinics Holdings, Inc	TX DE	NI A NI A	Physician(s) owned	Influence	0.000	UnitedHealth Group Incorporated UnitedHealth Group Incorporated		4
		00000	38-3969193				Optum Clinics Holdings, Inc.	DE	NIA	Optum Clinics Holdings, Inc.	Ownership	100.000	UnitedHealth Group Incorporated		
		00000	00-0303 133				Optum Digital Health Holdings, LLC	DE	NIA	Consumer Wellness Solutions, Inc.	Ownership	100.000	UnitedHealth Group Incorporated		
			1							UnitedHealthcare International VIII S.à			The state of the s		
		00000	98-1325466				Optum Finance (Ireland) Unlimited Company	IRL	NI A	r.l.	Ownership	100.000	UnitedHealth Group Incorporated		
									,						

				PA	ARI IA	A - DE I AI	L OF INSURANCE	, – [JOLL	HING COMPANT	SISIEIVI				
1	2	3	4	5	6	7	8	9	10	I 11	12	13	14	15	16
											Type	If			
											of Control	Control			1
											(Ownership,	is		ls an	1
						Name of Securities			Relation-		Board,	Owner-		SCA	
						Exchange		Domi-	ship		Management,	ship		Filing	1
		NAIC					Nomes of	-	- 1			- 1			
0		NAIC	ID.	F		if Publicly Traded	Names of	ciliary	to	Discoult Constantly 41	Attorney-in-Fact,	Provide	LUC - L C - L - U' - L	Re-	1
Group	O No	Company	ID	Federal	0114	(U.S. or	Parent, Subsidiaries	Loca-	Reporting	Directly Controlled by	Influence,	Percen-	Ultimate Controlling	quired?	.
Code	Group Name	Code	Number	RSSD	CIK	International)	Or Affiliates	tion	Entity	(Name of Entity/Person)	Other)	tage	Entity(ies)/Person(s)	(Y/N)	لــــُـــا
			00 4400045				Optum Global Solutions (India) Private								
		00000	98-1103015				Limited	IND	NI A	Optum Global Solutions International B.V.	Ownership	99.999	UnitedHealth Group Incorporated		
		00000	98-1103015				Optum Global Solutions (India) Private Limited	IND	NIA	Haida allia dala da da ana di ana di da a	0	0.004	Ille i A call le c l'Alte Construction de la calle		
		00000	98-1103015				Optum Global Solutions (Philippines), Inc.	INU	NIA	UnitedHealth International, Inc Optum Global Solutions International B.V.	Ownership		UnitedHealth Group Incorporated UnitedHealth Group Incorporated		2
		00000	98-1201187				Optum Global Solutions (Philippines), Inc	NLD	NIA	Optum Technology, Inc.	Ownership	97.480	UnitedHealth Group Incorporated		
		00000	98-1201187				Optum Global Solutions International B.V	NLD	NIA	OptumHealth International B.V.	Ownership	2.520	UnitedHealth Group Incorporated		
		00000	04-3574101				Optum Government Solutions, Inc.	DE	NIA	OptumInsight. Inc.	Ownership	100.000	UnitedHealth Group Incorporated		
		00000	04 00/4101				Optum Growth Partners, LLC	DE	NI A	Optum, Inc.	Ownership	100.000	UnitedHealth Group Incorporated		
							Optum Health & Technology (Hong Kong) Limited			op. co,	5	100.000	on townsultin droup moorporated		[
		00000					Spram near this roombrogy (nong nong) Elimitou	CHN	NIA	OptumHealth International B.V.	Ownership	100.000	UnitedHealth Group Incorporated		
							Optum Health & Technology (India) Private				· /· -···F				[
		00000	98-1095799				Limited	IND	NIA	OptumHealth International B.V.	Ownership	99.999	UnitedHealth Group Incorporated		1
							Optum Health & Technology (India) Private								[
		00000	98-1095799				Limited	IND	NI A	United Behavioral Health	Ownership	0.001	UnitedHealth Group Incorporated		<u> </u>
							Optum Health & Technology (Singapore) Pte.								
		00000	98-1097886				Ltd	SGP	NI A	OptumHealth International B.V.	Ownership	100.000	UnitedHealth Group Incorporated		1
		00000	20-2149493				Optum Health & Technology (US), LLC	MO	NI A	OptumHealth Holdings, LLC	Ownership	100.000	UnitedHealth Group Incorporated		
							Optum Health & Technology Holdings (US), Inc.								
		00000	43-1747235					MO	NI A	Optum, Inc.	Ownership	100.000	UnitedHealth Group Incorporated		ļ
							Optum Health & Technology Serviços do Brasil								
		00000	98-1184561				Ltda.	BRA	NI A	Optum Global Solutions International B.V.	Ownership	99.998	UnitedHealth Group Incorporated		
							Optum Health & Technology Serviços do Brasil								1
		00000	98-1184561				Ltda.	BRA	NI A	OptumInsight, Inc.	Ownership	0.002	UnitedHealth Group Incorporated		
		00000	98-1276517				Optum Health and Technology FZ-LLC	ARE	NI A	Optum Global Solutions International B.V.	Ownership	100.000	UnitedHealth Group Incorporated		
										Optum Health & Technology Holdings (US),					1
		00000	98-1097921				Optum Health Services (Canada) Ltd.	CAN	NI A	Inc	Ownership	100.000	UnitedHealth Group Incorporated		
		00000	98-1406274				Optum Health Solutions (Australia) Pty Ltd	AUS	NI A	Optum UK Solutions Group Limited	Ownership	100.000	UnitedHealth Group Incorporated		
		00000	98-1147355				Optum Health Solutions (UK) Limited	GBR	NIA	Optum UK Solutions Group Limited	Ownership	100.000	UnitedHealth Group Incorporated		
		00000	58-2068880				Optum Healthcare of Illinois, Inc.	GA	NIA	Optum Women's and Children's Health, LLC	Ownership	100.000	UnitedHealth Group Incorporated		
		00000	20-0212381 11-2997132				Optum Hospice Pharmacy Services, LLC	DE	NIA	OptumRx Health Solutions, LLC BriovaRx Infusion Services, Inc	Ownership	100.000	UnitedHealth Group Incorporated		
		00000	11-3485985				Optum Infusion Services 100, Inc.	NY	NIA	Optum Infusion Services, Inc.	Ownership	100.000	UnitedHealth Group Incorporated UnitedHealth Group Incorporated		
		00000	27-1533840				Optum Infusion Services 101, Inc.	DE	NIA	Serquinox Holdings LLC	Owner ship	100.000	UnitedHealth Group Incorporated		
		00000	63-1284325				Optum Infusion Services 103, LLC	AL	NIA	Ambient Healthcare, Inc.	Ownership	100.000	UnitedHealth Group Incorporated		
		00000	63-0964525				Optum Infusion Services 206, Inc.	AL	NIA	Optum Infusion Services 206, Inc.	Ownership	100.000	UnitedHealth Group Incorporated		
		00000	20-4963945				Optum Infusion Services 208, Inc.	NC	NIA	Ambient Healthcare, Inc.	Ownership	100.000	UnitedHealth Group Incorporated		
		00000	75-2196224				Optum Infusion Services 301, LP	0K	NIA	BriovaRx Infusion Services, Inc.	Ownership	99.950	UnitedHealth Group Incorporated		[
		00000	75-2196224				Optum Infusion Services 301, LP	0K	NI A	Briovally Infusion Services 305, LLC	Ownership.	0.050	UnitedHealth Group Incorporated		[
		00000	27-0668812				Optum Infusion Services 302, LLC	NE	NIA	BriovaRx Infusion Services, Inc.	Ownership	100.000	UnitedHealth Group Incorporated		
		00000	20-3741084				Optum Infusion Services 308, LLC	AZ	NI A	SCP Specialty Infusion, LLC	Ownership.	100.000	UnitedHealth Group Incorporated		[
		00000	02-0653265				Optum Infusion Services 401, LLC	CA	NI A	SCP Specialty Infusion, LLC	Ownership	100.000	UnitedHealth Group Incorporated		
		00000	47-0941801				Optum Infusion Services 403, LLC	CA	NI A	SCP Specialty Infusion, LLC	Ownership	100.000	UnitedHealth Group Incorporated		
		00000	93-1103256				Optum Infusion Services 404, LLC	OR	NI A	SCP Specialty Infusion, LLC	Ownership	100.000	UnitedHealth Group Incorporated		ļ
		00000	84-2822134				Optum Infusion Services 501, Inc.	DE	NI A	BriovaRx Infusion Services, Inc.	Ownership	100.000	UnitedHealth Group Incorporated		L
9707	UnitedHealth Group Incorporated	69647	31-0628424				Optum Insurance of Ohio, Inc.	0H	IA	OptumRx PBM of Maryland, LLC	Ownership	100.000	UnitedHealth Group Incorporated		ļl
		00000	46-4734521				Optum Labs Dimensions, Inc.	DE	NI A	Optum Labs, Inc.	Ownership	100.000	UnitedHealth Group Incorporated		
		00000	98-1249178				Optum Labs International (UK) Ltd	GBR	NI A	Optum, Inc.	Ownership	100.000	UnitedHealth Group Incorporated		
		00000	46-1615964				Optum Labs, Inc.	DE	NI A	Optum, Inc.	Ownership	100.000	UnitedHealth Group Incorporated		ļl
		00000	98-1209730				Optum Life Sciences (Canada) Inc.	CAN	NI A	OptumInsight Life Sciences, Inc.	Ownership	100.000	UnitedHealth Group Incorporated		
		I					Optum Management Consulting (Shanghai) Co.,			Optum Health & Technology Holdings (US),					1
		00000	98-1098190				Ltd	CHN	NI A	Inc.	Ownership	100.000	UnitedHealth Group Incorporated		
		00000	30-0826311				Optum Medical Services of California, P.C	CA	NI A	Physician(s) owned	Influence	0.000	UnitedHealth Group Incorporated		4
		00000	45-3866363				Optum Medical Services, P.C.	NC	NI A	Physician(s) owned	Influence	0.000	UnitedHealth Group Incorporated		4

					_		L OF INSURANC			T						
1	2	3	4	5	6	7	8	9	10	11	12	13	1	14	15	16
											Type	lf				
											of Control	Control				
											(Ownership,	is			ls an	
						Name of Constition			Dalation							
						Name of Securities			Relation-		Board,	Owner-			SCA	
						Exchange		Domi-	ship		Management,	ship			Filing	
		NAIC				if Publicly Traded	Names of	ciliary	to		Attorney-in-Fact,	Provide			Re-	
Group		Company	ID	Federal		(U.Ś. or	Parent, Subsidiaries	Loca-	Reporting	Directly Controlled by	Influence,	Percen-	Ultimate (Controlling	quired?	
Code	Group Name	Code	Number	RSSD	CIK	International)	Or Affiliates	tion	Entity	(Name of Entity/Person)	Other)	tage)/Person(s)	(Y/N)	*
	tedHealth Group Incorporated	11068	30-0029448	ROOD	CIIX	international)			IA				UnitedHealth Group		(1/14)	+
Unit	tedmeaith Group Incorporated	1 1008	30-0029448				Optum Networks of New Jersey, Inc.	DE	IA	OrthoNet Holdings, Inc.	Ownership	100.000	UnitedHealth Group	incorporated		
							Optum Nevada Accountable Care Organization			1						
		00000	90-1001805				LLC	DE	NI A	Collaborative Care Holdings, LLC	Ownership	100.000	UnitedHealth Group			
		00000	58-1873062				Optum of New York, Inc.	NY	NI A	Optum Women's and Children's Health, LLC	Ownership	100.000	UnitedHealth Group	Incorporated		
							Optum Operations (Ireland) Unlimited Company			UnitedHealthcare International VII S.à r.I.						
		00000	98-1097761					IRL	NI A		Ownership	100.000	UnitedHealth Group	Incorporated		
							Optum Palliative and Hospice Care of				·		•			
		00000	20-8911466				Pennsylvania, Inc.	TN	NIA	Hospice Inspiris Holdings, Inc.	Ownership	100.000	UnitedHealth Group	Incorporated		
							Optum Palliative and Hospice Care of Texas,									
		00000	20-8911303			1	Inc.	TN	NIA	Hospice Inspiris Holdings, Inc.	Ownership	100.000	UnitedHealth Group	Incorporated	1	
		00000	30-0226127				Optum Palliative and Hospice Care, Inc.	DE	NIA	Collaborative Care Holdings, LLC	Ownership	100.000	UnitedHealth Group			
		00000	84-2827343					DE	NIA	OptumRx Administrative Services, LLC	Ownership.	100.000				1
							Optum Pharmacy 701, LLC						UnitedHealth Group			
		00000	46-2731176				Optum Pharmacy 702, LLC	IN	NI A	OptumRx PBM of Illinois, Inc.	Ownership	100.000	UnitedHealth Group			
		00000	45-2532834				Optum Pharmacy 703, LLC	NV	NI A	OptumRx PBM of Illinois, Inc.	Ownership	100.000	UnitedHealth Group			
		00000	55-0824381				Optum Pharmacy 705, LLC	AL	NI A	BriovaRx of Maine, Inc	Ownership	100.000	UnitedHealth Group			-
		00000	20-4581265				Optum Public Sector Solutions, Inc	DE	NI A	OptumInsight, Inc.	Ownership	100.000	UnitedHealth Group	Incorporated		
		00000	46-3328009				Optum Rocket, Inc.	DE	NI A	OptumInsight, Inc.	Ownership	100.000	UnitedHealth Group	Incorporated		
		00000	26-0543382				Optum Senior Services, LLC	AL	NI A	Optum Hospice Pharmacy Services, LLC	Ownership	100.000	UnitedHealth Group			
										Optum Operations (Ireland) Unlimited						1
		00000	98-1307821				Optum Services (Ireland) Limited	IRL	NIA	Company	Ownership	100.000	UnitedHealth Group	Incorporated		
		00000	66-0870003				Optum Services (Puerto Rico) LLC	PR	NIA	UnitedHealthcare International III B.V	Owner ship	100.000	UnitedHealth Group			
			45-4683454					PK	NIA							
		00000	45-4683454				Optum Services, Inc.	UE	NI A	Optum, Inc.	Ownership	100.000	UnitedHealth Group	incorporated		
							Optum Solutions do Brasil — Tecnologia e			Amil Assistência Médica Internacional S.A.						
		00000	98-1284698				Serviços de Suporte Ltda	BRA	NI A		Ownership	100.000	UnitedHealth Group	Incorporated		
							Optum Solutions do Brasil — Tecnologia e			Cemed Care — Empresa de Atendimento Clínico)					
		00000	98-1284698				Serviços de Suporte Ltda	BRA	NI A	Geral Ltda.	Ownership	0.000	UnitedHealth Group	Incorporated		
										Optum Health & Technology Holdings (US),						
		00000	98-0644599				Optum Solutions UK Holdings Limited	GBR	NI A	Inc.	Ownership	100,000	UnitedHealth Group	Incorporated		
		00000	46-5713629				Optum Technology, Inc.	DE	NI A	Optum. Inc.	Ownership	100.000	UnitedHealth Group			
		00000	98-1097769				Optum UK Solutions Group Limited	GBR	NIA	Optum Solutions UK Holdings Limited	Ownership	100.000	UnitedHealth Group			
		00000	58-2205984				Optum Women's and Children's Health, LLC	DE	NIA	My Wellness Solutions, LLC	Owner ship.	100.000	UnitedHealth Group			
		00000	30-0580620	3119994			Optum, Inc.	DE	NIA	United HealthCare Services, Inc.	Owner ship.	100.000	UnitedHealth Group			
		00000		3119994			Optum360 Services. Inc.	DE	NIA	Optum Rocket Inc.	Ownership	69.000				·
			46-3983926										UnitedHealth Group			2
		00000	82-3446942				Optum360 Solutions, LLC	DE	NI A	OptumInsight, Inc.	Ownership	100.000	UnitedHealth Group			
		00000	46-3328307				Optum360, LLC	DE	NI A	Optum Rocket, Inc.	Ownership	69.000	UnitedHealth Group			2
		00000	45-3007684				OptumCare ACO Florida, LLC	FL	NI A	OptumCare ACO Holdings, LLC	Ownership	100.000	UnitedHealth Group			
		00000	45-3006976				OptumCare ACO Holdings, LLC	CA	NI A	OptumCare Management, LLC	Ownership	100.000	UnitedHealth Group			
		00000	25-1866551				OptumCare ACO New Mexico, LLC	DE	NI A	OptumCare New Mexico, LLC	Ownership	100.000	UnitedHealth Group		.	
		00000	47-1422097				OptumCare Clinical Trials, LLC	DE	NI A	OptumCare Holdings, LLC	Ownership.	100.000	UnitedHealth Group		. [1
		00000	35-2597463				OptumCare Colorado ASC. LLC	CO	NIA	OptumCare Colorado, LLC	Ownership	100.000	UnitedHealth Group			
		00000	47-2218380				OptumCare Colorado Springs, LLC	CO	NIA	OptumCare Holdings Colorado, LLC	Owner ship.	100.000	UnitedHealth Group			1
		00000	47-2210300				OptumCare Colorado, LLC		NIA	OptumCare Management, LLC	Ownership	100.000	UnitedHealth Group			
								CO								1
		00000	26-1508741				OptumCare Endoscopy Center New Mexico, LLC	NM	NIA	OptumCare New Mexico, LLC	Ownership	100.000	UnitedHealth Group			
		00000	82-2227280				OptumCare Florida CI, LLC	DE	NI A	OptumCare Florida, LLC	Ownership	100.000	UnitedHealth Group	Incorporated	.	
		1						1		Intermountain Medical Holdings Nevada, Inc.	1		l		1	1
		00000	87-0408859				OptumCare Florida, LLC	DE	NI A		Influence	100.000	UnitedHealth Group			5
		00000	46-2385459				OptumCare Health Plan of California, Inc	DE	IA	OptumCare Holdings, LLC	Ownership	100.000	UnitedHealth Group	Incorporated		
		00000	30-0999065				OptumCare Holdings Colorado, LLC	CO	NI A	OptumCare Colorado, LLC	Ownership		UnitedHealth Group	Incorporated	.	2
		00000	20-8571405				OptumCare Holdings New Mexico, LLC	NM	NI A	OptumCare Management, LLC	Ownership	100.000	UnitedHealth Group			
		00000	56-2592163				OptumCare Holdings, LLC	CA	NIA	Collaborative Care Holdings, LLC	Ownership	100.000	UnitedHealth Group			1
		00000	95-4509662				OptumCare Management, LLC	DE	NIA	OptumCare Holdings, LLC	Ownership	100.000	UnitedHealth Group			1
								DE								·
		00000	20-4043287				OptumCare New Mexico, LLC		NI A	OptumCare Holdings New Mexico, LLC	Ownership	100.000	UnitedHealth Group			·
		00000	45-3462809				OptumCare South Florida, LLC	FL	NI A	OptumCare Management, LLC	Ownership		UnitedHealth Group		.	
		00000	41-1591944	<u> </u>			OptumHealth Care Solutions, LLC	DE	NI A	OptumInsight, Inc.	Ownership	100.000	UnitedHealth Group	Incorporated	.	<u>. </u>

						~ - DE I AI	L OF INSURANC	/L I	IOLL	ING COMPAIN	SISILIVI				
1	2	3	4	5	6	7	8	9	10	11	12	13	14	15	16
											Type	If			
											of Control	Control			
											(Ownership,	is		Is an	
						Name of Securities			Relation-		Board,	Owner-		SCA	
								D:							
						Exchange		Domi-	ship		Management,	ship		Filing	
_		NAIC				if Publicly Traded	Names of	ciliary	to		Attorney-in-Fact,	Provide		Re-	
Group		Company	ID	Federal		(U.S. or	Parent, Subsidiaries	Loca-	Reporting	Directly Controlled by	Influence,	Percen-	Ultimate Controlling	quired?	
Code	Group Name	Code	Number	RSSD	CIK	International)	Or Affiliates	tion	Entity	(Name of Entity/Person)	Other)	tage	Entity(ies)/Person(s)	(Y/N)	*
		00000	47-0858530				OptumHealth Financial Services, Inc	DE	NIA	OptumHealth Holdings, LLC	Ownership	100.000	UnitedHealth Group Incorporated		
		00000	47-1192395				OptumHealth Holdings, LLC	DE	NI A	Optum, Inc.	Ownership	100.000	UnitedHealth Group Incorporated		
		00000	98-1106868				OptumHealth International B.V.	NLD	NI A	Catamaran S.á.r.I.	Ownership	100.000	UnitedHealth Group Incorporated		
		00000					OptumInsight Holdings, LLC	DE	NI A	Optum, Inc.	Ownership	100.000	UnitedHealth Group Incorporated		
		00000	98-1401978				OptumInsight India Private Limited	IND	NIA	ABCO International Holdings, LLC	Ownership	99.065	UnitedHealth Group Incorporated		
		00000	98-1401978				OptumInsight India Private Limited	IND	NI A	The Advisory Board Company	Ownership	0.935	UnitedHealth Group Incorporated		
		00000	04-3383745				OptumInsight Life Sciences, Inc.	DE	NI A	OptumInsight, Inc.	Ownership	100.000	UnitedHealth Group Incorporated		
		00000	41-1858498				OptumInsight, Inc.	DE	NI A	OptumInsight Holdings, LLC	Ownership	100.000	UnitedHealth Group Incorporated		
		00000	75-2578509				OptumRx Administrative Services, LLC	TX	NIA	OptumRx Holdings I, LLC	Ownership	100.000	UnitedHealth Group Incorporated		J
		00000	31-1728846				OptumRx Discount Card Services, LLC	DE	NI A	OptumRx PBM of Illinois, Inc	Ownership	100.000	UnitedHealth Group Incorporated		
		00000	47-4734235				OptumRx Group Holdings, Inc.	DE	NI A	Optum, Inc.	Ownership	100.000	UnitedHealth Group Incorporated		·
		00000	46-0666840				OptumRx Health Solutions, LLC	DE	NI A	OptumRx Administrative Services, LLC	Ownership	100.000	UnitedHealth Group Incorporated		
		00000	80-0870454				OptumRx Holdings I, LLC	DE	NI A	OptumRx Group Holdings, Inc.	Ownership	100.000	UnitedHealth Group Incorporated		-
		00000					OptumRx Holdings, LLC	DE	NI A	Optum, Inc.	Ownership	100.000	UnitedHealth Group Incorporated		
		00000	34-1472211				OptumRx Home Delivery of Ohio, LLC	0H	NI A	OptumRx Health Solutions, LLC	Ownership	100.000	UnitedHealth Group Incorporated		
			20-0218027				OptumRx IPA III, Inc.	NY	NI A	OptumRx PBM of Maryland, LLC	Ownership	100.000	UnitedHealth Group Incorporated		
			20-0151096				OptumRx NY IPA, Inc.	NY	NI A	OptumRx, Inc.	Ownership	100.000	UnitedHealth Group Incorporated		
			27-3419292				OptumRx of Pennsylvania, LLC	DE	NIA	OptumRx Health Solutions, LLC	Ownership	100.000	UnitedHealth Group Incorporated		
		00000	11-2581812				OptumRx PBM of Illinois, Inc.	DE	NI A	OptumRx Administrative Services, LLC	Ownership	100.000	UnitedHealth Group Incorporated		
		00000	88-0361447				OptumRx PBM of Maryland, LLC	NV	NIA	OptumRx Health Solutions, LLC	Ownership	100.000	UnitedHealth Group Incorporated		
		00000	03-0592263				OptumRx PBM of Pennsylvania, LLC	PA	NI A	OptumRx of Pennsylvania, LLC	Ownership	100.000	UnitedHealth Group Incorporated		
		00000	26-1424534				OptumRx PBM of Puerto Rico, LLC	NV	NIA	OptumRx PBM of Maryland, LLC	Ownership	100.000	UnitedHealth Group Incorporated		
		00000	38-3693753				OptumRx PBM of Wisconsin, LLC	WI	NI A	OptumRx PBM of Illinois, Inc.	Ownership	100.000	UnitedHealth Group Incorporated		
		00000	16-1767416				OptumRx PD of Pennsylvania, LLC	PA	NI A	OptumRx of Pennsylvania, LLC	Ownership	100.000	UnitedHealth Group Incorporated		
		00000	88-0373347				OptumRx Pharmacy of Nevada, Inc.	NV	NI A	OptumRx Health Solutions, LLC	Ownership	100.000	UnitedHealth Group Incorporated		
		00000	47-3146510				OptumRx Pharmacy, Inc.	DE	NI A	OptumRx, Inc.	Ownership	100.000	UnitedHealth Group Incorporated		
			33-0441200 52-2016292				OptumRx, Inc.	CA	NI A NI A	OptumRx Holdings, LLC	Ownership	100.000	UnitedHealth Group Incorporated		
			22-3883387				OptumServe Technology Services, Inc	OR	NIA NIA	Providence & SCA Off-Campus Holdings, LLC	Influence.	51.180	UnitedHealth Group Incorporated UnitedHealth Group Incorporated		5
		00000	59-3125869					GA	NIA	Surgical Health of Orlando, LLC	Ownership	51.000			
		00000	46-2881462				Orlando Center for Outpatient Surgery, L.P Orthology Mid-Atlantic, Inc	DE	NIA		Ownership		UnitedHealth Group Incorporated UnitedHealth Group Incorporated		2
		00000	46-2742615				Orthology, Inc.	DE	NIA	Orthology, Inc	Ownership	100.000	UnitedHealth Group Incorporated		
		00000	13-3960641				OrthoNet Holdings, Inc.	DE	NIA	OptumHealth Care Solutions, LLC	Ownership	100.000	UnitedHealth Group Incorporated		
		00000	13-3818652				OrthoNet LLC	DE	NIA	OrthoNet Holdings, Inc.	Ownership	100.000	UnitedHealth Group Incorporated		
		00000	13-4025898				OrthoNet New York IPA, Inc.	NY	NIA	OrthoNet Holdings, Inc.	Ownership	100.000	UnitedHealth Group Incorporated		
		00000	26-2884306				OrthoNet of the South, Inc.	DE	NIA	OrthoNet Holdings, Inc.	Ownership	100.000	UnitedHealth Group Incorporated		
l		00000	46-1581769				OrthoNet Services, Inc.	DE	NIA	OrthoNet Holdings, Inc.	Ownership	100.000	UnitedHealth Group Incorporated		1
			20-0221966				OrthoNet West, Inc.	DE	NIA	OrthoNet Holdings, Inc.	Ownership	100.000	UnitedHealth Group Incorporated		1
		00000	20-022 1300				ORTHOPEDIC SURGERY CENTER OF PALM BEACH	VE	IVI M	or thonet horumge, inc	omici sitip		om tourearth droup incorporated		1
		00000	81-2594417				COUNTY, LLC	FL	NIA	SCA-Palm Beach, LLC	Influence	20.000	UnitedHealth Group Incorporated		5
		00000	01-2394417				OSB — Tecnologia e Serviços de Suporte Ltda.	Г 🗠	NI A	Amil Assistência Médica Internacional S.A.	I III Tuelice	20.000	officerearth droup incorporated		
		00000					000 - rechlorogra e del viços de duporte Etda.	BRA	NIA	Amili Assistencia medica internacional S.A.	Ownership	99.990	UnitedHealth Group Incorporated		
		00000					OSB — Tecnologia e Serviços de Suporte Ltda.			Cemed Care — Empresa de Atendimento Clínico			office dearth droup incorporated		
		00000					- rechiorogia e dei viços de dupor le Etda.	BRA	NIA	Geral Ltda.	Ownership	0.010	UnitedHealth Group Incorporated		
			41-1921007				Ovations. Inc.	DE	NIA	United HealthCare Services, Inc.	Ownership	100.000	UnitedHealth Group Incorporated		1
		00000	06-1587795			***************************************	Oxford Benefit Management, Inc.	CT	NIA	Oxford Health Plans LLC	Ownership	100.000	UnitedHealth Group Incorporated		1
0707	UnitedHealth Group Incorporated		22-2797560				Oxford Health Insurance, Inc.	NY	IA	UnitedHealthcare Insurance Company	Ownership	100.000	UnitedHealth Group Incorporated		1
0707	UnitedHealth Group Incorporated	96798	06-1181201				Oxford Health Plans (CT), Inc.	CT	IA	Oxford Health Plans LLC	Ownership	100.000	UnitedHealth Group Incorporated		1
0707	UnitedHealth Group Incorporated		22-2745725				Oxford Health Plans (NJ), Inc.	NJ	IA	Oxford Health Plans LLC	Ownership	100.000	UnitedHealth Group Incorporated		1
	UnitedHealth Group Incorporated		06-1181200				Oxford Health Plans (NY), Inc.	NY	IA	Oxford Health Plans LLC	Ownership	100.000	UnitedHealth Group Incorporated		1
101		00000	52-2443751				Oxford Health Plans LLC	DE	NIA	UnitedHealth Group Incorporated	Ownership	100.000	UnitedHealth Group Incorporated		1
 I			27-0008097				P2P Link, LLC	DE	NIA	SRPS. LLC	Ownership.	100.000	UnitedHealth Group Incorporated		1
		00000					Pacific Casualty Company, Inc.	HI	NIA	USHEALTH Group, Inc.	Influence	100.000	UnitedHealth Group Incorporated		5
							1 o ododari j odnipaliji ilio.		·				, ranour in aroup intolipolatou	1	

				PA	KI 11	4 - DE I AI	L OF INSURANC	, –	JOLL	ING COMPANT	SISIEIVI				
1	2	3	4	5	6	7	8	9	10	11	12	13	14	15	16
		-									Type	If			1
											of Control	Control			1
											(Ownership,	is		ls an	1
						Name of Securities			Relation-		Board,	Owner-		SCA	1
						Exchange		Domi-	ship		Management,	ship		Filina	i l
		NAIC					Names of	-	- 1			- 1			1
		NAIC	ID.	F		if Publicly Traded	Names of	ciliary	to	Discoul Controlled	Attorney-in-Fact,	Provide	LIII CAALAA CAALAA II CAA	Re-	1
Group	0	Company	ID	Federal	0114	(U.S. or	Parent, Subsidiaries	Loca-	Reporting	Directly Controlled by	Influence,	Percen-	Ultimate Controlling	quired?	1 .
Code	Group Name	Code	Number	RSSD	CIK	International)	Or Affiliates	tion	Entity	(Name of Entity/Person)	Other)	tage	Entity(ies)/Person(s)	(Y/N)	
0707	Illa i Andilla a I Ala Canana I anno anno Andi	70785	35-1137395				PacifiCare Life and Health Insurance Company	IN	1.4	Ibided HealthOrne Orneiter Inc	0	100.000	Ille: A call to take Occording to the call		1
0707	UnitedHealth Group Incorporated	84506					PacifiCare Life Assurance Company		IA	United HealthCare Services, Inc United HealthCare Services, Inc	Ownership	100.000	UnitedHealth Group Incorporated UnitedHealth Group Incorporated		
0707	UnitedHealth Group Incorporated UnitedHealth Group Incorporated	95617	95-2829463 94-3267522				Pacificare of Arizona. Inc.	CO	IA	United HealthCare Services, Inc.	Ownership	100.000	UnitedHealth Group Incorporated		
0707	UnitedHealth Group Incorporated	95434	84-1011378				Pacificare of Colorado, Inc.	CO	IA	United HealthCare Services, Inc.	Owner Strip	100.000	UnitedHealth Group Incorporated		
0707	UnitedHealth Group Incorporated	95685	86-0875231				Pacificare of Nevada, Inc.	NV	IA	United HealthCare Services, Inc.	Ownership	100.000	UnitedHealth Group Incorporated		
1010	. Officeulearth Group Theorporated	00000	98-1444613				Pacífico S.A. Entidad Prestadora de Salud	PER	NIA	Empremédica S. A.	Ownership	50.000	UnitedHealth Group Incorporated		2
		00000	62-1595402				Paoli Ambulatory Surgery Center	PA	NIA	SCA-Paoli, LLC	Ownership	51.000	UnitedHealth Group Incorporated		2
		00000	62-1547618				Paoli Surgery Center, L.P.	TN	NIA	Paoli Ambulatory Surgery Center	Ownership	64.250	UnitedHealth Group Incorporated		2
		00000	45-1484375				Park Hill Surgery Center, LLC	TX	NIA	THR-SCA Holdings, LLC	Influence	51.000	UnitedHealth Group Incorporated		5
		00000	20-4127100				Parkway Surgery Center, LLC	DE	NIA	SCA-Hagerstown, LLC	Ownership	73.690	UnitedHealth Group Incorporated		2
		00000	63-1271644				Pasteur Plaza Surgery Center GP, Inc.	DE	NIA	ASC Network, LLC	Ownership.		UnitedHealth Group Incorporated		[
		00000					PatientsLikeWe LLC	DE	NIA	United HealthCare Services, Inc.	Ownership		UnitedHealth Group Incorporated		1
		00000					Patrimonio Autónomo Nueva Clínica - PANC	COL	NI A	Clínica del Country S.A.	Ownership.	65.170	UnitedHealth Group Incorporated		2
		00000					Patrimonio Autónomo Nueva Clínica - PANC	COL	NIA	Banmédica Internacional SpA	Ownership	9.590	UnitedHealth Group Incorporated		2
		00000	62-1451147				Payment Resolution Services, LLC	TN	NI A	OptumInsight, Inc.	Ownership.	100.000	UnitedHealth Group Incorporated		
		00000	75-3265056				PCCCV, Inc.	CA	NI A	PrimeCare Medical Network, Inc.	Ownership	100.000	UnitedHealth Group Incorporated		1
										New Orleans Regional Physician Hospital	·				1
0707	UnitedHealth Group Incorporated	13607	20-5662149				Peoples Health, Inc.	LA	IA	Organization, L.L.C.	Ownership	100.000	UnitedHealth Group Incorporated		
							Perimeter Center for Outpatient Surgery, L.P.								1
		00000	58-1978405					GA	NI A	SHC Atlanta, LLC	Influence	18.643	UnitedHealth Group Incorporated		5
			23-2171049				Pharmacy Software Holdco, Inc.	PA	NIA	OptumRx Administrative Services, LLC	Ownership	100.000	UnitedHealth Group Incorporated		
		00000	35-2288416				PHC Subsidiary Holdings, LLC	TX	NI A	United HealthCare Services, Inc	Ownership	100.000	UnitedHealth Group Incorporated		
		00000	81-2902954				Physician Alliance of the Rockies, LLC	CO	NI A	New West Physicians, Inc.	Ownership	100.000	UnitedHealth Group Incorporated		
		00000	30-0516435				Physician Partners Medical Group, Inc	CA	NI A	Physician(s) owned	Influence	0.000	UnitedHealth Group Incorporated		4
		00000	59-3438026				PHYSICIANS DAY SURGERY CENTER, LLC	FL	NIA	SCA-Naples, LLC	Ownership	51.000	UnitedHealth Group Incorporated		2
0707	UnitedHealth Group Incorporated	11494	04-3677255				Physicians Health Choice of Texas, LLC	TX	IA	PHC Subsidiary Holdings, LLC	Ownership	100.000	UnitedHealth Group Incorporated		
		00000	52-1162824				Physicians Health Plan of Maryland, Inc	MD	NI A	United HealthCare Services, Inc.	Ownership	100.000	UnitedHealth Group Incorporated		
		00000	00 4000070					DD4		Amil Assistência Médica Internacional S.A.		74 000			1
		00000	98-1388873				Plano de Saúde Ana Costa Ltda.	BRA	IA		Ownership	74.860	UnitedHealth Group Incorporated		
		00000	98-1388873				Plano de Saúde Ana Costa Ltda.	BRA	IA	Santos Administração e Participações S.A	Ownership	25.140	UnitedHealth Group Incorporated		
		00000	66-0742844				Plus One Health Management Puerto Rico, Inc.	PR	NIA	Plus One Holdings. Inc.	Ownership	100.000	UnitedHealth Group Incorporated		1
							Dive One Heldings Inc	PH	NIA NIA		Ownership	100.000			
		00000	13-3613705 80-0670247				Plus One Holdings, Inc.	DE	NIA	OptumHealth Care Solutions, LLC Progressive Enterprises Holdings, Inc	Ownership	100.000	UnitedHealth Group Incorporated UnitedHealth Group Incorporated		
		00000	26-3148744				PMSI Holdings, LLC	DE	NIA	Progressive Enterprises Holdings, Inc	Ownership	100.000	UnitedHealth Group Incorporated		·
		00000	59-3166848				PMSI Settlement Solutions, LLC	FL	NIA	PMSI Holdings, LLC	Ownership.	100.000	UnitedHealth Group Incorporated		
		00000	56-2422696				PMSI. LLC	FL	NIA	PMSI Holdings, LLC	Ownership	100.000	UnitedHealth Group Incorporated		
		00000	2722030				Polar II Fundo de Investimento em			UnitedHealthcare International IV S.á r.l.	omior on p		om touriour til Group Illourpulateu		[
		00000	98-1083164	1]		Participações Multiestrategia	BRA	NIA		Ownership	100.000	UnitedHealth Group Incorporated		1 1
		00000	47-5563848				Polo Holdco, LLC	DE	NIA	Collaborative Care Holdings, LLC	Ownership.	80.100	UnitedHealth Group Incorporated		2
		00000	46-5415205				POMCO Network, Inc.	NY	NI A	POMCO, Inc.	Ownership	100.000	UnitedHealth Group Incorporated		
		00000	15-0581348				POMCO, Inc.	NY	NIA	UMR, Inc.	Ownership	100.000	UnitedHealth Group Incorporated		
		00000	33-0261822				Pomerado Outpatient Surgical Center, Inc	CA	NI A	ASC Network, LLC	Ownership	100.000	UnitedHealth Group Incorporated		<u> </u>
		00000	33-0752699				Pomerado Outpatient Surgical Center, L.P.	CA	NIA	Pomerado Outpatient Surgical Center, Inc.	Ownership	57.500	UnitedHealth Group Incorporated		2
		00000	27-1454121				PPH Holdings, LLC	DE	NI A	Practice Partners in Healthcare, Inc	Influence	1.000	UnitedHealth Group Incorporated		5
		00000					Precision Dialing Services, Inc.	DE	NIA	USHEALTH Career Agency, Inc.	Ownership	100.000	UnitedHealth Group Incorporated		
		00000	65-0683927				Preferred Care Partners Holding, Corp	FL	NI A	United HealthCare Services, Inc	Ownership	100.000	UnitedHealth Group Incorporated		
		00000	26-1845018				Preferred Care Partners Medical Group, Inc	FL	NIA	Preferred Care Partners Holding, Corp	Ownership	100.000	UnitedHealth Group Incorporated		
9707	UnitedHealth Group Incorporated	11176	65-0885893				Preferred Care Partners, Inc.	FL	IA	Preferred Care Partners Holding, Corp	Ownership	100.000	UnitedHealth Group Incorporated		
		00000	75-3265059				Premier Choice ACO, Inc.	CA	NIA	PrimeCare Medical Network, Inc.	Ownership	100.000	UnitedHealth Group Incorporated		
										SCA Premier Surgery Center of Louisville,					
			72-1378216				Premier Surgery Center of Louisville, L.P	TN	NIA	LTC	Ownership	51.000	UnitedHealth Group Incorporated		2
		00000	33-0527335				Primary Care Associated Medical Group, Inc	CA	NI A	Physician(s) owned	Influence	0.000	UnitedHealth Group Incorporated		4

				ГА		A - DE I AI	L OF INSURANCE		JOLL	HING COMPAINT	SISIEW				
1	2	3	4	5	6	7	8	9	10	11	12	13	14	15	16
											Type	If			'
											of Control	Control			'
											(Ownership,	is		ls an	'
						Name of Securities			Relation-		Board,	Owner-		SCA	'
						Exchange		Domi-	ship		Management,	ship		Filing	'
		NAIC				if Publicly Traded	Names of	ciliary	to		Attorney-in-Fact,	Provide		Re-	'
Group		Company	ID	Federal		(U.S. or	Parent, Subsidiaries	Loca-	Reporting	Directly Controlled by	Influence.	Percen-	Ultimate Controlling	auired?	'
Code	Group Name	Code	Number	RSSD	CIK	International)	Or Affiliates	tion	Entity	(Name of Entity/Person)	Other)	tage	Entity(ies)/Person(s)	(Y/N)	*
		00000	30-0516440				Prime Community Care, Inc.	CA	NIA	Physician(s) owned	Influence	0.000	UnitedHealth Group Incorporated		4
		00000	88-0253112				Prime Health, Inc.	NV	NI A	Sierra Health Services, Inc	Ownership	100.000	UnitedHealth Group Incorporated		
		00000	33-0607478				PrimeCare Medical Network, Inc.	CA	IA	NAMM Holdings, Inc.	Ownership	100.000	UnitedHealth Group Incorporated		
		00000	87-0757397				PrimeCare of Citrus Valley, Inc.	CA	NI A	PrimeCare Medical Network, Inc.	Ownership	80.000	UnitedHealth Group Incorporated		2
		00000	33-0674407				PrimeCare of Corona, Inc.	CA	NI A	PrimeCare Medical Network, Inc.	Ownership	100.000	UnitedHealth Group Incorporated		!
		00000	33-0674401 33-0674408				PrimeCare of Hemet Valley, Inc.	CA	NIA	PrimeCare Medical Network, Inc.	Ownership	100.000	UnitedHealth Group Incorporated		
		00000	33-0674408				PrimeCare of Inland Valley, Inc.	CA	NIA NIA	PrimeCare Medical Network, Inc.	Ownership	100.000	UnitedHealth Group Incorporated UnitedHealth Group Incorporated		·
		00000	33-0674402				PrimeCare of Moreno Valley, Inc.	CA	NI A	PrimeCare Medical Network, Inc.	Ownership	100.000	UnitedHealth Group Incorporated		
		00000	33-0674404				PrimeCare of Riverside, Inc.	CA	NIA	PrimeCare Medical Network, Inc.	Ownership	100.000	UnitedHealth Group Incorporated		ļ
		00000	14-1915328				PrimeCare of San Bernardino, Inc.	CA	NI A	PrimeCare Medical Network, Inc.	Ownership.	100.000	UnitedHealth Group Incorporated		I
		00000	33-0698439				PrimeCare of Sun City, Inc.	CA	NIA	PrimeCare Medical Network, Inc.	Ownership.	100.000	UnitedHealth Group Incorporated		
ļ		00000	33-0674409				PrimeCare of Temecula, Inc.	CA	NI A	PrimeCare Medical Network, Inc.	Ownership	100.000	UnitedHealth Group Incorporated		
		00000	14-1873402				Procura Management, Inc.	DE	NI A	Healthcare Solutions, Inc.	Ownership	100.000	UnitedHealth Group Incorporated		
		00000	27-4371197				Progressive Enterprises Holdings, Inc.	DE	NI A	OptumRx, Inc.	Ownership	100.000	UnitedHealth Group Incorporated		!
		00000	31-1192384				Progressive Medical, LLC	H0	NI A	PMI Acquisition, LLC	Ownership	100.000	UnitedHealth Group Incorporated		
		00000	45 4400447				ProHEALTH Accountable Care Medical Group, PLLC	NY	NIA	DROUGALTIL CARE ACCOCLATED I I D	Influence	0.000	Ille: A call to take Construction of the call		- '
		00000	45-4469117 11-3447394				ProHEALTH Ambulatory Surgery Center, Inc	NY	NIA	PROHEALTH CARE ASSOCIATES, L.L.P	Influence	0.000	UnitedHealth Group Incorporated UnitedHealth Group Incorporated		5
		00000	11-3447394				ProHEALTH Care Associates LLP	NY	NIA	ProHEALTH Medical NY, P.C.	Influence	0.000	UnitedHealth Group Incorporated		4
		00000	32-0229091				ProHEALTH Fitness of Lake Success, LLC	NY	NIA	ProHEALTH Medical Management, LLC	Ownership	82.620	UnitedHealth Group Incorporated		2
		00000	47-1049961				ProHEALTH Medical Management, LLC	DE	NI A	Collaborative Care Holdings, LLC	Ownership	100.000	UnitedHealth Group Incorporated		
		00000	45-5470737				ProHealth Physicians ACO, LLC	CT	NI A	ProHealth Physicians, Inc.	Ownership	100.000	UnitedHealth Group Incorporated		
		00000	06-1446075				ProHealth Physicians, Inc.	CT	NIA	Polo Holdco, LLC	Ownership	100.000	UnitedHealth Group Incorporated		
		00000	06-1469068				ProHealth Physicians, P.C.	CT	NI A	Physician(s) owned	Influence	0.000	UnitedHealth Group Incorporated		4
		00000	32-0455430				ProHealth Proton Center Management, LLC	DE	NI A	ProHEALTH Medical Management, LLC	Ownership	100.000	UnitedHealth Group Incorporated		
			17 500 1505				ProHEALTH Urgent Care Medicine of New Jersey			5					l . '
		00000	47-5661535 46-1883579				LLP	NJ NY	NIA	Physician(s) owned PROHEALTH CARE ASSOCIATES, L.L.P.	Influence	0.000	UnitedHealth Group Incorporated		41
		00000	46-1883579				ProHEALTH Urgent Care Medicine, PLLC Promotora Country S.A.	COL	NIA NIA	Banmédica S.A.	Ownership	0.000 50.000	UnitedHealth Group Incorporated UnitedHealth Group Incorporated		5 3
		00000	22-3493126				Pronounced Health Solutions, Inc.	DE	NIA	My Wellness Solutions, LLC	Ownership	100.000	UnitedHealth Group Incorporated		ا
		00000	98-1444638				Prosemedic S.A.C.	PER	NIA	Pacífico S.A. Entidad Prestadora de Salud	Ownership	80.000	UnitedHealth Group Incorporated		11
		00000					Prospero Health, LLC	DE	NI A	Optum Growth Partners, LLC	Ownership.	100.000	UnitedHealth Group Incorporated		
		00000	82-3765555				Providence & SCA Off-Campus Holdings, LLC	DE	NI A	SCA-Portland, LLC	Influence	0.400	UnitedHealth Group Incorporated		5
		00000	82-3270499				Providence & SCA On-Campus Holdings, LLC	DE	NI A	SCA-Portland, LLC	Influence	0.200	UnitedHealth Group Incorporated		5
]					Providence & SCA Outreach Markets Holdings,		l						1 _ '
		00000	83-1591205				LLC	DE	NI A	SCA-Portland, LLC	Influence	0.490	UnitedHealth Group Incorporated		5
		00000	90-0876656				PS Center, LLC	CA	NIA	Beach Surgical Holdings II LLC	Influence	100.000	UnitedHealth Group Incorporated		5
		00000	93-1068319				Pueblo-SCA Surgery Center, LLCPulse Platform, LLC	DE	NIA NIA	SC Affiliates, LLC	Ownership	100.000	UnitedHealth Group Incorporated UnitedHealth Group Incorporated		·
		00000	46-3901920				QoL Acquisition Holdings Corp.	DE	NIA	Genoa Healthcare, Inc.	Ownership	100.000	UnitedHealth Group Incorporated		
		00000	35-2493256				Rally Health, Inc.	DE	NIA	Optum Digital Health Holdings, LLC	Ownership	100.000	UnitedHealth Group Incorporated		1
		00000	80-0947972				Real Appeal. Inc.	DE	NIA	Rally Health. Inc.	Ownership	100.000	UnitedHealth Group Incorporated		
		00000]				Recaudación y Cobranzas Honodav Ltda.	CHL	NI A	Clínica Dávila y Servicios Médicos S.A	Ownership	99.000	UnitedHealth Group Incorporated		
		00000					Recaudación y Cobranzas Honodav Ltda	<u>C</u> HL	NI A	Servicios Integrados de Salud Ltda	Ownership	1.000	UnitedHealth Group Incorporated		
		00000	94-3115625				Redlands Ambulatory Surgery Center	CA	NI A	Redlands-SCA Surgery Centers, Inc	Ownership	54.000	UnitedHealth Group Incorporated		2
]					Redlands Family Practice Medical Group, Inc.		l						1 . '
		00000	56-2627067					CA	NI A	Physician(s) owned	Influence	0.000	UnitedHealth Group Incorporated		4
		00000	94-3115627				Redlands-SCA Surgery Centers, Inc.	CA	NIA	SC Affiliates, LLC	Ownership	100.000	UnitedHealth Group Incorporated		·
		00000	94-3323051 22-2912515				Redwood City Endoscopy Suite, LLC Reliant Medical Group, Inc.	CA	NIA NIA	SCA Pacific Holdings, Inc	Influence	0.500 0.000	UnitedHealth Group Incorporated		5
		00000	82-3745100				Reliant MSO, LLC	MA DE	NIA	Collaborative Care Holdings, LLC	Ownership.	0.000	UnitedHealth Group Incorporated UnitedHealth Group Incorporated		5
		00000	32-0543788				Renai Health Holdings, Inc.	DE	NIA	UnitedHealth Group Ventures, LLC	Ownership	100.000	UnitedHealth Group Incorporated		
			82-3161933				Renai Health IPA, LLC	DE	NIA	Renai Health Holdings, Inc.	Ownership	100.000	UnitedHealth Group Incorporated		t
			0101000				I		p		1 0 VI VIII P		1 on town out the droup thousput atou		

				ГА		A - DE I AI	L OF INSURANCE	J⊏ I	JOLL	ING COMPANT	SISIEIVI				
1	2	3	4	5	6	7	8	9	10	11	12	13	14	15	16
											Type	If			
											of Control	Control			
											(Ownership,	is		ls an	
						Name of Securities			Relation-		Board,	Owner-		SCA	
						Exchange		Domi-	ship		Management,	ship		Filing	
		NAIC				if Publicly Traded	Names of	ciliary	to		Attorney-in-Fact,	Provide		Re-	
Group		Company	ID	Federal		(U.S. or	Parent, Subsidiaries	Loca-	Reporting	Directly Controlled by	Influence.	Percen-	Ultimate Controlling	auired?	
Code	Group Name	Code	Number	RSSD	CIK	International)	Or Affiliates	tion	Entity	(Name of Entity/Person)	Other)	tage	Entity(ies)/Person(s)	(Y/N)	*
		00000	82-3130872				Renai Health Management, LLC	DE	NIA	Renai Health Holdings, Inc.	Ownership	100.000	UnitedHealth Group Incorporated		
		00000	46-0758315				River Valley ASC, LLC	CT	NI A	SCA-River Valley, LLC	Ownership	55.360	UnitedHealth Group Incorporated		2
							Riverside Electronic Healthcare Resources,			Riverside Community Healthplan Medical					
		00000	20-3420379				Inc	CA	NI A	Group, Inc.	Influence	100.000	UnitedHealth Group Incorporated		5
		00000	32-0500242				Riverside Medical Management, LLC	DE	NI A	ProHEALTH Medical Management, LLC	Ownership	100.000	UnitedHealth Group Incorporated		
		00000	22-3624559				Riverside Pediatric Group, P.C.	NJ	NI A	Physician(s) owned	Influence	0.000	UnitedHealth Group Incorporated		4
		00000	86-0857176				Robert B. McBeath, M.D. II, P.C.	NV	NIA	Physician(s) owned	Influence	0.000	UnitedHealth Group Incorporated		44
		00000	46-2662506				Robert B. McBeath, M.D. III, P.C.	NV	NI A	Physician(s) owned	Influence	0.000	UnitedHealth Group Incorporated		4
0707	UnitedHealth Group Incorporated	95482	84-0614905				Rocky Mountain Health Maintenance Organization, Incorporated	CO	14	United HealthCare Services, Inc.	Ownership	100.000	UnitedHealth Group Incorporated		
101	on tourearth droup Hicorporated	ک۳۵۵ تو					organization, incorporated			Rocky Mountain Health Maintenance	omioi ani p		om tourearth droup incorporated		
		00000	84-1224718				Rocky Mountain HealthCare Options, Inc.		NIA	Organization, Incorporated	Ownership.	100.000	UnitedHealth Group Incorporated		
		00000					Saden S.A.		NIA	Banmédica S.A.	Ownership	99.920	UnitedHealth Group Incorporated		
		00000					Saden S.A.	CHL	NIA	Clínica Dávila y Servicios Médicos S.A	Ownership	0.080	UnitedHealth Group Incorporated		
		00000					Sahtu Medical Ltd	CAN	NI A	UnitedHealthcare Global Canada Limited	Ownership	100.000	UnitedHealth Group Incorporated		
		00000	74-2462470				Salem Surgery Center, LLC	OR	NI A	Surgicare of Salem, LLC	Ownership	70.000	UnitedHealth Group Incorporated		2
		00000	45-2219585				Salveo Specialty Pharmacy, Inc.	DE	NI A	OptumRx Administrative Services, LLC	Ownership	100.000	UnitedHealth Group Incorporated		
		00000	77-0322251				San Diego Endoscopy Center	CA	NI A	Endoscopy Center Affiliates, Inc	Influence	41.000	UnitedHealth Group Incorporated		5
		00000	27-3787593				Sand Lake SurgiCenter, LLC	FL	NI A	SCA-Sand Lake, LLC	Ownership	51.450	UnitedHealth Group Incorporated		2
		00000	91-2127820				Santa Cruz Endoscopy Center, LLC	CA	NIA	SCA Pacific Holdings, Inc.	Ownership	50.000	UnitedHealth Group Incorporated		2
		00000	+				Santa Helena Assistência Médica S.A	BRA	NI A	Elual Participações S.A.	Ownership	77.301	UnitedHealth Group Incorporated		2
		00000					Santa Helena Assistência Médica S.A.	BRA	NI A	Amil Assistência Médica Internacional S.A.	Ownership	00 000	Heidelle Ide Constitution		2
		00000					Santa Helena Assistencia Medica S.A.	BHA	NI A	Amil Assistência Médica Internacional S.A.	Ownersnip	22.292	UnitedHealth Group Incorporated		· · · · · · · · · · · · · · · · · · ·
		00000					Santos Administração e Participações S.A	BRA	NIA	Amili Assistencia medica internacional S.A.	Ownership	100.000	UnitedHealth Group Incorporated		
		00000	84-1754732				Sanvello Behavioral Health Services, P.A.	DE	NIA	Physician(s) owned	Influence	100.000	UnitedHealth Group Incorporated		4
		00000	83-3057919				Sanvello Health Holdings, LLC	DE	NIA	UnitedHealth Group Ventures, LLC	Ownership		UnitedHealth Group Incorporated		2
		00000	47-1920345				Sanvello Health Inc.	DE	NI A	Sanvello Health Holdings, LLC	Ownership	100.000	UnitedHealth Group Incorporated		
		00000	27-4028885				Savvysherpa Administrative Services, LLC	MN	NI A	Savvysherpa, LLC	Ownership	100.000	UnitedHealth Group Incorporated		
		00000					Savvysherpa Asia, Inc.	PHL	NI A	Savvysherpa, LLC	Ownership	99.986	UnitedHealth Group Incorporated		2
		00000	41-1934238				Savvysherpa, LLC	DE	NI A	United HealthCare Services, Inc	Ownership	100.000	UnitedHealth Group Incorporated		
		00000	62-1149229				SC Affiliates, LLC	DE	NI A	Surgical Care Affiliates, LLC	Ownership	100.000	UnitedHealth Group Incorporated		·
		00000	47-5537316				SCA Athens, LLC	DE	NI A	SC Affiliates, LLC	Ownership	100.000	UnitedHealth Group Incorporated		
		00000	47-5014406				SCA Austin Holdings, LLC	DE	NIA	SC Affiliates, LLC	Ownership	100.000	UnitedHealth Group Incorporated		
		00000	 45-4230864 45-4230864				SCA BOSC Holdings, LLC	DE	NI A NI A	National Surgery Centers, LLC SC Affiliates. LLC	Ownership	25.000 25.000	UnitedHealth Group Incorporated UnitedHealth Group Incorporated		
		00000	45-4230864				SCA BOSC Holdings, LLC	DE	NIA	SunSurgery, LLC	Owner Ship	25.000	UnitedHealth Group Incorporated		·····
		00000	45-4230864				SCA BOSC Holdings, LLC	DE	NIA	Surgery Center Holding, LLC	Owner ship	25.000	UnitedHealth Group Incorporated		
		00000	47-2110605				SCA California Surgical Holdings, LLC	DE	NIA	National Surgery Centers, LLC	Ownership	100.000	UnitedHealth Group Incorporated		1
		00000	47-3916468				SCA Capital, LLC	DE	NI A	Surgical Care Affiliates, LLC	Ownership	100.000	UnitedHealth Group Incorporated		
		00000	47-5030792				SCA Cedar Park Holdings, LLC	DE	NIA	SCA Austin Holdings, LLC	Ownership.	100.000	UnitedHealth Group Incorporated		
		00000	04-3170801				SCA Danbury Surgical Center, LLC	DE	NI A	SunSurgery, LLC	Ownership	63.010	UnitedHealth Group Incorporated		2
		00000	62-1535981				SCA Development, LLC	DE	NIA	SC Affiliates, LLC	Ownership	100.000	UnitedHealth Group Incorporated		ļ
		00000	98-1372069				SCA eCode Solutions Private Limited	IND	NI A	eCode Solutions, LLC	Ownership	100.000	UnitedHealth Group Incorporated		ļ
		00000	98-1372069				SCA eCode Solutions Private Limited	IND	NI A	eCode Solutions, LLC	Ownership	99.990	UnitedHealth Group Incorporated		·
		00000	45-4230987				SCA EHSC Holdings, LLC	DE	NI A	National Surgery Centers, LLC	Ownership	25.000	UnitedHealth Group Incorporated		ł
		00000	45-4230987				SCA EHSC Holdings, LLC	DE	NI A	SC Affiliates, LLC	Ownership	25.000	UnitedHealth Group Incorporated		·
		00000	45-4230987 45-4230987				SCA EHSC Holdings, LLC	DE DE	NI A NI A	SunSurgery, LLC	Ownership	25.000 25.000	UnitedHealth Group Incorporated		·
		00000	45-4230987				SCA EWASC Holdings, LLC	DE	NIA NIA	National Surgery Centers, LLC	Ownership	25.000	UnitedHealth Group Incorporated UnitedHealth Group Incorporated		·
		00000	47-5512838				SCA EWASC Holdings, LLC	. DE	NIA	SC Affiliates. LLC	Owner Strip	25.000	UnitedHealth Group Incorporated		
		00000	47-5512838				SCA EWASC Holdings, LLC	DE	NIA	SunSurgery, LLC	Ownership	25.000	UnitedHealth Group Incorporated		
		00000	47-5512838				SCA EWASC Holdings, LLC	DE	NIA	Surgery Center Holding, LLC	Ownership	25.000	UnitedHealth Group Incorporated		
			47-5064834				SCA Hays Holdings, LLC	DE	NIA	SCA Austin Holdings, LLC	Ownership	100.000	UnitedHealth Group Incorporated		
			T 000 100 1							Lottin no. anngo, LLO	1 viii p				

				FA		A - DE I AI	L OF INSURAI	ACE L	JOLL	JING COMPANY	SISIEIVI				
1	2	3	4	5	6	7	8	9	10	11	12	13	14	15	16
					-						Type	If			
											of Control	Control			
											(Ownership,	is		Is an	
						Name of Constition			Deletion						
						Name of Securities		D	Relation-		Board,	Owner-		SCA	
						Exchange		Domi-	ship		Management,	ship		Filing	
		NAIC				if Publicly Traded	Names of	ciliary	to		Attorney-in-Fact,	Provide		Re-	
Group		Company	ID	Federal		(U.S. or	Parent, Subsidiaries	Loca-	Reporting	Directly Controlled by	Influence,	Percen-	Ultimate Controlling	quired?	
Code	Group Name	Code	Number	RSSD	CIK	International)	Or Affiliates	tion	Entity	(Name of Entity/Person)	Other)	tage	Entity(ies)/Person(s)	(Y/N)	*
		00000					SCA Heartland Holdings, LLC	DE	NI A	SC Affiliates, LLC	Ownership	100.000	_UnitedHealth Group Incorporated		
		00000	36-4869243				SCA HoldCo, Inc.	DE	NI A	Collaborative Care Holdings, LLC	Ownership	100.000	UnitedHealth Group Incorporated		
		00000	27-1664837				SCA Holding Company, Inc.	DE	NI A	SCA Surgery Holdings, LLC	Ownership	100.000	_UnitedHealth Group Incorporated		
		00000	47-1256943				SCA Holdings, Inc.	CA	NI A	National Surgery Centers, LLC	Ownership	100.000	_ UnitedHealth Group Incorporated		
		00000	45-4240475				SCA IEC Holdings, LLC	DE	NI A	National Surgery Centers, LLC	Ownership	25.000	UnitedHealth Group Incorporated		
		00000	. 45-4240475				SCA IEC Holdings, LLC	DE	NI A	SC Affiliates, LLC	Ownership	25.000	UnitedHealth Group Incorporated		
		00000	45-4240475				SCA IEC Holdings, LLC	DE	NI A	SunSurgery, LLC	Ownership	25.000	UnitedHealth Group Incorporated		
		00000	. 45-4240475				SCA IEC Holdings, LLC	DE	NI A	Surgery Center Holding, LLC	Ownership	25.000	UnitedHealth Group Incorporated		
		00000	45-2684108				SCA Indiana Holdings, LLC	DE	NI A	National Surgery Centers, LLC	Ownership	25.000	UnitedHealth Group Incorporated		
		00000	. 45-2684108				SCA Indiana Holdings, LLC	DE	NI A	SC Affiliates, LLC	Ownership	25.000	UnitedHealth Group Incorporated		
		00000	45-2684108				SCA Indiana Holdings, LLC	DE	NI A	SunSurgery, LLC	Ownership	25.000	UnitedHealth Group Incorporated	.	
		00000	. 45-2684108				SCA Indiana Holdings, LLC	DE	NI A	Surgery Center Holding, LLC	Ownership	25.000	UnitedHealth Group Incorporated		
			. 20-8116987	-			SCA Nashville ASC, LLC	TN	NI A	Nashville-SCA Surgery Centers, Inc	Ownership	99.000	UnitedHealth Group Incorporated	.	
			. 20-8116987				SCA Nashville ASC, LLC	TN	NI A	SC Affiliates, LLC	Ownership	1.000	UnitedHealth Group Incorporated		
		00000	62-1505276				SCA of Clarksville, Inc.	TN	NI A	Surgical Health, LLC	Ownership	100.000	UnitedHealth Group Incorporated		
		00000	. 27-1707364				SCA Pacific Holdings, Inc.	CA	NI A	SC Affiliates, LLC	Ownership	100.000	_UnitedHealth Group Incorporated		
		00000	. 46-1686425				SCA Pennsylvania Holdings, LLC	DE	NI A	Surgery Center Holding, LLC	Ownership	100.000	UnitedHealth Group Incorporated		
							SCA Premier Surgery Center of Louisville								
		00000	. 72–1386840					DE	NI A	SC Affiliates, LLC	Ownership	100.000	UnitedHealth Group Incorporated		
		00000	81-5211225				SCA Rockledge JV, LLC	DE	NI A	SCA-Merritt, LLC	Ownership	97.000	UnitedHealth Group Incorporated		2
		00000	45-4252645				SCA ROCS Holdings, LLC	DE	NI A	National Surgery Centers, LLC	Ownership	25.000	UnitedHealth Group Incorporated		
		00000	45-4252645				SCA ROCS Holdings, LLC	DE	NI A	SC Affiliates, LLC	Ownership	25.000	UnitedHealth Group Incorporated		
		00000	45-4252645				SCA ROCS Holdings, LLC	DE	NI A	SunSurgery, LLC	Ownership	25.000	UnitedHealth Group Incorporated		
		00000	. 45-4252645				SCA ROCS Holdings, LLC	DE	NIA	Surgery Center Holding, LLC	Ownership	25.000			
		00000	. 47-4928368				SCA Southwestern PA, LLC	DE	NI A	SC Affiliates, LLC	Ownership	100.000	UnitedHealth Group Incorporated		
		00000	47-3165040				SCA Specialists of Florida, LLC	DE	NIA	SCA Surgery Holdings, LLC	Ownership	100.000	UnitedHealth Group Incorporated		
		00000	. 46-4898819				SCA SSC Holdings, LLC	DE DE	NI A	National Surgery Centers, LLC	Ownership	25.000	UnitedHealth Group Incorporated		
		00000	. 46-4898819				SCA SSC Holdings, LLC		NIA	SC Affiliates, LLC	Ownership	25.000	UnitedHealth Group Incorporated		
		00000	46-4898819 46-4898819				SCA SSC Holdings, LLC	DE DE	NIA NIA	SunSurgery, LLC	Ownership	25.000 25.000	UnitedHealth Group Incorporated		
			45-4266502				SCA SSC Holdings, LLC SCA SSSC Holdings, LLC	DE	NIA	Surgery Center Holding, LLC	Ownership	25.000	UnitedHealth Group Incorporated		
		00000	45-4266502				SCA SSSC Holdings, LLC	DE	NIA	National Surgery Centers, LLCSC Affiliates, LLC	Ownership	25.000	UnitedHealth Group Incorporated UnitedHealth Group Incorporated		
		00000	45-4266502				SCA SSSC Holdings, LLC	DE	NIA	SunSurgery, LLC	Ownership	25.000	UnitedHealth Group Incorporated		
		00000	45-4266502				SCA SSSC Holdings, LLC	DE	NIA	Surgery Center Holding, LLC	Ownership	25.000	UnitedHealth Group Incorporated		
		00000	47-5038680	-			SCA Stonegate Holdings, LLC	DE	NIA	SCA Austin Holdings, LLC	Ownership	100.000	UnitedHealth Group Incorporated		1
		00000	63-1286887				SCA Stonegate Hordings, LLC	DE	NIA	SC Affiliates, LLC	Ownership	100.000	UnitedHealth Group Incorporated		1
		00000	26-2602268				SCA Surgery Holdings, LLC	DE	NIA	Surgical Care Affiliates, LLC	Ownership	100.000	UnitedHealth Group Incorporated		1
		00000	46-4774546				SCA Surgery Partners, LLC	DE	NIA	National Surgery Centers, LLC	Ownership	100.000	UnitedHealth Group Incorporated		1
		00000	75-2501088				SCA Surgicare of Laguna Hills, LLC	DE	NIA	Surgery Center Holding, LLC	Ownership	100.000	UnitedHealth Group Incorporated		1
		00000	27-2096767				SCA Teammate Support Network		NIA	Surgical Care Affiliates, LLC	Ownership	100.000	UnitedHealth Group Incorporated		1
		00000	74-2555097	1			SCA-Albuquerque Surgery Properties, Inc		NIA	SC Affiliates, LLC	Ownership.	100.000	UnitedHealth Group Incorporated		1
		00000	47-1807383				SCA-Alliance, LLC	DE	NI A	SCA Surgery Holdings, LLC	Ownership	_100.000	UnitedHealth Group Incorporated		
		00000	82-4763869				SCA-Anne Arundel LLC	DE	NIA	SC Affiliates, LLC	Ownership	100.000	UnitedHealth Group Incorporated		1
		00000	83-2703057				SCA-Applecare Partners, LLC	DE	NI A	SCA-Downey, LLC	Ownership	_100.000	UnitedHealth Group Incorporated		
		00000	82-3857984				SCA-Bethesda, LLC	DE	NI A	SC Affiliates, LLC	Ownership	100.000	UnitedHealth Group Incorporated	1	I
		00000	62-1530120				SCA-Blue Ridge, LLC	DE	NI A	SC Affiliates. LLC	Ownership	_100.000	UnitedHealth Group Incorporated		.I
		00000	1				SCA-Bonita Springs, LLC	DE	NI A	SC Affiliates, LLC	Ownership	100.000	UnitedHealth Group Incorporated		1
		00000	82-1980137				SCA-Brandon, LLC	DE	NI A	SC Affiliates, LLC	Ownership	50.980	UnitedHealth Group Incorporated		22
		00000	83-1094012				SCA-Castle Rock, LLC	DE	NI A	SC Affiliates, LLC	Ownership	100.000	UnitedHealth Group Incorporated		
		00000	47-1535510				SCA-Central Florida, LLC	FL	NI A	SC Affiliates, LLC	Ownership	55.360		.	2
		00000	58-1709758				SCA-Charleston, LLC	DE	NI A	SCA Surgery Holdings, LLC	Ownership	100.000	UnitedHealth Group Incorporated		
		00000	82-4511713				SCA-Chatham, LLC	DE	NI A	SC Affiliates, LLC	Ownership	100.000	UnitedHealth Group Incorporated	.	
		00000	83-1093626				SCA-Cherry Creek, LLC	DE	NI A	SC Affiliates, LLC	Ownership	100.000	UnitedHealth Group Incorporated		
		00000	81-3301058				SCA-Chevy Chase, LLC	DE	NI A	SC Affiliates, LLC	Ownership	100.000	UnitedHealth Group Incorporated		

				PA		A - DE I AI	L OF INSURAN		JOLL	ING COMPANY	SISIEIVI				
1	2	3	4	5	6	7	8	9	10	11	12	13	14	15	16
	_					·					Type	If			'-
											of Control	Control			
											(Ownership,	is		ls an	
						Name of Securities			Relation-		Board,	Owner-		SCA	
						Exchange		Domi-	ship		Management,	ship		Filina	
		NAIC					Names of	_				- 1			
		NAIC	ID.	F. 4		if Publicly Traded	Names of	ciliary	to	Discoult Controlled to	Attorney-in-Fact,	Provide	LIII CAALAA CAALAA II CAA	Re-	,
Group	O a a Maria	Company	ID.	Federal	0114	(U.S. or	Parent, Subsidiaries	Loca-	Reporting	Directly Controlled by	Influence,	Percen-	Ultimate Controlling	quired?	
Code	Group Name	Code	Number	RSSD	CIK	International)	Or Affiliates	tion	Entity	(Name of Entity/Person)	Other)	tage	Entity(ies)/Person(s)	(Y/N)	
		00000	62-1516306				SCA-Citrus, Inc.	ITN	NI A	SC Affiliates, LLC	Ownership	100.000	UnitedHealth Group Incorporated		
		00000	93-1047471				SCA-Colorado Springs, LLC	DE	NI A	SC Affiliates, LLC	Ownership	100.000	UnitedHealth Group Incorporated		
		00000	83-1585952 47-4028383				SCA-Connecticut Partners, LLC	DE DE	NIA NIA	SunSurgery, LLCSC Affiliates, LLC	Ownership	100.000	UnitedHealth Group Incorporated		
		00000	82-1470227				SCA-Davenport, LLCSCA-Derry, LLC	DE	NIA	SC Affiliates, LLC	Ownership	78.873	UnitedHealth Group Incorporated UnitedHealth Group Incorporated		2
		00000	81-3734814				SCA-Doral, LLC	DE	NIA	SC Affiliates, LLC	Ownership	100.000	UnitedHealth Group Incorporated		
		00000	83-3055579				SCA-Downey, LLC	DE	NIA	SC Affiliates, LLC	Ownership	100.000	UnitedHealth Group Incorporated		
		00000	83-1093886				SCA-DRY CREEK. LLC	DE	NIA	SC Affiliates, LLC	Ownership	100.000	UnitedHealth Group Incorporated		
		00000	83-1102015				SCA-DTC Holdings, LLC	DE	NIA.	SC Affiliates, LLC	Ownership.	100.000	UnitedHealth Group Incorporated		
		00000	81-1594261				SCA-Dublin, LLC	DE	NIA	SC Affiliates, LLC	Ownership.	100.000	UnitedHealth Group Incorporated		
		00000	81-3301305				SCA-Encinitas, Inc.	DE	NI A	Surgical Health, LLC	Ownership	100.000	UnitedHealth Group Incorporated		
		00000	62-1541235				SCA-Eugene, Inc.	TN	NI A	SC Affiliates, LLC	Ownership.	100.000	UnitedHealth Group Incorporated		
		00000					SCA-First Coast, LLC	DE	NI A	SC Affiliates, LLC	Ownership	100.000	UnitedHealth Group Incorporated		
		00000	62-1551099				SCA-Florence, LLC	DE	NI A	SC Affiliates, LLC	Ownership	100.000	UnitedHealth Group Incorporated		
		00000	93-1067967				SCA-Fort Collins, Inc.	CO	NI A	SC Affiliates, LLC	Ownership	100.000	UnitedHealth Group Incorporated		.
		00000	62-1502719				SCA-Fort Walton, Inc.	TN	NI A	SC Affiliates, LLC	Ownership	100.000	UnitedHealth Group Incorporated		
		00000	47-3641516				SCA-Franklin, LLC	DE	NI A	SC Affiliates, LLC	Ownership	100.000	UnitedHealth Group Incorporated		.
		00000	81-2727879				SCA-Frederick, LLC	DE	NI A	SC Affiliates, LLC	Ownership	100.000	UnitedHealth Group Incorporated		
		00000	82-3535257				SCA-Freeway Holdings, LLC	DE	NI A	SC Affiliates, LLC	Ownership	100.000	UnitedHealth Group Incorporated		.
		00000					SCA-Ft. Myers, LLC	DE	NIA	SC Affiliates, LLC	Ownership	100.000	UnitedHealth Group Incorporated		
		00000	62-1547690				SCA-Gainesville, LLC	DE	NI A	SC Affiliates, LLC	Ownership	100.000	UnitedHealth Group Incorporated		
		00000	81-1956407				SCA-Gladiolus, LLC	DE	NI A	SC Affiliates, LLC	Ownership	100.000	UnitedHealth Group Incorporated		
		00000	82-1438326				SCA-GRANTS PASS, LLC	DE	NI A	SC Affiliates, LLC	Ownership	100.000	UnitedHealth Group Incorporated		
		00000	81-2376695				SCA-Grove Place, LLC	DE	NI A	SC Affiliates, LLC	Ownership	100.000	UnitedHealth Group Incorporated		
		00000	47-3466283				SCA-Hagerstown, LLC	DE	NI A	SC Affiliates, LLC	Ownership	100.000	UnitedHealth Group Incorporated		
		00000	81-4605501				SCA-Hamden, LLC	DE	NI A	SC Affiliates, LLC	Ownership	100.000	UnitedHealth Group Incorporated		
		00000	47-5229514				SCA-Hilton Head, LLC	DE	NI A	SC Affiliates, LLC	Ownership	100.000	UnitedHealth Group Incorporated		
		00000	62-1506650				SCA-Hono IuIu, LLC	DE	NI A	SC Affiliates, LLC	Ownership	100.000	UnitedHealth Group Incorporated		
		00000	81-3445356 81-4905342				SCA-Houston Executive, LLC	DE	NI A NI A	SCA Pacific Holdings, IncSCA HoldCo. Inc.	Ownership	100.000	UnitedHealth Group Incorporated		
		00000	81-1666861				SCA-III inois, LLC	DE	NIA	SCA Surgery Holdings, LLC	Ownership	100.000	UnitedHealth Group Incorporated UnitedHealth Group Incorporated		-
		00000	47-3930052				SCA-IT Holdings, LLC	DE	NIA	SC Affiliates, LLC	Ownership	100.000	UnitedHealth Group Incorporated		
		00000	83-3090526				SCA-JPM Holdings, LLC	DE	NIA	SC Affiliates, LLC	Influence	1.000	UnitedHealth Group Incorporated		
		00000	83-1102109				SCA-Kissing Camels Holdings, LLC	DE	NIA	SC Affiliates, LLC	Ownership	100.000	UnitedHealth Group Incorporated		
		00000	81-4292506				SCA-Main Street, LLC	DE	NIA	SC Affiliates, LLC	Ownership.	100.000	UnitedHealth Group Incorporated		
		00000					SCA-Marina del Rey, LLC	CA	NI A	SC Affiliates, LLC	Ownership	100.000	UnitedHealth Group Incorporated		
		00000	81-1367813				SCA-MC VBP, Inc.	DE	NI A	SC Affiliates, LLC	Ownership.	100.000	UnitedHealth Group Incorporated		
		00000	62-1184188				SCA-Mecklenburg Development Corp.	NC	NI A	SC Affiliates, LLC	Ownership	100.000	UnitedHealth Group Incorporated		
		00000	81-4616104				SCA-Memorial City, LLC	DE	NI A	SC Affiliates, LLC	Ownership	100.000	UnitedHealth Group Incorporated		
		00000	81-1771410				SCA-Merritt, LLC	DE	NI A	SC Affiliates, LLC	Ownership	100.000	UnitedHealth Group Incorporated		
		00000	82-2455773				SCA-Midlands, LLC	DE	NI A	SC Affiliates, LLC	Ownership	100.000	UnitedHealth Group Incorporated		
		00000	81-2976543				SCA-Midway Management, LLC	IL	NI A	SC Affiliates, LLC	Ownership	100.000	UnitedHealth Group Incorporated		.
		00000	83-1093787				SCA-Mile High Holdings, LLC	DE	NI A	SC Affiliates, LLC	Ownership	100.000	UnitedHealth Group Incorporated		
		00000	80-0070617	-			SCA-Mobile, LLC	DE	NI A	SC Affiliates, LLC	Ownership	100.000	UnitedHealth Group Incorporated		¹
		00000	81-1320467				SCA-Mokena Properties, LLC	DE	NI A	SCA-Mokena, LLC	Ownership	100.000	UnitedHealth Group Incorporated		
		00000	81-1065674	-			SCA-Mokena, LLC	DE	NI A	SC Affiliates, LLC	Ownership	100.000	UnitedHealth Group Incorporated		l
		00000					SCA-Morris County, LLC	DE	NI A	SC Affiliates, LLC	Ownership	100.000	UnitedHealth Group Incorporated		
		00000	62-1506655				SCA-Mt. Pleasant, LLC	DE	NI A	SC Affiliates, LLC	Ownership	100.000	UnitedHealth Group Incorporated		
		00000	81-2850365				SCA-Naperville, LLC	DE	NI A	SC Affiliates, LLC	Ownership	100.000	UnitedHealth Group Incorporated		
		00000	82-3002171				SCA-Naples, LLC	DE	NI A	SC Affiliates, LLC	Ownership	100.000	UnitedHealth Group Incorporated		
		00000	81-1347328				SCA-ND VBP, Inc.	DE	NI A	SC Affiliates, LLC	Ownership	100.000	UnitedHealth Group Incorporated		
		00000	47-4418919				SCA New Jersey, LLC	DE	NI A	SC Affiliates, LLC	Ownership	100.000	UnitedHealth Group Incorporated		
		00000	47-1760663				SCA-Newport Beach, LLC	CA	NI A	SC Affiliates, LLC	Ownership	100.000	UnitedHealth Group Incorporated		·····
		00000					Scanner Centromed S.A		NI A	Administradora Médica Centromed S.A	Ownership	84.500	UnitedHealth Group Incorporated		2

							L OF INSURANC	JLI	IOLL	ING COMPAIN	SISILIVI				
1	2	3	4	5	6	7	8	9	10	11	12	13	14	15	16
											Type	If			
											of Control	Control			
											(Ownership,	is		ls an	
						None of Occupation			D. L. C.			-			
						Name of Securities			Relation-		Board,	Owner-		SCA	
						Exchange		Domi-	ship		Management,	ship		Filing	
		NAIC				if Publicly Traded	Names of	ciliary	to		Attorney-in-Fact,	Provide		Re-	
Group		Company	ID	Federal		(U.S. or	Parent, Subsidiaries	Loca-	Reporting	Directly Controlled by	Influence,	Percen-	Ultimate Controlling	quired?	
Code	Group Name	Code	Number	RSSD	CIK	International)	Or Affiliates	tion	Entity	(Name of Entity/Person)	Other)	tage	Entity(ies)/Person(s)	(Y/N)	*
		00000	62-1589343			,	SCA-Northeast Georgia Health, LLC	TN	NI A	SCA-Gainesville, LLC	Ownership	50.100	UnitedHealth Group Incorporated		2
		00000	81-3445510				SCA-Palm Beach MSO Holdings, LLC	DE	NIA	SunSurgery, LLC	Ownership	_100.000	UnitedHealth Group Incorporated		
		00000	82-3050836				SCA-Palm Beach, LLC	DE	NIA	SC Affiliates. LLC	Ownership	100.000	UnitedHealth Group Incorporated		
		00000	62-1538850				SCA-Paoli, LLC	DE	NIA	SC Affiliates, LLC	Ownership	100.000	UnitedHealth Group Incorporated		
		00000	47-2785908				SCA-Phoenix, LLC	DE	NIA	SC Affiliates, LLC	Ownership	100.000	UnitedHealth Group Incorporated		
		00000	47-1620189				SCA-Pocono, LLC	DE	NIA	SC Affiliates, LLC	Ownership	100.000	UnitedHealth Group Incorporated		
		00000	81-4139195				SCA-PORTLAND. LLC	DE	NIA	SC Affiliates, LLC	Ownership	100.000	UnitedHealth Group Incorporated		
		00000					SCA-Practice Partners Holdings, LLC	DE	NIA	SC Affiliates, LLC	Ownership	100.000	UnitedHealth Group Incorporated		
		00000	81-4304317				SCA-River Valley, LLC	DE	NIA	SC Affiliates, LLC	Ownership	100.000	UnitedHealth Group Incorporated		
		00000	83-2111732				SCA-Riverside Partners, LLC	DE	NIA	SCA-Riverside, LLC	Ownership	51.000	UnitedHealth Group Incorporated		2
		00000	83-2721919				SCA-Riverside Partners, LLC	DE	NIA	SC Affiliates, LLC	Ownership	100.000	UnitedHealth Group Incorporated		Z
		00000	47-1647512				SCA-Rockville, LLC	DE	NIA	SC Affiliates, LLC	Ownership	100.000	UnitedHealth Group Incorporated		ļ
		00000	81-2963561				SCA-San Diego, Inc.	DE	NI A	Surgical Health, LLC	Ownership	100.000	UnitedHealth Group Incorporated		
		00000	94-3138088				SCA-San Luis Obispo, LLC	DE	NI A	SC Affiliates, LLC	Ownership	100.000	UnitedHealth Group Incorporated		
		00000	47-1685878				SCA-Sand Lake, LLC	FL	NI A	SC Affiliates, LLC	Ownership	83.480	UnitedHealth Group Incorporated		2
		00000	88-0185362				SCA-Santa Rosa, Inc.	NV	NI A	SC Affiliates, LLC	Ownership	100.000	UnitedHealth Group Incorporated		
		00000	62-1179532				SCA-Shelby Development Corp.	TN	NI A	SC Affiliates, LLC	Ownership	100.000	UnitedHealth Group Incorporated		
		00000	81–3300613				SCA-Somerset, LLC	DE	NI A	SCA Surgery Holdings, LLC	Ownership	100.000	UnitedHealth Group Incorporated		
		0000Ω	. 22-3117714				SCA-South Jersey, LLC	DE	NI A	SC Affiliates, LLC	Ownership	100.000	UnitedHealth Group Incorporated		
		00000	47-2676325				SCA-Sparta, LLC	DE	NIA	SC Affiliates, LLC	Ownership	100.000	UnitedHealth Group Incorporated		
		00000	82-4499088				SCA-Spartanburg Holdings, LLC	DE	NI A	SC Affiliates, LLC	Ownership	100.000	UnitedHealth Group Incorporated		
		00000	47-4106989				SCA-St. Louis, LLC	DE	NI A	Surgical Health, LLC	Ownership	100.000	UnitedHealth Group Incorporated		
		00000	82-3270591				SCA-St. Lucie, LLC	DE	NI A	SC Affiliates, LLC	Ownership	100.000	UnitedHealth Group Incorporated		
		00000	81-4371453				SCA-SurgiCare, LLC	DE	NI A	SC Affiliates, LLC	Ownership	100.000	UnitedHealth Group Incorporated		
		00000	81-2455241				SCA-Swiftpath, LLC	DE	NI A	SC Affiliates, LLC	Ownership	100.000	UnitedHealth Group Incorporated		
		00000	82-1987225				SCA-VERTA, LLC	DE	NI A	SC Affiliates, LLC	Ownership	100.000	UnitedHealth Group Incorporated	<mark> </mark>	
		00000	82-2294882				SCA-Wake Forest, LLC	DE	NI A	SC Affiliates, LLC	Ownership	100.000	UnitedHealth Group Incorporated	 	
		00000	82-1449412				SCA-Western Connecticut, LLC	DE	NIA	SC Affiliates, LLC	Ownership	67.000	UnitedHealth Group Incorporated		2
		00000	82-3689825				SCA-Westover Hills, LLC	DE	NIA	SC Affiliates, LLC	Ownership	_100.000	UnitedHealth Group Incorporated		
		00000					SCA-Wilmington, LLC	DE	NIA	SC Affiliates, LLC	Ownership	100.000	UnitedHealth Group Incorporated		
		00000	47-2890788				SCA-Wilson, LLC	DE	NI A	SCA Surgery Holdings, LLC	Ownership	_100.000	UnitedHealth Group Incorporated		
		00000	81-1159878				SCA-Winchester, LLC	DE	NIA	SC Affiliates, LLC	Ownership	100.000	UnitedHealth Group Incorporated		
		00000	62-1525777				SCA-Winter Park. Inc.	TN	NIA	SC Affiliates, LLC	Ownership	100.000	UnitedHealth Group Incorporated		
		00000	82-3528300				SCA-Woodlands Holdings, LLC	DE	NIA	SC Affiliates, LLC	Ownership	100.000	UnitedHealth Group Incorporated		
		00000	27-2635371				SCP Specialty Infusion, LLC	DE	NIA	BriovaRx Infusion Services, Inc.	Ownership	100.000	UnitedHealth Group Incorporated		1
		00000	45-3629080				Script Relief LLC	DE DE	NIA	OptumRx PBM of Illinois, Inc.	Ownership	58.000	UnitedHealth Group Incorporated		
		00000	45-3629080	1			Script Relief LLC	DE	NIA	OptumRx Health Solutions, LLC	Ownership	42.000	UnitedHealth Group Incorporated	1	ļ
		00000	98-1097822				Script Nerrer LLC		NIA	Optum UK Solutions Group Limited		100.000	Unitednearth Group Incorporated		
		00000	98-109/822				ScriptSwitch Limited	UBH	NI A	Amil Assistência Médica Internacional S.A.	Ownership		UnitedHealth Group Incorporated		
		00000	00 4000740					DD4		Amii Assistencia Medica Internacional S.A.		400.000			
		00000	98-1202716				Seisa Serviços Integrados de Saúde Ltda	BRA	NI A		Ownership	100.000	UnitedHealth Group Incorporated		
										Cemed Care — Empresa de Atendimento Clínico					
		00000	98-1202716				Seisa Serviços Integrados de Saúde Ltda	BRA	NI A	Geral Ltda.	Ownership	0.000	UnitedHealth Group Incorporated		'
		00000	42–1709357				Senate Street Surgery Center, LLC	IN	NI A	SCA SSSC Holdings, LLC	Ownership	50.720	UnitedHealth Group Incorporated		2
		00000					Senior Benefits, L.L.C.	AZ	NI A	USHEALTH Career Agency, Inc.	Ownership	100.000	UnitedHealth Group Incorporated		
		00000	27-1533951				Serquinox Holdings LLC	DE	NI A	BriovaRx Infusion Services, Inc	Ownership	100.000	UnitedHealth Group Incorporated		
				I			Servicios de Entrenamiento en Competencias					1		1 ,	1
		00000					Clínicas Ltda.	CHL	NI A	Clínica Santa María S.A.	Ownership	99.900	UnitedHealth Group Incorporated		
				I			Servicios de Entrenamiento en Competencias		1			1		1	
		00000					Clínicas Ltda.	CHL	NI A	Sociedad de Inversiones Santa María S.A	Ownership	0.100	UnitedHealth Group Incorporated		_
		00000					Servicios Integrados de Salud Ltda.	CHL	NI A	Clínica Dávila y Servicios Médicos S.A	Ownership	99.900	UnitedHealth Group Incorporated	1	
		00000					Servicios Integrados de Salud Ltda.	CHL	NI A	Clínica Santa María S.A.	Ownership	0.100	UnitedHealth Group Incorporated	1	
		00000					Servicios Médicos Amed Quilpué S.A.	CHL	NI A	Centromed Quilpué S.A.	Ownership.	99.900	UnitedHealth Group Incorporated	1	1
		00000					Servicios Médicos Amed Quilpué S.A.	CHL	NIA	Laboratorios Médicos Amed Quilpué S.A.	Ownership	0.100	UnitedHealth Group Incorporated	1	
		00000					Servicios Médicos Bío Bío Limitada	CHL	NIA	Clínica Bío Bío S.A.	Ownership		UnitedHealth Group Incorporated		

				FA		4 - DE I AI	L OF INSURANC		IOLL	ING COMPANT	SISIEIVI				
1	2	3	4	5	6	7	8	9	10	11	12	13	14	15	16
											Type	If			
											of Control	Control			
											(Ownership,	is		ls an	
						Name of Securities			Relation-		Board,	Owner-		SCA	
						Exchange		Domi-	ship		Management,	ship		Filina	
		NAIC				if Publicly Traded	Names of	ciliary	to		Attorney-in-Fact,	Provide		Re-	
Group		Company	ID	Federal		(U.S. or	Parent, Subsidiaries	Loca-	Reporting	Directly Controlled by	Influence,	Percen-	Ultimate Controlling	quired?	
Code	Group Name	Conpany	Number	RSSD	CIK	International)	Or Affiliates	tion	Entity	(Name of Entity/Person)	Other)	tage	Entity(ies)/Person(s)	(Y/N)	*
Code	Group Name	00000	Number	KSSD	CIK	international)	Servicios Médicos Bío Bío Limitada	CHL	NIA	Saden S.A.	Ownership	1.000	UnitedHealth Group Incorporated	(1/IN)	
		00000					Servicios Médicos Ciudad del Mar Ltda.		NIA	Clínica Ciudad del Mar S.A.	Owner Strip	99.000	UnitedHealth Group Incorporated		
		00000					Servicios Médicos Ciudad del Mar Ltda.	CHL	NIA	Saden S A	Ownership	1.000	UnitedHealth Group Incorporated		
		00000					Servicios Médicos Santa María Limitada	CHL	NIA	Sociedad de Inversiones Santa María S.A.	Ownership	99.176	UnitedHealth Group Incorporated		
		00000					Servicios Médicos Santa María Limitada	CHL	NIA	Clínica Santa María S.A.	Ownership	0.824	UnitedHealth Group Incorporated		
		00000					Servicios Médicos Vespucio Ltda.		NIA	Clínica Vespucio S.A.	Ownership	99.000	UnitedHealth Group Incorporated		
		00000					Servicios Médicos Vespucio Ltda.	CHL	NIA	Saden S.A.	Ownership	1.000	UnitedHealth Group Incorporated		
		00000	45-4233576				SharedClarity LLC	DE	NIA	United HealthCare Services. Inc.	Ownership	100.000	UnitedHealth Group Incorporated		
		00000	58-1978974				SHC Atlanta, LLC	DE	NIA	Surgical Health, LLC	Ownership	100.000	UnitedHealth Group Incorporated		
		00000	58-2013443				SHC Austin, Inc.	GA	NIA	Surgical Health, LLC	Ownership.	100.000	UnitedHealth Group Incorporated		
		00000	58-2062812				SHC Hawthorn, Inc.	GA	NIA	Surgical Health, LLC	Ownership	100.000	UnitedHealth Group Incorporated		
		00000	58-2101924				SHC Melbourne, Inc.	GA	NI A	Surgical Health, LLC	Ownership	100.000	UnitedHealth Group Incorporated		
		00000	62-1223273				Shelby Surgery Properties, Inc	TN	NI A	SC Affiliates, LLC	Ownership	100.000	UnitedHealth Group Incorporated		
							Sierra Health and Life Insurance Company,								
0707	UnitedHealth Group Incorporated	71420	94-0734860				Inc	NV	IA	Sierra Health Services, Inc	Ownership	100.000	UnitedHealth Group Incorporated		
		00000	88-0200415				Sierra Health Services, Inc.	NV	NI A	UnitedHealthcare, Inc.	Ownership	100.000	UnitedHealth Group Incorporated		
		00000	88-0254322				Sierra Health-Care Options, Inc	NV	NI A	Sierra Health Services, Inc	Ownership	100.000	UnitedHealth Group Incorporated		
		00000	88-0385705				Sierra Home Medical Products, Inc.	NV	NI A	Sierra Health Services, Inc.	Ownership	100.000	UnitedHealth Group Incorporated		
		00000	88-0264562				Sierra Nevada Administrators, Inc.	NV	NI A	Sierra Health Services, Inc.	Ownership	100.000	UnitedHealth Group Incorporated		
							Sistema de Administración Hospitalaria S.A.C.	250				00.070			
		00000					0 11 0 1	PER	NI A	Pacífico S.A. Entidad Prestadora de Salud	Ownership	99.870	UnitedHealth Group Incorporated]
		00000					Small Business Insurance Advisors, Inc.	TX	NIA	USHEALTH Group, Inc.	Influence	100.000	UnitedHealth Group Incorporated		5
		00000					Sobam — Centro Médico Hospitalar S.A	BRA	IA	Santa Helena Assistência Médica S.A CMO — Centro Médico de Oftalmologia S/S	Ownership	98.080	UnitedHealth Group Incorporated		2
		00000					Sobam — Centro Médico Hospitalar S.A	BRA	14	Ltda.	Ownership	1.910	UnitedHealth Group Incorporated		2
		00000	98-1453235				Sociedad de Inversiones Santa María S.A.	CHL	NIA	Clínica Santa María S.A.	Ownership	99.743	UnitedHealth Group Incorporated		2
		00000	98-1453235				Sociedad de Inversiones Santa María S.A	CHL	NIA	Clínica Dávila y Servicios Médicos S.A	Ownership	0.257	UnitedHealth Group Incorporated		
			30-1400200				Sociedad Editorial para la Ciencia Limitada.			Cillica Davila y Servicios medicos S.A	Owner Sirrp		Jointeulearth droup moorporated		
		00000	98-1462570				Coordad Editorial para la ciciota Elimitada.	COL	NIA	Banmédica S.A.	Ownership	76.290	UnitedHealth Group Incorporated		2
		00000	20-8433398				Somerset Outpatient Surgery, L.L.C.	NJ	NIA	SCA-Somerset. LLC	Ownership	59.520	UnitedHealth Group Incorporated		2
							Southern California Medical Practice			Riverside Electronic Healthcare Resources,					
		00000	30-0743767				Concepts, LLC	CA	NI A	Inc.	Ownership	100.000	UnitedHealth Group Incorporated		
		00000	88-0201420				Southwest Medical Associates, Inc.	NV	NI A	Sierra Health Services, Inc.	Ownership	100.000	UnitedHealth Group Incorporated		
		00000	38-2609888				Southwest Michigan Health Network Inc.	MI	NI A	UnitedHealthcare, Inc.	Ownership	100.000	UnitedHealth Group Incorporated		
		00000	36-4369359				Southwest Surgery Center, LLC	IL	NI A	SCA-Mokena, LLC	Ownership	54.300	UnitedHealth Group Incorporated		2
		00000	75-2516426				Space Coast Surgical Center, Ltd	FL	NIA	SCA Rockledge JV, LLC	Ownership	52.190	UnitedHealth Group Incorporated		2
		00000	57-0953005				Spartanburg Surgery Center, LLC	SC	NI A	SCA-Spartanburg Holdings, LLC	Influence	10.700	UnitedHealth Group Incorporated		5
		00000	55-0790742				Specialists in Urology Surgery Center, LLC	FL	NI A	SCA Specialists of Florida, LLC	Ownership	100.000	UnitedHealth Group Incorporated		
		00000	25-1868213				Specialized Pharmaceuticals, Inc.	PA	NI A	QoL Acquisition Holdings Corp.	Ownership	100.000	UnitedHealth Group Incorporated		
		00000	41-1921983				Specialty Benefits, LLC	DE	NI A	United HealthCare Services, Inc.	Ownership	100.000	UnitedHealth Group Incorporated		
		00000	20-3412545				Specialty Surgical Center, LLC	NJ	NI A	SCA-Sparta, LLC	Ownership	51.000	UnitedHealth Group Incorporated		2
		00000	71-0886811				Spectera of New York, IPA, Inc.	NY	NI A	Spectera, Inc.	Ownership	100.000	UnitedHealth Group Incorporated		
		00000	52-1260282				Spectera, Inc.	MD	NI A	Specialty Benefits, LLC		100.000	UnitedHealth Group Incorporated		
		00000 00000	81-1387232 46-5587702				SPINEIRACK 20/20, Inc.	CA DE	NI A NI A	Rally Health, Inc.	Ownership	100.000	UnitedHealth Group Incorporated		
		00000	62-1770924				SPPS. LLC	DE	NIA NIA	Progressive Enterprises Holdings, Inc	Ownership	100.000	UnitedHealth Group Incorporated		
		טטטטע	02-1//0924				St. Cloud Outpatient Surgery, Ltd., a	VE	NI A	rrogressive Enterprises nordings, Inc	Owner Sill P	100.000	on teunearth droup incorporated		
		00000	75-2201400				Minnesota Limited Partnership	MN	NIA	St. Cloud Surgical Center, LLC	Influence	23.383	UnitedHealth Group Incorporated		5
		00000	41-1348916				St. Cloud Surgical Center, LLC	DE	NIA	Surgery Center Holding, LLC	Ownership	100.000	UnitedHealth Group Incorporated		V
		00000	20-1211544				Stonegate Surgery Center, L.P.	TX	NIA	SCA Stonegate Holdings, LLC	Ownership	58.670	UnitedHealth Group Incorporated		2
		00000	27-2944223				Streamlines Health, LLC	MN	NIA	Savvysherpa, LLC	Ownership.	100.000	UnitedHealth Group Incorporated		
		00000	06-1082848				SunSurgery, LLC	DE	NIA	Surgical Care Affiliates, LLC	Ownership	100.000	UnitedHealth Group Incorporated		
0707	UnitedHealth Group Incorporated	96644	82-5164277				Surgery Center at Cherry Creek, LLC	CO	NIA	SCA-Denver Physicians Holdings, LLC	Influence	1.000	UnitedHealth Group Incorporated		5
		00000	82-5207693				Surgery Center at Kissing Camels, LLC	CO	NI A	SCA-Kissing Camels Holdings, LLC	Ownership	55.000	UnitedHealth Group Incorporated		2

				ГА		A - DE I AI	L OF INSURANCE	, C I	TOLL	ING COMPANT	SISIEIVI				
1	2	3	4	5	6	7	8	9	10	11	12	13	14	15	16
											Type	If			
											of Control	Control			
											(Ownership,	is		ls an	
						Name of Securities			Relation-		Board,	Owner-		SCA	
						Exchange		Domi-	ship		Management,	ship		Filing	
		NAIC				if Publicly Traded	Names of	ciliary	to		Attorney-in-Fact,	Provide		Re-	
Group		Company	ID	Federal		(U.S. or	Parent, Subsidiaries	Loca-	Reporting	Directly Controlled by	Influence.	Percen-	Ultimate Controlling	auired?	
Code	Group Name	Code	Number	RSSD	CIK	International)	Or Affiliates	tion	Entity	(Name of Entity/Person)	Other)	tage	Entity(ies)/Person(s)	(Y/N)	*
	,	00000	81-3129674				Surgery Center at St. Vincent, LLC	0R	NIA	Providence & SCA On-Campus Holdings, LLC	Influence	0.577	UnitedHealth Group Incorporated		5
		00000	62-1739361				Surgery Center Holding, LLC	DE	NI A	Surgical Care Affiliates, LLC	Ownership	100.000	UnitedHealth Group Incorporated		
		00000	62-1509341				Surgery Center of Boca Raton, Inc.	FL	NI A	Surgical Health, LLC	Ownership	100.000	UnitedHealth Group Incorporated		
		00000	62-1506370				Surgery Center of Clarksville, L.P.	TN	NI A	Surgical Health, LLC	Ownership	99.900	UnitedHealth Group Incorporated		2
		00000	63-1214140				Surgery Center of Colorado Springs, LLC	DE	NI A	SC Affiliates, LLC	Ownership	100.000	UnitedHealth Group Incorporated		
		00000	42-1166764				Surgery Center of Des Moines, LLC	DE	NIA	Surgery Center Holding, LLC	Ownership	100.000	UnitedHealth Group Incorporated		
		00000	72-1349752 63-1212213				Surgery Center of Easton, LLC	DE	NIA NIA	SC Affiliates, LLCSC Affiliates, LLC	Ownership	100.000	UnitedHealth Group Incorporated UnitedHealth Group Incorporated		
		00000	20-1733152				Surgery Center of Ellicott City, Inc	DE	NIA	SunSurgery, LLC	Influence	43.204	UnitedHealth Group Incorporated		5
		00000	62-1179539				Surgery Center of Lexington, LLC	DE	NIA	SC Affiliates, LLC	Influence.	0.490	UnitedHealth Group Incorporated		5
		00000	62-1179537				Surgery Center of Louisville, LLC	DE	NI A	SC Affiliates, LLC	Ownership	100.000	UnitedHealth Group Incorporated		
		00000	63-1231944				Surgery Center of Maui, LLC	DE	NI A	SC Affiliates, LLC	Ownership.	100.000	UnitedHealth Group Incorporated		
		00000	63-1194204				Surgery Center of Muskogee, LLC	DE	NI A	SC Affiliates, LLC	Ownership	100.000	UnitedHealth Group Incorporated		ļ
		00000	11-3701564				Surgery Center of Rockville, L.L.C.	MD	NI A	SCA-Rockville, LLC	Ownership	59.000	UnitedHealth Group Incorporated		2
		00000	63-1212214				Surgery Center of Southern Pines, LLC	DE	NI A	Surgery Center Holding, LLC	Ownership	100.000	UnitedHealth Group Incorporated		
		00000	63-1178497				Surgery Center of Spokane, LLC	DE	NI A	SC Affiliates, LLC	Ownership	100.000	UnitedHealth Group Incorporated		
		00000	63-1184216				Surgery Center of Summerlin, LLC	DE	NI A	SC Affiliates, LLC	Ownership	100.000	UnitedHealth Group Incorporated		·····
		00000	82-3448050				Surgery Center of The Woodlands, LLC	TX	NI A	SCA-Woodlands Holdings, LLC	Ownership	55.790	UnitedHealth Group Incorporated		2
		00000	62-1491963				Surgery Center of Vero Beach, Inc.	TN	NI A	Surgical Health, LLC	Ownership	100.000	UnitedHealth Group Incorporated		
		00000					Surgery Center of Wilmington Properties, LLC	NC	NIA	Oursell Outself Wileinstein IIO	Ownership	100.000	Ille: A call to take Construction		
		00000					Surgery Center of Wilmington, LLC	NC	NIA	Surgery Center of Wilmington, LLCSCA-Wilmington, LLC	Ownership	100.000	UnitedHealth Group Incorporated UnitedHealth Group Incorporated		
		00000					Surgery Centers of Des Moines, Ltd., an Iowa	140		JOA-III I III I I I I I I I I I I I I I I	Owner Sirry	100.000	On ted learth droup incorporated		
		00000	36-3562598				Limited Partnership	IA	NI A	Surgery Center Holding, LLC	Ownership	67.950	UnitedHealth Group Incorporated		2
		00000	68-0282268				Surgery Centers-West Holdings, LLC	DE	NI A	Surgical Care Affiliates, LLC	Ownership	100.000	UnitedHealth Group Incorporated		
							Surgical Care Affiliates Political Action								
		00000	33-1187498				Committee	AL	NI A	Surgical Care Affiliates, LLC	Ownership	100.000	UnitedHealth Group Incorporated		
		00000	20-8922307				Surgical Care Affiliates, LLC	DE	NI A	SCAI Holdings, LLC	Ownership	100.000	UnitedHealth Group Incorporated		
		00000	46-2971080				Surgical Care Partners of Melbourne, LLC	DE	NI A	SHC Melbourne, Inc.	Ownership	72.750	UnitedHealth Group Incorporated		2
		00000	75-1925497				Surgical Caregivers of Fort Worth, LLC	TX	NI A	THR-SCA Holdings, LLC	Influence	56.423	UnitedHealth Group Incorporated		5
		00000	63-1251243				Surgical Center of Greensboro, LLC	NC	NI A	NSC Greensboro, LLC	Influence	35.720	UnitedHealth Group Incorporated		5
		00000	22-2709324				Surgical Center of South Jersey, Limited Partnership	NJ	NI A	SCA-South Jersey, LLC	Ownership	61.853	UnitedHealth Group Incorporated		,
		00000	63-1138507				Surgical Center of Tuscaloosa Holdings, LLC	AL	NIA	Surgical Care Affiliates, LLC	Ownership	100.000	UnitedHealth Group Incorporated		2
		00000	65-1321064				Surgical Eye Experts, LLC	MA	NIA	Physician(s) owned	Influence.	0.000	UnitedHealth Group Incorporated		4
		00000	58-1997354				Surgical Health of Orlando, LLC	FL	NIA	Surgical Health, LLC	Ownership	81.760	UnitedHealth Group Incorporated		2
		00000	58-1941168				Surgical Health, LLC	DE	NI A	Surgical Care Affiliates, LLC	Ownership.	100.000	UnitedHealth Group Incorporated		
		00000	27-0168681				Surgical Hospital Holdings of Oklahoma, LLC .	DE	NI A	SCA Surgery Holdings, LLC	Ownership	100.000	UnitedHealth Group Incorporated		<u> </u>
		00000	75-2157730				Surgicare of Belleville, LLC	DE	NI A	Surgery Center Holding, LLC	Ownership	100.000	UnitedHealth Group Incorporated		
		00000	64-0629000	.			Surgicare of Jackson, LLC	DE	NI A	Surgery Center Holding, LLC	. Ownership	100.000	UnitedHealth Group Incorporated		
]					Surgicare of Jackson, Ltd., a Mississippi				l				
		00000	75-2162993	-			Limited Partnership	MS	NI A	Surgicare of Jackson, LLC	Influence	40.000	UnitedHealth Group Incorporated	l	5
		00000	75-2287141				Surgicare of Joliet, Inc.	IL	NIA	Surgery Center Holding, LLC	Ownership	100.000	UnitedHealth Group Incorporated		
		00000	75-2501191	-			Surgicare of La Veta, Inc.	CA	NI A	Surgery Centers-West Holdings, LLC	Ownership	100.000	UnitedHealth Group Incorporated		·····
		00000	75-2507129				Surgicare of La Veta, Ltd., a California Limited Partnership	CA	NIA	Beach Surgical Holdings III, LLC	Influence	0.283	UnitedHealth Group Incorporated		5
		00000	41-1437636				Surgicare of Minneapolis, LLC	DE	NIA	Surgery Center Holding, LLC	Ownership	100.000	UnitedHealth Group Incorporated		V
			11. 1407000				Surgicare of Minneapolis, Ltd., a Minnesota			ourgory contor norunny, LLC	σπιοι σιτιρ		om toursaith droup moorporated		İ
		00000	41-1624905				Limited Partnership	MN	NIA	Surgicare of Minneapolis, LLC	Influence	20.000	UnitedHealth Group Incorporated		5
		00000	75-2459713				Surgicare of Mobile, LLC	DE	NI A	Surgery Center Holding, LLC	Ownership.	100.000	UnitedHealth Group Incorporated		
		00000	75-2459715				Surgicare of Mobile, Ltd.	AL	NI A	Surgicare of Mobile, LLC	Influence	20.000	UnitedHealth Group Incorporated		5
		00000	75-2448926				Surgicare of Oceanside, Inc.	CA	NI A	Surgery Center Holding, LLC	. Ownership	100.000	UnitedHealth Group Incorporated		ļ
		00000	75-2184730				Surgicare of Owensboro, LLC	DE	NI A	Surgery Center Holding, LLC	Ownership	100.000	UnitedHealth Group Incorporated		ļ
		00000	75-2200171				Surgicare of Salem, LLC	DE	NI A	Surgery Center Holding, LLC	_ Ownership	100.000	UnitedHealth Group Incorporated		l

				FA		A - DE I AI	L OF INSURANC	, C I	JOLL	ING COMPAIN	SISIEW				
1	2	3	4	5	6	7	8	9	10	11	12	13	14	15	16
											Type	If			
											of Control	Control			
											(Ownership,	is		Is an	
						Name of Securities			Relation-		Board,	Owner-		SCA	
						Exchange		Domi-	ship		Management,	ship		Filina	
		NAIC				if Publicly Traded	Names of	ciliary	to		Attorney-in-Fact,	Provide		Re-	
Group		Company	ID	Federal		(U.S. or	Parent. Subsidiaries	Loca-	Reporting	Directly Controlled by	Influence.	Percen-	Ultimate Controlling	auired?	
Code	Group Name	Code	Number	RSSD	CIK	International)	Or Affiliates	tion	Entity	(Name of Entity/Person)	Other)	tage	Entity(ies)/Person(s)	(Y/N)	*
Code	Gloup Name	00000	35-1975122	NOOD	Oil	international)	Surgicare, LLC	IN	NIA	SCA-SurgiCare, LLC	Ownership	53.680	UnitedHealth Group Incorporated	(1/11)	2
		90000	33-13/3/22				SurgiCenter of San Antonio at Westover Hills,	1110	NI //	John-Surgicale, LLC	Owner Sirrp		Jointeurearth Group Incorporated		4
		00000	82-3717201				IIC	TX	NIA	SCA-Westover Hills, LLC	Influence	45.360	UnitedHealth Group Incorporated		5
		00000	95-3329855				Surgicenters of Southern California, Inc	CA	NIA	Surgery Center Holding, LLC	Ownership	100.000	UnitedHealth Group Incorporated		
		00000	46-1536748				Symphonix Health Holdings, LLC	DE	NIA	United HealthCare Services, Inc.	Ownership	100.000	UnitedHealth Group Incorporated		
0707	UnitedHealth Group Incorporated	84549	38-2044243				Symphonix Health Insurance, Inc.	IL	IA	Symphonix Health Holdings, LLC	Ownership	100.000	UnitedHealth Group Incorporated		
		00000	98-1260384				Taidene Medical Ltd.	CAN	NI A	UnitedHealthcare Global Canada Limited	Influence	49.000	UnitedHealth Group Incorporated		5
										Healthcare Partners Affiliates Medical					
		00000	93-1172065				Talbert Medical Group, P.C.	CA DE	NI A	Group	Influence	0.000	UnitedHealth Group Incorporated		5
		00000	47-4751035				TeamMD Holdings, Inc.	DE	NI A	AmeriChoice Corporation	Ownership	100.000	UnitedHealth Group Incorporated		
		00000	47-4850893				TeamMD lowa, Inc.	DE	NI A	TeamMD Holdings, Inc.	Ownership	100.000	UnitedHealth Group Incorporated	[
		00000	35-2584893				TeamMD Physicians of Texas, Inc.	TX	NI A	TeamMD Holdings, Inc.	Ownership	100.000	. UnitedHealth Group Incorporated		
		00000	30-0445773				TeamMD Physicians, P.C.	IA	NI A	Physician(s) owned	Influence	0.000	UnitedHealth Group Incorporated		4
		00000	82-1019055				TeamUP Insurance Services, Inc.	CA	NI A	HealthMarkets Insurance Agency, Inc	Ownership	100.000	UnitedHealth Group Incorporated		
		00000					Tecnologías de Información en Salud S.A	CHL	NI A	Clínica Santa María S.A.	Ownership	50.000	UnitedHealth Group Incorporated		
		00000					Tecnologías de Información en Salud S.A.	CHL	NI A	Clínica Dávila y Servicios Médicos S.A	Ownership	50.000	UnitedHealth Group Incorporated		
		00000	00 0007044				Texas Health Craig Ranch Surgery Center, LLC	TV		TIP COA II A II	1	F4 F00			-
		00000	38-3897811				T	TX	NIA	THR-SCA Holdings, LLC	Influence	51.500	UnitedHealth Group Incorporated		5
		00000	80-0866449				Texas Health Flower Mound Orthopedic Surgery Center, LLC	TX	NI A	THR-SCA Holdings, LLC	Influence	51.000	UnitedHealth Group Incorporated		5
		00000					Texas Health Orthopedic Surgery Center	۱۸	NI A	Inn-sca nordings, LLC	. Infruence	51.000	Jonitednearth Group Incorporated		G
		00000	81-4977249				Alliance, LLC	TX	NIA	THR-SCA Holdings, LLC	Influence	51.000	UnitedHealth Group Incorporated		5
		00000	82-2296081				Texas Health Surgery Center Alliance, LLC	TX	NIA	THR-SCA Holdings, LLC	Influence	77.583	UnitedHealth Group Incorporated		5
		00000	82-1307876				Texas Health Surgery Center Arrance, LLC	TX	NI A	THR-SCA Holdings, LLC	Influence	52.900	UnitedHealth Group Incorporated		5
			02 1007070				Texas Health Surgery Center Las Colinas, LLC	17		THE CONTROLLINGS, LEG	- Initiadiloo		John touriour till di oup moorporatou		9
		00000	83-0781259				Toxas hourth ourgery contor Euc corrido, EEC	TX	NIA	THR-SCA Holdings, LLC	Influence	0.000	UnitedHealth Group Incorporated		5
						***************************************	Texas Health Surgery Center Preston Plaza,			, , , , , , , , , , , , ,			1		
		00000	20-3991622				LLC	TX	NI A	THR-SCA Holdings, LLC	Influence	53.048	UnitedHealth Group Incorporated		5
		00000	47-4425996				Texas Health Surgery Center Rockwall, LLC	TX	NI A	THR-SCA Holdings, LLC	Influence	51.000	UnitedHealth Group Incorporated		5
		00000					The Advisory Board (Chile) SpA	CHL	NI A	The Advisory Board Company	Ownership	100.000	UnitedHealth Group Incorporated		
		00000	52-1468699				The Advisory Board Company	DE	NI A	OptumInsight, Inc.	Ownership	100.000	UnitedHealth Group Incorporated		
0707	UnitedHealth Group Incorporated	61832	52-0676509				The Chesapeake Life Insurance Company	OK	IA	HealthMarkets Group, Inc.	Ownership	100.000	UnitedHealth Group Incorporated		
		00000	91-0214500				The Everett Clinic, PLLC	WA	NI A	Everett Physicians, Inc. P.S	Influence	0.000	.UnitedHealth Group Incorporated		5
							The Eye Surgery Center of the Carolinas, L.P.				1		l		_
		00000	20-5562797				Ti l · · · · ·	NC	NI A	Surgery Center of Southern Pines, LLC	Influence	46.000	UnitedHealth Group Incorporated		5
		00000	56-1970224				The Lewin Group, Inc.	NC	NIA	Optum Public Sector Solutions, Inc.	Ownership	100.000	UnitedHealth Group Incorporated	[
		00000					The Magan Medical Group	CA	NIA	DaVita Magan Management, Inc.	Ownership	50.000	UnitedHealth Group Incorporated	I	2
		00000	61-1409045				The Outpatient Surgery Center of Hilton Head, LLC	SC	NIA	SCA-Hilton Head, LLC	Ownership	50.000	United Health Group Incom-		2
		00000	0 1-1409045				The Polyclinic MSO, LLC	SC	NIA	Collaborative Care Holdings, LLC	Ownership		UnitedHealth Group Incorporated UnitedHealth Group Incorporated		2
		0000	1				The Polyclinic PLLC	WA	NIA	Polyclinic Holdings, P.C.	Influence		UnitedHealth Group Incorporated UnitedHealth Group Incorporated		5
		00000	72-1349755				The Surgery Center of Easton, L.P.	WA	NIA	Surgery Center of Easton, LLC	Influence	0.420	UnitedHealth Group Incorporated	1	5
		00000	63-1184215				The Surgical Center at Tenaya, L.P.	TN	NIA	Surgery Center of Summerlin, LLC	Influence	20.000	UnitedHealth Group Incorporated	1	5
		00000	06-1552689				The Surgical Center of Connecticut, LLC	CT	NIA	SCA-Main Street. LLC	Influence	20.000	UnitedHealth Group Incorporated		5
		2000		1			THE SURGICAL CENTER OF THE TREASURE COAST.						The same of the sa		
L		00000	37-1446353	l	l		L.L.C.	FL	NI A	SCA-St. Lucie, LLC	Ownership	51.000	UnitedHealth Group Incorporated	1	2
		00000	26-1479919				Thomas Johnson Surgery Center, LLC	MD	NIA	SCA-Frederick, LLC	Ownership	65.000	UnitedHealth Group Incorporated		2
		00000	77-0367271				Thousand Oaks Endoscopy Center, LLC	CA	NIA	Endoscopy Center Affiliates, Inc.	Ownership	99.000	UnitedHealth Group Incorporated		2
		00000	25-1825549				Three Rivers Holdings, Inc.	DE	NI A	AmeriChoice Corporation	Ownership	100.000	UnitedHealth Group Incorporated		
		00000	63-1194203				Three Rivers Surgical Care, L.P.	TN	NI A	Muskogee Surgical Investors, LLC	Ownership	72.530	UnitedHealth Group Incorporated		2
		00000	59-3143128				Tmesys, LLC	FL	NIA	PMSI Holdings, LLC	Ownership	100.000	UnitedHealth Group Incorporated		
]	Esho — Empresa de Serviços Hospitalares					
		00000	98-1287904				Topimagem Diagnóstico por Imagem Ltda	BRA	NI A	S.A	Ownership	89.000	_UnitedHealth Group Incorporated		2
		00000					Trails Edge Surgery Center, LLC	FL	NI A	SCA-Bonita Springs, LLC	Ownership	59.000	UnitedHealth Group Incorporated		2

						A - DL I AI	L OF INSURANC	/L I	IOLL	TING COMPAINT	SISILIVI				
1 2		3	4	5	6	7	8	9	10	11	12	13	14	15	16
											Type	If			
											of Control	Control			
											(Ownership,	is		Is an	
						No			Datation			-			
						Name of Securities		L .	Relation-		Board,	Owner-		SCA	
						Exchange		Domi-	ship		Management,	ship		Filing	
		NAIC				if Publicly Traded	Names of	ciliary	to		Attorney-in-Fact,	Provide		Re-	
Group		Company	ID	Federal		(U.Š. or	Parent, Subsidiaries	Loca-	Reporting	Directly Controlled by	Influence,	Percen-	Ultimate Controlling	quired?	•
Code Group Nam	ne	Code	Number	RSSD	CIK	International)	Or Affiliates	tion	Entity	(Name of Entity/Person)	Other)	tage	Entity(ies)/Person(s)	(Y/N)	*
0.0up .tu		00000	46-5482620	1.002	U t	to:::atio::ai/	Trauma Surgery Affiliates, LLC	TX	NIA	National Surgery Centers, LLC	Influence	49.000	UnitedHealth Group Incorporated	(1/11)	5
		00000	52-1431155				Travel Express Incorporated	MD	NIA	FrontierMEDEX. Inc.	Ownership.	100.000	UnitedHealth Group Incorporated		
		00000	32-1401100				Traver Express incorporated	IND	NI /	Treasure Valley Hospital Limited	Owner Sirip				
		0000Q	46-2613170				Traceure Valley Francis Dragartics 110	DE	NIA	Partnership	Influence	100.000	United to the Curry Incompared		_
			40-2013170				Treasure Valley Emerald Properties, LLC	UE	NI A	rai thership	Tri i uerice	100.000	UnitedHealth Group Incorporated		5
		00000	00 0500405				Treasure Valley Hospital Limited Partnership					40.075			-
		00000	33-0592165				T	ID	NI A	Surgical Health, LLC	Influence	40.375	UnitedHealth Group Incorporated		5
		00000	47-5088596				TriMed, LLC	UT	NI A	National MedTrans, LLC	Ownership	100.000	UnitedHealth Group Incorporated		
		00000	46-5530255				Trio Motion, LLC	DE	NI A	Savvysherpa, LLC	Ownership	100.000	UnitedHealth Group Incorporated		
								1		Surgical Center of Tuscaloosa Holdings, LLO	礼				1 _
		00000	63-0974161				Tuscaloosa Surgical Center, L.P.	AL	NI A		Influence	30.000	UnitedHealth Group Incorporated		5
		00000	94-3077084	.			U.S. Behavioral Health Plan, California	CA	IA	United Behavioral Health	Ownership	100.000	UnitedHealth Group Incorporated		
										UnitedHealth Group International Finance					
		00000	98-1388279				UHC Finance (Ireland) Unlimited Company	IRL	NI A	(Ireland) Unlimited Company	Ownership	100.000	UnitedHealth Group Incorporated		
		00000	41-1913059				UHC International Services, Inc.	DE	NI A	UnitedHealth Group Incorporated	Ownership.	100.000	UnitedHealth Group Incorporated		
		00000	95-2931460				UHC of California	CA	IA	United HealthCare Services, Inc.	Ownership	_100.000	UnitedHealth Group Incorporated		
										UnitedHealthcare Global Medical (UK)					
		00000	98-1103713				UHCG - FZE	ARE	NIA	Limited	Ownership	100.000	UnitedHealth Group Incorporated		
		00000	98-1372063				UHCG Holdings (Ireland) Limited	IRL	NI A	United HealthCare Services, Inc.	Ownership.	100.000	UnitedHealth Group Incorporated		
		00000	98-1372064				UHCG Services (Ireland) Limited	IRL	NIA	UHCG Holdings (Ireland) Limited	Ownership	100.000	UnitedHealth Group Incorporated		
		00000	30-13/2004				Olico Services (Trefaild) Limited			Polar II Fundo de Investimento em	Owner Sirrp		office diearth droup moorporated		
		00000	98-1122490				UHG Brasil Participações S.A	BRA	NIA		Ownership	100.000	UnitedHealth Group Incorporated		
		00000						DE	NIA	Participações Multiestrategia	Owner ship				
			41-1921008				UHIC Holdings, Inc.			United HealthCare Services, Inc.	- · · · · · · · · · · · · · · · · · · ·	100.000	UnitedHealth Group Incorporated		
		00000	75-2922396				UICI Funding Corp. 2	DE	NI A	HealthMarkets, LLC	Ownership	100.000	UnitedHealth Group Incorporated		
			39-1995276				UMR, Inc.	DE	NIA	United HealthCare Services, Inc.	Ownership	100.000	UnitedHealth Group Incorporated		
		00000	98-1444648				Unidad Médica Diagnóstico S.A	COL	NI A	Colmedica Medicina Prepagada	Ownership	92.380	UnitedHealth Group Incorporated		2
		00000	98-1444648				Unidad Médica Diagnóstico S.A.	COL	NI A	Banmédica Colombia SpA	Ownership	7.619	UnitedHealth Group Incorporated		2
0707 UnitedHealth Group Incorp	porated	91529	52-1996029				Unimerica Insurance Company	WI	IA	OptumHealth Holdings, LLC	Ownership	100.000	UnitedHealth Group Incorporated		
							Unimerica Life Insurance Company of New York								
0707 UnitedHealth Group Incorp	porated	11596	01-0637149					NY	IA	UnitedHealthcare Insurance Company	Ownership	100.000	UnitedHealth Group Incorporated		
		00000	25-1877716				Unison Administrative Services, LLC	PA	NI A	Three Rivers Holdings, Inc.	Ownership	100.000	UnitedHealth Group Incorporated		
			20-5917714				Unison Health Plan of Delaware, Inc	DE		Three Rivers Holdings, Inc.	Ownership	100.000	UnitedHealth Group Incorporated		
		00000	94-2649097				United Behavioral Health	CA	NI A	OptumHealth Holdings, LLC	Ownership	100.000	UnitedHealth Group Incorporated		
							United Behavioral Health of New York, I.P.A.								
		00000	41-1868911			l	Inc.	NY	NI A	United Behavioral Health	Ownership	100.000	UnitedHealth Group Incorporated		
		00000	75-2583080				United Group Reinsurance, Inc.	TCA	NI A	HealthMarkets, LLC	Ownership.	100.000	UnitedHealth Group Incorporated		
		00000	41-1941615				United Health Foundation	MN	NIA	UnitedHealth Group Incorporated	Ownership	100.000	UnitedHealth Group Incorporated		
		00000	41-1289245	3410132			United HealthCare Services, Inc.	MN	UDP	UnitedHealth Group Incorporated	Ownership.	100.000	UnitedHealth Group Incorporated		1
		00000	75-2601147				United Management Services, Inc.	NY	NI A	HealthMarkets. LLC	Ownership	100.000	UnitedHealth Group Incorporated		
			2 2001177				United Management Services, Inc.				0or orr p				1
		00000	30-0318238				Inc.	NY	NIA	OptumHealth Care Solutions, LLC	Ownership	100.000	UnitedHealth Group Incorporated		
		00000	01-0538317				UnitedHealth Advisors, LLC	ME	NIA	United HealthCare Services, Inc.	Owner ship	100.000	UnitedHealth Group Incorporated		1
		00000	84-3188598				UnitedHealth Group Finance Inc.	NE	NIA			100.000			
				1005044	0000704700					Bordeaux (Barbados) Holdings III, SRL	Ownership		UnitedHealth Group Incorporated		
		00000	41-1321939	4665014	0000731766		UnitedHealth Group Incorporated	DE	UIP	Self	Ownership	0.000	UnitedHealth Group Incorporated		2
		00000	00 440047			1	UnitedHealth Group International Finance	101				400.000			
		00000	98-1422474				(Ireland) Unlimited Company	IRL	NI A	UnitedHealthcare Europe S.á r.l.	Ownership	100.000	UnitedHealth Group Incorporated		
								1		UnitedHealth Group International Holdings	1				1
		00000	98-1079826				UnitedHealth Group International GP	CYM	NI A	Inc	Ownership	100.000	UnitedHealth Group Incorporated		
							UnitedHealth Group International Holdings I								
		00000	84-3175714				Inc	DE	NI A	UnitedHealth Group Incorporated	Ownership	100.000	UnitedHealth Group Incorporated		
				1						UnitedHealth Group International Holdings	· · · · · · · · · · · · · · · · · · ·			1	1
		00000	98-1080118			1	UnitedHealth Group International L.P.	CYM	NI A	Inc.	Ownership	100.000	UnitedHealth Group Incorporated		1
		00000	46-3311984				UnitedHealth Group Ventures, LLC	DE	NI A	UnitedHealth Group Incorporated	Ownership.	100.000	UnitedHealth Group Incorporated		1
			41-1917398				UnitedHealth International, Inc.	DE	NIA	UnitedHealth Group Incorporated	Ownership	100.000	UnitedHealth Group Incorporated		1
			080/181 -1 				om teunearth miternational, mc.	JVE	N I N	Jointennearth Group Hicorporated	nmigigith		omiteumearth droup incorporated		

				PA		A - DE I AI	L OF INSURANC	,C [JOLL	ING COMPANT	SISIEIVI				
1	2	3	4	5	6	7	8	9	10	11	12	13	14	15	16
											Type	If			
											of Control	Control			
											(Ownership,	is		ls an	
						Name of Securities			Relation-		Board,	Owner-		SCA	
						Exchange		Domi-	ship		Management,	ship		Filing	
		NAIC					Names of	_	- 1						
		NAIC	ID.	F		if Publicly Traded	Names of	ciliary	to	Discoult Construit of the	Attorney-in-Fact,	Provide	LUC t - O t UC	Re-	
Group	O a service	Company	ID.	Federal	0114	(U.S. or	Parent, Subsidiaries	Loca-	Reporting	Directly Controlled by	Influence,	Percen-	Ultimate Controlling	quired?	
Code	Group Name	Code	Number	RSSD	CIK	International)	Or Affiliates	tion	Entity	(Name of Entity/Person)	Other)	tage	Entity(ies)/Person(s)	(Y/N)	*
							UnitedHealth Military & Veterans Services,							ļ ļ	
		00000	26-2574977				LLC	DE	NI A	United HealthCare Services, Inc.	Ownership	100.000	UnitedHealth Group Incorporated		
		00000	98-0559902				UnitedHealth UK Limited	GBR	NI A	Optum Solutions UK Holdings Limited	Ownership	100.000	UnitedHealth Group Incorporated		
0707	UnitedHealth Group Incorporated	95174	33-0115163				UnitedHealthcare Benefits of Texas, Inc	TX	IA	United HealthCare Services, Inc	Ownership	100.000	UnitedHealth Group Incorporated		
			47 0004444				UnitedHealthcare Benefits Plan of California					400.000			
		00000	47-3221444					CA	IA	United HealthCare Services, Inc.	Ownership	100.000	UnitedHealth Group Incorporated		
		00000	40 4040775				UnitedHealthcare Community Plan of	04	1.6		0 1:	400.000			
		00000	46-4348775				California, Inc.	CA	I A	United HealthCare Services, Inc.	Ownership	100.000	UnitedHealth Group Incorporated		
0707		40400	00 0000074				UnitedHealthcare Community Plan of Georgia,	0.4	1.6	4 :01 : 0 4:		400.000			
0707	UnitedHealth Group Incorporated	13168	26-2688274				Inc.	GA	I A	AmeriChoice Corporation	Ownership	100.000	UnitedHealth Group Incorporated		
0707		40000	50 0454400				UnitedHealthcare Community Plan of Ohio, Inc.	011	1.6	T. D	0 1:	400.000			
0707	UnitedHealth Group Incorporated	12323	56-2451429					OH	IA	Three Rivers Holdings, Inc.	Ownership	100.000	UnitedHealth Group Incorporated		
0707	Ille i A call to a labor Construction of the call	11141	91-2008361				UnitedHealthcare Community Plan of Texas,	TX	1.4	0	Ownership	100.000	Halifard Inc. I Ale Const. Inc. on And		
0707	UnitedHealth Group Incorporated							MI	IA	Ovations, Inc.			UnitedHealth Group Incorporated		
0707	UnitedHealth Group Incorporated	95467	38-3204052				UnitedHealthcare Community Plan, Inc.	MI	IA	AmeriChoice Corporation	Ownership	100.000	UnitedHealth Group Incorporated		
		00000	98-1200034				UnitedHealthcare Consulting & Assistance	CHN	NIA	UnitedHealthcare International I B.V	Ownership	100.000	UnitedHealth Group Incorporated		
		00000	90-1200034				Service (Beijing) Co., Ltd		NI A	UnitedHealthcare International VI S.à r.l.	. Owner Strip	100.000	Onitednearth Group Incorporated		
		00000	98-1199879				UnitedHealthcare Europe S.á r.l	LUX	NIA	Unitedhearthcare international vi 5.a i.i.	Ownership	100.000	United to the Cray - Incorporated		
		00000	98-1104429				UnitedHealthcare Global Canada Limited	CAN	NIA	UnitedHealthcare International I B.V.	Ownership	100.000	UnitedHealth Group Incorporated UnitedHealth Group Incorporated		
		90000	90-1104429				UnitedHealthcare Global Medical (UK) Limited	UAIN	NI A	Uniteunearthcare international i b.v.	. Owner Sirrp	100.000	On teunearth Group incorporated		
		00000	98-1029201				Unitedhearthcare Grobal Medical (OK) Limited	GBR	NIA	UnitedHealthcare International I B.V.	Ownership	100.000	UnitedHealth Group Incorporated		
		00000	98-1029201				UnitedHealthcare India Private Limited	IND	NIA	OptumHealth International B.V.	Ownership	99.999	UnitedHealth Group Incorporated		
		00000	98-1099116				UnitedHealthcare India Private Limited	IND	NIA	UnitedHealth International, Inc.	Ownership	0.001	UnitedHealth Group Incorporated		
0707	UnitedHealth Group Incorporated	79413	36-2739571				UnitedHealthcare Insurance Company	CT	IA	UHIC Holdings, Inc.	Ownership	100.000	UnitedHealth Group Incorporated		
1010	officeriearth droup incorporated		. 30-2/333/1				UnitedHealthcare Insurance Company of	01		diffe floratings, flic.	Owner Sirrp	100.000	Jointed learth droup moorporated		
0707	UnitedHealth Group Incorporated	60318	36-3800349				Illinois	IL	14	UnitedHealthcare Insurance Company	Ownership	100.000	UnitedHealth Group Incorporated		
1010	officeriearth droup incorporated	01 000 10					UnitedHealthcare Insurance Company of New	L		offited leaf theare misurance company	Owner Sirr p	100.000	Jointed learth droup moorporated		
0707	UnitedHealth Group Incorporated	60093	11-3283886				York	NY	14	UnitedHealthcare Insurance Company	Ownership	100.000	UnitedHealth Group Incorporated		
	on tealearth aroup meorporated		. 11 0200000				UnitedHealthcare Insurance Company of the			UnitedHealthcare Services Company of the	owner ann p		on tourcartif aroup moorporated		
0707	UnitedHealth Group Incorporated	12231	20-1902768				River Valley	IL	14	River Valley, Inc.	Ownership	100.000	UnitedHealth Group Incorporated		
	on tourisatin aroup moorporatou		. 20 1002100				UnitedHealthcare Insurance Designated			Tirror varioy, mo.	owner our p		on toursal aloup moorpolated		
		00000	98-1372065				Activity Company	IRL	IA	UHCG Holdings (Ireland) Limited	Ownership	100.000	UnitedHealth Group Incorporated		
0707	UnitedHealth Group Incorporated	00000	86-0618309				UnitedHealthcare Integrated Services, Inc	AZ	IA	Ovations, Inc.	Ownership	_100.000	UnitedHealth Group Incorporated		
		00000	41-1988797				UnitedHealthcare International Asia, LLC	DE	NI A	UnitedHealth Group Incorporated	Ownership.	100.000	UnitedHealth Group Incorporated	.	[
										UnitedHealth Group International Holdings I					
		00000	98-1100512				UnitedHealthcare International I B.V.	NLD	NI A	Inc.	Ownership	100.000	UnitedHealth Group Incorporated	. []	<u> </u>
		00000	98-1079459				UnitedHealthcare International II S.á r.l	LUX	NI A	UnitedHealthcare Europe S.á r.l.	Ownership	100.000	UnitedHealth Group Incorporated		
		00000	98-1340853				UnitedHealthcare International III B.V.	NLD	NIA	UnitedHealthcare Europe S.á r.l.	Ownership	100.000	UnitedHealth Group Incorporated		
		00000	98-1077436				UnitedHealthcare International III S.á r.l.	LUX	NI A	Optum Services (Ireland) Limited	Ownership	100.000	UnitedHealth Group Incorporated	. []	<u> </u>
		00000	98-1372054				UnitedHealthcare International IV B.V.	NLD	NI A	OptumHealth International B.V.	Ownership	100.000	UnitedHealth Group Incorporated		
									1	UnitedHealthcare International VIII S.à				1	
		00000	98-1080926				UnitedHealthcare International IV S.á r.l	LUX	NI A	r.l	Ownership	100.000	UnitedHealth Group Incorporated		
		00000	98-1372058				UnitedHealthcare International VI S.à r.l	LUX	NI A	UnitedHealth Group International L.P	Ownership	100.000	UnitedHealth Group Incorporated	.	
		00000	98-1372060				UnitedHealthcare International VII S.à r.I	LUX	NIA	UHC Finance (Ireland) Unlimited Company	Ownership	100.000	UnitedHealth Group Incorporated		
							UnitedHealthcare International VIII S.à r.I.		1						
		00000	98-1372062					LUX	NI A	UnitedHealthcare International X S.à r.l	Ownership	100.000	UnitedHealth Group Incorporated		
									1	UnitedHealthcare International III S.á r.l.				1	
		00000					UnitedHealthcare International X S.à r.l	LUX	NIA		Ownership	100.000	UnitedHealth Group Incorporated		
0707	UnitedHealth Group Incorporated	97179	86-0207231				UnitedHealthcare Life Insurance Company	WI	IA	Golden Rule Financial Corporation	Ownership	100.000	UnitedHealth Group Incorporated		
0707	UnitedHealth Group Incorporated	95784	63-0899562				UnitedHealthcare of Alabama, Inc	AL	IA	UnitedHealthcare, Inc.	Ownership	100.000	UnitedHealth Group Incorporated		
0707	UnitedHealth Group Incorporated	96016	86-0507074				UnitedHealthcare of Arizona, Inc.	AZ	IA	UnitedHealthcare, Inc.	Ownership	100.000	UnitedHealth Group Incorporated	.	
0707	UnitedHealth Group Incorporated	95446	63-1036819				UnitedHealthcare of Arkansas, Inc.	AR	IIA	UnitedHealthcare, Inc.	Ownership	100.000	UnitedHealth Group Incorporated	.	
0707	UnitedHealth Group Incorporated	95090	84-1004639				UnitedHealthcare of Colorado, Inc	CO	IA	UnitedHealthcare, Inc.	Ownership	100.000	UnitedHealth Group Incorporated		

				PA	KI 17	4 - DE I AI	L OF INSURANC	→ □ Γ	JOLD	ING COMPAINT	SISIEW				
1	2	3	4	5	6	7	8	9	10	11	12	13	14	15	16
											Type	If			
											of Control	Control			
											(Ownership,	is		ls an	
						Name of Securities			Relation-		Board,	Owner-		SCA	
						Exchange		Domi-	ship		Management,	ship		Filina	
		NAIC				if Publicly Traded	Names of	ciliary	to		Attorney-in-Fact,	Provide		Re-	
Group		Company	ID	Federal		(U.S. or	Parent, Subsidiaries	Loca-	Reporting	Directly Controlled by	Influence,	Percen-	Ultimate Controlling	quired?	
Code	Group Name	Code	Number	RSSD	CIK	International)	Or Affiliates	tion	Entity	(Name of Entity/Person)	Other)	tage	Entity(ies)/Person(s)	(Y/N)	*
0707	UnitedHealth Group Incorporated	95264	59-1293865	NOOD	Oiix	international)	UnitedHealthcare of Florida, Inc.	FL	IA	UnitedHealthcare. Inc.	Ownership	100.000	UnitedHealth Group Incorporated	(1/14)	+
0707	UnitedHealth Group Incorporated	95850	58-1653544				UnitedHealthcare of Georgia, Inc.	GA	IA	UnitedHealthcare, Inc.	Ownership	100.000	UnitedHealth Group Incorporated		1
0707	UnitedHealth Group Incorporated	95776	36-3280214				UnitedHealthcare of Illinois, Inc.	IL.	IA	UnitedHealthcare, Inc.	Ownership	100.000	UnitedHealth Group Incorporated		
0707	UnitedHealth Group Incorporated	96644	62-1240316				UnitedHealthcare of Kentucky, Ltd.	KY	IA	United HealthCare Services, Inc.	Influence	94.170	UnitedHealth Group Incorporated		5
		00000	62-1240316				UnitedHealthcare of Kentucky, Ltd.	KY	IA	UnitedHealthcare, Inc.	Influence	5.830	UnitedHealth Group Incorporated		5
0707	UnitedHealth Group Incorporated	95833	72-1074008				UnitedHealthcare of Louisiana, Inc	LA	IA	UnitedHealthcare, Inc.	Ownership	100.000	UnitedHealth Group Incorporated		
0707	UnitedHealth Group Incorporated	95716	63-1036817				UnitedHealthcare of Mississippi, Inc.	MS	IA	UnitedHealthcare, Inc.	Ownership	100.000	UnitedHealth Group Incorporated		
0707	UnitedHealth Group Incorporated	95149	05-0413469				UnitedHealthcare of New England, Inc	RI	RE	United HealthCare Services, Inc.	Ownership	100.000	UnitedHealth Group Incorporated		
0707	UnitedHealth Group Incorporated	13214	26-2697886				UnitedHealthcare of New Mexico, Inc.	NM	IA	UnitedHealthcare Insurance Company	Ownership	100.000	UnitedHealth Group Incorporated		
0707	UnitedHealth Group Incorporated	95085	06-1172891				UnitedHealthcare of New York, Inc.	NY	IA	AmeriChoice Corporation	Ownership	100.000	UnitedHealth Group Incorporated		
0707	UnitedHealth Group Incorporated	95103 95186	56-1461010				UnitedHealthcare of North Carolina, Inc.	NC	IAIA	UnitedHealthcare, Inc.	Ownership	100.000	UnitedHealth Group Incorporated		
0707	UnitedHealth Group Incorporated	95186	31-1142815 33-0115166				UnitedHealthcare of Ohio, Inc	0H	IAIA	United HealthCare Services, Inc United HealthCare Services, Inc	Ownership	100.000	UnitedHealth Group Incorporated UnitedHealth Group Incorporated		
0707	UnitedHealth Group Incorporated UnitedHealth Group Incorporated	95893	93-0938819				UnitedHealthcare of Oregon, Inc.	OR	I A	United HealthCare Services, Inc	Ownership	100.000	UnitedHealth Group Incorporated		·
0707	UnitedHealth Group Incorporated	95220	25-1756858				UnitedHealthcare of Pennsylvania, Inc.	PA	IA	Three Rivers Holdings, Inc.	Ownership	100.000	UnitedHealth Group Incorporated		
0707	UnitedHealth Group Incorporated	95765	95-3939697				UnitedHealthcare of Texas, Inc.	TX	I A	UnitedHealthcare, Inc.	Ownership	100.000	UnitedHealth Group Incorporated		
0707	UnitedHealth Group Incorporated	95025	52-1130183				UnitedHealthcare of the Mid-Atlantic, Inc.	MD	ΙΔ	UnitedHealthcare, Inc.	Ownership	100.000	UnitedHealth Group Incorporated		
0707	UnitedHealth Group Incorporated	95591	47-0676824				UnitedHealthcare of the Midlands, Inc.	NE	IA	UnitedHealthcare, Inc.	Ownership	100.000	UnitedHealth Group Incorporated		1
0707	UnitedHealth Group Incorporated	96385	43-1361841				UnitedHealthcare of the Midwest, Inc.	MO	IA	UnitedHealthcare, Inc.	Ownership	100.000	UnitedHealth Group Incorporated		
0707	UnitedHealth Group Incorporated	95501	41-1488563				UnitedHealthcare of Utah, Inc.	UT	IA	UnitedHealthcare, Inc.	Ownership	100.000	UnitedHealth Group Incorporated		
0707	UnitedHealth Group Incorporated	48038	91-1312551				UnitedHealthcare of Washington, Inc	WA	IA	United HealthCare Services, Inc	Ownership	100.000	UnitedHealth Group Incorporated		
0707	UnitedHealth Group Incorporated	95710	39-1555888				UnitedHealthcare of Wisconsin, Inc.	WI	IA	UnitedHealthcare, Inc.	Ownership	100.000	UnitedHealth Group Incorporated		
							UnitedHealthcare Plan of the River Valley,			UnitedHealthcare Services Company of the					
0707	UnitedHealth Group Incorporated	95378	36-3379945				Inc.	IL	IA	River Valley, Inc.	Ownership	100.000	UnitedHealth Group Incorporated		
		00000	47-0854646				UnitedHealthcare Service LLC	DE	NI A	UnitedHealthcare Insurance Company	Ownership	100.000	UnitedHealth Group Incorporated		
		00000	00 0055440				UnitedHealthcare Services Company of the	DE	N. I. A.			400 000			
		00000	36-3355110				River Valley, Inc.	DE	NI A NI A	UnitedHealthcare, Inc.	Ownership	100.000	UnitedHealth Group Incorporated		
		00000	01-0518346				UnitedHealthcare Specialty Benefits, LLC UnitedHealthcare, Inc	ME	NIA	Specialty Benefits, LLC	Ownership	100.000	UnitedHealth Group Incorporated UnitedHealth Group Incorporated		
		00000	26-4219191				UpFront Insurance Agency, LLC	MN	NIA	Savvvsherpa, LLC	Ownership	100.000	UnitedHealth Group Incorporated		
		00000	20 4213131				Upland Holdings, LLC	CA	NIA	NSC Upland, LLC	Ownership.	58.990	UnitedHealth Group Incorporated		2
		00000	33-0812827				Upland Outpatient Surgical Center, L.P.	CA	NIA	NSC Upland, LLC	Ownership	51.000	UnitedHealth Group Incorporated		2
		00000	26-0382877				Urgent Care Holdings, Inc.	DE	NI A	Optum Clinics Intermediate Holdings. Inc.	Ownership	100.000	UnitedHealth Group Incorporated		
		00000	26-3667220				Urgent Care MSO, LLC	DE	NI A	Urgent Care Holdings, Inc.	Ownership	100.000	UnitedHealth Group Incorporated		
		00000	82-2400620				Urgent Care New York, P.C.	NY	NI A	Physician(s) owned	Influence	0.000	UnitedHealth Group Incorporated		4
		00000	75-2613230				Urology Associates of North Texas, P.L.L.C.	TX	NI A	USMD Affiliated Services	Ownership	100.000	UnitedHealth Group Incorporated		l
		00000	75-2613230				Urology Associates of North Texas, P.L.L.C.	TX	NI A	USMD Affiliated Services	Influence	100.000	UnitedHealth Group Incorporated		5
ļ		00000	ļ				USHEALTH Academy, Inc.	TX	NI A	USHEALTH Group, Inc.	Influence	100.000	UnitedHealth Group Incorporated		5
		00000	+				USHEALTH Administrators, LLC	DE	NI A	USHEALTH Group, Inc.	Influence	100.000	UnitedHealth Group Incorporated		5
		00000					USHEALTH Career Agency, Inc.	DE	NIA NIA	USHEALTH Group, Inc.	Influence	100.000	UnitedHealth Group Incorporated		5
		00000	20-8048861				USHEALTH Funding, IncUSMD Administrative Services, L.L.C	TX	NIA	USMD Inc.	Ownership	100.000	UnitedHealth Group Incorporated UnitedHealth Group Incorporated		5
		00000	27-2956222				USMD Affiliated Services	TX	NIA	USMD Inc.	Ownership	100.000	UnitedHealth Group Incorporated		1
		00000	27-2866866				USMD Holdings. Inc.	DE	NIA	WellMed Medical Management, Inc.	Ownership	100.000	UnitedHealth Group Incorporated		
		00000	20-8050318				USMD Inc.	TX	NIA	USMD Holdings, Inc.	Ownership	100.000	UnitedHealth Group Incorporated		
		00000	73-1662757				USMD of Arlington GP, L.L.C.	TX	NI A	Mat-Rx Development, L.L.C.	Influence	0.000	UnitedHealth Group Incorporated		5
		00000	35-2446102				USMD PPM, LLC	TX	NI A	USMD Inc.	Ownership	100.000	UnitedHealth Group Incorporated		
		00000	63-1182191				Valley Hospital, L.L.C.	WA	NI A	Surgery Center of Spokane, LLC	Ownership	50.000	UnitedHealth Group Incorporated		2
		00000	87-0757396				Valley Physicians Network, Inc.	CA	NI A	PrimeCare Medical Network, Inc.	Ownership	100.000	UnitedHealth Group Incorporated		
		00000	81-4629242				VERTA MANAGEMENT SERVICES, LLC	DE	NI A	SCA-VERTA, LLC	Ownership	50.000	UnitedHealth Group Incorporated		2
		00000	98-1444067				Vida Tres Internacional S.A	CHL	NI A	Banmédica S.A.	Ownership	100.000	UnitedHealth Group Incorporated		
		00000	. 98–1443076				Vidaintegra S.A.	CHL	NI A	Banmédica S.A.	Ownership	100.000	UnitedHealth Group Incorporated		
		00000	ł				Virtual Therapeutics Corporation	DE	NI A	United HealthCare Services, Inc.	Influence	33.000	UnitedHealth Group Incorporated		د
		00000					Vivify Health Canada, Inc.	CAN	NI A	Vivify Health, Inc	Ownership	100.000	UnitedHealth Group Incorporated		

SCHEDULE Y

1	2	3	4	5	6	7	8	9	10	11	12	13	14	15	16
											Type	If			
											of Control	Control			
											(Ownership,	is		ls an	
						Name of Securities			Relation-		Board.	Owner-		SCA	
						Exchange		Domi-	ship		Management,	ship		Filing	
		NAIC				if Publicly Traded	Names of	ciliary	to		Attorney-in-Fact,	Provide		Re-	
Group		Company	ID	Federal		(U.S. or	Parent, Subsidiaries	Loca-	Reporting	Directly Controlled by	Influence.	Percen-	Ultimate Controlling	quired?	,
Code	Group Name	Code	Number	RSSD	CIK	International)	Or Affiliates	tion	Entity	(Name of Entity/Person)	Other)	tage	Entity(ies)/Person(s)	(Y/N)	*
Code	Group Name	00000	Number	ROOD	CIN	international)	Vivify Health, Inc.	DE	NIA	OptumHealth Care Solutions, LLC	Ownership		UnitedHealth Group Incorporated	(1/IN)	+
			36-3469841				Wauwatosa Outpatient Surgery Center, LLC	DE		Surgery Centers-West Holdings, LLC	Ownership		UnitedHealth Group Incorporated		
		00000	30-3409041				Wauwatosa Surgery Center, Limited Partnership		NI A	Surgery Centers-West Hordings, LLC	Owner Strip	100.000	Unitednearth Group Incorporated		
		00000	36-3469839				mauwatosa surgery center, Limiteu Farthership	WI	NIA	Wauwatosa Outpatient Surgery Center, LLC	Ownership	51.000	UnitedHealth Group Incorporated		2
			20-5429310				Wayland Square Surgicare Acquisition, L.P.			Wayland Square Surgicare GP, Inc.	Ownership		UnitedHealth Group Incorporated		2
			75-2500274				Wayland Square Surgicare GP, Inc.	RI		Surgery Center Holding, LLC	Ownership		UnitedHealth Group Incorporated	-	
			46-2854394				Waypoint Minnesota PC	MN		Physician(s) owned	Influence		UnitedHealth Group Incorporated	-	4
		00000	10 2001001				WebInsure Benefits. LLC	DE	NIA	hCentive. Inc.	Ownership.		UnitedHealth Group Incorporated		
			74-2574229				WellMed Medical Group, P.A.	TX		Physician(s) owned	Influence		UnitedHealth Group Incorporated		4
			74-2797745				WellMed Medical Management of Florida, Inc.	FL		WellMed Medical Management, Inc.	Ownership.		UnitedHealth Group Incorporated		
			74-2786364				WellMed Medical Management, Inc.	TX		Collaborative Care Holdings, LLC	Ownership		UnitedHealth Group Incorporated		2
			35-2314192				WellMed Network of Florida, Inc.	TX		WellMed Networks, Inc.	Influence		UnitedHealth Group Incorporated		5
			74-2889447				WellMed Networks. Inc.	TX	NIA	Physician(s) owned	Influence		UnitedHealth Group Incorporated		4
			92-0183013				WellMed of Las Cruces. Inc.	TX	NIA	WellMed Networks, Inc.	Influence		UnitedHealth Group Incorporated		5
			27-2809113				West Coast Endoscopy Holdings, LLC	DE	NI A	SCA Surgery Holdings, LLC	Ownership		UnitedHealth Group Incorporated		
							Western Connecticut Orthopedic Surgical			, , , , , , , , , , , , , , , , , , ,	,				
		0000Ω	06-1521999				Center, LLC	CT	NI A	SCA-Western Connecticut, LLC	Ownership	61.380	UnitedHealth Group Incorporated		2
		00000	45-0636596				WESTMED Practice Partners LLC	DE	NI A	Collaborative Care Holdings, LLC	Ownership	100.000	UnitedHealth Group Incorporated		
			83-3608739				WillowB Labs LLC	DE	NI A	OptumRx, Inc.	Ownership		UnitedHealth Group Incorporated		
		00000					Wilmington ASC, LLC	NC	NI A	SCA-Wilmington, LLC	Ownership	100.000	UnitedHealth Group Incorporated		
			27-4816583				Wilson Creek Surgical Center, LLC	TX	NI A	THR-SCA Holdings, LLC	Influence		UnitedHealth Group Incorporated		5
			46-5548304				Winchester Endoscopy, LLC	IL		SCA-Winchester, LLC	Ownership		UnitedHealth Group Incorporated		2
			62-1525776				Winter Park Surgery Center, L.P.	TN	NI A	Winter Park, LLC	Influence		UnitedHealth Group Incorporated	.	5
			62-1525776				Winter Park Surgery Center, L.P.	TN	NI A	SCA-Winter Park, Inc.	Influence		UnitedHealth Group Incorporated		5
			62-1587564				Winter Park, LLC	TN	NI A		Ownership		UnitedHealth Group Incorporated		2
			45-2158334				WND Medical, PLLC	TX		WellMed Networks, Inc.	Influence		UnitedHealth Group Incorporated		5
			52-2102846				XLHealth Corporation	MD	NI A	United HealthCare Services, Inc.	Ownership		UnitedHealth Group Incorporated	-	
			98-1107695				XLHealth Corporation India Private Limited	IND	NI A	XLHealth Corporation	Ownership		UnitedHealth Group Incorporated	-	
			98-1107695				XLHealth Corporation India Private Limited	IND	NI A	UnitedHealth International, Inc.	Ownership		UnitedHealth Group Incorporated	-	
			46-3537245				XLHome Michigan, P.C.	MI	NI A	Physician(s) owned	Influence		UnitedHealth Group Incorporated	-	4
			45-5530241				XLHome Northeast, P.C.	NJ		Physician(s) owned	Influence		UnitedHealth Group Incorporated	-	4
			46-2931689				XLHome Oklahoma, Inc.	OK		Physician(s) owned	Influence		UnitedHealth Group Incorporated	-	4
		00000	27-3543997				XLHome, P.C.	MD	NI A	Physician(s) owned	Influence	0.000	UnitedHealth Group Incorporated		4
		00000	44 0704040	1			Your Health Options Insurance Services, Inc.			2		400 000	l		
		00000	11-3764012					CA	NI A	PrimeCare Medical Network, Inc.	Ownership	100.000	UnitedHealth Group Incorporated		
				1	1	ĺ		1						1	

Asterisk	Explanation
1 TBD - Majority and/or Minority	or additional shareholder information will be disclosed in a future reporting period.
2 The remaining percentage is own	ned by either: 1) non-affiliated entity(ies), 2) external shareholders, 3) outside investors or 4) multiple sources.
3 Currently undergoing a liquidat	tion procedure
4 Represents a physician or physi	icians' owned entity, where the entity is deemed to be influenced by the ultimate owner.
5	tity (with respect to the ultimate owner), where the ultimate owner is deemed to have influence over the entity.

SUPPLEMENTAL EXHIBITS AND SCHEDULES INTERROGATORIES

The following supplemental reports are required to be filed as part of your statement filing. However, in the event that your company does not transact the type of business for which the special report must be filed, your response of NO to the specific interrogatory will be accepted in lieu of filing a "NONE" report and a bar code will be printed below. If the supplement is required of your company but is not being filed for whatever reason enter SEE EXPLANATION and provide an explanation following the interrogatory questions.

			Response
1.	Will the Medicare Part D Coverage Supplement be filed with the state of domicile and the NAIC with this s	statement?	NO
	Explanation:		
1.	No business written		
1.	Bar Code: Medicare Part D Coverage Supplement [Document Identifier 365]		

OVERFLOW PAGE FOR WRITE-INS

SCHEDULE A - VERIFICATION

Real Estate

	i teal Estate		
		1	2
			Prior Year Ended
		Year to Date	December 31
1.	Book/adjusted carrying value, December 31 of prior year		
2.	Cost of acquired:		
	2.1 Actual cost at time of acquisition		
	2.2 Additional investment made after acquisition		
3.	Current year change in encumbrances		
4.	Total gain (loss) on disposals		
5.	Deduct amounts received on disposals		
6.	Total foreign exchange change in book/adjusted rying		
7.	Deduct current year's other than temporary impairment recegnized		
8.	Deduct current year's depreciation		
9.	Book/adjusted carrying value at the end of current period (Lines 1+2+3+4-5+6-7-8)		
10.	Deduct total nonadmitted amounts		
11.	Statement value at end of current period (Line 9 minus Line 10)		

SCHEDULE B - VERIFICATION

Mortgage Loans

	Mortgage Loans	ı	1
		1	2
			Prior Year Ended
		Year to Date	December 31
1.	Book value/recorded investment excluding accrued interest, December 31 of prior year		
2.	Cost of acquired:		
	2.1 Actual cost at time of acquisition		
	2.2 Additional investment made after acquisition		
3.	Capitalized deferred interest and other		
4.	Accrual of discount		
5.	Unrealized valuation increase (decrease)		
6.	Total gain (loss) on disposals		
7.	Deduct amounts received on disposals		
8.	Deduct amortization of premium and mortgage in lest plantage and mitmed sees		
9.	Total foreign exchange change in book value/receded investment exchange accrued interest		
10.	Deduct current year's other than temporary impairment recognized		
11.	Book value/recorded investment excluding accrued interest at end of current period (Lines 1+2+3+4+5+6-7-8+9-10)		
12.	Total valuation allowance		
13.	Subtotal (Line 11 plus Line 12)		
14.	Deduct total nonadmitted amounts		
15.	Statement value at end of current period (Line 13 minus Line 14)		

SCHEDULE BA - VERIFICATION

Other Long-Term Invested Assets

		1	2
			Prior Year Ended
		Year to Date	December 31
1.	Book/adjusted carrying value, December 31 of prior year		
2.	Cost of acquired:		
	2.1 Actual cost at time of acquisition		
	2.2 Additional investment made after acquisition		
3.	Capitalized deferred interest and other		
4.	Accrual of discount		
5.	Unrealized valuation increase (decrease)		
6.	Total gain (loss) on disposals		
7.	Deduct amounts received on disposals		
8.	Deduct amortization of premium and depreciation		
9.	Total foreign exchange change in book/adjusted carrying value		
10.	Deduct current year's other than temporary impairment recognized		
11.	Book/adjusted carrying value at end of current period (Lines 1+2+3+4+5+6-7-8+9-10)		
12.	Deduct total nonadmitted amounts		
13.	Statement value at end of current period (Line 11 minus Line 12)		

SCHEDULE D - VERIFICATION

Bonds and Stocks

		1	2
			Prior Year Ended
		Year to Date	December 31
1.	Book/adjusted carrying value of bonds and stocks, December 31 of prior year	226,548,291	262,839,721
2.	Cost of bonds and stocks acquired	1,059,848,681	1, 193, 741, 696
3.	Accrual of discount	73,822	94,503
4.	Unrealized valuation increase (decrease)	71,277	99,232
5.	Total gain (loss) on disposals	430,648	364
6.	Deduct consideration for bonds and stocks disposed of	1,047,580,114	1,229,237,776
7.	Deduct amortization of premium	782,654	988,759
8.	Total foreign exchange change in book/adjusted carrying value		
9.	Deduct current year's other than temporary impairment recognized		690
10.	Total investment income recognized as a result of prepayment penalties and/or acceleration fees		
11.	Book/adjusted carrying value at end of current period (Lines 1+2+3+4+5-6-7+8-9+10)	238,609,951	226,548,291
12.	Deduct total nonadmitted amounts		
13.	Statement value at end of current period (Line 11 minus Line 12)	238,609,951	226,548,291

SCHEDULE D - PART 1B

Showing the Acquisitions, Dispositions and Non-Trading Activity
During the Current Quarter for all Bonds and Preferred Stock by NAIC Designation

Samga	1	r all Bonds and Prefe	3	4	5	6	7	8
	Book/Adjusted	_	0	7	Book/Adjusted	Book/Adjusted	Book/Adjusted	Book/Adjusted
	Carrying Value	Acquisitions	Dispositions	Non-Trading Activity	Carrying Value	Carrying Value	Carrying Value	Carrying Value
	Beginning	During	During	During	End of	End of	End of	December 31
NAIC Designation	of Current Quarter	Current Quarter	Current Quarter	Current Quarter	First Quarter	Second Quarter	Third Quarter	Prior Year
BONDS								
1. NAIC 1 (a)	207,744,289	12,888,912	17,663,949	105,225	207,462,951	207,744,289	203,074,477	209,069,331
2. NAIC 2 (a)	4,829,857	340,000	600,000	(340,166)	5,856,903	4,829,857	4,229,691	5,856,986
3. NAIC 3 (a)	0				0	0	0	
4. NAIC 4 (a)	0				0	0	0	
5. NAIC 5 (a)	0				0	0	0	
6. NAIC 6 (a)	0				0	0	0	
7. Total Bonds	212,574,146	13,228,912	18,263,949	(234,941)	213,319,854	212,574,146	207,304,168	214,926,317
PREFERRED STOCK								
8. NAIC 1	0				0	0	0	0
9. NAIC 2	0				0	0	0	0
10. NAIC 3	0				0	0	0	0
11. NAIC 4	0				0	0	0	0
12. NAIC 5	0				0	0	0	0
13. NAIC 6	0				0	0	0	0
14. Total Preferred Stock	0	0	0	0	0	0	0	0
15. Total Bonds and Preferred Stock	212,574,146	13,228,912	18,263,949	(234,941)	213,319,854	212,574,146	207,304,168	214,926,317

a	Book/Ad	justed (Carrying	Value o	column f	or the	end of	the cur	rent re	porting	perio	d inclu	ides th	ne foll	lowing	ı amount	of she	ort-tern	n and	cash (eguivale	ent bo	nds b	v NAI	C des	ianati	ion

SCHEDULE DA - PART 1

Short-Term Investments

1 2 3 4 5
Paid for
Accrued Interest Collected
Year-to-Date

9199999 Totals

SCHEDULE DA - VERIFICATION

Short-Term Investments

	Short-reim investments	1	, , , , , , , , , , , , , , , , , , , ,
		1	2
		Year To Date	Prior Year Ended December 31
1.	Book/adjusted carrying value, December 31 of prior year	0	
2.	Cost of short-term investments acquired		259,340
3.	Accrual of discount		660
4.	Unrealized valuation increase (decrease)		
5.	Total gain (loss) on disposals		
6.	Deduct consideration received on disposals		260,000
7.	Deduct amortization of premium		
8.	Total foreign exchange change in book/adjusted carrying value		
9.	Deduct current year's other than temporary impairment recognized		
10.	Book/adjusted carrying value at end of current period (Lines 1+2+3+4+5-6-7+8-9)	0	0
11.	Deduct total nonadmitted amounts		
12.	Statement value at end of current period (Line 10 minus Line 11)	0	0

Schedule DB - Part A - Verification - Options, Caps, Floors, Collars, Swaps and Forwards NONE

Schedule DB - Part B - Verification - Futures Contracts

NONE

Schedule DB - Part C - Section 1 - Replication (Synthetic Asset) Transactions (RSATs) Open **NONE**

Schedule DB-Part C-Section 2-Reconciliation of Replication (Synthetic Asset) Transactions Open **NONE**

Schedule DB - Verification - Book/Adjusted Carrying Value, Fair Value and Potential Exposure of Derivatives

NONE

SCHEDULE E - PART 2 - VERIFICATION

(Cash Equivalents)

	(Cash Equivalents)	1	2
		Year To Date	Prior Year Ended December 31
1.	Book/adjusted carrying value, December 31 of prior year	7,234,801	3,018,321
2.	Cost of cash equivalents acquired	53,518,940	39, 168, 791
3.	Accrual of discount	8,718	
4.	Unrealized valuation increase (decrease)		
5.	Total gain (loss) on disposals	24	
6.	Deduct consideration received on disposals	42,747,909	34,952,311
7.	Deduct amortization of premium		
8.	Total foreign exchange change in book/adjusted carrying value		
9.	Deduct current year's other than temporary impairment recognized		
10.	Book/adjusted carrying value at end of current period (Lines 1+2+3+4+5-6-7+8-9)	18,014,574	7,234,801
11.	Deduct total nonadmitted amounts		
12.	Statement value at end of current period (Line 10 minus Line 11)	18,014,574	7,234,801

Schedule A - Part 2 - Real Estate Acquired and Additions Made **NONE**

Schedule A - Part 3 - Real Estate Disposed **N O N E**

Schedule B - Part 2 - Mortgage Loans Acquired and Additions Made NONE

Schedule B - Part 3 - Mortgage Loans Disposed, Transferred or Repaid

NONE

Schedule BA - Part 2 - Other Long-Term Invested Assets Acquired and Additions Made NONE

Schedule BA - Part 3 - Other Long-Term Invested Assets Disposed, Transferred or Repaid **NONE**

SCHEDULE D - PART 3

Show All Long-Term Bonds and Stock Acquired During the Current Quarter

1	2	3	4	5 6	7	8	q	10
'	2	3	7		,	0	9	NAIC
								Designation
								and
								Admini-
								strative
								Symbol/
				Number of			Paid for Accrued	Market
CUSIP			Date	Shares of			Interest and	Indicator
Identification	Description	Foreign	Acquired	Name of Vendor Stock	Actual Cost	Par Value	Dividends	(a)
313290-50-0	FHLMC Pool ZA7155 MBS 4.000% 06/01/49		09/30/2019	Goldman Sachs	1,527,520	1,463,274	0	
	FHLMC Pool ZA6945 MBS 4.000% 05/01/49		09/27/2019	Goldman Sachs	2,039,931	1,954,571	6,298	
	FNMA Pool BM4848 MBS 4.000% 12/01/43		07/11/2019	Goldman Sachs	1,075,233	1,008,277	1,232	
	FNMA Pool AB4044 MBS 3.500% 12/01/41		06/25/2019	JP Morgan Chase	(16,227)	(15,584)	(21	,
	otal - Bonds - U.S. Special Revenues			T	4,626,457	4,410,538	7,509	XXX
	AEPTC 2019-1 A2 AEPTC 2019-1 A2 ABS 2.294% 08/01/31		09/11/2019	Goldman Sachs Asset Managment	240,000	240,000	0	1FE
	Ally Auto Receiv ALLYA 2019-3 A3 ABS 1.930% 05/15/24		09/10/2019	Barclays Group Inc.		780,000	0	1FE
	Bank of America BACCT 2019-A1 A1 ABS		09/10/2019	CitiGroup				1FE
	BLACKSTONE HLDGS Corp Note Call MW Prv Plc		09/03/2019	Morgan Stanley	730.632	740.000		1FE
	Capital One Mult COMET 2019-A3 A3 ABS 2.060% 08/15/28		08/28/2019	RBC Capital Markets		730,000	o	1FE
	JOHN DEERE CAP Corp Note Non Call 2.800% 07/18/29		07/15/2019	MUFG Securities		263,000	0	1FF
	EXXON MOBIL CORP Corp Note Call MW 2.275% 08/16/26		08/13/2019	JP Moroan Chase	380,000	380,000	0	1FE
	MORGAN STANLEY Corp Note Call MW 2.720% 07/22/25		07/18/2019	Morgan Stanley	340,000	340,000	0	1FE
	Morgan Stanley C MSC 2019-H7 A3 CMBS 3.005% 06/15/29		07/15/2019	Morgan Stanley		571,429	1,145	1FE
	PNC FINANCIAL Corp Note Call 2.600% 07/23/26		07/18/2019	PNC Bank	499,045	500,000	0	1FE
	PEPSICO INC Corp Note Call MW 2.625% 07/29/29		07/25/2019	JP Morgan Chase	438,693	440,000	0	1FE
	PRICOA GLOB FUND Corp Note Non Call Prv Plc 2.400% 09/23/24		09/16/2019	JP Morgan Chase		790,000	0	1FE
	SIMON PROP GP LP Corp Note Call MW 2.450% 09/13/29		09/04/2019	Merrill Lynch	494,650	500,000	0	1FE
	MITSUB UFJ FIN Corp Note Non Call 2.801% 07/18/24	D	07/11/2019	Morgan Stanley		580,000	0	1FE
	TOTAL CAP INTL Corp Note Call MW 2.434% 01/10/25	. D	07/08/2019	JP Morgan Chase	800,000	800,000		IFE
	otal - Bonds - Industrial and Miscellaneous (Unaffiliated)				8,602,455	8,614,429	1,145	
	- Bonds - Part 3				13,228,912	13,024,967	8,654	
	- Bonds - Part 5				XXX	XXX	XXX	XXX
8399999. Total					13,228,912	13,024,967	8,654	
8999997. Total	- Preferred Stocks - Part 3				0	XXX	0	XXX
8999998, Total	- Preferred Stocks - Part 5				XXX	XXX	XXX	XXX
	- Preferred Stocks				0	XXX	0	XXX
	UHC Liquidity Pool Pro Rata Share Portion		09/30/2019	JP Morgan Pool	50363.861.471	7001	0	1
	otal - Common Stocks - Industrial and Miscellaneous (Unaffiliated)				363.861.471	XXX	0	XXX
	- Common Stocks - Part 3				363.861.471	XXX	0	XXX
	- Common Stocks - Part 5				XXX	XXX	XXX	XXX
							^^^	
	- Common Stocks				363,861,471	XXX	0	XXX
	- Preferred and Common Stocks				363,861,471	XXX	0	XXX
9999999 - Tota	als				377,090,383	XXX	8,654	XXX

⁽a) For all common stock bearing the NAIC market indicator "U" provide: the number of such issues

Show All Long-Term Bonds and Stock Sold, Redeemed or Otherwise Disposed of During the Current Quarter

					Show All Lo	ng-Term Bo	nds and Stoc	k Sold, Red	leemed or C	Otherwise I	Disposed o	of During t	he Current	Quarter							
1	2	3	4	5	6	7	8	9	10	Ch	nange In Bo	ok/Adjusted	Carrying Va	lue	16	17	18	19	20	21	22
										11	12	13	14	15							NAIC
																					Desig-
													Total	Total							nation
												Current	Change in	Foreign							and
												Year's	Book/	Exchange	Book/				Bond		Admini-
									Prior Year		Current	Other Than	Adjusted	Change in	Adjusted	Foreign			Interest/	Stated	strative
									Book/	Unrealized	Year's	Temporary	Carrying	Book	Carrying	Exchange	Realized		Stock	Con-	Symbol
CUSIP					Number of				Adjusted	Valuation	(Amor-	Impairment	t Value	/Adjusted	Value at	Gain	Gain	Total Gain	Dividends	tractual	/Market
Ident-		For-	Disposal	Name	Shares of	Consid-		Actual	Carrying	Increase/	tization)/	Recog-	(11 + 12 -	Carrying	Disposal	(Loss) on		(Loss) on	Received	Maturity	Indicator
ification	Description	eian		of Purchaser	Stock	eration	Par Value	Cost	Value	(Decrease)	Accretion	nized	13)	Value	Date	Disposal	Disposal	Disposal	DuringYear	Date	(a)
361790-JS-1	GNMA Pool MA2073 MBS 3,500% 07/20/44	Cigii	09/01/2019 .	Paydown	Otook	75,785	75,785	79,207	79,149	(Decrease)	(3,365)	n	(3,365)	Value	75,785	Disposar	Disposar	Disposar	1,776	07/20/2044	1
3622A2-Z8-8	GNMA Pool 784367 MBS 4.000% 03/15/44		09/01/2019 _	Paydown		58,035	58,035	61,654	61,561	0	(3,526)	0	(3,526)	0	58,035	0	0	0	1,526	03/15/2044	1
	US Treasury Bill 2.750% 08/31/25		08/06/2019	SG Cowen and Company		6,405,679	6,000,000	5,891,743	5.895.152	0	8.980	0	8.980	0	5.904.132	0	501.547	501,547	154,239	08/31/2025	1
	Subtotal - Bonds - U.S. Governments					6,539,499	6,133,820	6,032,604	6,035,862	0	2,089	0	2,089	0	6,037,952	0	501,547	501,547	157,541	XXX	XXX
		.T	09/01/2019 .	Paydown		2, 192	2,192	2, 196	2, 189	0	3	0	3	0	2,192	0	0	0	72	05/01/2020	1
31283K-6J-2	FHLMC Pool G11773 MBS 5.000% 10/01/20		09/01/2019 _	Paydown		1,443	1,443	1,433	1,438	0	5	0	5	0	1,443	0	0	0	48	10/01/2020	. 1
			09/01/2019 _	Paydown	-	19,534	19,534	20,016	19,984	0	(450)	0	(450)		19,534	0	0	0	463	07/01/2044	. 1
	FHLMC Pool G18017 MBS 5.500% 10/01/19		09/01/2019	Paydown	-	712	712	736	713	Fō	(1)	ō	(1)		712	ļō	ļō	ō	26	10/01/2019	. 1
3128MM-K2-8 312972-CL-4	FHLMC Pool G18312 MBS 4.000% 06/01/24 FHLMC Pool B19075 MBS 5.000% 04/01/20		09/01/2019 .	Paydown Paydown		16,636 1,650	16,636	17,769 1,637	17,317	0	(682)	0	(682)		16,636 1,650	0	0	0	444 55	06/01/2024 04/01/2020	- 1
312972-UL-4 312972-NM-0	FHLMC Pool B19396 MBS 5.000% 04/01/20		09/01/2019	Paydown		1,566	1,566	1,569	1,645	n		n	3	n	1,566	n	n	0 n	55	05/01/2020	1
3132H4-CQ-2	FHLMC Pool U90979 MBS 3.500% 07/01/42		09/01/2019	Paydown		72,844	72,844	75,570	0	0	(2,726)	0	(2,726)	0	72,844	0	0	0	384	07/01/2042	1
3132H7-DU-5	FHLMC Pool U99114 MBS 3.500% 02/01/44		09/01/2019	Paydown		63,383	63,383	65,760	0	0	(2,377)	0	(2,377)	0	63,383	0	0	0	382	02/01/2044	. 1
3132L8-SW-8	FHLMC Pool V83233 MBS 4.000% 06/01/47		09/01/2019 .	Paydown		12,846	12,846	13,266	13,258	0	(412)	0	(412)		12,846	0	0	0	347	06/01/2047	. 1
3132L9-Y8-2	FHLMC Pool V84335 MBS 4.500% 06/01/48		09/01/2019 _	Paydown		61,224	61,224	63,089	63,086	0	(1,862)	0	(1,862)		61,224	0	0	0	1,838	06/01/2048	. 1
31335A-U5-5	FHLMC Pool G60604 MBS 3.500% 10/01/45	-	09/01/2019	Paydown		25, 127	25, 127	25,962	25,940	0	(813)	0	(813)		25, 127	0	0	0	598	10/01/2045	- 1
31335A-WU-8 31335B-C9-5	FHLMC Pool G60659 MBS 3.500% 08/01/46 FHLMC Pool G60996 MBS 3.500% 05/01/47		09/01/2019 .	Paydown Paydown		17,217	17,21768,479	17,328 71,074	17,325 71,015		(108)	0	(108)		17,217 68,479				402 1,586	08/01/2046 05/01/2047	1
31335B-DF-0	FHLMC Pool G61002 MBS 4.000% 05/01/47		09/01/2019	Pavdown		60.341	60.341	64, 126	64.057		(3,717)	0	(3,717)	0	60.341	0	0		1.567	05/01/2047	1
3136AC-RC-7	FNMA FNR 2013-15 QD RMBS 3.000% 12/25/38		_09/01/2019	Paydown		26, 158	26, 158	27,499	26,638	0	(480)	0	(480)	0	26,158	0	0	0	523	12/25/2038	1
3136AD-EF-2	FNMA FNR 2013-36 AG RMBS 3.000% 12/25/36		09/01/2019	Paydown		17,550	17,550	18,506	17,883	0	(334)	0	(334)	٥	17,550	0	0	0	341	12/25/2036	. 1
31371L-WN-5	FNMA Pool 255453 MBS 5.000% 11/01/19		09/01/2019 _	Paydown		2,578	2,578	2,680	2,583	0	(5)	0	(5)	0	2,578	0	0	0	85	11/01/2019	. 1
	FNMA Pool 255765 MBS 5.000% 07/01/20		09/01/2019	Paydown		937	937	924	931	0	6	0	6	0	937	0	0	0	31	07/01/2020	. 1
3138A5-ZL-9 3138A6-AK-6	FNMA Pool AH4346 MBS 3.500% 02/01/26 FNMA Pool AH4509 MBS 3.500% 01/01/26		09/01/2019 _ 09/01/2019 _	Paydown Paydown Paydown		27,771 20,294	27,771 20,294	29,099 20,521	28,561 20,412		(790)	0	(790)		27,771 20,294				685 479	02/01/2026 01/01/2026	- L
3138AW-NM-1	FNMA Pool AJ4895 MBS 4.000% 01/01/20		09/01/2019 .	Paydown		36,938		39,099	39,038		(2, 100)		(2, 100)	0		0	0		1,018	01/01/2020	1
3138E0-RK-7	FNMA Pool AJ7689 MBS 4.000% 12/01/41		09/01/2019	Paydown		29,208	29,208	30,467	30,360	0	(1, 152)	0	(1, 152)	0	29,208	0	0	0		12/01/2041	1
3138EH-BN-1	FNMA Pool AL0944 MBS 3.000% 11/01/26		09/01/2019 _	Paydown		39,558	39,558	41,044	40,488	0	(930)	0	(930)	0	39,558	0	0	0	802	11/01/2026	1
3138EJ-XZ-6	FNMA Pool AL2495 MBS 4.000% 03/01/42		09/01/2019	Paydown		49,673	49,673	52,886	52,697	0	(3,024)	0	(3,024)	0	49,673	0	0	0	1,357	03/01/2042	. 1
3138EK-2D-6	FNMA Pool AL3471 MBS 4.000% 12/01/42		09/01/2019	Paydown		41,870	41,870	44,526	44,375	0	(2,505)	0	(2,505)	0	41,870	0	0	0	1, 113	12/01/2042	. 1
3138EQ-FH-0 3138ER-2F-6	FNMA Pool AL7367 MBS 4.500% 01/01/42 FNMA Pool AL9773 MBS 3.000% 01/01/47		09/01/2019 .	Paydown Paydown		36,533 16,076	36,533 16,076	39,587 16,165	39,420 16,161	0	(2,887)	0	(2,887)	0	36,533 16,076	0	0	0	1, 142 317	01/01/2042 01/01/2047	- 1
3138ER-R4-4	FNMA Pool AL9506 MBS 3.000% 01/01/47		09/01/2019 .	Paydown		23,270	23,270	23,030	23,036	n	234	n	234	n	23,270	n	n	n	458	11/01/2046	1
3138MK-4P-8	FNMA Pool AQ4429 MBS 3.500% 11/01/42		09/01/2019 .	Paydown		12,893	12,893	13,556	13,509		(615)	0	(615)		12,893	0	0	0	300	11/01/2042	1
3138WA-GA-9	FNMA Pool AS1092 MBS 4.000% 11/01/43		09/01/2019 _	Paydown		93,501	93,501	99,213	0	0	(5,712)	0	(5,712)	0	93,501	0	0	0	638	11/01/2043	1
3138WH-KJ-0	FNMA Pool AS7496 MBS 3.000% 07/01/46		09/01/2019	Paydown	-	28,646	28,646	28,536	28,538	0	108	0	108	0	28,646	0	0	0	573	07/01/2046	. 1
3138WH-LN-0	FNMA Pool AS7532 MBS 3.000% 07/01/46		09/01/2019	Paydown	-	27,225	27,225	27 , 120	27 , 122	Fō	103	ō	103	ļō	27,225	ļ0	ļō	0	526	07/01/2046	. 1
3138X0-MT-2 3138XT-AS-4	FNMA Pool AU1269 MBS 3.000% 07/01/28 FNMA Pool AW3616 MBS 4.000% 06/01/44		09/01/2019 .	Paydown Paydown		44,360 54,310	44,360 54,310	45,576 57,611	45,235 0		(875)	0	(875)	0	44,360 54,310	0 n	0	0	909	07/01/2028 06/01/2044	1
3138YV-6F-1	FNMA Pool AZ4469 MBS 3.500% 08/01/45		09/01/2019	Paydown		60,739		62,903	62,788	0	(2,048)	0	(2,048)	0	60,739	0	0	0 n	1,364	08/01/2044	1
31405K-BZ-3	FNMA Pool 791256 MBS 5.500% 09/01/19		08/01/2019	Paydown		1, 190	1,190	1,219	1, 188	0	1	0	1	0	1,190	0	0	0	39	09/01/2019	1
31407M-P3-3	FNMA Pool 834842 MBS 5.000% 12/01/20		09/01/2019	Paydown		5,458	5,458	5,400	5,428	0	30	0	30	٥	5,458	0	0	0	166	12/01/2020	. 1
31407N-FK-4	FNMA Pool 835470 MBS 5.000% 09/01/20		09/01/2019	Paydown		1,328	1,328	1,308	1,319	0	8	0	8	0	1,328	0	0	0	44	09/01/2020	. 1
31408E-VN-9 3140FB-EF-3	FNMA Pool 849421 MBS 5.000% 11/01/20 FNMA Pool BD3733 MBS 3.500% 08/01/46		09/01/2019 . 09/01/2019 .	Paydown		1,219 53,089	1,219 53,089	1,206 56,034	1,212 55,923	}ō	7	0	7	ļō	1,219 53,089	0	ļ0	0	41	11/01/2020 _08/01/2046	. 1
3140FB-EF-3	FNMA Pool BD3733 MBS 3.500% 08/01/46 FNMA Pool BM1873 MBS 3.500% 09/01/47		09/01/2019	Paydown Paydown	-			27.930		⁰	(2,833)	0	(2,833)	0		U	ļ			08/01/2046	1
3140J7-6D-2	FNMA Pool BM3567 MBS 4.000% 09/01/47		09/01/2019 .	Paydown		20,074	20,074	23,281	23,272	0	(526)	0	(526)	0	20,074	0	0	0	626	09/01/2047	1
3140J8-BR-3	FNMA Pool BM3647 MBS 4.500% 02/01/47		09/01/2019 _	Paydown		34,402	34,402	36, 138	36,112	0	(1,709)	0	(1,709)	0	34,402	0	0	0	1,033	_02/01/2047 _	1
3140J9-L6-6	FNMA Pool BM4848 MBS 4.000% 12/01/43		09/01/2019 _	Paydown	.	30 , 146	30 , 146	32, 148	0	0	(2,002)	0	(2,002)	0	30 , 146	0	0	0	155	12/01/2043	. 1
3140JA-PW-2	FNMA Pool BM5836 MBS 3.000% 09/01/46		09/01/2019	Paydown	-	82,274	82,274	83,726	0	0	(1,453)	0	(1,453)	0	82,274	0	0	0	379	09/01/2046	. 1
3140Q8-WW-1 31410K-N6-7	FNMA Pool CA1560 MBS		09/01/2019 .	Paydown		78,697 5.569	78,697 5,569			ō	(3,790)	0	(3,790)	ļ0	78,697 5,569	0	0	0	2,342 185	04/01/2048 06/01/2021	. 1
31410K=N6=7 31410L=C5=9	FNMA Pool 890292 MBS		09/01/2019 _	Paydown Paydown			5,569	5,562	5,554	u	(832)	0	14	0 n	5,569	n	u	0	329	06/01/2021 01/01/2041	1
			09/01/2019	Pavdown		12.548	12.548	13.699	13.627	n	(1,079)	0	(1,079)	0	12.548	0	0	0	379	09/01/2041	1
	FNMA Pool AB1656 MBS 4.000% 10/01/40		09/01/2019 .	Paydown		23, 144	23, 144	24,573	24,480	0	(1,336)	0	(1,336)		23,144	0	0	0	637	10/01/2040	1
31/17A_P6_0	ENIMA Pool ARADAA MRS 2 500% 12/01/41	1	00/01/2010	Paydown	1	42 166	42 166	43 005			(1.720)		(1.720)		42 166				200	12/01/20/1	14

SCHEDULE D - PART 4

Show All Long-Term Bonds and Stock Sold. Redeemed or Otherwise Disposed of During the Current Quarter

					Show All Lo	ng-rerm Bo	onds and Stoo	ck Sola, Red	ieemea or c	Jinerwise	Disposea (ט זע זע זע זע זע	ne Current	Quarter							
1	2	3	4	5	6	7	8	9	10	Cl	nange In Boo	ok/Adjusted	Carrying Val	ue	16	17	18	19	20	21	22
										11	12	13	14	15							NAIC
																					Desig-
													Total	Total							nation
												Current	Change in	Foreign							and
												Year's	Book/	Exchange	Book/				Bond		Admini-
									Prior Year		Current	Other Than	Adjusted	Change in	Adjusted	Foreign			Interest/	Stated	strative
									Book/	Unrealized	Year's	Temporary	Carrying	Book	Carrying	Exchange	Realized		Stock	Con-	Symbol
CUSIP					Number of				Adjusted	Valuation	(Amor-	Impairment	Value	/Adjusted	Value at	Gain	Gain	Total Gain	Dividends	tractual	/Market
Ident-		For-	Disposal	Name	Shares of	Consid-		Actual	Carrying	Increase/	tization)/	Recog-	(11 + 12 -	Carrying	Disposal	(Loss) on	(Loss) on	(Loss) on	Received	Maturity	Indicator
ification	Description	eign	Date	of Purchaser	Stock	eration	Par Value	Cost	Value	(Decrease)		nized	` 13)	Value	Date	Disposal	Disposal	Disposal	DuringYear	Date	(a)
31417B-HL-4	FNMA Pool AB4734 MBS 3.000% 03/01/27		09/01/2019	Paydown		55,552	55,552	58,086	57,201	0	(1,649)	0	(1,649)	0	55,552	0	0	0	1,180	_03/01/2027 _	. 1
31418P-S7-1	FNMA Pool AD2341 MBS 4.500% 03/01/40		09/01/2019 _	Paydown		8,595	8,595	9, 199	9, 148	0	(553)	0	(553)	0	8,595	0	0	0	261	03/01/2040 _	1
31419A-U8-8	FNMA Pool AE0606 MBS 4.000% 11/01/40		09/01/2019	Paydown		31,098	31,098	33,100	32,972	0	(1,874)	0	(1,874)	0	31,098	0	0	0	823	11/01/2040 .]
31419B-PY-5 31419D-B5-9	FNMA Pool AE1338 MBS 3.500% 08/01/25 FNMA Pool AE2759 MBS 3.500% 08/01/26		09/01/2019 09/01/2019	Paydown		6,143 2,740	6,143 2,740	6,200 2,812	6, 171 2, 784	u	(28)		(28)	٠	6, 143 2,740	0	0	0	141	08/01/2025 . 08/01/2026 .	1
	Subtotal - Bonds - U.S. Special Reven	1100	93/01/2013	i ayuumi		1,652,366	1,652,366	1,721,962	1,257,853	0		0			1,652,366	0	0	0	32,988	XXX	XXX
3199999.	AmeriCredit Auto AMCAR 2017-2 A3 ABS 1.980%	1003				1,032,300	1,032,300	1,721,902	1,237,033		(00,422)	-	(03,422)	0	1,032,000	0	0	0	32,900	///\	
03065G-AD-2	12/20/21		09/18/2019	Paydown		42,756	42,756	42,749	42,754	٥	2	0	2	0	42,756	0	0	0	566	12/20/2021 .	1FE
	CFCRE COMMERCIAL CFCRE 2016-C4 AHR CMBS									1		1					1				
12531Y-AP-3	3. 121% 05/10/58		09/01/2019	Paydown		3,330	3,330	3,227	3,244	0	86	0	86	0	3,330	0	0	0	69	05/10/2058 _	1FM
17305E-FS-9	Citibank Credit CCCIT 2014-A6 A6 ABS 2.150% 07/15/21	1	07/15/2019	Paydown		1,000,000	1,000,000	999,537	999,943	_	£7	n	57	۸	1,000,000	0	n	0	21,500	07/15/2021 .	1FF
17000L 10-9	CITIBANK NA Corp Note Call 1.850% 09/18/19		10 مع الدا الد			,,,,,,,,,,,,,,,,,,,,,,,,,,,,,,,,,	1,000,000			1			J							. ۱۵/۵۵۱۱۱۱۷۲۱۱۱۲۱۱۱۲۱۱۱۲۱۱۱۲۱۱۱۲۱۱۱۲۱۱۱۲۱۱۱۲	
17325F-AF-5			09/18/2019	Maturity		1,000,000	1,000,000	999,980	999,993	0	7	0	7	0	1,000,000	0	0	0	18,500	09/18/2019 _	1FE
	Dell Equipment F DEFT 2017-1 A3 ABS Prv Plc																				
24703F-AC-0	2.140% 04/22/22 Discover Card Ex DCENT 2012-A6 A6 ABS		09/22/2019	Paydown		22,603	22,603	22,601	22,602	ļ0	0	0	0	0	22,603	0	0	0	318	04/22/2022	1FE
254683-AY-1	1.670% 07/15/19		07/15/2019	Paydown		1,500,000	1,500,000	1,498,900	1,499,776	0	224	0	224	0	1,500,000	0	0	0	14,613	07/15/2019 .	1FF
	EBAY INC Corp Note Call MW 2.200% 08/01/19			. i ayaomi		,,,,,,,,,,,,,,,,,,,,,,,,,,,,,,,,,	1,000,000		,,,,,,,,,,,,,,,,,,,,,,,,,,,,,,,,,,						1,000,000						
278642-AH-6			08/01/2019	Maturity		600,000	600,000	598,728	599,844	0	156	0	156	0	600,000	0	0	0	13,200	08/01/2019 .	2FE
	GM Financial Sec GMCAR 2017-1A A3 ABS Prv Plc	:					- .			_		_	_	_			_	_			
36254A-AD-6	1.780% 10/18/21		09/16/2019	Paydown		31,474	31,474	31,470	31,472	0	2	0	2	0	31,474	0	0	0	374	10/18/2021 .	1FE
375558-BR-3	GILEAD SCIENCES Corp Note MW 1.850% 09/20/19		09/20/2019	Maturity		900,000	900,000	899,685	899,886	0	114	0	114	0	900,000	0	0	0	16,650	_09/20/2019 _	1FE
	Honda Auto Recei HAROT 2017-4 A3 ABS 2.050%		90/20/2010 _			,,,,,,,,,,,,,,,,,,,,,,,,,,,,,,,,,,,,,,,														90/20/2010 _	
43813F-AC-7	11/22/21		09/21/2019	Paydown		59,097	59,097	59,089	59,092	0	5	0	5	0	59,097	0	0	0	808	11/22/2021 _	1FE
440040 40 0	Hyundai Auto Lea HALST 2017-C A2A ABS Prv Plc		07 /45 /0040			10.001	40.004	40.050	40.000						40.004				242	00 (40 (0000	455
44891Q-AB-8	1.890% 03/16/20		07/15/2019 _	Paydown		19,861	19,861	19,859	19,860		1	0		0	19,861	0	0	0	219	03/16/2020 _	. 1FE
46590J-AT-4	2.816% 11/15/48		09/01/2019	Paydown		5,973	5,973	6, 152	6,030	0	(57)	0	(57)	0	5,973	0	0	0	124	11/15/2048 .	1FM
	JPMBB COMMERCIAL JPMBB 2013-C12 A4 CMBS					,,,,,		, 102	, , , , , ,				(0. /		,0,0.0					, , , , , , , , , , , , , , , , ,	
46639N-AP-6	3.363% 07/15/45		07/01/2019 _	Paydown		50 , 137	50 , 137	50,638	50,327	0	(190)	0	(190)	0	50 , 137	0	0	0	1,438	07/15/2045 _	1FM
40040A DD 0	JPMBB COMMERCIAL JPMBB 2014-C23 A2 CMBS		00/04/0040	Davida		CO 704	60 704	CF CO7	60 001		(407)		(107)	0	60.704			0	1 000	00/45/0047	4511
46643A-BB-8	3.181% 09/15/47		08/01/2019	Paydown		63,784	63,784	65,697	63,891	l0	(107)	l0	(107)	0	63,784	0	l0		1,882	09/15/2047 .	. IFM
46643P-BB-5	2.949% 11/15/47		09/01/2019	Paydown		552,294	552,294	568,862	554,022	0	(1,728)	0	(1,728)	0	552,294	0	0	0	10,858	11/15/2047 _	1FM
	Public Service N PSNH 2018-1 A1 ABS 3.094%									Ī		Ī					1	[
69363P-AA-8	02/01/26		08/01/2019	Paydown		13,738	13,738	13,737	13,738	٥	0	0	0	0	13,738	0	0	0	523	02/01/2026 .	1FE
713448-DT-2	PEPSICO INC Corp Note Call MW 2.250% 05/02/22		07/25/2019	Pershing		701,876	700,000	698,586	699,039		160		160	n	699,200	0	2,676	2,676	11,681	05/02/2022 _	1EE
/ 10-140-01-2	SBA TOWER TRUST SBAC 2014-1A C ABS Prv Pic		51 02 /02 / 19			701,070				······	100	ļ	100	0	033,200		2,070	2,070	11,001		
78403D-AG-5	2.898% 10/15/44		09/16/2019	Paydown		330,000	330,000	330,000	330,000	٥	0	٥	0	0	330,000	0	0	0	7 , 146	10/15/2044 .	1FE
	SAN DIEGO G & E Corp Note MW Pro-Rata Sink			L .						_	_	_							l		I
797440-BT-0	1.914% 02/01/22		08/01/2019	Paydown		17,857	17,857	17,857	17,857	ļ0	0	J0	0	0	17,857	0	0	0	342	02/01/2022 _	. 1Ht
80285A-AC-9	Santander Retail SRT 2017-A A2A ABS Prv Plc 2.020% 03/20/20		07/20/2019	Paydown		967	967	967	967	n	n	n	n	0	967	n	n	n	11	03/20/2020	1FF
	Toyota Auto Rece TAOT 2017-A A3 ABS 1.730%																Ī		''		
89238M-AD-0	02/16/21		09/15/2019	Paydown		33, 159	33, 159	33 , 156	33, 158	0	1	0	1	0	33 , 159	0	0	0	383	02/16/2021 _	1FE
000000 15 :	WF-RBS COMMERCIA WFRBS 2013-C14 ASB CMBS		00 (04 (00 (0			25.27	05.07/	22.27	22 15-	_	/ 45.0	_		_	25 25	_			F	00 (45 (00 (0	4511
92890P-AF-1	2.977% 06/15/46 AMERICAN HONDA F Corp Note MW 58 BP 2.250%		09/01/2019	Paydown		25,974	25,974	26,971	26,427	l0	(454)	l0	(454)	0	25,974	0	}0	0	514	06/15/2046 .	. IFM
02665W-AH-4	08/15/19	C	08/15/2019	Maturity		700,000	700,000	698,705	699,828	0	172	0	172	0	700,000	0	0	0	15,750	08/15/2019 _	1FE
	Ares Ltd ARES 2014-1A A1R CLO Prv Plc]			[[[[
04014W-AJ-4	3.493% 04/17/26	D	07/17/2019	Paydown		51,432	51,432	51,432	51,432	٥	0	٥	0	0	51,432	0	0	0	1,479	04/17/2026 .	1FE
000500 BH 5	SHELL INTL FIN Corp Note MW 1.375% 09/12/19		00/40/0040	M-4: 4		1 100 000	4 400 000	1 000 001	1 000 005	_		_	7.	•	4 400 000	_	_		15 105	00 /40 /0040	455
822582-BU-5		D	09/12/2019	Maturity		1,100,000	1,100,000	1,099,681	1,099,925	0	/5	0	75	0	1,100,000	0	0	0	15, 125	09/12/2019 .	1FE

SCHEDULE D - PART 4

Show All Long-Term Bonds and Stock Sold, Redeemed or Otherwise Disposed of During the Current Quarter

4	1	١ ،	4	T -	0	g 20	nus and oloc	^ -							40	47	40	40	00	21	20
1	2	3	4	5	ь	1	8	9	10	Cr	ange in Boo		Carrying Val		16	17	18	19	20	21	22
										11	12	13	14	15							NAIC
																					Desig-
													Total	Total							nation
												Current	Change in	Foreign							and
												Year's	Book/	Exchange	Book/				Bond		Admini-
									Prior Year		Current	Other Than	Adjusted	Change in	Adjusted	Foreign			Interest/	Stated	strative
									Book/	Unrealized	Year's	Temporary		Book	Carrying	Exchange	Realized		Stock	Con-	Symbol
CUSIP					Number of				Adjusted	Valuation	(Amor-	Impairment	, ,	/Adjusted	Value at	Gain	Gain	Total Gain	Dividends	tractual	/Market
Ident-		For-	Disposal	Name	Shares of	Consid-		Actual	Carrying	Increase/	tization)/	Recog-	(11 + 12 -	Carrying	Disposal	(Loss) on	(Loss) on	(Loss) on	Received	Maturity	
ification		eign		of Purchaser	Stock	eration	Par Value	Cost		(Decrease)	Accretion	nized	13)	Value	Disposal	Disposal	Disposal	Disposal	DuringYear	Date	(a)
ilication	TOYOTA MTR CRED Corp Note MW 2.125%	cigii	Date	OI Fulcilasei	SIUCK	Cialion	rai vaiue	COSt	value	(Decrease)	Accretion	IIIZEU	13)	value	Date	Dispusai	Dispusai	Dispusai	During rear	Date	(a)
89236T-BP-9		C	07/18/2019	Maturity		1,000,000	1,000,000	997,270	999,687	۱ ،	212	0	313	0	1,000,000	0	0	0	21,250	07/18/2019 .	1FF
002001 Di 3	UBS AG STAMFORD Corp Note Non Call 2.375%	0		. maturity		1,000,000	1,000,000													077 107 20 13 .	. "
90261X-HE-5		D	08/14/2019 .	Maturity		750,000	750,000	748,770	749,840	0	160	0	160	0	750,000	0	0	0	17,813	08/14/2019 .	1FE
3899999.	Subtotal - Bonds - Industrial and Misce	ellane	ous (Unaffil	iated)		10,576,312	10,574,436	10,584,306	10,574,634	0	(1,001)	0	(1,001)	0	10,573,636	0	2,676	2,676	193, 136	XXX	XXX
8399997.	Total - Bonds - Part 4			•		18,768,177	18,360,622	18,338,872	17,868,349	0	(62, 334)	0	(62,334)	0	18,263,954	0	504,223	504,223	383,665	XXX	XXX
8399998.	Гotal - Bonds - Part 5					XXX	XXX	XXX	XXX	XXX	XXX	XXX	XXX	XXX	XXX	XXX	XXX	XXX	XXX	XXX	XXX
8399999.	Total - Bonds					18,768,177	18,360,622	18,338,872	17,868,349	0	(62, 334)	0	(62,334)	0	18,263,954	0	504,223	504,223	383,665	XXX	XXX
8999997.	Total - Preferred Stocks - Part 4					0	XXX	0	0	0	0	0	0	0	0	0	0	0	0	XXX	XXX
8999998.	Total - Preferred Stocks - Part 5					XXX	XXX	XXX	XXX	XXX	XXX	XXX	XXX	XXX	XXX	XXX	XXX	XXX	XXX	XXX	XXX
8999999.	Total - Preferred Stocks					0	XXX	0	0	0	0	0	0	0	0	0	0	0	0	XXX	XXX
	UHC Liquidity Pool Pro Rata Share Portion		09/30/2019	JP Morgan Pool	337,261,709.000	337,261,709		337,261,709	0	0	0	0	0	0	337,261,709	0	0	0	239,873		L
9099999.	Subtotal - Common Stocks - Industrial	and N	Miscellaneo	us (Unaffiliated)		337,261,709	XXX	337,261,709	0	0	0	0	0	0	337,261,709	0	0	0	239,873	XXX	XXX
9799997.	Total - Common Stocks - Part 4					337,261,709	XXX	337,261,709	0	0	0	0	0	0	337,261,709	0	0	0	239,873	XXX	XXX
9799998.	Total - Common Stocks - Part 5			•		XXX	XXX	XXX	XXX	XXX	XXX	XXX	XXX	XXX	XXX	XXX	XXX	XXX	XXX	XXX	XXX
	Total - Common Stocks			<u> </u>		337,261,709	XXX	337,261,709	0	0	0	0	0	0	337,261,709	0	0	0	239,873	XXX	XXX
9899999.	Total - Preferred and Common Stocks					337,261,709	XXX	337,261,709	0	0	0	0	0	0	337,261,709	0	0	0	239,873	XXX	XXX
9999999 -	Totals					356,029,886	XXX	355,600,581	17,868,349	0	(62, 334)	0	(62, 334)	0	355,525,663	0	504,223	504,223	623,538	XXX	XXX

⁽a) For all common stock bearing the NAIC market indicator "U" provide: the number of such issues.....

Schedule DB - Part A - Section 1 - Options, Caps, Floors, Collars, Swaps and Forwards Open NONE

Schedule DB - Part B - Section 1 - Futures Contracts Open NONE

Schedule DB - Part B - Section 1B - Brokers with whom cash deposits have been made **NONE**

Schedule DB - Part D - Section 1 - Counterparty Exposure for Derivative Instruments Open NONE

Schedule DB - Part D-Section 2 - Collateral for Derivative Instruments Open - Pledged By **N O N E**

Schedule DB - Part D-Section 2 - Collateral for Derivative Instruments Open - Pledged To NONE

Schedule DL - Part 1 - Reinvested Collateral Assets Owned **NONE**

Schedule DL - Part 2 - Reinvested Collateral Assets Owned NONE

SCHEDULE E - PART 1 - CASH

Month	Fnd	Depository	Balances
IVIOLITI	LIIU		Dalalices

1	2	3	4	5		ance at End of Eacuring Current Quart		9
			Amount of	Amount of	6	7	8	
		Rate of	Interest Received During Current	Interest Accrued at Current				
Depository	Code	Interest		Statement Date	First Month	Second Month	Third Month	*
JP Morgan Chase New York, NY	Couc	microsi	Quarter	Otatement Date	9,877		9,851	XXX
Bank of America Charlotte, NC						(1,444,070)		
Bank of NY Mellon New York, NY					595		761	XXX
0199998. Deposits in depositories that do not						021	701	///
exceed the allowable limit in any one depository (See								
instructions) - Open Depositories	XXX	XXX						XXX
0199999. Totals - Open Depositories	XXX	XXX	0	0	(1,564,364)	(1,433,598)	(1,467,886)	XXX
0299998. Deposits in depositories that do not								
exceed the allowable limit in any one depository (See								
instructions) - Suspended Depositories	XXX	XXX	_		_	_		XXX
0299999. Totals - Suspended Depositories	XXX	XXX	0	0	0	0	0	XXX
0399999. Total Cash on Deposit	XXX	XXX	0	0	(1,564,364)	(1,433,598)	(1,467,886)	XXX
0499999. Cash in Company's Office	XXX	XXX	XXX	XXX				XXX
0599999. Total - Cash	XXX	XXX	0	0	(1,564,364)	(1,433,598)	(1,467,886)	XXX

SCHEDULE E - PART 2 - CASH EQUIVALENTS

Show Investments	Owned	Fnd of	Current	Quarter

CUSIP Description Code Di O599999. Total - U.S. Government Bonds 1099999. Total - All Other Government Bonds 1799999. Total - U.S. States, Territories and Possessions Bonds 2499999. Total - U.S. Special Revenues Bonds 3199999. Total - U.S. Special Revenues Bonds 3899999. Total - Industrial and Miscellaneous (Unaffiliated) Bonds 4899999. Total - Hybrid Securities 5599999. Total - Parent, Subsidiaries and Affiliates Bonds 6099999. Subtotal - SVO Identified Funds 6599999. Subtotal - Bank Loans 7799999. Total - Issuer Obligations 7899999. Total - Residential Mortgage-Backed Securities 7999999. Total - Commercial Mortgage-Backed Securities 8099999. Total - Other Loan-Backed and Structured Securities 8199999. Total - SVO Identified Funds	Date Acquired	5 Rate of Interest	6 Maturity Date	Book/Adjusted Carrying Value 0 0 0 0 0 0 0 0 0 0 0 0 0 0 0 0 0 0	Amount of Interest Due and Accrued 0 0 0 0 0 0 0 0 0 0 0 0 0 0 0 0 0 0	Amount Received During Year
0599999. Total - U.S. Government Bonds 1099999. Total - All Other Government Bonds 1799999. Total - U.S. States, Territories and Possessions Bonds 2499999. Total - U.S. Political Subdivisions Bonds 3199999. Total - U.S. Special Revenues Bonds 3899999. Total - Industrial and Miscellaneous (Unaffiliated) Bonds 4899999. Total - Hybrid Securities 5599999. Total - Parent, Subsidiaries and Affiliates Bonds 6099999. Subtotal - SVO Identified Funds 6599999. Subtotal - Bank Loans 7799999. Total - Industrial Mortgage-Backed Securities 7999999. Total - Commercial Mortgage-Backed Securities 8099999. Total - Other Loan-Backed and Structured Securities	Date Acquired	Rate of Interest	Maturity Date	Carrying Value 0 0 0 0 0 0 0 0 0 0 0 0 0 0 0 0 0 0	Due and Accrued 0 0 0 0 0 0 0 0 0 0 0 0 0 0 0 0 0 0	
059999. Total - U.S. Government Bonds 109999. Total - U.S. States, Territories and Possessions Bonds 249999. Total - U.S. Political Subdivisions Bonds 319999. Total - U.S. Special Revenues Bonds 319999. Total - Industrial and Miscellaneous (Unaffiliated) Bonds 489999. Total - Hybrid Securities 559999. Total - Parent, Subsidiaries and Affiliates Bonds 609999. Subtotal - SVO Identified Funds 659999. Subtotal - Bank Loans 7799999. Total - Residential Mortgage-Backed Securities 7999999. Total - Residential Mortgage-Backed Securities 8099999. Total - Commercial Mortgage-Backed Securities 8099999. Total - Other Loan-Backed and Structured Securities	Date Acquired	Rate of interest	Maturity Date	0 0 0 0 0 0 0 0 0	0 0 0 0 0 0 0 0	During Year
109999. Total - All Other Government Bonds 1799999. Total - U.S. States, Territories and Possessions Bonds 2499999. Total - U.S. Political Subdivisions Bonds 319999. Total - U.S. Special Revenues Bonds 389999. Total - Industrial and Miscellaneous (Unaffiliated) Bonds 4899999. Total - Hybrid Securities 559999. Total - Parent, Subsidiaries and Affiliates Bonds 6099999. Subtotal - SVO Identified Funds 6599999. Subtotal - Bank Loans 7799999. Total - Issuer Obligations 7899999. Total - Residential Mortgage-Backed Securities 7999999. Total - Commercial Mortgage-Backed Securities 8099999. Total - Other Loan-Backed and Structured Securities				0 0 0 0 0 0 0 0 0	0	
1799999. Total - U.S. States, Territories and Possessions Bonds 2499999. Total - U.S. Political Subdivisions Bonds 3199999. Total - U.S. Special Revenues Bonds 3899999. Total - Industrial and Miscellaneous (Unaffiliated) Bonds 4899999. Total - Hybrid Securities 5599999. Total - Parent, Subsidiaries and Affiliates Bonds 6099999. Subtotal - SVO Identified Funds 6599999. Subtotal - Bank Loans 7799999. Total - Issuer Obligations 7899999. Total - Residential Mortgage-Backed Securities 7999999. Total - Commercial Mortgage-Backed Securities 8099999. Total - Other Loan-Backed and Structured Securities				0 0 0 0 0 0 0 0	0	
249999. Total - U.S. Political Subdivisions Bonds 319999. Total - U.S. Special Revenues Bonds 389999. Total - Industrial and Miscellaneous (Unaffiliated) Bonds 489999. Total - Hybrid Securities 5599999. Total - Parent, Subsidiaries and Affiliates Bonds 609999. Subtotal - SVO Identified Funds 659999. Subtotal - Bank Loans 7799999. Total - Issuer Obligations 7899999. Total - Residential Mortgage-Backed Securities 799999. Total - Commercial Mortgage-Backed Securities 809999. Total - Other Loan-Backed and Structured Securities				0 0 0 0 0 0 0	0	
319999. Total - U.S. Special Revenues Bonds 389999. Total - Industrial and Miscellaneous (Unaffiliated) Bonds 489999. Total - Hybrid Securities 5599999. Total - Parent, Subsidiaries and Affiliates Bonds 6099999. Subtotal - SVO Identified Funds 6599999. Subtotal - Bank Loans 7799999. Total - Issuer Obligations 7899999. Total - Residential Mortgage-Backed Securities 7999999. Total - Commercial Mortgage-Backed Securities 8099999. Total - Other Loan-Backed and Structured Securities				0 0 0 0 0 0	0	
389999. Total - Industrial and Miscellaneous (Unaffiliated) Bonds 489999. Total - Hybrid Securities 5599999. Total - Parent, Subsidiaries and Affiliates Bonds 6099999. Subtotal - SVO Identified Funds 6599999. Subtotal - Bank Loans 7799999. Total - Issuer Obligations 7899999. Total - Residential Mortgage-Backed Securities 7999999. Total - Commercial Mortgage-Backed Securities 8099999. Total - Other Loan-Backed and Structured Securities				0 0 0 0 0	0	
4899999. Total - Hybrid Securities 5599999. Total - Parent, Subsidiaries and Affiliates Bonds 6099999. Subtotal - SVO Identified Funds 6599999. Subtotal - Bank Loans 7799999. Total - Issuer Obligations 7899999. Total - Residential Mortgage-Backed Securities 7999999. Total - Commercial Mortgage-Backed Securities 8099999. Total - Other Loan-Backed and Structured Securities				0 0 0 0 0	0	
5599999. Total - Parent, Subsidiaries and Affiliates Bonds 6099999. Subtotal - SVO Identified Funds 6599999. Subtotal - Bank Loans 7799999. Total - Issuer Obligations 7899999. Total - Residential Mortgage-Backed Securities 7999999. Total - Commercial Mortgage-Backed Securities 8099999. Total - Other Loan-Backed and Structured Securities				0 0 0	0	
6099999. Subtotal - SVO Identified Funds 6599999. Subtotal - Bank Loans 7799999. Total - Issuer Obligations 7899999. Total - Residential Mortgage-Backed Securities 7999999. Total - Commercial Mortgage-Backed Securities 8099999. Total - Other Loan-Backed and Structured Securities				0 0	Ů	
6599999. Subtotal - Bank Loans 7799999. Total - Issuer Obligations 7899999. Total - Residential Mortgage-Backed Securities 7999999. Total - Commercial Mortgage-Backed Securities 8099999. Total - Other Loan-Backed and Structured Securities				0	Ů	
7799999. Total - Issuer Obligations 7899999. Total - Residential Mortgage-Backed Securities 7999999. Total - Commercial Mortgage-Backed Securities 8099999. Total - Other Loan-Backed and Structured Securities				0	0	
7899999. Total - Residential Mortgage-Backed Securities 7999999. Total - Commercial Mortgage-Backed Securities 8099999. Total - Other Loan-Backed and Structured Securities				-	- 0	Í.
7999999. Total - Commercial Mortgage-Backed Securities 8099999. Total - Other Loan-Backed and Structured Securities				0	0	
8099999. Total - Other Loan-Backed and Structured Securities				0	0	
				0	0	
				0	0	
8299999. Total - Bank Loans				0	0	
8399999. Total Bonds				0	0	
31607A-70-3 Fidelity FIDELITY GOVT MMKT FRGXX	09/03/2019	0.000		4,300	0	
31846V-56-7 First American Government Obligations Fund Z	09/03/2019	0.000		120,432	0	60
	09/25/2019	0.000		17,889,841	0	57,40
8699999. Subtotal - All Other Money Market Mutual Funds				18,014,573	0	58,06
						Γ
					,	[
						L
						
						Г
						[
						L
						
						 L
						I
8899999 - Total Cash Equivalents						<u></u>