

PROPERTY AND CASUALTY COMPANIES - ASSOCIATION EDITION

QUARTERLY STATEMENT

AS OF JUNE 30, 2020

OF THE CONDITION AND AFFAIRS OF THE Motor Club Insurance Company 1318 NAIC Group Code 1318 NAIC Company Code 12487 Employer's ID Number _____ 20-3462094 (Current) (Prior) , State of Domicile or Port of Entry Organized under the Laws of Rhode Island RI Country of Domicile United States of America 01/01/2006 Incorporated/Organized 09/14/2005 Commenced Business Providence, RI, US 02904 (City or Town, State, Country and Zip Code) Statutory Home Office 110 Royal Little Drive (Street and Number) 3333 Fairview Rd, Mail Stop A357 Main Administrative Office (Street and Number) 714-850-5111 Costa Mesa, CA, US 92626-1698 (Area Code) (Telephone Number) (City or Town, State, Country and Zip Code) Santa Ana, CA, US 92799-5001 P.O. Box 25001 Mail Stop A357 Mail Address (Street and Number or P.O. Box) (City or Town, State, Country and Zip Code) Primary Location of Books and Records 3333 Fairview Rd, Mail Stop A357 (Street and Number) Costa Mesa, CA, US 92626-1698 714-885-2171 (Area Code) (Telephone Number) (City or Town, State, Country and Zip Code) Internet Website Address www.aaa-calif.com 714-885-2171 Statutory Statement Contact Anita Yim (Area Code) (Telephone Number) (Name) yim.anita@aaa-calif.com 714-885-2179 (FAX Number) (E-mail Address) OFFICERS President & Chief Vice President & General Katherine Almstedt Sieck # John Francis Boyle Executive Officer Counsel Vice President, CFO and Gail Chi-way Louis Raiu Thirumala Varma Secretary Treasurer OTHER Tzechung Eric Lai, Assistant Secretary DIRECTORS OR TRUSTEES Christopher Michael Baggaley John Raymond Galvin Brian Harris Deephouse Douglas Ralph Moore # John Francis Boyle Francis Xavier Doyle California State of - SS: County of Orange

The officers of this reporting entity being duly sworn, each depose and say that they are the described officers of said reporting entity, and that on the reporting period stated above, all of the herein described assets were the absolute property of the said reporting entity, free and clear from any liens or claims thereon, except as herein stated, and that this statement, together with related exhibits, schedules and explanations therein contained, annexed or referred to, is a full and true statement of all the assets and liabilities and of the condition and affairs of the said reporting entity as of the reporting period stated above, and of its income and deductions thereform for the period ended, and have been completed in accordance with the NAIC Annual Statement Instructions and Accounting Practices and Procedures manual except to the extent that: (1) state law may differ; or, (2) that state rules or regulations require differences in reporting not related to accounting practices and procedures, according to the best of their information, knowledge and belief, respectively. Furthermore, the scope of this attestation by the described officers also includes the related corresponding electronic filing with the NAIC, when required, that is an exact copy (except for formatting differences due to electronic filing) of the enclosed statement. The electronic filing may be requested by various regulators in lieu of or in addition to the enclosed statement.

(n John Francis Boyle President & Chief Executive Officer

aig Chi-ney Loui Gail Chi-way Louis

amame

Secretary

Raju Thirumala Varma

Vice President, CFO and Treasurer

Yes[X]No[]

a. Is this an original filing? b. If no,

Subscribed and sworn to before me this 220 600 y of AbuTI

BRAD TOMA Notary Public - California Orange County Commission # 2297145 My Comm. Expires Jul 15, 2023

- 1. State the amendment number. 2. Date filed
- 3. Number of pages attached.....

	ASS	SETS			
			Current Statement Date		4
		1 Accesto	2 Nanadmittad Assata	3 Net Admitted Assets	December 31 Prior Year Net
	Devide	Assets	Nonadmitted Assets	(Cols. 1 - 2)	Admitted Assets
1.					
2.	Stocks:				
	2.1 Preferred stocks				
	2.2 Common stocks				
3.	Mortgage loans on real estate:				
	3.1 First liens				
	3.2 Other than first liens				
4.	Real estate:				
	4.1 Properties occupied by the company (less \$				
	encumbrances)				
	4.2 Properties held for the production of income (less				
	\$				
	4.3 Properties held for sale (less \$				
	encumbrances)				
5.	Cash (\$				
	(\$2,547,922) and short-term				
	investments (\$				
6.	Contract loans (including \$ premium notes)				
7.	Derivatives				
8.	Other invested assets				
o. 9.	Receivables for securities				
10.	Securities lending reinvested collateral assets				
11.	Aggregate write-ins for invested assets				
12.	Subtotals, cash and invested assets (Lines 1 to 11)			64, 154, 639	
13.	Title plants less \$ charged off (for Title insurers				
	only)				
14.	Investment income due and accrued				
15.	Premiums and considerations:				
	15.1 Uncollected premiums and agents' balances in the course of collection				
	15.2 Deferred premiums, agents' balances and installments booked but				
	deferred and not yet due (including \$				
	earned but unbilled premiums)	3 362 823			3 114 052
	15.3 Accrued retrospective premiums (\$				
	contracts subject to redetermination (\$)				
16.	Reinsurance:				
	16.1 Amounts recoverable from reinsurers				
	16.2 Funds held by or deposited with reinsured companies			6	
	16.3 Other amounts receivable under reinsurance contracts				
17.	Amounts receivable relating to uninsured plans				
18.1	Current federal and foreign income tax recoverable and interest thereon				
18.2	Net deferred tax asset				
19.	Guaranty funds receivable or on deposit				
20.	Electronic data processing equipment and software				
20.	Furniture and equipment, including health care delivery assets				
	(\$				
22.	(*				
					524 146
23.	Receivables from parent, subsidiaries and affiliates				
24.	Health care (\$) and other amounts receivable				
25.	Aggregate write-ins for other than invested assets				
26.	Total assets excluding Separate Accounts, Segregated Accounts and Protected Cell Accounts (Lines 12 to 25)	60 001 011	004 000		66 007 040
					00,007,240
27.	From Separate Accounts, Segregated Accounts and Protected Cell Accounts				
28.	Total (Lines 26 and 27)	68,891,911	201,333	68,690,578	66,887,248
_0.	DETAILS OF WRITE-INS		201,000		ee, oor, 210
1104					
1101.					
1102.					
1103.					
1198.	Summary of remaining write-ins for Line 11 from overflow page				
1199.	Totals (Lines 1101 through 1103 plus 1198)(Line 11 above)				
2501.	Prepaid Expenses				
2502.	Premium Tax Deposit				
2502.	Other Miscellaneous Assets			243	
2598.	Summary of remaining write-ins for Line 25 from overflow page				
		47,159			
2599.	Totals (Lines 2501 through 2503 plus 2598)(Line 25 above)	47,109	22,941	24,210	

ASSETS

LIABILITIES, SURPLUS AND OTHER FUNDS

		1 Current Statement Date	2 December 31, Prior Year
1.	Losses (current accident year \$		
2.	Reinsurance payable on paid losses and loss adjustment expenses		
3.	Loss adjustment expenses		5
4.	Commissions payable, contingent commissions and other similar charges		
5.	Other expenses (excluding taxes, licenses and fees)		
6.	Taxes, licenses and fees (excluding federal and foreign income taxes)		
7.1	Current federal and foreign income taxes (including \$		
7.2	Net deferred tax liability		
8.	Borrowed money \$ and interest thereon \$		
9.	Unearned premiums (after deducting unearned premiums for ceded reinsurance of \$		
	including warranty reserves of \$ and accrued accident and health experience rating refunds		
	including \$ for medical loss ratio rebate per the Public Health Service Act)		
10.	Advance premium		
11.	Dividends declared and unpaid:		
	11.1 Stockholders		
	11.2 Policyholders		
12.	Ceded reinsurance premiums payable (net of ceding commissions)		5,381,580
13.	Funds held by company under reinsurance treaties		
14.	Amounts withheld or retained by company for account of others		
15.	Remittances and items not allocated		
16.	Provision for reinsurance (including \$ certified)		
17.	Net adjustments in assets and liabilities due to foreign exchange rates		
18.	Drafts outstanding		
19.	Payable to parent, subsidiaries and affiliates		
20.	Derivatives		
21.	Payable for securities		
22.	Payable for securities lending		
23.	Liability for amounts held under uninsured plans		
24.	Capital notes \$ and interest thereon \$		
25.	Aggregate write-ins for liabilities		66,450
26.	Total liabilities excluding protected cell liabilities (Lines 1 through 25)	11,542,330	9,431,129
27.	Protected cell liabilities		
28.	Total liabilities (Lines 26 and 27)		9,431,129
29.	Aggregate write-ins for special surplus funds		
30.	Common capital stock		1,620,000
31.	Preferred capital stock		
32.	Aggregate write-ins for other than special surplus funds		
33.	Surplus notes		
34.	Gross paid in and contributed surplus		
35.	Unassigned funds (surplus)		
36.	Less treasury stock, at cost:		
	36.1 shares common (value included in Line 30 \$		
	36.2 shares preferred (value included in Line 31 \$		
	Surplus as regards policyholders (Lines 29 to 35, less 36)		57,456,119
38.	Totals (Page 2, Line 28, Col. 3)	68,690,578	66,887,248
	DETAILS OF WRITE-INS		
2501.	Other Miscellaneous Liabilities		
2502.			
2503.			
2598.	Summary of remaining write-ins for Line 25 from overflow page		
2599.	Totals (Lines 2501 through 2503 plus 2598)(Line 25 above)	44,695	66,450
2901.		···	
2902.			
2903.			
2998.	Summary of remaining write-ins for Line 29 from overflow page		
2999.	Totals (Lines 2901 through 2903 plus 2998)(Line 29 above)		
3201.			
3202.			
3203.			
3298.	Summary of remaining write-ins for Line 32 from overflow page		
3299.	Totals (Lines 3201 through 3203 plus 3298)(Line 32 above)		

STATEMENT OF INCOME

		1 Current	2 Prior Year	3 Prior Year Ended
		Year to Date	to Date	December 31
	UNDERWRITING INCOME			
1.	Premiums earned: 1.1 Direct (written \$	15 620 207	7 069 922	21 620 947
	1.1 Direct (written \$			
	1.3 Ceded (written \$			
	1.4 Net (written \$			
	DEDUCTIONS:			
2.	Losses incurred (current accident year \$):			
	2.1 Direct			
	2.2 Assumed			, , ,
	2.3 Ceded			
3.	Loss adjustment expenses incurred	(5)	(178)	(242)
	Other underwriting expenses incurred			
5.	Aggregate write-ins for underwriting deductions			
6.	Total underwriting deductions (Lines 2 through 5)	(95)	(1,929)	(3,275)
7.	Net income of protected cells			
8.	Net underwriting gain or (loss) (Line 1 minus Line 6 + Line 7)		4 , 358	
0		600 410	670 240	1 509 140
	Net investment income earned			1,508,149 138,953
10. 11.	Net investment gain (loss) (Lines 9 + 10)			1,647,102
	OTHER INCOME			
12.	Net gain or (loss) from agents' or premium balances charged off (amount recovered			
	\$			
13.	Finance and service charges not included in premiums			
14.	Aggregate write-ins for miscellaneous income			
15.	Total other income (Lines 12 through 14)			
16.	Net income before dividends to policyholders, after capital gains tax and before all other federal and foreign income taxes (Lines 8 + 11 + 15)	703 667	744 858	1 652 055
17.	Dividends to policyholders			
	Net income, after dividends to policyholders, after capital gains tax and before all other federal and			
	foreign income taxes (Line 16 minus Line 17)		744,858	
	Federal and foreign income taxes incurred	116,297	149,550	307,459
20.	Net income (Line 18 minus Line 19)(to Line 22)	677,370	595,308	1,345,496
	CAPITAL AND SURPLUS ACCOUNT	F7 4F0 110	50 074 005	F0 074 00F
21.	Surplus as regards policyholders, December 31 prior year Net income (from Line 20)		50,974,825 	50,974,825
22. 23.	Net income (from Line 20)			
	Change in net unrealized capital gains (losses) less capital gains tax of \$			
	Change in net unrealized foreign exchange capital gain (loss)			
	Change in net deferred income tax			
27.	Change in nonadmitted assets	(114,245)	(3,791)	(58,147)
28.	Change in provision for reinsurance			
	Change in surplus notes			
30.	Surplus (contributed to) withdrawn from protected cells			
	Cumulative effect of changes in accounting principles Capital changes:			
52.	32.1 Paid in			
	32.2 Transferred from surplus (Stock Dividend)			
	32.3 Transferred to surplus			
33.	Surplus adjustments:			
	33.1 Paid in			
	33.2 Transferred to capital (Stock Dividend)			
24	33.3 Transferred from capital			
	Net remittances from or (to) Home Office Dividends to stockholders			
	Change in treasury stock			
	Aggregate write-ins for gains and losses in surplus			
	Change in surplus as regards policyholders (Lines 22 through 37)	(307,871)	4,114,123	6,481,294
39.	Surplus as regards policyholders, as of statement date (Lines 21 plus 38)	57,148,248	55,088,948	57,456,119
	DETAILS OF WRITE-INS			
0501.				
0502.				
0503.				
0598.	Summary of remaining write-ins for Line 5 from overflow page			
	Totals (Lines 0501 through 0503 plus 0598)(Line 5 above)			
1401. 1402.				
1702.				
1403	Summary of remaining write-ins for Line 14 from overflow page			
1403. 1498.		1		
	Totals (Lines 1401 through 1403 plus 1498)(Line 14 above)			
1498.		······		
1498. <u>1499.</u> 3701. 3702.	Totals (Lines 1401 through 1403 plus 1498)(Line 14 above)			
1498. 1499. 3701.	Totals (Lines 1401 through 1403 plus 1498)(Line 14 above)			

CASH FLOW

		1 Current Year	2 Prior Year To Date	3 Prior Year Ended
	Cash from Operations	To Date	To Date	December 31
1.	Premiums collected net of reinsurance	317 096	1 737 219	1 406 306
2.	Net investment income			
2. 3.	Miscellaneous income			
4.	Total (Lines 1 to 3)	953,744	2,398,249	2,916,87
	Benefit and loss related payments	,		1,383,64
5. 6	Net transfers to Separate Accounts, Segregated Accounts and Protected Cell Accounts			
6. 7.	Commissions, expenses paid and aggregate write-ins for deductions			
8. 0	Dividends paid to policyholders			
9.	Federal and foreign income taxes paid (recovered) net of \$	107	045 107	270 40
	gains (losses)	137	245,197	378,40
10.	Total (Lines 5 through 9)	(557,472)	374,277	1,354,52
11.	Net cash from operations (Line 4 minus Line 10)	1,511,216	2,023,973	1,562,35
	Cash from Investments			
12.	Proceeds from investments sold, matured or repaid:			
	12.1 Bonds		6,679,025	
	12.2 Stocks			
	12.3 Mortgage loans			
	12.4 Real estate			
	12.5 Other invested assets			
	12.6 Net gains or (losses) on cash, cash equivalents and short-term investments			
	12.7 Miscellaneous proceeds	1,749,619	1,355,820	181,97
	12.8 Total investment proceeds (Lines 12.1 to 12.7)	11.945.616	8.319.333	
13.	Cost of investments acquired (long-term only):	, , , , ,	, , , , , , , , , , , , , , , , , , , ,	
	13.1 Bonds	11 639 290	8 650 162	14 631 28
	13.2 Stocks			
	13.3 Mortgage loans		,	
	13.4 Real estate			
	13.5 Other invested assets			
	13.6 Miscellaneous applications		1,012,985	1,65
	13.7 Total investments acquired (Lines 13.1 to 13.6)	12,249,818	10,163,861	16,100,41
14.	Net increase (or decrease) in contract loans and premium notes	12,210,010	10,100,001	10,100,11
15.	Net cash from investments (Line 12.8 minus Line 13.7 and Line 14)	(304,202)	(1,844,528)	(2,550,62
10.			(1,011,020)	(2,000,02
	Cash from Financing and Miscellaneous Sources			
16.	Cash provided (applied):			
	16.1 Surplus notes, capital notes			
	16.2 Capital and paid in surplus, less treasury stock			
	16.3 Borrowed funds			
	16.4 Net deposits on deposit-type contracts and other insurance liabilities			
	16.5 Dividends to stockholders			
	16.6 Other cash provided (applied)	410,465	351,954	394,89
17.	Net cash from financing and miscellaneous sources (Line 16.1 through Line 16.4 minus Line 16.5	440,405	054.054	20.4.00
	plus Line 16.6)	410,465	351,954	394,89
	RECONCILIATION OF CASH, CASH EQUIVALENTS AND SHORT-TERM INVESTMENTS			
18.				(593,37
19.	Cash, cash equivalents and short-term investments:			
	19.1 Beginning of year		1,560,901	
		2,585,002	2,092,300	967,52

1. Summary of Significant Accounting Policies and Going Concern

A. Accounting Practices

The financial statements of Motor Club Insurance Company (the Company) are presented on the basis of accounting practices prescribed or permitted by the State of Rhode Island Department of Business Regulation - Insurance Division. The National Association of Insurance Commissioners' (NAIC) Accounting Practices and Procedures Manual has been adopted as a component of prescribed or permitted practices by the State of Rhode Island.

_	SSAP #	F/S Page	F/S Line #	06/30/2020	12/31/2019
Net Income					
(1) State basis (Page 4, Line 20, Columns 1 & 3)	ХХХ	XXX	XXX	\$ 677,370	\$ 1,345,496
(2) State prescribed practices that are an increase / (decrease) from NAIC SAP:					
(3) State permitted practices that are an increase / (decrease) from NAIC SAP:					
(4) NAIC SAP (1-2-3=4)	ХХХ	XXX	XXX	\$ 677,370	\$ 1,345,496
Surplus					
(5) State basis (Page 3, Line 37, Columns 1 & 2)	ХХХ	XXX	ХХХ	\$ 57,148,248	\$ 57,456,119
(6) State prescribed practices that are an increase / (decrease) from NAIC SAP:					
(7) State permitted practices that are an increase / (decrease) from NAIC SAP:					
(8) NAIC SAP (5-6-7=8)	XXX	XXX	XXX	\$ 57,148,248	\$ 57,456,119

B. Use of Estimates in the Preparation of the Financial Statements - No Significant Changes

- C. Accounting Policy
 - (1) Short-term investments No Significant Changes
 - (2) Bonds not backed by other loans designated highest quality and high quality (NAIC designations 1 and 2, respectively) are stated at amortized cost using the modified scientific method; with all other bonds not backed by other loans (NAIC designations 3 to 6) reported at the lower of amortized cost or fair value.
 - (3) Common stocks No Significant Changes
 - (4) Preferred stocks No Significant Changes
 - (5) Mortgage loans No Significant Changes
 - (6) Loan-backed securities are carried at either amortized cost or the lower of amortized cost or fair market value and are adjusted using the retrospective method, with the exception of other than temporarily impaired securities which are adjusted using the prospective method.
 - (7) Investments in subsidiaries, controlled and affiliated entities No Significant Changes
 - (8) Investments in joint ventures, partnerships and limited liability companies No Significant Changes
 - (9) Derivatives No Significant Changes
 - (10) Investment income as a factor in the premium deficiency calculation No Significant Changes
 - (11) Liabilities for losses and loss/claim adjustment expenses No Significant Changes
 - (12) Changes in capitalization policy No Significant Changes
 - (13) Pharmaceutical rebate receivables No Significant Changes
- D. Going Concern Not Applicable

2. Accounting Changes and Corrections of Errors - Not Applicable

- 3. Business Combinations and Goodwill Not Applicable
- 4. Discontinued Operations Not Applicable

5. Investments

- A. Mortgage Loans, including Mezzanine Real Estate Loans Not Applicable
- B. Debt Restructuring Not Applicable
- C. Reverse Mortgages Not Applicable
- D. Loan-Backed Securities
 - (1) Prepayment assumptions are obtained from the broker dealer survey values through the Bloomberg System and are consistent with the current interest rate and economic environment.
 - (2) Loan-backed and structured securities with a recognized other-than-temporary impairment (OTTI) Not Applicable
 - (3) Securities held that were other-than-temporarily impaired due to the present value of cash flows expected to be collected was less than the amortized cost of securities Not Applicable

5. Investments (Continued)

(4) All impaired securities for which an OTTI has not been recognized in earnings as a realized loss

a.	The aggregate amount of unrealized losses:	
	1. Less than 12 months.	\$ 6,599
	2. 12 months or longer	705
b.	The aggregate related fair value of securities with unrealized losses:	
	1. Less than 12 months.	\$ 1,065,174
	2. 12 months or longer	

- (5) All loan-backed and structured securities in an unrealized loss position were reviewed to determine whether OTTI should be recognized. The Company asserts that it has the intent and ability to hold these securities long enough to allow the cost basis of these securities to be recovered. These conclusions are supported by a detailed analysis of the underlying credit and cash flows of each security. Unrealized losses are primarily attributable to credit spread widening and increased liquidity discounts. It is possible that the Company could recognize OTTI impairments in the future on some of the securities if future events, new information or the passage of time cause it to conclude that declines in value are other-than temporary.
- E. Dollar Repurchase Agreements and/or Securities Lending Transactions Not Applicable
- F. Repurchase Agreements Transactions Accounted for as Secured Borrowing Not Applicable
- G. Reverse Repurchase Agreements Transactions Accounted for as Secured Borrowing Not Applicable
- H. Repurchase Agreements Transactions Accounted for as a Sale Not Applicable
- I. Reverse Repurchase Agreements Transactions Accounted for as a Sale Not Applicable
- J. Real Estate Not Applicable
- K. Low-Income Housing Tax Credits (LIHTC) Not Applicable
- L. Restricted Assets Not Applicable
- M. Working Capital Finance Investments Not Applicable
- N. Offsetting and Netting of Assets and Liabilities Not Applicable
- 0. 5GI Securities Not Applicable
- P. Short Sales Not Applicable
- Q. Prepayment Penalty and Acceleration Fees Not Applicable
- 6. Joint Ventures, Partnerships and Limited Liability Companies Not Applicable
- 7. Investment Income No Significant Changes
- 8. Derivative Instruments Not Applicable
- 9. Income Taxes No Significant Changes
- 10. Information Concerning Parent, Subsidiaries, Affiliates and Other Related Parties No Significant Changes
- 11. Debt Not Applicable
- 12. Retirement Plans, Deferred Compensation, Postemployment Benefits and Compensated Absences and Other Postretirement Benefit Plans Not Applicable
- 13. Capital and Surplus, Dividend Restrictions and Quasi-Reorganizations No Significant Changes

14. Liabilities, Contingencies and Assessments

- A. Contingent Commitments Not Applicable
- B. Assessments Not Applicable
- C. Gain Contingencies Not Applicable
- D. Claims Related Extra Contractual Obligation and Bad Faith Losses Stemming from Lawsuits Not Applicable
- E. Product Warranties Not Applicable
- F. Joint and Several Liabilities Not Applicable
- G. All Other Contingencies

The Company is a defendant in various lawsuits, which are incidental to its operations. In some of these actions, plaintiffs assert claims for punitive damages. The Company intends to vigorously defend these actions. Litigation, by its very nature, is unpredictable and the outcome of these cases is uncertain. Moreover, the Company is unable to predict the precise nature or the relief that may be sought in any lawsuits that may be filed against it in the future. The Company has accrued an estimated amount for material cases, if any, as of June 30, 2020 as to which an unfavorable outcome is probable. Management does not expect the ultimate disposition of the remaining lawsuits to result in any material liability and accordingly, no provision has been made in the accompanying financial statements for those lawsuits.

- 15. Leases Not Applicable
- 16. Information About Financial Instruments With Off-Balance-Sheet Risk And Financial Instruments With Concentrations of Credit Risk Not Applicable
- 17. Sale, Transfer and Servicing of Financial Assets and Extinguishments of Liabilities Not Applicable

- 18. Gain or Loss to the Reporting Entity from Uninsured Plans and the Uninsured Portion of Partially Insured Plans Not Applicable
- 19. Direct Premium Written/Produced by Managing General Agents/Third Party Administrators Not Applicable

20. Fair Value Measurements

- A. Fair Value Measurement
 - (1) Fair value measurements at reporting date

	Description for each class of asset or liability	Level 1	Level 2	Level 3	Net Asset Value (NAV)	Total
a.	Assets at fair value					
	Bonds - Industrial and Miscellaneous	\$	\$	\$	\$	\$
	Common Stock - Industrial and Miscellaneous	7,696,288				7,696,288
	Common Stock - Mutual Funds	22,082,100				22,082,100
	Total assets at fair value/NAV	\$ 29,778,388	\$ -	\$ -	\$ -	\$ 29,778,388
b.	Liabilities at fair value					
		\$	\$	\$	\$	\$
	Total liabilities at fair value	\$ -	\$ -	\$ -	\$ -	\$ -

There were no transfers between Level 1 and Level 2.

- (2) Fair value measurements in Level 3 of the fair value hierarchy Not Applicable
- (3) At the end of each reporting period, the Company evaluates whether or not any event has occurred or circumstances have changes that changed that would cause and instrument to be transferred into or out of Level 3. The Company did not have any transfers into or out of Level 3 during the three months ended June 30, 2020.
- (4) When quoted prices in active markets for identical assets are available, these quoted market prices are used to determine the fair value of financial assets and these assets are classified as Level 1, primarily common stocks and U.S. Treasuries. In other cases where a quoted market price for identical assets in an active market is either not available or not observable, fair value is estimated using valuation methodologies based on available and observable market information or by using a matrix pricing model. These financial assets would be classified as Level 2. If quoted market prices are not available, fair value is determined by using broker quotes or an internal analysis of each investment's financial statements and cash flow projections. In these instances, financial assets will be classified based upon the lowest level of input that is significant to the valuation.
- (5) Derivatives Not Applicable
- B. Other Fair Value Disclosures Not Applicable
- C. Fair Values for All Financial Instruments by Level 1, 2 and 3

Type of Financial Instrument	Aggregate Fair Value	Admitted Assets	Level 1	Level 2	Level 3	Net Asset Value (NAV)	Not Practicable (Carrying Value)
Cash	\$ 37,080	\$ 37,080	\$ 37,080	\$	\$	\$	\$
Short-Term Investments	2,547,922	2,547,922	2,547,922				
Bonds	34,190,705	31,789,652	7,736,334	26,454,371			····· —
Common Stocks - unaffiliated	29,778,388	29,778,388	29,778,388		–		····· – .

- D. Not Practicable to Estimate Fair Value Not Applicable
- E. Nature and Risk of Investments Reported at NAV Not Applicable

21. Other Items

A. Unusual or Infrequent Items

Due to the COVID-19 pandemic, automobile insurance claims volume and losses have decreased as a result of reduced miles driven by auto insurance policyholders. On April 13, 2020, the Company and its Board approved a distribution of premium refunds to automobile policyholders for premiums earned between March 16 to May 15, 2020. The Company consequently issued premium refund payments of \$807,645 during the quarter ended June 30, 2020. Reductions to earned premiums related to premium refunds are included in Line 1 of the Statement of Income.

- B. Troubled Debt Restructuring Not Applicable
- C. Other Disclosures Not Applicable
- D. Business Interruption Insurance Recoveries Not Applicable
- E. State Transferable and Non-Transferable Tax Credits Not Applicable
- F. Subprime-Mortgage-Related Risk Exposure None
- G. Insurance-Linked Securities (ILS) Contracts Not Applicable
- H. The Amount That Could Be Realized on Life Insurance Where the Reporting Entity is Owner and Beneficiary or Has Otherwise Obtained Rights to Control the Policy Not Applicable

22. Events Subsequent - No Significant Changes

23. Reinsurance - No Significant Changes

24. Retrospectively Rated Contracts & Contracts Subject to Redetermination

- The Company has not entered into any retrospectively rated reinsurance contracts.
 - A. Method Used to Estimate Not Applicable
 - B. Method Used to Record Not Applicable

24. Retrospectively Rated Contracts & Contracts Subject to Redetermination (Continued)

- C. Amount and Percent of Net Retrospective Premiums Not Applicable
- D. Medical Loss Ratio Rebates Required Pursuant to the Public Health Service Act Not Applicable
- E. Calculation of Nonadmitted Retrospective Premium Not Applicable
- F. Risk-Sharing Provisions of the Affordable Care Act (ACA)
 - (1) Accident and health insurance premium subject to the Affordable Care Act risk-sharing provisions

Did the reporting entity write accident and health insurance premium which is subject to the Affordable Care Act risk sharing provisions? <u>NO</u>

- (2) Impact of Risk-Sharing Provisions of the Affordable Care Act on admitted assets, liabilities and revenue for the current year Not Applicable
- (3) Roll-forward of prior year ACA risk-sharing provisions for the following asset (gross of any nonadmission) and liability balances, along with the reasons for adjustments to prior year balance Not Applicable
- (4) Roll-forward of risk corridors asset and liability balances by program benefit year Not Applicable
- (5) ACA risk corridors receivable as of reporting date Not Applicable

25. Changes in Incurred Losses and Loss Adjustment Expenses

A. Reasons for Changes in the Provision for Incurred Loss and Loss Adjustment Expenses Attributable to Insured Events of Prior Years

Reserves as of December 31, 2019 were \$1.0 thousand. As of June 30, 2020, no payment has been made for incurred claims and claim adjustment expenses attributable to insured events of prior years. Reserves remaining for prior years are now less than \$0.1 thousand. The favorable development of \$0.9 thousand since December 31, 2019 is generally the result of ongoing analysis of recent loss development trends. Original estimates are increased or decreased as additional information becomes known regarding individual claims.

- B. Significant Changes in Methodologies and Assumptions Used in Calculating the Liability for Unpaid Losses and Loss Adjustment Expenses -Not Applicable
- 26. Intercompany Pooling Arrangements Not Applicable
- 27. Structured Settlements Not Applicable
- 28. Health Care Receivables Not Applicable
- 29. Participating Policies Not Applicable
- 30. Premium Deficiency Reserves No Significant Changes
- 31. High Deductibles Not Applicable
- 32. Discounting of Liabilities by Withdrawal Characteristics For Unpaid Losses or Unpaid Loss Adjustment Expenses Not Applicable
- 33. Asbestos/Environmental Reserves Not Applicable
- 34. Subscriber Savings Accounts Not Applicable
- 35. Multiple Peril Crop Insurance Not Applicable
- 36. Financial Guaranty Insurance Not Applicable

GENERAL INTERROGATORIES

PART 1 - COMMON INTERROGATORIES

GENERAL

1.1	Did the reporting entity experience any material transactions requiring the filing of Disclosure of Material Transactions with the State of Domicile, as required by the Model Act?	Yes [] No [X]				
1.2	If yes, has the report been filed with the domiciliary state?	Yes [] No []				
2.1	Has any change been made during the year of this statement in the charter, by-laws, articles of incorporation, or deed of settlement of the reporting entity?	Yes [] No [X]				
2.2	If yes, date of change:					
3.1	Is the reporting entity a member of an Insurance Holding Company System consisting of two or more affiliated persons, one or more of which is an insurer?	Yes [X] No []				
3.2	Have there been any substantial changes in the organizational chart since the prior quarter end?	Yes [] No [X]				
3.3	If the response to 3.2 is yes, provide a brief description of those changes.					
3.4	Is the reporting entity publicly traded or a member of a publicly traded group?	Yes [] No [X]				
3.5	If the response to 3.4 is yes, provide the CIK (Central Index Key) code issued by the SEC for the entity/group.					
4.1	1 Has the reporting entity been a party to a merger or consolidation during the period covered by this statement? If yes, complete and file the merger history data file with the NAIC.					
4.2	If yes, provide the name of the entity, NAIC Company Code, and state of domicile (use two letter state abbreviation) for any entity that has ceased to exist as a result of the merger or consolidation.					
	1 2 3 Name of Entity NAIC Company Code State of Domicile					
5.	If the reporting entity is subject to a management agreement, including third-party administrator(s), managing general agent(s), attorney- in-fact, or similar agreement, have there been any significant changes regarding the terms of the agreement or principals involved?] No [X] N/A []				
6.1	State as of what date the latest financial examination of the reporting entity was made or is being made.	12/31/2019				
6.2	State the as of date that the latest financial examination report became available from either the state of domicile or the reporting entity. This date should be the date of the examined balance sheet and not the date the report was completed or released.	12/31/2014				
6.3	State as of what date the latest financial examination report became available to other states or the public from either the state of domicile or the reporting entity. This is the release date or completion date of the examination report and not the date of the examination (balance sheet date).	08/14/2015				
6.4 6.5	By what department or departments? STATE OF RHODE ISLAND DEPARTMENT OF BUSINESS REGULATION - INSURANCE DIVISION Have all financial statement adjustments within the latest financial examination report been accounted for in a subsequent financial statement filed with Departments?] No [] N/A [X]				
6.6	Have all of the recommendations within the latest financial examination report been complied with?] No [] N/A [X]				
7.1	Has this reporting entity had any Certificates of Authority, licenses or registrations (including corporate registration, if applicable) suspended or revoked by any governmental entity during the reporting period?	Yes [] No [X]				
7.2	If yes, give full information:					
8.1	Is the company a subsidiary of a bank holding company regulated by the Federal Reserve Board?	Yes [] No [X]				
8.2						
	If response to 8.1 is yes, please identify the name of the bank holding company.					

8.4 If response to 8.3 is yes, please provide below the names and location (city and state of the main office) of any affiliates regulated by a federal regulatory services agency [i.e. the Federal Reserve Board (FRB), the Office of the Comptroller of the Currency (OCC), the Federal Deposit Insurance Corporation (FDIC) and the Securities Exchange Commission (SEC)] and identify the affiliate's primary federal regulator.

1	2	3	4	5	6
Affiliate Name	Location (City, State)	FRB	OCC	FDIC	SEC

GENERAL INTERROGATORIES

9.1	 Are the senior officers (principal executive officer, principal financial officer, principal accounting officer or controller, or persons perfisinilar functions) of the reporting entity subject to a code of ethics, which includes the following standards? (a) Honest and ethical conduct, including the ethical handling of actual or apparent conflicts of interest between personal and profese relationships; (b) Full, fair, accurate, timely and understandable disclosure in the periodic reports required to be filed by the reporting entity; (c) Compliance with applicable governmental laws, rules and regulations; (d) The prompt internal reporting of violations to an appropriate person or persons identified in the code; and (e) Accountability for adherence to the code. If the response to 9.1 is No, please explain: 		Yes [X] No []
0			
9.2	Has the code of ethics for senior managers been amended?		Yes [] No [X]
9.21	If the response to 9.2 is Yes, provide information related to amendment(s).		
9.3	Have any provisions of the code of ethics been waived for any of the specified officers?		Ves [] No [X]
9.31	If the response to 9.3 is Yes, provide the nature of any waiver(s).		
	FINANCIAL		
10.1	Does the reporting entity report any amounts due from parent, subsidiaries or affiliates on Page 2 of this statement?		Yes [X] No []
10.2	If yes, indicate any amounts receivable from parent included in the Page 2 amount:		
11.1 11.2	Were any of the stocks, bonds, or other assets of the reporting entity loaned, placed under option agreement, or otherwise made as use by another person? (Exclude securities under securities lending agreements.)	ailable for	Yes [] No [X]
12.	Amount of real estate and mortgages held in other invested assets in Schedule BA:	\$	
13.	Amount of real estate and mortgages held in short-term investments:		
14.1	Does the reporting entity have any investments in parent, subsidiaries and affiliates?		Yes [] No [X]
14.2	If yes, please complete the following:		0
	1 Prior Year Book/Adju Carrying V	usted /alue	2 Current Quarter Book/Adjusted Carrying Value
	Bonds		\$
	Preferred Stock\$		\$¢
	Common Stock \$\$		\$ \$
	Mortgage Loans on Real Estate		\$ \$
	All Other\$		\$
	Total Investment in Parent, Subsidiaries and Affiliates (Subtotal Lines 14.21 to 14.26)		\$
14.28	Total Investment in Parent included in Lines 14.21 to 14.26 above		\$
15.1	Has the reporting entity entered into any hedging transactions reported on Schedule DB?		Yes [] No [X]
15.2	If yes, has a comprehensive description of the hedging program been made available to the domiciliary state?		
	If no, attach a description with this statement.		

16. For the reporting entity's security lending program, state the amount of the following as of the current statement date:

16.1 Total fair value of reinvested collateral assets reported on Schedule DL, Parts 1 and 2.

16.2 Total book adjusted/carrying value of reinvested collateral assets reported on Schedule DL, Parts 1 and 2\$

....\$

..\$

16.3 Total payable for securities lending reported on the liability page.

GENERAL INTERROGATORIES

17. 17.1	offices, vaults or safety deposit boxes, were all stocks, bonds and other securities, owned throughout the current year held pursuant to a custodial agreement with a qualified bank or trust company in accordance with Section 1, III - General Examination Considerations, F. Outsourcing of Critical Functions, Custodial or Safekeeping Agreements of the NAIC Financial Condition Examiners Handbook?							[X]	No []
		1			2				
	.IPMORGAN CHASE BANK	Name of Cust	odian(s)	1 CHASE MANHA	Custodian Ac	Idress 10005			
	or mortaint of moe Brank,	,							
17.2	For all agreements that location and a comple		ith the requirements of the NAIC I	Financial Condi	ion Examiners Handbook	, provide the name,			
	1		2		3				
	Name((S)	Location(s)		Complete Exp	blanation(s)			
17.3 17.4	Have there been any o If yes, give full informa		name changes, in the custodian(to:	(s) identified in 1	7.1 during the current qua	rter?	Yes	[]	No [X]
	1 Old Custo	odian	2 New Custodian	Date o	3 f Change	4 Reason			
17.5	make investment deci	isions on behalf of ccess to the invest	vestment advisors, investment ma the reporting entity. For assets the ment accounts"; "handle securi	at are managed ities"]					
		1 Name of Firm		2 Affiliati	on				
		ESTMENT ADVISERS	LLC	U	- <u></u>				
	WELLINGTON MANAGEMEN	NT COMPANY LLP		U					
			d in the table for Question 17.5, do more than 10% of the reporting e				Yes	[X]	No []
	17.5098 For firms/indi total assets u	viduals unaffiliated Inder managemen	d with the reporting entity (i.e. desi t aggregate to more than 50% of t	ignated with a "I the reporting en	J") listed in the table for Q tity's invested assets?	uestion 17.5, does the	Yes	[]	No [X]
17.6	For those firms or indi table below.	viduals listed in th	e table for 17.5 with an affiliation of	code of "A" (affil	iated) or "U" (unaffiliated),	provide the information for	the		
	1		2		3	4			5 tment jement
	Central Registration							Agree	ement
	Depository Number 2908	NEUBERGER BERMAN	Name of Firm or Individual INVESTMENT ADVISERS LLC	P	Legal Entity Identifier (LE WDS3.J.I631D5N70.JX661) Registered With SEC		(IMA) N0	Filed
	106595	WELLINGTON MANAG	EMENT COMPANY LLP		49300YHP12TEZNLCX41	SEC		N0	
18.1 18.2			urposes and Procedures Manual c			•		[X]	No []
19.	a. Documentation security is not a b. Issuer or obligo c. The insurer has	n necessary to perr available. or is current on all o s an actual expecta	eporting entity is certifying the follo nit a full credit analysis of the sect contracted interest and principal p ation of ultimate payment of all con 5GI securities?	urity does not ex payments. ntracted interes	kist or an NAIC CRP credi	t rating for an FE or PL	Yes	[]	No [X]
20.	 By self-designating PLGI securities, the reporting entity is certifying the following elements of each self-designated PLGI security: a. The security was purchased prior to January 1, 2018. b. The reporting entity is holding capital commensurate with the NAIC Designation reported for the security. c. The NAIC Designation was derived from the credit rating assigned by an NAIC CRP in its legal capacity as a NRSRO which is shown on a current private letter rating held by the insurer and available for examination by state insurance regulators. d. The reporting entity is not permitted to share this credit rating of the PL security with the SVO. Has the reporting entity self-designated PLGI securities? 						Yes	ſ 1	No [X]
21.	By assigning FE to a S		registered private fund, the reporti						
	b. The reporting er c. The security had January 1, 2019 d. The fund only of	ntity is holding cap d a public credit ra	to January 1, 2019. ital commensurate with the NAIC ting(s) with annual surveillance as		-	ity as an NRSRO prior to			
	in its legal capa	orted NAIC Desigr city as an NRSRO	Ids bonds in its portfolio. nation was derived from the public ual surveillance assigned by an N			ssigned by an NAIC CRP			

GENERAL INTERROGATORIES

PART 2 - PROPERTY & CASUALTY INTERROGATORIES

1.	If the reporting entity is a member of a pooling arrangement, did the agreement or the reporting entity's participation change?	Yes [] N	No []	N/A	[X]
2.	Has the reporting entity reinsured any risk with any other reporting entity and agreed to release such entity from liability, in whole or in part, from any loss that may occur on the risk, or portion thereof, reinsured?		Yes []	No	[X]]
3.1	Have any of the reporting entity's primary reinsurance contracts been canceled?		Yes []	No	[X]]
3.2	If yes, give full and complete information thereto.						
4.1	Are any of the liabilities for unpaid losses and loss adjustment expenses other than certain workers' compensation tabular reserves (see Annual Statement Instructions pertaining to disclosure of discounting for definition of " tabular reserves") discounted at a rate of interest greater than zero?		Yes []	No	[X]

4.2 If yes, complete the following schedule:

				N DURING PER	lod					
1	2	3	4	5	6	7	8	9	10	11
	Maximum	Discount	Unpaid	Unpaid			Unpaid	Unpaid		
Line of Business	Interest	Rate	Losses	LAE	IBNR	TOTAL	Losses	LAE	IBNR	TOTAL
		TOTAL								

5. Operating Percentages:

	5.1 A&H loss percent						%
	5.2 A&H cost containment percent						%
	5.3 A&H expense percent excluding cost containment expenses						%
6.1	Do you act as a custodian for health savings accounts?		Yes [] [No [X]	
6.2	If yes, please provide the amount of custodial funds held as of the reporting date	.\$					
6.3	Do you act as an administrator for health savings accounts?		Yes [] [No [X]	
6.4	If yes, please provide the balance of the funds administered as of the reporting date	\$					
7.	Is the reporting entity licensed or chartered, registered, qualified, eligible or writing business in at least two states?		Yes [] [No [X]	
7.1	If no, does the reporting entity assume reinsurance business that covers risks residing in at least one state other than the state of domicile of the reporting entity?		Yes [X] [No []	

SCHEDULE F - CEDED REINSURANCE

Showing All New Reinsurers - Current Year to Date

		Showing All New P	Reinsurers - v	Current Year to Date		
1	2	3	4	5	6	7
NAIC Company Code	ID Number	Name of Reinsurer	Domiciliary Jurisdiction	Type of Reinsurer	Certified Reinsurer Rating (1 through 6)	Effective Date of Certified Reinsurer Rating
Code	Number	Name of Keinsuler	Jungaletion	Type of Kensurer	(Tunough 0)	Trating
	•••••					
••••••						
		NC.		N		
			•••			
			1			
						·····
		l	·			r
						·····
•••••						
			[·····
			[
J			1			

SCHEDULE T - EXHIBIT OF PREMIUMS WRITTEN Current Year to Date - Allocated by States and Territories

				Current Year to Direct Premi	Date - Allocated b			Discolution	00 pr -:-!
			1 Active	Direct Premi	ums Written 3	Direct Losses Paid (Deducting Salvage) 5	Direct Loss	ses Unpaid
	States, etc.		Status (a)	Current Year To Date	Prior Year To Date	Current Year To Date	Prior Year To Date	Current Year To Date	Prior Year To Date
1.	Alabama	AL	N						
2.	Alaska	AK	N						
3.	Arizona	AZ	N						
4.	Arkansas	AR	N						
5.	California	CA	N						
6.	Colorado	CO	N						
7.	Connecticut	CT	N						
8.	Delaware	DE	N						
9.	District of Columbia	DC	N						
10.	Florida		N						
11.	Georgia	GA	N						
12.	Hawaii		N						
13.		ID	N						
14.	Illinois		N						
15.	Indiana		N						
16.	lowa	IA	N						
17.	Kansas		N						
18.	Kentucky	KY	N						
19.	Louisiana	LA	N						
20.	Maine		N						
21.	Maryland		N						
22.	Massachusetts		N						
23.	Michigan		N						
24.	Minnesota		N						
25.	Mississippi		N						
26.	Missouri	МО	N						
27.	Montana	MT	N						
28.	Nebraska		N						
29.	Nevada	NV	N						
30.	New Hampshire	NH	N						
31.	New Jersey		N						
32.	New Mexico		Ν						
33.	New York		N						
34.	North Carolina		N						
35.	North Dakota		N						
36.	Ohio		N						
37.	Oklahoma		N.						
38.	Oregon		N						
39.	Pennsylvania		N						
40.	Rhode Island				13 262 274	7,076,717	1 796 184	8 291 508	4 448 759
41.	South Carolina		N			,,,,,,,,,,,,,,,,,,,,,,,,,,,,,,,,,,,,,,,			
42.	South Dakota		N						
43.	Tennessee		N						
43. 44.	Texas		N						
44. 45.	Utah		N						
	Utan Vermont		N						
46. 47			NN						
47. 48	Virginia Washington		N						
48. 40	West Virginia		NNNN						
49. 50			NN						
50.	Wisconsin								
51.	Wyoming		NN						
52.	American Samoa		N						
53.	Guam		N						
54.	Puerto Rico		N						
55.	U.S. Virgin Islands	VI	N						
56.	Northern Mariana Islands	MD	N						
57.	Canada								
58. 50	Aggregate Other Alien	1101		15,686,377	13,262,274	7,076,717	1,796,184	0 201 500	A AAO 7E
59.	Totals		XXX	13,000,377	10,202,214	1,0/0,717	1,790,104	8,291,508	4,448,75
	DETAILS OF WRITE-								
			XXX						
			XXX						
58003.			XXX						
58998.	Summary of remaining								
	write-ins for Line 58 f		XXX						
=0000	overflow page								
20999.	Totals (Lines 58001 th 58003 plus 58998)(L								
	above)		XXX						
	· ·								

(a) Active Status Counts:

L - Licensed or Chartered - Licensed Insurance carrier or domiciled RRG.....

E - Eligible - Reporting entities eligible or approved to write surplus lines in the state (other

than their state of domicile - see DSLI).
 D - Domestic Surplus Lines Insurer (DSLI) - Reporting entities authorized to write surplus lines in the state of domicile.

R - Registered - Non-domiciled RRGs.....

Q - Qualified - Qualified or accredited reinsurer.

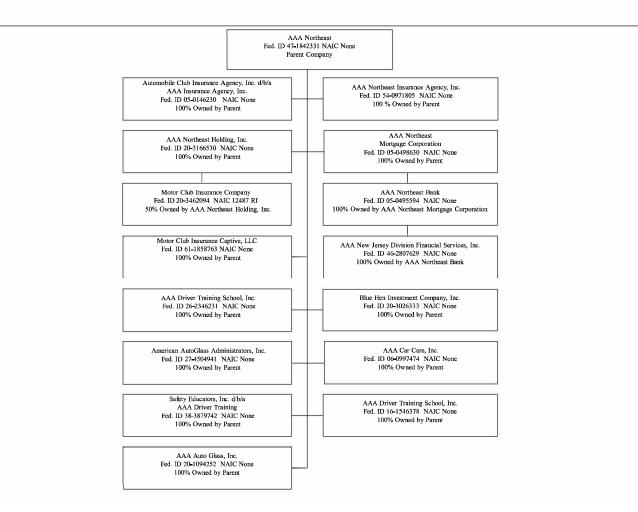
N - None of the above - Not allowed to write business in the state

...56

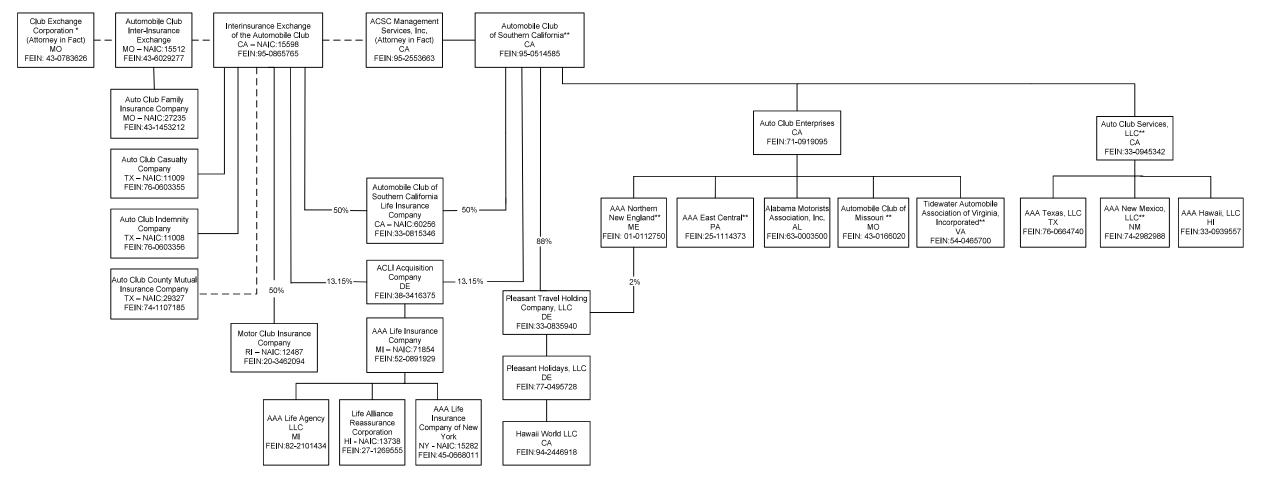
..1

Motor Club Insurance Company Schedule Y – INFORMATION CONCERNING ACTIVITIES OF INSURER MEMBERS OF A HOLDING COMPANY GROUP

PART 1 – ORGANIZATIONAL CHART



SCHEDULE Y – INFORMATION CONCERNING ACTIVITIES OF INSURER MEMBERS OF A HOLDING COMPANY GROUP PART 1 – ORGANIZATIONAL CHART



* Club Exchange Corporation, a Missouri corporation, the attorney-in-fact of the Automobile Club Inter-Insurance Exchange, is a wholly owned subsidiary of Automobile Club of Missouri.

CONTROL KEY: Possession of 100% of voting interests unless otherwise noted = _____

** See next two pages for additional subsidiaries and affiliates.

11.1

Contractual or other relationship = - - - - -

LIST OF ADDITIONAL SUBSIDIARIES/AFFILIATED COMPANIES

PARENT/CONTROLLING COMPANY	SUBSIDIARY/AFFILIATE
Auto Club Services, LLC	Automobile Club of Hawaii, Inc. (HI; FEIN N/A) Automobile Club of New Mexico, Inc. (NM; FEIN N/A) Automobile Club of Texas, Inc. (TX; FEIN 01-1855420)
AAA East Central	AAA East Central Insurance Agency, Inc. (PA; FEIN 25-0951930) Auto Club Driving Schools, Inc. (PA; FEIN 25-1846506) The Ashland County Automobile Club (OH; FEIN 34-0074310) The Massillon Automobile Club (OH; FEIN 34-0383238)
AAA New Mexico, LLC	All-City Towing, Inc. (NM; FEIN 85-0267099)
AAA Northern New England	AAA Car Care Center (ME; FEIN 01-0518954) AAA Driving School, Inc. (ME; FEIN 54-2106828) AAA Northern New England Insurance (ME; FEIN 01-0022895) Hewins Travel LLC (ME; FEIN N/A) Triple A Leasing (ME; FEIN 01-0411376)
Automobile Club of Missouri	AAA Arkansas Insurance Agency, Inc. (AR; FEIN 52-0958851) Club Insurance Agency, Inc. (MO; FEIN 43-0822493) ACLI Acquisition Company (DE FEIN: 38-3416375) (0.1% ownership)
Automobile Club of Southern California	Automobile Club of California (CA; FEIN N/A)

CONTROL KEY:	Subsidiaries/affiliated companies are wholly controlled by their respective parent/controlling company unless otherwise noted
FEIN KEY:	Non-operating entities with no FEIN = N/A

LIST OF ADDITIONAL SUBSIDIARIES/AFFILIATED COMPANIES - CONTINUED

PARENT/CONTROLLING COMPANY	SUBSIDIARY/AFFILIATE
Tidewater Automobile Association of Virginia, Incorporated	AAA Tidewater Virginia Car Care Center, LLC (VA; FEIN 54-2040600) AAA Tidewater Virginia Fleet Operations, LLC (VA; FEIN 27-2311305) TAA Chesapeake Branch Office Property, LLC (VA; FEIN N/A) TAA Corporate Center Office Property, LLC (VA; FEIN N/A) TAA Greenbrier Car Care Center Property, LLC (VA; FEIN N/A) TAA Hampton Branch/Car Care Center Property, LLC (VA; FEIN N/A) TAA Newport News Branch Property, LLC (VA; FEIN N/A) TAA Norfolk Car Care Center Property, LLC (VA; FEIN N/A) TAA Suffolk Branch Car Care Center Property, LLC (VA; FEIN N/A) TAA Suffolk Branch Car Care Center Property, LLC (VA; FEIN N/A) TAA Virginia Beach Branch Property, LLC (VA; FEIN N/A) TAA Williamsburg Branch/Car Care Center Property, LLC (VA; FEIN N/A)

CONTROL KEY:	Subsidiaries/affiliated companies are wholly controlled by their respective parent/controlling company unless otherwise noted
FEIN KEY:	Non-operating entities with no FEIN = N/A

SCHEDULE Y PART 1A - DETAIL OF INSURANCE HOLDING COMPANY SYSTEM

1	2	2	4	5	6	7	0	0	10	11	12	13	14	15	16
	2	3	4	э	o	1	o	э	10	''		IJ If	14	15	10
											Туре				
											of Control	Control			
											(Ownership,	is		ls an	
						Name of Securities			Relation-		Board,	Owner-		SCA	
						Exchange		Domi-	ship		Management,	ship		Filing	
		NAIC				if Publicly Traded	Names of	ciliary	to		Attorney-in-Fact,	Provide		Re-	
Crown			ID	Federal		(U.S. or	Parent, Subsidiaries	Loca-		Directly Controlled by	Influence,	Percen-	Ultimate Controlling	quired	
Group		Company			011/				Reporting						
Code	Group Name	Code	Number	RSSD	CIK	International)	Or Affiliates	tion	Entity	(Name of Entity/Person)	Other)	tage	Entity(ies)/Person(s)	(Y/N)	Ŷ
	Auto Club Enterprises Insurance Group									Interinsurance Exchange of the Automobile					
1318		12487	20-3462094				Motor Club Insurance Company	RI	RE	Club	Ownership		See Note Below	N	
	Auto Club Enterprises Insurance Group														
1318		12487	20-3462094				Motor Club Insurance Company	RI	RE	AAA Northeast Holding, Inc	Ownership		See Note Below	N	
			47-1842331				AAA Northeast	DE	UIP					N	
							Automobile Club Insurance Agency, Inc. d/b/a								
			05-0146230				AAA Insurance Agency, Inc.	RI	NIA	AAA Northeast	Ownership	100,000	AAA Northeast	Ν	
			54-0971805				AAA Northeast Insurance Agency, Inc.	MA	NIA	AAA Northeast	Ownership	100.000	AAA Northeast	N	
			20-3166530				AAA Northeast Holding, Inc.	RI	UDP	AAA Northeast	Ownership	100.000	AAA Northeast	N	
			05-0498630				AAA Northeast Mortgage Corporation	RI	NIA	AAA Northeast	Owner ship	100.000	AAA Northeast	N	1
			05-0495594				AAA Northeast Bank	RI	NIA	AAA Northeast Mortgage Corporation	Ownership	100.000	AAA Nor theast	N	
			+50004				AAA New Jersev Division Financial Services.			The second secon	omoronip				
			46-2807629				Inc.	NJ	NIA	AAA Northeast Bank	Ownership		AAA Northeast	N	
			46-2807629 20-1094252				AAA Auto Glass. Inc.	NJ RI	NIA NIA	AAA Northeast Bank AAA Northeast	Ownership		AAA Northeast AAA Northeast	IV	
														N N	
			20-3026333				Blue Hen Investment Company, Inc.	DE	NIA	AAA Northeast	Ownership		AAA Northeast	N	
			26-2346231				AAA Driver Training School, Inc.	MA	NIA	AAA Northeast	Ownership		AAA Northeast	N	
			27-4504941				American AutoGlass Administrators, Inc	RI	NIA	AAA Northeast	Ownership		AAA Northeast	N	
			06-0997474				AAA Car Care, Inc	CT	NIA	AAA Northeast	Ownership		AAA Northeast	N	
							Safety Educators, Inc d/b/a AAA Driver								
			38-3879742				Training	RI	NIA	AAA Northeast	Ownership		AAA Northeast	N	
			16-1546378				AAA Driver Training School, Inc	NY	NIA	AAA Northeast	Ownership		AAA Northeast	N	
			61-1858763				Motor Club Insurance Captive, LLC	VT	IA	AAA Northeast	Ownership		AAA Northeast	N	
	Auto Club Enterprises Insurance Group						Interinsurance Exchange of the Automobile						Automobile Club of Southern California		
1318	· · ·		95-0865765				Club	CA	UDP	Automobile Club of Southern California	Board of Directors			N	
	Auto Club Enterprises Insurance Group									Interinsurance Exchange of the Automobile			Automobile Club of Southern California		
1318		15512	43-6029277				Automobile Club Inter-Insurance Exchange	MO	IA	Club	Board of Directors			N	1
	Auto Club Enterprises Insurance Group												Automobile Club of Southern California		
1318		27235	43-1453212				Auto Club Family Insurance Company	MO	IA	Automobile Club Inter-Insurance Exchange	Ownership	100,000		N	
	Auto Club Enterprises Insurance Group		10 1100212				nato orab ramity mouranee company			Interinsurance Exchange of the Automobile			Automobile Club of Southern California		
1318	Auto orub Litterprises mourance uroup		76-0603355				Auto Club Casualty Company	тх	IA	Club	Ownership	100.000		N	
	Auto Club Enterprises Insurance Group		70-0003333				Auto orub casuarty company	1 ^		Interinsurance Exchange of the Automobile	owner strip		Automobile Club of Southern California		
1318	Auto crub Enterprises insurance droup	11008	76-0603356				Auto Club Indemnity Company	ТХ	IA	Club	Ownership	100.000	Automobile club of Southern california	N	
	Auto Olub Estas sizes laserado Osua		/0-0003330				Auto crub indemnity company	1 ٨	······	Interinsurance Exchange of the Automobile	owner snip		Automobile Club of Southern California	N	
1010	Auto Club Enterprises Insurance Group	00007	74 1107105				Auto Olub Origita Matural Jaconson Original	тх	1.4		M		Automobile club of Southern California	м	
1318	Auto Olub Fatan aire d	29327	74-1107185				Auto Club County Mutual Insurance Company	١٨	IA	Club	Management			N	
1010	Auto Club Enterprises Insurance Group	00050	00.0045040				Automobile Club of Southern California Life	~	1.4	Interinsurance Exchange of the Automobile	0	50.000	Automobile Club of Southern California		
1318		60256	33-0815346				Insurance Company	CA	IA	Club	Ownership			N	
	Auto Club Enterprises Insurance Group						Automobile Club of Southern California Life						Automobile Club of Southern California	1	1
1318			33-0815346				Insurance Company	CA	IA	Automobile Club of Southern California	Ownership			N	
	AAA Life Group	71854	52-0891929				AAA Life Insurance Company	MI	IA	ACLI Acquisition Company	Ownership		ACLI Acquisition Company	N	
	AAA Life Group	13738	27-1269555				Life Alliance Reassurance Corporation	HI	IA	AAA Life Insurance Company	Ownership		ACLI Acquisition Company	N	
4853	AAA Life Group		45-0668011				AAA Life Insurance Company of New York	NY	IA	AAA Life Insurance Company	Ownership		ACLI Acquisition Company	N	
4853	AAA Life Group		82-2101434				AAA Life Agency, LLC	MI	NIA	AAA Life Insurance Company	Ownership		ACLI Acquisition Company	N	
							ACSC Management Services, Inc. (Attorney-in-						Automobile Club of Southern California		
			95-2553663				Fact)	CA	NIA	Automobile Club of Southern California	Ownership.			N	
			95-0514585				Automobile Club of Southern California	CA	NIA	N/A			N/A	N	
										Interinsurance Exchange of the Automobile					
			38-3416375				ACLI Acquisition Company	DE	NIA	Club	Ownership	13, 150	See Note Below	Ν	2
			38-3416375				ACLI Acquisition Company	DE	NIA	Automobile Club of Southern California	Ownership		See Note Below	N.	
			38-3416375				ACLI Acquisition Company	DE DE	NIA	Automobile Club of Missouri	Ownership		See Note Below	N	
			00-0410070				Club Exchange Corporation (Attorney-in-Fact)		NIA		omicranip		Automobile Club of Southern California		
			43-0783626				Crub Exchange corporation (Attorney-In-Fact)	MO	NIA	Automobile Club of Missouri	Ownership	100,000	Automobile club of Southern california	м	1
			43-0/83020					NU	NIA	AULOMODITE CIUD OT MISSOURI	owner sn1p			N	
													Automobile Club of Southern California	I	-
			33-0835940				Pleasant Travel Holding Company, LLC	DE	NIA	Automobile Club of Southern California	Ownership			N	5

SCHEDULE Y PART 1A - DETAIL OF INSURANCE HOLDING COMPANY SYSTEM

	2	3	4	5	6	7	8	9	10	11	12	13	14	15	16
	Z	5	4	5	0	I	8	9	10	11	Type	lf	14	15	10
											of Control	Control			
											(Ownership,	is		ls an	
						Name of Securities			Relation-		Board,	Owner-		SCA	
						Exchange		Domi-	ship		Management,	ship		Filing	
		NAIC				if Publicly Traded	Names of	ciliary	to		Attorney-in-Fact,	Provide		Re-	
Group		Company	ID	Federal		(U.S. or	Parent. Subsidiaries	Loca-	Reporting	Directly Controlled by	Influence,	Percen-	Ultimate Controlling	quired?	
Code	Group Name	Code	Number	RSSD	CIK	International)	Or Affiliates	tion	Entity	(Name of Entity/Person)	Other)	tage	Entity(ies)/Person(s)	(Y/N)	*
oouc	Cloup Name	Oouc	Number	ROOD	OIIX	international)	Of Athildes	uon	Linuty		Other)	lage	Automobile Club of Southern California	(1/13)	+
			33-0835940				Pleasant Travel Holding Company, LLC	DE	NIA	AAA Northern New England	Ownership			N	
										· · · · · · · · · · · · · · · · · · ·			Automobile Club of Southern California		
			77-0495728				Pleasant Holidays, LLC	DE	NIA	Pleasant Travel Holding Company, LLC	Ownership	100.000		N	
													Automobile Club of Southern California		
			94-2446918				Hawaii World LLC	CA	NIA	Pleasant Holidays, LLC	Ownership	100.000		N	
			71-0919095				Auto Club Enterprises	CA	NIA	Automobile Club of Southern California	Other		Automobile Club of Southern California	М	
			7 1-09 19095				Auto Club Enterprises	UA	NIA	Automobile club of Southern california	other		Automobile Club of Southern California	N.	s
			43-0166020				Automobile Club of Missouri	MO	NIA	Auto Club Enterprises	Other			N	3
										·····			Automobile Club of Southern California		
			25-1114373				AAA East Central	PA	NIA	Auto Club Enterprises	Other			N	3
													Automobile Club of Southern California		
			63-0003500				Alabama Motorists Association, Inc.	AL	NIA	Auto Club Enterprises	Other			N	3
			01 0110750				AAA Nontheon New Fundand	115	NI 4	Auto Olub Estas sizes	Other		Automobile Club of Southern California	м	0
			01-0112750				AAA Northern New England	ME	NIA	Auto Club Enterprises	Other		Automobile Club of Southern California	N	3
			33-0945342				Auto Club Services, LLC	CA	NIA	Automobile Club of Southern California	Ownership	100.000	Automobile club of Southern california	N	
			00 00 100 12										Automobile Club of Southern California		
			76-0664740				AAA Texas, LLC	TX	NIA	Auto Club Services, LLC	Ownership			N	
													Automobile Club of Southern California		
			74-2982988				AAA New Mexico, LLC	NM	NIA	Auto Club Services, LLC	Ownership	100.000		N	
													Automobile Club of Southern California		
			33-0939557				AAA Hawaii, LLC	HI	NIA	Auto Club Services, LLC	Ownership	100.000	Automobile Olub of Ocutherry Oclifornia	N	
			00-0000000				Automobile Club of Hawaii, Inc.	н	NIA	Auto Club Services, LLC	Ownership.	100.000	Automobile Club of Southern California	N	
			00-000000				Automobile club of hawall, inc.			Auto club Services, LLo	owner simp		Automobile Club of Southern California		
			00-0000000				Automobile Club of New Mexico, Inc.	NM	NIA	Auto Club Services, LLC	Ownership			N.	
													Automobile Club of Southern California		
			01-1855420				Automobile Club of Texas, Inc	TX	NIA	Auto Club Services, LLC	Ownership	100.000		N	
													Automobile Club of Southern California		
			25-0951930				AAA East Central Insurance Agency, Inc.	PA	NIA	AAA East Central	Ownership	100.000	Automobile Club of Southern California	N	
			25-1846506				Auto Club Driving Schools, Inc	PA	NIA	AAa-East Central	Ownership	100.000	Automobile club of Southern california	N	
			20 1010000				nate erab briving concere, the						Automobile Club of Southern California		
			34-0074310				The Ashland County Automobile Club	0H	NIA	AAA East Central	Other			N	
													Automobile Club of Southern California		
			34-0383238				The Massillon Automobile Club	0H	NIA	AAA East Central	Other			N	3
			05 0007000				All Other Testing Law			AAA Nee Herrise 11.0	0 mmmhi	100,000	Automobile Club of Southern California		
			85-0267099				All-City Towing, Inc	NM	NIA	AAA New Mexico, LLC	Ownership	100.000	Automobile Club of Southern California	N	
			01-0518954				AAA Car Care Center	ME	NIA	AAA Northern New England	Ownership		Automobile club of Southern carifornia	N	
			01 0010001										Automobile Club of Southern California		
			54-2106828				AAA Driving School, Inc.	ME	NIA	AAA Northern New England	Ownership			N	
							-			-	-		Automobile Club of Southern California		
			01-0022895				AAA Northern New England Insurance	ME	NIA	AAA Northern New England	Ownership	100.000		N	
			00.000000				Use instantial ALO		NU 4	AAA Naabhaan Neu Frail	0 mmmhi	100,000	Automobile Club of Southern California		
			00-0000000				Hewins Travel LLC	ME	NIA	AAA Northern New England	Ownership	100.000	Automobile Club of Southern California	N	
			01-0411376				Triple A Leasing	ME	NIA	AAA Northern New England	Ownership			N	
							The meaning			and the there is a second s			Automobile Club of Southern California		
			52-0958851				AAA Arkansas Insurance Agency, Inc	AR	NIA	Automobile Club of Missouri	Ownership			N	
													Automobile Club of Southern California		
			43-0822493				Club Insurance Agency, Inc.	MO	NIA	Automobile Club of Missouri	Ownership	100.000		N	<u></u>

SCHEDULE Y PART 1A - DETAIL OF INSURANCE HOLDING COMPANY SYSTEM

1	2	3	4	5	6	7	8	9	10	11	12	13	14	15	16
											Туре	lf			
											of Control	Control			
											(Ownership,	is		ls an	
						Name of Securities			Relation-		Board.	Owner-		SCA	
						Exchange		Domi-	ship		Management.	ship		Filina	
		NAIC				if Publicly Traded	Names of	ciliarv	to		Attorney-in-Fact,	Provide		Re-	
Group		Company	ID	Federal		(U.S. or	Parent, Subsidiaries	Loca-	Reporting	Directly Controlled by	Influence.	Percen-	Ultimate Controlling	quired?	
Code	Group Name	Code	Number	RSSD	CIK	International)	Or Affiliates	tion	Entity	(Name of Entity/Person)	Other)	tage	Entity(ies)/Person(s)	(Y/N)	*
Code	Cloup Name	Coue	Number	ROOD	OIX	international)	Of Allillates	uon	Linuty	(Name of Entity/Ferson)	Other)	lage	Automobile Club of Southern California	(1/1)	
			00-0000000				Automobile Club of California	CA	NIA	Automobile Club of Southern California	Ownership	100.000	Automobile club of Southern carrionna	N	
			00 0000000				Tidewater Automobile Association of Virginia,	vn			owner arrp		Automobile Club of Southern California		
			54-0465700				Incorporated	VA	NIA	Auto Club Enterprises	Other			N	3
			0.0000000000000000000000000000000000000							Tidewater Automobile Association of			Automobile Club of Southern California		
			54-2040600				AAA Tidewater Virginia Car Care Center, LLC .	VA		Virginia. Incorporated	Ownership	100.000		N	
							AAA Tidewater Virginia Fleet Operations, LLC			Tidewater Automobile Association of			Automobile Club of Southern California		
			27-2311305					VA	NIA	Virginia, Incorporated	Ownership			N	
										Tidewater Automobile Association of			Automobile Club of Southern California		
			00-000000				TAA Chesapeake Branch Office Property, LLC	VA		Virginia, Incorporated	Ownership			N	
										Tidewater Automobile Association of			Automobile Club of Southern California		
			00-000000				TAA Corporate Center Office Property, LLC	VA		Virginia, Incorporated	Ownership			N	
							TAA Greenbrier Car Care Center Property, LLC			Tidewater Automobile Association of			Automobile Club of Southern California		
			00-0000000					VA		Virginia, Incorporated	Ownership			N	
			00-0000000				TAA Hampton Branch/Car Care Center Property,			Tidewater Automobile Association of		100.000	Automobile Club of Southern California		
•••••		••••••	00-0000000					VA		Virginia, Incorporated	Ownership		Automobile Club of Southern California	N	•••••
			00-0000000				TAA Newport News Branch Property, LLC	VA		Tidewater Automobile Association of Virginia, Incorporated	Ownership	100.000	Automobile club of Southern California	N	
			00-0000000				TAA Newport News Branch Property, LLC	VA		Tidewater Automobile Association of	owner simp		Automobile Club of Southern California	N	
			00-000000				TAA Norfolk Car Care Center Property, LLC	V۵		Virginia. Incorporated	Ownership	100.000	Automobile club of Southern california	N	
			00 0000000				TAA Suffolk Branch Car Care Center Property,			Tidewater Automobile Association of	owner amp		Automobile Club of Southern California		
			00-000000					VA		Virginia. Incorporated	Ownership.	100.000		N	
										Tidewater Automobile Association of	P		Automobile Club of Southern California		
			00-0000000				TAA Virginia Beach Branch Property, LLC	VA		Virginia, Incorporated	Ownership			N	
							TAA Williamsburg Branch/Car Care Center			Tidewater Automobile Association of	,		Automobile Club of Southern California		
			00-000000				Property, LLC	VA		Virginia, Incorporated	Ownership			N	
1															

	Asterisk	Explanation
1		ACSC Management Services, Inc. serves as the attorney-in-fact for Interinsurance Exchange of the Automobile Club. Club Exchange Corporation serves as the attorney-in-fact for Automobile Club Inter-Insurance Exchange.
2		Interinsurance Exchange of the Automobile Club and Automobile Club of Southern California each own 13.15% of ACLI Acquisition Company. Automobile Club of Missouri owns 0.1% of ACLI Acquisition Company. The remainder is owned by several non-affilated entities.
3		Possession of voting interests in nonprofit corporation.
4		Interinsurance Exchange of the Automobile Club owns a 50% interest in Motor Club Insurance Company. The remainder is owned by a non-affiliated entity.
5		Effective January 1, 2020, The Automobile Club of Southern California owns an 88% interest in Pleasant Travel Holding Company, LLC (PTHC) and AAA Northern New England owns a 2% interest in PTHC. The remainder is owned by several non-affiliated entities.

STATEMENT AS OF JUNE 30, 2020 OF THE MOTOR CLUB INSURANCE COMPANY PART 1 - LOSS EXPERIENCE

			4		
	Line of Business	1 Direct Premiums Earned	2 Direct Losses Incurred	3 Direct Loss Percentage	Prior Year to Date Direct Loss Percentage
1.	Fire			*	
2.	Allied Lines				
3.	Farmowners multiple peril				
4.	Homeowners multiple peril				
5.	Commercial multiple peril				
6.	Mortgage guaranty				
8.	Ocean marine				
9.	Inland marine				
10.	Financial guaranty				
11.1	Medical professional liability - occurrence				
11.2	Medical professional liability - claims-made				
12.	Earthquake				
13.	Group accident and health				
14.	Credit accident and health				
15.	Other accident and health				
16.	Workers' compensation				
17.1	Other liability - occurrence				
17.2	Other liability - claims-made				
17.3	Excess workers' compensation				
18.1	Products liability - occurrence				
18.2	Products liability - claims-made				
19.1.19.2	Private passenger auto liability			60.5	80.3
19.3.19.4	Commercial auto liability	,200,001			
21.	Auto physical damage			.51.3	.82.2
22.	Aircraft (all perils)				
23.	Fidelity				
24.	Surety				
26.	Burglary and theft				
27.	Boiler and machinery				
28.	Credit				
29.	International				
30.	Warranty				
31.	Reinsurance - Nonproportional Assumed Property			XXX	XXX
32.	Reinsurance - Nonproportional Assumed Liability		XXX		XXX
33.	Reinsurance - Nonproportional Assumed Financial Lines	XXX		XXX	XXX
34.	Aggregate write-ins for other lines of business				
35.	Totals	15,630,397	8,301,442	53.1	76.8
	DETAILS OF WRITE-INS				
3401.					
3402.					
3403.					
3498.	Summary of remaining write-ins for Line 34 from overflow page				
3499.	Totals (Lines 3401 through 3403 plus 3498)(Line 34 above)				

PART 2 - DIRECT PREMIUMS WRITTEN

	Line of Durlinger	1 Current Quarter	2 Current	3 Prior Year Year to Date
1.	Line of Business		Year to Date	
2.	Allied Lines			
3.	Farmowners multiple peril			
4.	Homeowners multiple peril			3.612.404
5.	Commercial multiple peril			
6.	Mortgage guaranty			
8.	Ocean marine			
9.	Inland marine			
10.	Financial guaranty			
11.1	Medical professional liability - occurrence			
11.2	Medical professional liability - claims-made			
12.	Earthquake			
13.	Group accident and health			
14.	Credit accident and health			
15.	Other accident and health			
16.	Workers' compensation			
17.1	Other liability - occurrence			
17.2	Other liability - claims-made			
17.3	Excess workers' compensation			
18.1	Products liability - occurrence			
18.2	Products liability - claims-made			
	Private passenger auto liability			
	Commercial auto liability			
21.	Auto physical damage			
22.	Aircraft (all perils)			
23.	Fidelity			
24.	Surety			
26.	Burglary and theft			
27.	Boiler and machinery			
28.	Credit			
29.	International			
30.	Warranty			
31.	Reinsurance - Nonproportional Assumed Property			
32.	Reinsurance - Nonproportional Assumed Liability			
33.	Reinsurance - Nonproportional Assumed Financial Lines			
34.	Aggregate write-ins for other lines of business			
35.	Totals	7,544,935	15,686,377	13,262,274
	DETAILS OF WRITE-INS			
3401.				
3402.				
3403.				
3498.	Summary of remaining write-ins for Line 34 from overflow page			
3499.	Totals (Lines 3401 through 3403 plus 3498)(Line 34 above)			

PART 3 (000 omitted) LOSS AND LOSS ADJUSTMENT EXPENSE RESERVES SCHEDULE

	1	2	3	4	5	6	7	8	9	10	11	12	13
Years in Which Losses Occurred	Prior Year-End Known Case Loss and LAE Reserves	Prior Year- End IBNR Loss and LAE Reserves	Total Prior Year-End Loss and LAE Reserves (Cols. 1+2)	2020 Loss and LAE Payments on Claims Reported as of Prior Year-End	2020 Loss and LAE Payments on Claims Unreported as of Prior Year-End	Total 2020 Loss and LAE Payments (Cols. 4+5)	Q.S. Date Known Case Loss and LAE Reserves on Claims Reported and Open as of Prior Year End	LAE Reserves on	Q.S. Date IBNR Loss and LAE Reserves	Total Q.S. Loss and LAE Reserves (Cols.7+8+9)	Prior Year-End Known Case Loss and LAE Reserves Developed (Savings)/ Deficiency (Cols.4+7 minus Col. 1)	Prior Year-End IBNR Loss and LAE Reserves Developed (Savings)/ Deficiency (Cols. 5+8+9 minus Col. 2)	Prior Year-End Total Loss and LAE Reserve Developed (Savings)/ Deficiency (Cols. 11+12)
. 2017 + Prior													
. 2018		0	0									0	
. Subtotals 2018 + Prior		0	0									0	
. 2019													
5. Subtotals 2019 + Prior		0	0									0	
. 2020	XXX										XXX		
7. Totals		0	0									0	
 Prior Year-End Surplus As Regards Policyholders 	57,456										Col. 11, Line 7 As % of Col. 1 Line 7	Col. 12, Line 7 As % of Col. 2 Line 7	Col. 13, Line 7 As % of Col. 3 Line 7
											1.	2. (94.1)	3. (94.1)
													Col. 13, Line 7

As a % of Col. 1 Line 8

4. 0.0

14


SUPPLEMENTAL EXHIBITS AND SCHEDULES INTERROGATORIES

The following supplemental reports are required to be filed as part of your statement filing. However, in the event that your company does not transact the type of business for which the special report must be filed, your response of NO to the specific interrogatory will be accepted in lieu of filing a "NONE" report and a bar code will be printed below. If the supplement is required of your company but is not being filed for whatever reason enter SEE EXPLANATION and provide an explanation following the interrogatory questions.

		Response
1.	Will the Trusteed Surplus Statement be filed with the state of domicile and the NAIC with this statement?	NO
2.	Will Supplement A to Schedule T (Medical Professional Liability Supplement) be filed with this statement?	NO
3.	Will the Medicare Part D Coverage Supplement be filed with the state of domicile and the NAIC with this statement?	NO
4.	Will the Director and Officer Insurance Coverage Supplement be filed with the state of domicile and the NAIC with this statement?	NO

Explanations:

- 1. The data for this supplement is not required to be filed.
- 2. The data for this supplement is not required to be filed.
- 3. The data for this supplement is not required to be filed.
- 4. The data for this supplement is not required to be filed.
- Bar Codes: 1. Trusteed Surplus Statement [Document Identifier 490]
- 2. Supplement A to Schedule T [Document Identifier 455]
- 3. Medicare Part D Coverage Supplement [Document Identifier 365]
- 4. Director and Officer Supplement [Document Identifier 505]



NONE

SCHEDULE A - VERIFICATION Real Estate

		1	2
			Prior Year Ended
		Year to Date	December 31
1.	Book/adjusted carrying value, December 31 of prior year		
2.	Cost of acquired:		
	2.1 Actual cost at time of acquisition		
	2.2 Additional investment made after acquisition		
3.	Current year change in encumbrances		
4.	Total gain (loss) on disposals		
5.	Deduct amounts received on disposals		
6.	Total foreign exchange change in book/adjusted erving and		
7.	Deduct current year's other than temporary impainment recognized		
8.	Deduct current year's depreciation		
9.	Book/adjusted carrying value at the end of current period (Lines 1+2+3+4-5+6-7-8)		
10.	Deduct total nonadmitted amounts		
11.	Statement value at end of current period (Line 9 minus Line 10)		

SCHEDULE B - VERIFICATION

	<u> </u>	1	2
		Verste Dete	Prior Year Ended
		Year to Date	December 31
1.	Book value/recorded investment excluding accrued interest, December 31 of prior year		
2.	Cost of acquired:		
	2.1 Actual cost at time of acquisition		
	2.2 Additional investment made after acquisition		
3.	Capitalized deferred interest and other		
4.	Accrual of discount		
5.	Unrealized valuation increase (decrease)		
6.	Total gain (loss) on disposals		
7.	Deduct amounts received on disposals		
8.	Deduct amortization of premium and mortgage in test prime and the miting meets and the miting		
9.	Total foreign exchange change in book value/recurred involutionent exchange accrued interest international internationa		
10.	Deduct current year's other than temporary impairment recognized		
11.	Book value/recorded investment excluding accrued interest at end of current period (Lines 1+2+3+4+5+6-7-8+9-10)		
12.	Total valuation allowance		
13.	Subtotal (Line 11 plus Line 12)		
14.	Deduct total nonadmitted amounts		
15.	Statement value at end of current period (Line 13 minus Line 14)		

SCHEDULE BA - VERIFICATION

	Other Long-Term Invested Assets	1	2
			Prior Year Ended
		Year to Date	December 31
1.	Book/adjusted carrying value, December 31 of prior year		
2.	Cost of acquired:		
	2.1 Actual cost at time of acquisition		
	2.2 Additional investment made after acquisition		
3.	Capitalized deferred interest and other		
4.	Accrual of discount		
5.	Unrealized valuation increase (decrease)		
6.	Total gain (loss) on disposals		
7.	Deduct amounts received on disposals		
8.	Deduct amortization of premium and depreciation		
9.	Total foreign exchange change in book/adjusted carrying value		
10.	Deduct current year's other than temporary impairment recognized		
11.	Book/adjusted carrying value at end of current period (Lines 1+2+3+4+5+6-7-8+9-10)		
12.	Deduct total nonadmitted amounts		
13.	Statement value at end of current period (Line 11 minus Line 12)		

SCHEDULE D - VERIFICATION

Bonds and Stocks

		1	2
			Prior Year Ended
		Year to Date	December 31
1.	Book/adjusted carrying value of bonds and stocks, December 31 of prior year		
2.	Cost of bonds and stocks acquired		
3.	Accrual of discount		
4.	Unrealized valuation increase (decrease)	(1,082,785)	6,555,984
5.	Total gain (loss) on disposals		
6.	Deduct consideration for bonds and stocks disposed of		
7.	Deduct amortization of premium		
8.	Total foreign exchange change in book/adjusted carrying value		
9.	Deduct current year's other than temporary impairment recognized		
10.	Total investment income recognized as a result of prepayment penalties and/or acceleration fees		
11.	Book/adjusted carrying value at end of current period (Lines 1+2+3+4+5-6-7+8-9+10)	61,568,040	
12.	Deduct total nonadmitted amounts		
13.	Statement value at end of current period (Line 11 minus Line 12)	61,568,040	60,397,547

SCHEDULE D - PART 1B

Showing the Acquisitions, Dispositions and Non-Trading Activity During the Current Quarter for all Bonds and Preferred Stock by NAIC Designation

	aring the Current Quarter for	2	3	4	5	6	7	8
	Book/Adjusted		-		Book/Adjusted	Book/Adjusted	Book/Adjusted	Book/Adjusted
	Carrying Value	Acquisitions	Dispositions	Non-Trading Activity	Carrying Value	Carrying Value	Carrying Value	Carrying Value
NAIC Designation	Beginning of Current Quarter	During Current Quarter	During Current Quarter	During Current Quarter	End of First Quarter	End of Second Quarter	End of Third Quarter	December 31 Prior Year
			ourion durior					The real
BONDS								
1. NAIC 1 (a)		5,877,350	4,041,366	(329,139)				24,921,149
2. NAIC 2 (a)		2, 396, 329	1,396,054		4,390,730	5,706,524		4,515,857
3. NAIC 3 (a)								
4. NAIC 4 (a)								
5. NAIC 5 (a)								
6. NAIC 6 (a)								
7. Total Bonds	28,974,769	8,293,679	5,496,186	17,390	28,974,769	31,789,652		29,497,591
PREFERRED STOCK								
8. NAIC 1								
9. NAIC 2								
10. NAIC 3								
11. NAIC 4								
12. NAIC 5								
13. NAIC 6								
14. Total Preferred Stock								

(a) Book/Adjusted Carrying Value column for the end of the current reporting period includes the following amount of short-term and cash equivalent bonds by NAIC designation:

Schedule DA - Part 1 - Short-Term Investments

ΝΟΝΕ

Schedule DA - Verification - Short-Term Investments

NONE

Schedule DB - Part A - Verification - Options, Caps, Floors, Collars, Swaps and Forwards **NONE**

Schedule DB - Part B - Verification - Futures Contracts

ΝΟΝΕ

Schedule DB - Part C - Section 1 - Replication (Synthetic Asset) Transactions (RSATs) Open **NONE**

Schedule DB-Part C-Section 2-Reconciliation of Replication (Synthetic Asset) Transactions Open **NONE**

Schedule DB - Verification - Book/Adjusted Carrying Value, Fair Value and Potential Exposure of Derivatives

ΝΟΝΕ

SCHEDULE E - PART 2 - VERIFICATION (Cash Equivalents)

	(Cash Equivalents)	1	2
		Year To Date	Prior Year Ended December 31
1.	Book/adjusted carrying value, December 31 of prior year	1,429,378	
2.	Cost of cash equivalents acquired	1,118,544	
3.	Accrual of discount		2,578,594
4.	Unrealized valuation increase (decrease)		
5.	Total gain (loss) on disposals		
6.	Deduct consideration received on disposals		1,762,670
7.	Deduct amortization of premium		
8.	Total foreign exchange change in book/adjusted carrying value		
9.	Deduct current year's other than temporary impairment recognized		
10.	Book/adjusted carrying value at end of current period (Lines 1+2+3+4+5-6-7+8-9)	2,547,922	1,429,378
11.	Deduct total nonadmitted amounts		
12.	Statement value at end of current period (Line 10 minus Line 11)	2,547,922	1,429,378

Schedule A - Part 2 - Real Estate Acquired and Additions Made

ΝΟΝΕ

Schedule A - Part 3 - Real Estate Disposed **NONE**

Schedule B - Part 2 - Mortgage Loans Acquired and Additions Made **NONE**

Schedule B - Part 3 - Mortgage Loans Disposed, Transferred or Repaid **NONE**

Schedule BA - Part 2 - Other Long-Term Invested Assets Acquired and Additions Made **NONE**

Schedule BA - Part 3 - Other Long-Term Invested Assets Disposed, Transferred or Repaid

ΝΟΝΕ

SCHEDULE D - PART 3

1	2	3	4		6	7	8	9	10
									NAIC
									Designation
					Niverban of			Deid for Assessed	and
CUSIP			Data		Number of			Paid for Accrued	Admini-
Identification	Description	Foreign	Date Acquired	Name of Vendor	Shares of Stock	Actual Cost	Par Value	Interest and Dividends	strative Symbol
36179V-N2-2	GNMA Pool #MA6709 2.500% 06/20/50	TUTEIGIT	06/22/2020	Barclavs Capital	SIUCK	459.751	437.500	729	
36179V-N3-0	GNMA Pool #MA6710 3.000% 06/20/50			Morgan Stanley					
36179V-QS-2	GNMA Pool #MA6765 2.500% 07/20/50		06/22/2020	Morgan Stanley					
36179V-QT-0 912810-SC-3	. GNMA Pool #MA6766 3.000% 07/20/50 US Treasury Bond 3.125% 05/15/48		06/22/2020 05/29/2020	Norgan Stanley					
912810-SC-3	US Treasury Bond 3. 125% 05/15/48			Various Goldman Sachs			135.000		
912828-YE-4	US Treasury Note 1.250% 08/31/24		05/18/2020	Goldman Sachs					
912828-ZJ-2	US Treasury Note INFL IX 0.125% 04/15/25		04/23/2020	Bank of America					
	total - Bonds - U.S. Governments				n	2,144,868	2,040,000	3,169	XXX
715638-DE-9		D	04/16/2020	HSBC Securities Inc					2FE
	total - Bonds - All Other Governments		00/00/0000		1	10,000	10,000	100	XXX
3132A9-T6-4 3132AE-KR-6	Fed Home Loan Mtg Corp Super Pool #ZS8673 3.000% 10/01/32 Fed Home Loan Mtg Corp Super Pool #ZT2104 2.500% 12/01/33		06/22/2020	Goldman Sachs					
3133A6-GU-9	Fed Nati Mtg Assn Pool #080211 2.500% 06/01/50			Cantor Fitzgerald				229	
31418D-PD-8	Fed Natl Mtg Assn Pool #MA4019 2.500% 05/01/50			Morgan Stanley					1
31418D-Q8-8	Fed Natl Mtg Assn Pool #MA4078 2.500% 07/01/50		06/22/2020	Bank of America					
31418D-QH-8	Fed Natl Mtg Assn Pool #MA4055 2.500% 06/01/50		05/08/2020	Morgan Stanley					
	total - Bonds - U.S. Special Revenues	1	05 (45 (0000			2, 137, 646	2,049,940	2,010	
00206R-BK-7 00206R-JX-1	AT&T Inc 4.350% 06/15/45 AT&T Inc 2.300% 06/01/27		05/15/2020 	Bank of America Various					2FE
00200N-0X-1	Air Products & Chemicals Inc 1.850% 05/15/27			Chase Manhattan		9.990	10.000		1FE.
009158-BB-1	Air Products & Chemicals Inc 1.500% 10/15/25		04/27/2020	Barclays Capital		4,999	5,000		1FE
010392-FL-7	Alabama Power Co 4.150% 08/15/44		04/07/2020	Merrill Lynch					
02209S-BD-4	Altria Group Inc 4.800% 02/14/29			First Union					2FE
02209S-BH-5 02209S-BJ-1	Altria Group Inc 2.350% 05/06/25 Altria Group Inc 3.400% 05/06/30		05/04/2020 	Barclays Capital Barclays Capital					2FE 2FE
022035-BS-4	Amazon.com Inc 1.500% 06/03/30			Goldman Sachs		104.883	105.000		1FE
026874-DQ-7	American Intl Group Inc 2.500% 06/30/25		05/06/2020	Chase Manhattan					2FE
03040W-AW-5	American Water Cap Corp 2.800% 05/01/30		04/08/2020	RBC					2FE
031162-CW-8	Amgen Inc 2.300% 02/25/31			Citigroup Global Mkts					2FE
03465L-AA-3 035240-AS-9	. Angel Oak Mtg Trust 144A 1.691% 04/25/65 Anheuser-Busch InBev Inc 4.350% 06/01/40		06/26/2020 .04/01/2020	Nomura Securities Bank of America				141	1FM 2FE
035240-AT-7	Anheuser-Busch InBev Inc 4.500% 06/01/50			Bank of America		9,992	.10,000		2FE
036752-AN-3	Anthem Inc 2.250% 05/15/30			Various					
037833-DT-4	Apple Inc		05/04/2020	Goldman Sachs					1FE
06051G-JA-8 06406F-AE-3	Bank of America Corp 4.083% 03/20/51 Bank of NY Mellon Corp 2.450% 08/17/26		06/10/2020 .05/15/2020	Morgan Stanley JP Morgan					
071813-BW-8	Bank of Nr Mellon Corp 2.430% 08/17/20 Baxter Intl Inc 3.950% 04/01/30		05/15/2020	BNP Capital					
075887-CJ-6	Becton Dickinson & Co 2.823% 05/20/30			Citigroup Global Mkts		.20,000	.20,000		3FE
09247X-AR-2	BlackRock Inc 1.900% 01/28/31			Various					1FE
097023-CU-7	Boeing Co 5.040% 05/01/27			First Union				····	2FE
101137-AW-7 101137-AZ-0	Boston Scientific Corp 3.750% 03/01/26 Boston Scientific Corp 1.900% 06/01/25		05/11/2020	Various Barclays Capital					2FE 2FE
103730-BK-5	Boston Scientific Corp 1.900% 06/01/25	· · · · · · · · ·		Citigroup Global Mkts			20,000		2FE
10373Q-BL-3	. BP Cap Mkts America 3.633% 04/06/30			Bank of America					1FE
11120V-AJ-2	Brixmor Operating Prtnr LP 4.050% 07/01/30		06/08/2020	Chase Manhattan					2FE
11135F-AH-4	Broadcom Inc 5.000% 04/15/30			Chase Manhattan					2FE
11135F-AK-7 12189L-BF-7	Broadcom Inc 4.110% 09/15/28 Burlington Northern Santa Fe 3.050% 02/15/51		05/21/2020 04/06/2020	Conversion					2FE 1FE
12109L-DF-7	Carrier Global Corp 144A 2.700% 02/15/31			Citigroup Global Mkts					2FE
149123-CH-2	Caterpillar Inc 2.600% 04/09/30			Bank of America					1FE
161175-BA-1	Charter Comm LLC 6.484% 10/23/45		06/16/2020	Jefferies					
161175-BU-7 17308C-C5-3	. Charter Comm LLC 2.800% 04/01/31 Citigroup Inc 2.976% 11/05/30		04/14/2020 06/10/2020	Morgan Stanley Sumridge Partners LLC					2FE 1FE
17308C-C5-3 17322A-AD-4	Citigroup Inc 2.976% 11/05/30 Citigroup Comm Mtg Trust 4.023% 03/10/47		05/07/2020	Barclays Capital					
191216-CU-2	Coca-Cola Co 1.450% 06/01/27			Norgan Stanley					1FE
20030N-CM-1	Comcast Corp 4.700% 10/15/48			MarketAxess Corp					1FE
20030N-DM-0	Comcast Corp 1.950% 01/15/31			RBC					1FE
205887-CC-4 21036P-AY-4	. ConAgra Inc 4.850% 11/01/28 Constellation Brands Inc 3.600% 02/15/28		04/20/2020	Various Various					2FE 2FE
21030P-A1-4	UUIISTELLATION DI ANUS TIC 3.000% 02/ 10/20			Val 1005					4FC

SCHEDULE D - PART 3

Number of	Paid for Accrued	NAIC Designation and Admini-
CUSIP Date Shares of Identification Description Foreign Acquired Name of Vendor Stock Actual Cost Par Value	Interest and Dividends	strative Symbol
21036P-BC-1 Constellation Brands Inc 4.650% 11/15/28 Morgan Stanley 5,000		
21036P-BE-7 Constellation Brands Inc 3.150% 08/01/29 First Union 11,000 First Union 11,000 2.875% 05/01/30 First Union 4.990 5.000		2FE 2FE
21000-074 Uditeriation plans inc 2.679 00/07/30 pain of minitia pain		1FE
254687-FX-9 Disney Walt Co 2.650% 01/13/31		1FE
25470D-AR-0 Discovery Comm Inc 3.950% 03/20/28 100,64304/16/2020 Chase Manhattan		2FE
26875P-AU-5 EGG Resources 4.375% 04/15/30		1FE
294429-AR-6 Equifax Inc 2.600% 12/15/25		2FE 2FE
294442-96-6 Equita Inc 5.1005 100/15/27		2FE
29444U_BH-8 Equinix Inc 2.150% 07/5/2/		2FE
29736R-AQ-3 Estee Lauder Co 2.600% 04/15/30		1FE
30037D-AA-3 Evergy Metro Inc 2.250% 06/01/30		1FE
31428X-BM-7 FedEx Corp 3.300% 03/15/27		2FE
31428X-BY-1 FedEx Corp 3.80% 05/15/25		2FE
31428X-BZ-8		2FE 2FE
317239B=3 F1serv Inc 2.250% 06/01/27		2FE
362486-AC-4 65 ktg Sees Trust 4.244 11/10/46 60.03 60.712 04/27/2020 Citigroup Global Mkts 60.3 60.712		1FM
369604-BW-2 General Electric Corp 3.625% 05/01/30		2FE
370334-CL-6 General Mills Inc 2.875% 04/15/30		2FE
37045V-AV-2 General Motors Co 6.125% 10/01/25		2FE
37940X-AD-4 Global Payments Inc 2.900% 05/15/30		2FE
38141G-WL-4		2FE
38141G-XA-7		1FE
456865-A68-6 [17 Hidgs Corp 144A 2.950% 05/14/30		2FE
49271V-AJ-9 Keurio Dr Peoper Inc 3.200% 05/01/30		2FE.
502431-AM-1 L3Harris Corp 4.400% 06/15/28		2FE
50249A-AB-9		2FE
512807-AV-0 Lam Research Corp 1.900% 06/15/30		1FE
52532X-AC-9 Leidos Inc 144A 3.625% 05/15/25		2FE 1FE
339930-10-3	7	2FE
Soldar Fr-5 Mic Donal d's Soldar 50,000 Soldar Fr-5 Soldar		2FE
58013M-FR-0 Mc Donald's Corp 4,200% 04/01/50		
609207-AT-2		2FE
617468-EG-7 Morgan Stanley Inc 4.375% 01/22/47		2FE
637432-NP-6 National Pural Utilities 3.400% 02/07/28		1FE
65339K-BR-0 Nextera Energy Capital 2.250% 06/01/30		2FE 2FE
054730-42-4 NiSource Fin 5.000% 05/15/27		
682660-82-0 0/REX In c 2.20% 09/15/25 0 0/02/		2FE
682680-BB-8 0NEOK Inc 3.100% 03/15/30		2FE
682680-BD-4 0NEOK Inc 5.850% 01/15/26		2FE
68389X-BZ-2 Dracle Corp 3.600; 04/01/50 First Union First Union First Union 70,000 First		1FE
695114-CT-3 PacifiCorp 4.125% 01/15/49		1FE 1FE
/ 13446-EU-9 repsilo Inc 5.625% 03/19/30 03/19/30 03/19/30 00/19/20 00/18/2020 Goldman Sachs 04/29/2020 Goldman Sachs 04/	اھ	1FE
/ 1344-52-7		1FE
718172-0P-2 Philip Morris Intl 2.100% 05/01/30 004/29/2020 Citigrap Global Mkts 04/29/2020 Citigrap Global Mkts		1FE
718546-AV-6 Phillips 66 3.850% 04/09/25		2FE
74834L-BC-3 Quest Diagnostics Inc 2.800% 06/30/31		2FE
785522-All-6		2FE
80287A-AB-9 Santander Drive Auto Trust 2.070% 01/17/23		1FE 2FE
842587-DE-4 Southern Co 3.700% 04/30/30		2FE
03019-2001 - 1 T-0016 USA 100 94/07/2020 Variante - 25,000 04/15/50 - 26,000 04/15/50 - 26,000 04/07/2020 Variante - 26,000 04/07/2000 04/07/2000 04/07/2000 04/07/2000 04/07/2000 04/07/2000 04/07/20000000000000000000000		2FE
87264A-BA-2 T-Mobile USA Inc 144A 3.500% 04/15/25		2FE
87264A-BE-4T-Mobile USA Inc 144A 3.875% 04/15/30 04/02/2020 Deutsche Bank Alex Brown00/00		2FE
87264A-BG-9		2FE

SCHEDULE D - PART 3

				Long-Term Bonds and Stock Acquired During the Current Quarter					
1	2	3	4	5	6	7	8	9	10
									NAIC
									Designation
									U
									and
					Number of			Paid for Accrued	Admini-
CUSIP			Date		Shares of			Interest and	strative
Identification	Description	Foreign	Acquired	Name of Vendor	Stock	Actual Cost	Par Value	Dividends	Symbol
	Description	Foreign			SLOCK			Dividends	Symbol
90353D-AW-5	UBS Comm Mtg Trust 4.195% 08/15/51		05/07/2020	Bank of America					1FM
91324P-DX-7	United Health Group Inc 2.000% 05/15/30		05/15/2020	Various				1	1FE
91533B-AB-6	. Upjohn Inc 144A 1.650% 06/22/25		06/17/2020	Goldman Sachs					2FE
91533B-AC-4	Up john Inc 144A 2.300% 06/22/27			Goldman Sachs					2FE
91913Y-AY-6	Valero Energy Corp 2.850% 04/15/25		.04/14/2020	Chase Manhattan		9.993	10.000		2FE
92340L-AF-6	VEREIT Operating Ptnr LP 3.400% 01/15/28		06/18/2020	First Union		9.914	10.000		2FE
92343V-FD-1	Verizon Comm Inc 4.000% 03/22/50			Millennium Advisors, LLC				00	2FE
92556H-AB-3	ViacomCBS Inc 4.950% 01/15/31			Chase Manhattan					2FE
92556H-AD-9	ViacomCBS Inc 4.200% 05/19/32		05/12/2020	Deutsche Bank Alex Brown	••••••				2FE
94974B-GU-8	Wells Fargo & Co 4.750% 12/07/46		06/10/2020	Morgan Stanley					2FE
95000A-AU-1	Wells Fargo Comm Mtg 3.809% 12/15/48		06/24/2020	Barclays Capital					
98956P-AS-1	Zimmer Hldgs Inc 3.050% 01/15/26		05/07/2020	Various	······ ·				2FE
01626P-AM-8	Alimentation Couche-Tard Inc 144A 2.950% 01/25/30	Α	06/22/2020	Morgan Stanley					2FE
67077M-AX-6	Nutrien Ltd 3.950% 05/13/50	Α	05/11/2020	Citigroup Global Mkts					2FE
867224-AD-9	Suncor Energy Inc 3.100% 05/15/25	A		RBC		44.977	45.000		2FE.
89352H-BA-6	Trans-Canada Pipelines 4, 100% 04/15/30	۵	04/03/2020	Various	[[-	50.250	50.000	1	2FE
29446M-AG-7	Equinor ASA 3.625% 04/06/40	n	04/03/2020	Chase Manhattan	f f-				1FE
29446M-AG-7 29446M-AH-5		D	04/01/2020						1FE
		U		Chase Manhattan	·····				
62947Q-AX-6		U	04/16/2020	Various	<u>├</u>				2FE
62947Q-AY-4	NXP Funding LLC 144A 5.550% 12/01/28	D	04/16/2020	Seaport Global Securities, LLC					
62947Q-AZ-1	NXP Funding LLC 144A 4.875% 03/01/24	D	04/16/2020	Seaport Global Securities, LLC					2FE
62954H-AB-4	NXP BV 144Å 4.300% 06/18/29	D	04/17/2020	Various					2FE
62954H-AC-2	NXP BV 144A 3.150% 05/01/27	D		Bank of America					2FE
3800000 Sub	total - Bonds - Industrial and Miscellaneous (Unaffiliated)			•		4.001.164	3.910.712	7,424	XXX
						1 1			
	al - Bonds - Part 3					8,293,678	8,010,652	12,604	
8399998. Tota	al - Bonds - Part 5					XXX	XXX	XXX	XXX
						////			////
8399999. Tota	al - Bonds					8,293,678	8,010,652	12,604	XXX
8399999. Tota 8999997. Tota	al - Bonds al - Preferred Stocks - Part 3					8,293,678	8,010,652 XXX	12,604	XXX XXX
8399999. Tota 8999997. Tota 8999998. Tota	al - Bonds al - Preferred Stocks - Part 3 al - Preferred Stocks - Part 5						8,010,652 XXX XXX		XXX XXX XXX
8399999. Tota 8999997. Tota 8999998. Tota	al - Bonds al - Preferred Stocks - Part 3					8,293,678	8,010,652 XXX	12,604	XXX XXX
8399999. Tota 8999997. Tota 8999998. Tota	al - Bonds al - Preferred Stocks - Part 3 al - Preferred Stocks - Part 5			l Various		8,293,678	8,010,652 XXX XXX	12,604	XXX XXX XXX
8399999. Tota 8999997. Tota 8999998. Tota 8999999. Tota 000360-20-6	al - Bonds al - Preferred Stocks - Part 3 al - Preferred Stocks - Part 5 al - Preferred Stocks					8,293,678 XXX	8,010,652 XXX XXX	12,604	XXX XXX XXX
8399999. Tota 8999997. Tota 8999998. Tota 8999999. Tota 000360-20-6 01748X-10-2	al - Bonds al - Preferred Stocks - Part 3 al - Preferred Stocks - Part 5 al - Preferred Stocks AAON Inc Allegiant Travel Co			Various		8,293,678 XXX 	8,010,652 XXX XXX	12,604	XXX XXX XXX
8399999. Tota 8999997. Tota 8999998. Tota 8999998. Tota 000360-20-6 01748X-10-2 03071H-10-0	al - Bonds al - Preferred Stocks - Part 3 al - Preferred Stocks - Part 5 al - Preferred Stocks 		05/14/2020 06/05/2020	Various Various		8,293,678 XXX 4,113 1,902 3,766	8,010,652 XXX XXX	12,604	XXX XXX XXX
8399999. Tota 8999997. Tota 8999998. Tota 8999999. Tota 000360-20-6 01748X-10-2 03071H-10-0 03820C-10-5	al - Bonds al - Preferred Stocks - Part 3 al - Preferred Stocks - Part 5 al - Preferred Stocks ANN Inc Allegiant Travel Co AMERISAFE Inc Applied Ind Tech Inc		05/14/2020 06/05/2020 04/29/2020	Var i ous Var i ous Var i ous Var i ous		8,293,678 XXX 4,113 1,902 3,786 2,719	8,010,652 XXX XXX	12,604	XXX XXX XXX
8399999. Tota 8999997. Tota 8999998. Tota 8999998. Tota 000360-20-6 01748X-10-2 03071H-10-0 03820C-10-5 043436-10-4	al - Bonds al - Preferred Stocks - Part 3 al - Preferred Stocks - Part 5 al - Preferred Stocks - Part 5 al - Preferred Stocks AAON Inc AAON Inc AILegiant Travel Co AMERISAFE Inc Applied Ind Tech Inc Asbury Automotive Group		05/14/2020 06/05/2020 04/29/2020 05/28/2020	Various Various Various Various		8,293,678 XXX 4,113 1,902 3,786 2,719 8,465	8,010,652 XXX XXX	12,604	XXX XXX XXX
8399999. Tota 8999997. Tota 8999998. Tota 8999999. Tota 00036-20-6 01748X-10-2 00071H-10-0 03071H-10-0 03020-10-5 043436-10-4 04904-10-5	al - Bonds al - Preferred Stocks - Part 3 al - Preferred Stocks - Part 5 al - Preferred Stocks AAON Inc AAON Inc AILegiant Travel Co AILERISAFE Inc Applied Ind Tech Inc Asbury Automotive Group Atrion Corp		05/14/2020 06/05/2020 04/29/2020 05/28/2020 04/30/2020	Var ious	25.000 .60.000 .55.000 .130.000 .5.000	8,293,678 XXX 4,113 1,902 3,786 2,719 8,465 3,247	8,010,652 XXX XXX	12,604	XXX XXX XXX
8399999. Tota 8999997. Tota 899998. Tota 8999998. Tota 000360-20-6 01748X-10-2 003701H-10-0 038202-10-5 043436-10-4 043904-10-5 062540-10-9	al - Bonds al - Preferred Stocks - Part 3 al - Preferred Stocks - Part 5 al - Preferred Stocks - Part 5 al - Preferred Stocks AAON Inc Allegiant Travel Co AllERISAFE Inc Applied In Tech Inc Asbury Automotive Group Atrion Corp Bark of Hawaii Corp	······	05/14/2020 06/05/2020 04/29/2020 05/28/2020 04/30/2020 05/07/2020	Various Various Various Various Various Various Various		8,293,678 XXX 4,113 1,902 3,786 2,719 8,465 3,247 9,269	8,010,652 XXX XXX	12,604	XXX XXX XXX
8399999. Tota 8999997. Tota 8999998. Tota 8999999. Tota 000360-20-6. 01748X-10-2. 03071H-10-0. 03820C-10-5. 043436-10-4. 043904-10-5. 062540-10-9. 126402-10-6.	al - Bonds al - Preferred Stocks - Part 3 al - Preferred Stocks - Part 5 al - Preferred Stocks - Part 5 al - Preferred Stocks AAON Inc AAON Inc AILegiant Travel Co AMERISAFE Inc Applied Ind Tech Inc Asbury Automotive Group Atrion Corp Bank of Hawaii Corp CSW Industrials Inc		05/14/2020 06/05/2020 04/29/2020 05/28/2020 04/30/2020 05/07/2020 06/26/2020	Var ious		8,293,678 XXX 4,113 1,902 3,786 2,719 8,465 3,247 9,269 5,878	8,010,652 XXX XXX	12,604	XXX XXX XXX
8399999. Tota 8999997. Tota 8999998. Tota 8999999. Tota 00066-20-6. 001748/.10-2 00071H-10-0 038202-10-5 04346-10-4 04306-10-4 04306-10-5 062540-10-9 126602-10-6.	al - Bonds al - Preferred Stocks - Part 3 al - Preferred Stocks - Part 5 al - Preferred Stocks al - Preferred Stocks AAON Inc AAON Inc Allegiant Travel Co AMERISAFE Inc Applied Ind Tech Inc Asbury Automotive Group Atrion Corp Bank of Hawaii Corp CSW Industrials Inc Cable One Inc	······	05/14/2020 06/05/2020 04/29/2020 05/28/2020 05/28/2020 05/07/2020 06/26/2020 04/03/2020	Var ious		8,293,678 XXX 4,113 1,902 3,786 2,719 8,465 3,247 9,269 5,878 4,716	8,010,652 XXX XXX	12,604	XXX XXX XXX
8399999. Tota 8999997. Tota 8999998. Tota 8999999. Tota 000360-20-6 01748X-10-2 00320-20-6 01748X-10-2 003202-10-5 043436-10-4 043904-10-5 062540-10-9 126402-10-6 12665J-10-5 20539A-10-5	al - Bonds al - Preferred Stocks - Part 3 al - Preferred Stocks - Part 5 al - Preferred Stocks - Part 5 al - Preferred Stocks AAON Inc Allegiant Travel Co AllERISAFE Inc Applied Ind Tech Inc Asbury Automotive Group Atrion Corp Bank of Hawaii Corp CSW Industrials Inc Cable One Inc Computer Sves Inc	······	05/14/2020 06/05/2020 04/29/2020 05/28/2020 05/07/2020 05/07/2020 06/26/2020 04/03/2020 06/25/2020	Various Various Various Various Various Various Various Various Various Various Various		8,293,678 XXX 4,113 1,902 3,786 2,719 8,465 3,247 9,269 5,878 4,716 6,638	8,010,652 XXX XXX	12,604	XXX XXX XXX
8399999. Tota 8999997. Tota 8999998. Tota 8999999. Tota 00066-20-6. 001748/.10-2 00071H-10-0 038202-10-5 04346-10-4 04306-10-4 04306-10-5 062540-10-9 126602-10-6.	al - Bonds al - Preferred Stocks - Part 3 al - Preferred Stocks - Part 5 al - Preferred Stocks al - Preferred Stocks AAON Inc AAON Inc Allegiant Travel Co AMERISAFE Inc Applied Ind Tech Inc Asbury Automotive Group Atrion Corp Bank of Hawaii Corp CSW Industrials Inc Cable One Inc	······	05/14/2020 06/05/2020 04/29/2020 05/28/2020 05/28/2020 05/07/2020 06/26/2020 04/03/2020	Var ious		8,293,678 XXX 4,113 1,902 3,786 2,719 8,465 3,247 9,269 5,878 4,716	8,010,652 XXX XXX	12,604	XXX XXX XXX
8399999. Tota 8999997. Tota 8999998. Tota 8999999. Tota 000360-20-6 01748X-10-2 00320-20-6 01748X-10-2 003202-10-5 043436-10-4 04308-10-5 062540-10-9 126402-10-6 126653-10-5 20539A-10-5	al - Bonds al - Preferred Stocks - Part 3 al - Preferred Stocks - Part 5 al - Preferred Stocks - Part 5 al - Preferred Stocks AAON Inc Allegiant Travel Co AllERISAFE Inc Applied Ind Tech Inc Asbury Automotive Group Atrion Corp Bank of Hawaii Corp CSW Industrials Inc Cable One Inc Computer Sves Inc	······		Various Various Various Various Various Various Various Various Various Various Various		8,293,678 XXX 4,113 1,902 3,786 2,719 8,465 3,247 9,269 5,678 4,716 6,638 2,552	8,010,652 XXX XXX	12,604	XXX XXX XXX
8399999. Tota 8999997. Tota 8999998. Tota 8999999. Tota 000360-20-6. 01748X-10-2. 03071H-10-0. 03820C-10-5. 043436-10-4. 049904-10-5. 062540-10-9. 126402-10-6. 12655J-10-5. 205894-10-5. 205894-10-5. 205894-10-5.	al - Bonds al - Preferred Stocks - Part 3 al - Preferred Stocks - Part 5 al - Preferred Stocks - Part 5 al - Preferred Stocks AAON Inc AAON Inc AII legiant Travel Co AMERISAFE Inc Applied Ind Tech Inc Asbury Autonotive Group Atrion Corp Bank of Hawaii Corp CSW Industrials Inc Cable One Inc Computer Sves Inc Cullen Frost Bankers Energent BioSolutions Inc	······	05/14/2020 06/05/2020 04/29/2020 05/28/2020 05/28/2020 05/07/2020 06/25/2020 04/03/2020 06/25/2020 06/25/2020 06/12/2020	Var ious		8,293,678 XXX 4,113 1,902 3,766 2,719 8,465 3,247 9,269 5,878 4,716 6,633 2,532 2,5965	8,010,652 XXX XXX	12,604	XXX XXX XXX
8399999. Tota 8999997. Tota 8999998. Tota 8999998. Tota 000360-20-6 01748X-10-2 00320-20-6 01748X-10-2 003202-01-5 043486-10-4 04308-10-5 043486-10-4 04308-10-5 126402-10-6 12665J-10-5 20539A-10-5 20539A-10-5 20539A-10-5 20539A-10-5	al - Bonds al - Preferred Stocks - Part 3 al - Preferred Stocks - Part 5 al - Preferred Stocks - Part 5 al - Preferred Stocks al - P		05/14/2020 06/05/2020 04/29/2020 05/28/2020 05/07/2020 05/07/2020 06/26/2020 06/26/2020 06/25/2020 06/25/2020 06/12/2020	Various Various		8,293,678 XXX 4,113 1,902 3,786 2,719 8,465 3,247 9,269 5,878 4,716 6,638 2,532 2,5925 3,311	8,010,652 XXX XXX	12,604	XXX XXX XXX
8399999. Tota 8999997. Tota 8999998. Tota 8999999. Tota 8999999. Tota 00380-20-6 00748X-10-2 00371H-10-0 03820C-10-5 043436-10-4 04904-10-5 062540-10-9 126402-10-6 126452-10-5 20539A-10-1 20539A-10-	al - Bonds al - Preferred Stocks - Part 3 al - Preferred Stocks - Part 5 al - Preferred Stocks - Part 5 al - Preferred Stocks ANON Inc Allegiant Travel Co Allegiant Travel Co Applied Ind Tech Inc Asbury Automotive Group Atrion Corp Bank of Hawaii Corp Computer Svos Inc Computer Svos Inc Computer Svos Inc Floor & Decor Hidgs Inc Forward Air Corp		05/14/2020 06/05/2020 04/29/2020 05/28/2020 05/28/2020 05/07/2020 06/26/2020 06/25/2020 04/30/2020 04/30/2020 04/30/2020 04/30/2020	Various		8,293,678 XXX 4,113 1,902 3,786 2,719 8,465 3,247 9,269 5,878 4,716 6,638 2,532 25,965 3,311 5,06	8,010,652 XXX XXX	12,604	XXX XXX XXX
8399999. Totz 8999997. Totz 8999998. Totz 8999999. Totz 000360-20-6. 01748X-10-2. 03071H-10-0. 03820C-10-5. 043436-10-4. 049904-10-5. 062540-10-9. 126402-10-6. 12645J-10-6. 12645J-10-5. 20599-10-5. 20599-10-5. 339750-10-1. 349853-10-1. 35138Y-10-2.	al - Bonds al - Preferred Stocks - Part 3 al - Preferred Stocks - Part 5 al - Preferred Stocks - Part 5 al - Preferred Stocks AAON Inc AAON Inc AAON Inc AAUN Inc AAUN Inc AAUN Inc AAUN Inc AAUN Inc ABURY Automotive Group Atrian Corp Bank of Hawaii Corp Bank of Hawaii Corp Computer Sves Inc Computer Sves Inc Computer Sves Inc Computer Sves Inc Emergent BioSolutions Inc Floor & Decor Hidgs Inc Forward Air Corp Fox Factory Hidg Corp		05/14/2020 06/05/2020 04/29/2020 05/28/2020 05/28/2020 05/26/2020 06/26/2020 06/25/2020 06/25/2020 06/12/2020 06/12/2020 06/12/2020 05/06/2020	Var ious		8,293,678 XXX 4,113 1,902 3,786 2,719 8,465 3,247 9,269 5,878 4,716 6,638 2,532 25,965 3,311 506 2,212	8,010,652 XXX XXX	12,604	XXX XXX XXX
8399999. Tota 8999997. Tota 8999998. Tota 8999998. Tota 000360-20-6 01748X-10-2 00320-20-6 003820-10-5 043436-10-4 04308-10-5 043436-10-4 04304-10-5 062540-10-9 126402-10-6 12665J-10-5 20539A-10-5 20539A-10-5 20539A-10-5 20539A-10-5 20539A-10-5 20539A-10-1 339750-10-1 349853-10-1	al - Bonds al - Preferred Stocks - Part 3 al - Preferred Stocks - Part 5 al - Preferred Stocks - Part 5 al - Preferred Stocks al - P		05/14/2020 06/05/2020 04/29/2020 05/28/2020 05/07/2020 05/07/2020 06/26/2020 06/26/2020 06/25/2020 06/25/2020 06/12/2020 05/06/2020 05/06/2020 05/08/2020	Various		8,293,678 XXX 4,113 1,902 3,766 2,719 8,465 3,247 9,269 5,878 4,716 6,638 2,532 25,965 3,311 506 2,212 1,212	8,010,652 XXX XXX	12,604	XXX XXX XXX
8399999. Tota 8999997. Tota 8999998. Tota 8999998. Tota 8999999. Tota 00380-20-6 00748X-10-2 003701H-10-0 03820-10-5 043436-10-4 043436-10-4 043436-10-5 062540-10-5 062540-10-9 126402-10-6 126402-10-6 126402-10-6 126402-10-9 126402-10-9 126402-10-9 126402-10-9 126402-10-9 126402-10-9 126402-10-9 126402-10-1 1318W-10-2 396736-10-1 39874R-10-1	al - Bonds al - Preferred Stocks - Part 3 al - Preferred Stocks - Part 5 al - Preferred Stocks - Part 5 al - Preferred Stocks ANON Inc ANN Inc ANN Inc ANN Inc Allegiant Travel Co Allegiant Travel Co Allegiant Travel Co Aberry Automotive Group Atrion Corp Bank of Hawaii Corp Computer Svos Inc Computer Svos Inc Computer Svos Inc Floor & Decor Hidgs Inc Floor & Decor Hidgs Inc Forward Air Corp Fox Factory Hidg Corp Glacier Bancorp Inc Grocery Outlet Hidg Corp		05/14/2020 06/05/2020 04/29/2020 04/29/2020 05/28/2020 05/07/2020 06/26/2020 06/26/2020 06/26/2020 06/26/2020 06/12/2020 05/06/2020 04/30/2020 05/08/2020 05/31/2020	Various		8,293,678 XXX 4,113 1,902 3,786 2,719 8,465 3,247 9,269 5,878 4,716 6,638 2,532 25,965 3,311 506 2,212 11,212 713	8,010,652 XXX XXX	12,604	XXX XXX XXX
8399999. Totz 8999997. Totz 8999998. Totz 8999999. Totz 000360-20-6. 017487.10-2. 03071H-10-0. 03820C-10-5. 043436-10-4. 049304-10-5. 062540-10-9. 126402-10-6. 126402-10-6. 126402-10-6. 126402-10-6. 126402-10-6. 126402-10-6. 126402-10-6. 126402-10-6. 126402-10-6. 126402-10-6. 126402-10-7. 126402-10-1. 126402-1. 126402-1. 126402-1. 126402-1. 126402-1. 126402-1. 126402-1. 126402-1. 126402-1. 126402-1.	al - Bonds al - Preferred Stocks - Part 3 al - Preferred Stocks - Part 5 al - Preferred Stocks - Part 5 al - Preferred Stocks AAON Inc AAON Inc AAON Inc AAON Inc AAUN Inc AAUN Inc AAUN Inc AAUN Inc AAUN Inc AAUN Inc ABURY Automotive Group Atrian Cerp Bank of Hawaii Corp Bank of Hawaii Corp Computer Sves Inc Computer Sves Inc Computer Sves Inc Computer Sves Inc Emergent BioSolutions Inc Floor & Decor Hidgs Inc Forward Air Corp Glacier Bancorp Inc Grocery Outlet Hidg Corp		05/14/2020 06/05/2020 04/29/2020 05/28/2020 05/28/2020 05/26/2020 06/26/2020 06/25/2020 06/25/2020 06/12/2020 06/12/2020 05/06/2020 05/06/2020 05/08/2020 05/28/2020 05/28/2020 05/28/2020 05/28/2020	Various		8,293,678 XXX 4,113 1,902 3,786 2,719 8,465 3,247 9,269 5,878 4,716 6,638 2,532 25,965 3,311 506 2,212 11,212 7,13 28,067	8,010,652 XXX XXX	12,604	XXX XXX XXX
8399999. Tota 8999997. Tota 8999998. Tota 8999998. Tota 8999999. Tota 000360-20-6 01748X-10-2 003802-01-5 043436-10-4 04904-10-5 043436-10-4 04904-10-5 02504-10-9 126402-10-6 126402-10-6 126402-10-6 126402-10-5 20598-10-9 20599-10-5 20599-10-5 20599-10-1 349853-10-1 349853-10-1 35189-10-2 36767-01-5 38874R-10-1 405024-10-0 449253-10-3	al - Bonds al - Preferred Stocks - Part 3 al - Preferred Stocks - Part 5 al - Preferred Stocks - Part 5 al - Preferred Stocks al - Preferred Stocks al - Preferred Stocks al - ARN Inc ANN Inc Allegiant Travel Co Computer Stocks Computer St		05/14/2020 06/05/2020 04/29/2020 04/29/2020 05/28/2020 05/07/2020 06/26/2020 06/26/2020 06/25/2020 06/12/2020 05/06/2020 05/08/2020 05/08/2020 05/28/2020 06/12/2020	Various Various		8,293,678 XXX 4,113 1,902 3,766 2,719 8,465 3,247 9,269 5,878 4,716 6,638 2,532 25,965 3,311 506 2,212 1,212 1,212 7,713 28,067 9,617	8,010,652 XXX XXX	12,604	XXX XXX XXX
8399999. Tota 8999997. Tota 8999998. Tota 8999998. Tota 8999999. Tota 00380-20-6 00748X-10-2 003701+10-0 03820-10-5 043436-10-4 043904-10-5 062540-10-9 126402-10-6 12685_10-1 20533-10-1 30970-10-5 30970-10-5 30970-10-5 309770-10-5 309770-10-5 309774-10-1 405224-10-0 449253-10-3 42827-10-4	al - Bonds al - Preferred Stocks - Part 3 al - Preferred Stocks - Part 5 al - Preferred Stocks - Part 5 al - Preferred Stocks AA0N Inc AA0N Inc AA0N Inc AA0N Inc AA0N Inc AB000 AA1rejant Travel Co AMERISAFE Inc Applied Ind Tech Inc Aboury Automotive Group Atrion Corp Bank of Hawaii Corp CSW Industrials Inc Cable One Inc Computer Svos Inc Cullen Frost Bankers Emergent BioSolutions Inc Floor & Decor Hidgs Inc Forward Air Corp Fox Factory Hidg Corp Fox Factory Indg Corp Glacier Bancorp Inc Grocery Outlet Hidg Corp Haemonetics Corp IAA SpinCo Inc Kadant Inc		05/14/2020 06/05/2020 04/29/2020 05/28/2020 05/28/2020 05/26/2020 06/26/2020 06/25/2020 06/25/2020 06/12/2020 06/12/2020 05/06/2020 05/06/2020 05/08/2020 05/28/2020 05/28/2020 05/28/2020 05/28/2020	Various Various		8,293,678 XXX 4,113 1,902 3,766 2,719 8,465 3,247 9,269 5,878 4,716 6,638 2,532 25,965 3,311 506 2,212 11,212 713 28,067 9,617 2,382	8,010,652 XXX XXX	12,604	XXX XXX XXX
8399999. Totz 8999997. Totz 8999998. Totz 8999999. Totz 000360-20-6 017487-10-2 03071H-10-0 03820C-10-5 043436-10-4 049904-10-5 126402-10-6 126452-10-5 126402-10-6 126452-10-5 126492-10-6 126452-10-5 139750-10-1 1394953-10-3 149253-10-3 482227-10-4 49253-10-3 1025149-10-2 103149-10-2 103149-10-2 103149-10-2 103149-10-2 103149-10-2 103149-10-2 103149-10-3 103149-10-5 103149-10	al - Bonds al - Preferred Stocks - Part 3 al - Preferred Stocks - Part 5 al - Preferred Stocks - Part 5 al - Preferred Stocks al - Preferred Stocks al - Preferred Stocks al - ARN Inc ANN Inc Allegiant Travel Co Computer Stocks Computer St		05/14/2020 06/05/2020 04/29/2020 04/29/2020 05/28/2020 05/07/2020 06/26/2020 06/26/2020 06/25/2020 06/12/2020 05/06/2020 05/08/2020 05/08/2020 05/28/2020 06/12/2020	Various Various		8,293,678 XXX 4,113 1,902 3,786 2,719 8,465 3,247 9,269 5,878 4,716 6,638 2,532 25,965 3,311 506 2,212 11,212 713 28,067 9,617 2,382 1,78	8,010,652 XXX XXX	12,604	XXX XXX XXX
8399999. Totx 8999998. Totx 8999998. Totx 8999998. Totx 00380-20-6 00748X-10-2 003701+10-0 03820-10-5 043436-10-4 04904-10-5 062540-10-5 062540-10-9 126402-10-6 126655-10-5 205394-10-5 205394-10-5 205394-10-1 31639Y-10-2 37670-10-5 398774R-10-1 405224-10-0 442623-10-3 426221-10-4	al - Bonds al - Preferred Stocks - Part 3 al - Preferred Stocks - Part 5 al - Preferred Stocks - Part 5 al - Preferred Stocks AA0N Inc AA0N Inc AA0N Inc AA0N Inc AA0N Inc AB000 AA1rejant Travel Co AMERISAFE Inc Applied Ind Tech Inc Aboury Automotive Group Atrion Corp Bank of Hawaii Corp CSW Industrials Inc Cable One Inc Computer Svos Inc Cullen Frost Bankers Emergent BioSolutions Inc Floor & Decor Hidgs Inc Forward Air Corp Fox Factory Hidg Corp Fox Factory Indg Corp Glacier Bancorp Inc Grocery Outlet Hidg Corp Haemonetics Corp IAA SpinCo Inc Kadant Inc		05/14/2020 06/05/2020 04/29/2020 05/28/2020 05/28/2020 05/07/2020 06/26/2020 06/26/2020 06/26/2020 06/26/2020 06/12/2020 05/06/2020 05/06/2020 05/08/2020 05/12/2020 05/28/2020 06/28/2020	Various Various		8,293,678 XXX 4,113 1,902 3,766 2,719 8,465 3,247 9,269 5,878 4,716 6,638 2,532 25,965 3,311 506 2,212 11,212 713 28,067 9,617 2,382	8,010,652 XXX XXX	12,604	XXX XXX XXX
8399999. Totz 8999997. Totz 8999998. Totz 8999999. Totz 000360-20-6 017487-10-2 03071H-10-0 03820C-10-5 043436-10-4 049904-10-5 126402-10-6 126452-10-5 126402-10-9 126402-10-6 126452-10-5 129899-10-5 139750-10-1 1394953-10-3 149253-10-3 482227-10-4 49253-10-3 102142-10-2 102142-10-2 102142-10-2 102142-10-2 102142-10-2 102142-10-2 102142-10-3 102142-10-	al - Bonds al - Preferred Stocks - Part 3 al - Preferred Stocks - Part 5 al - Preferred Stocks - Part 5 al - Preferred Stocks al - P		05/14/2020 06/05/2020 04/29/2020 04/29/2020 05/28/2020 04/30/2020 06/26/2020 06/26/2020 06/25/2020 06/25/2020 06/12/2020 05/06/2020 05/06/2020 05/08/2020 05/08/2020 06/12/2020 06/12/2020 06/12/2020 06/12/2020 06/12/2020 06/28/2020	Various		8,293,678 XXX 4,113 1,902 3,766 2,719 8,465 3,247 9,269 5,878 4,716 6,638 2,532 25,965 3,311 506 2,212 1	8,010,652 XXX XXX	12,604	XXX XXX XXX
8399999. Totx 8999998. Totx 8999998. Totx 8999998. Totx 8999999. Totx 00380-20-6 00748X-10-2 003701+10-0 03820-10-5 043436-10-4 04904-10-5 062540-10-5 062540-10-9 126402-10-6 126655-10-5 205394-10-5 205394-10-5 205394-10-1 3138V-10-2 37670-10-5 338774-10-1 405024-10-0 449253-10-3 513847-10-3 513847-10-3 513847-10-4 51189K-10-3 518415-10-4	al - Bonds al - Preferred Stocks - Part 3 al - Preferred Stocks - Part 5 al - Preferred Stocks - Part 5 al - Preferred Stocks AND Inc AND Inc AND Inc Allegiant Travel Co Computer Stocks Corp Eart of Hawaii Corp Computer Stocks Emergent BioSolutions Inc Floor & Decor Hidgs Inc Forward Air Corp Fox Factory Hidg Corp Glacier Bancorp Inc Grocery Outlet Hidg Corp Haemoetics Corp IAA SpinCo Inc Loc Inds Inc Loc Inc Lancaster Colony Corp Lattice Semiconductor Corp		05/14/2020 06/05/2020 04/29/2020 04/29/2020 05/28/2020 05/07/2020 06/26/2020 06/26/2020 06/26/2020 06/26/2020 06/26/2020 06/12/2020 05/06/2020 05/06/2020 05/08/2020 05/28/2020 06/12/2020 06/28/2020 06/28/2020 06/29/2020 06/28/2020	Various Various		8,293,678 XXX 4,113 1,902 3,766 2,719 8,465 3,247 9,269 5,878 4,716 6,638 2,532 25,965 3,311 506 2,212 11,212 713 28,067 9,617 2,382 1,178 3,027 1,782	8,010,652 XXX XXX	12,604	XXX XXX XXX
8399999. Tot: 8999997. Tot: 899998. Tot: 899998. Tot: 899999. Tot: 899999. Tot: 899999. Tot: 8099999. Tot: 80030-20-6 01741-10-0 03820-10-5 043436-10-4 04990-10-5 02539-10-9 20539-10-5 20899-10-5 339750-10-1 34188/-10-2 376370-10-5 39874R-10-1 40524-10-0 49253-10-3 38128/-10-3 5138/7-10-3 5138/7-10-3 5138/7-10-3 5138/7-10-3 5138/7-10-3 5138/7-10-3 5138/7-10-4	al - Bonds al - Preferred Stocks - Part 3 al - Preferred Stocks - Part 5 al - Preferred Stocks - Part 5 al - Preferred Stocks AAON Inc		05/14/2020 06/05/2020 04/29/2020 05/28/2020 05/28/2020 05/07/2020 06/26/2020 06/25/2020 06/25/2020 06/12/2020 05/06/2020 05/08/2020 05/08/2020 05/28/2020 06/12/2020 06/12/2020 06/28/2020 06/28/2020 05/28/2020 06/28/2020 05/28/2020 06/28/2020 05/28/	Various		8,293,678 XXX 4,113 1,902 3,786 2,719 8,465 3,247 9,269 5,878 4,716 6,638 2,532 25,965 2,5478 3,311 506 2,212 11,212 713 28,067 9,617 2,382 1,178 3,027 1,782 1,178 3,027 1,782 1,783 1,783 1,783 1,783 1,783 1,783 1,783 1,783 1,783 1,783 1,783 1,783 1,783 1,783 1,785	8,010,652 XXX XXX	12,604	XXX XXX XXX
8399999. Tota 8999997. Tota 8999998. Tota 8999998. Tota 8999999. Tota 000360-20-6 01748X-10-2 00320-20-6 01748X-10-2 003820-20-6 043436-10-4 04904-10-5 062540-10-9 126402-10-6 126402-10-6 126402-10-6 126402-10-5 20539A-10-5 20539A-10-5 20539A-10-5 20539A-10-5 39874R-10-1 36138V-10-2 36137C-10-3 38874R-10-3 513847-10-3 513847-10-3 513847-10-3 513847-10-3 513847-10-3 513847-10-3 513847-10-3 513847-10-6 503898-10-6 10-6 10-6 10-6 10-6 10-6 10-6 10-6 10-7	al - Bonds al - Preferred Stocks - Part 3 al - Preferred Stocks - Part 5 al - Preferred Stocks - Part 5 al - Preferred Stocks al - P		05/14/2020 06/05/2020 04/29/2020 04/30/2020 05/28/2020 04/30/2020 06/26/2020 06/26/2020 06/25/2020 06/25/2020 06/12/2020 05/06/2020 05/08/2020 05/08/2020 05/28/2020 06/12/2020 05/28/2020 05/28/2020 06/22/2020 06/22/2020 06/22/2020 06/2020	Various Various	25.000 60.000 55.000 130.000 130.000 150.000 80.000 140.000 40.000 345.000 345.000 20.000 275.000 260.000 315.000 275.000 260.000 30.000 55.000 55.000	8,293,678 XXX 4,113 1,902 3,766 2,719 8,465 3,247 9,269 5,878 4,716 6,638 2,532 25,965 3,311 506 2,212 1,212 1,212 1,212 1,212 1,212 1,713 28,067 9,617 2,382 1,178 2,382 1,178 3,027 1,7822 6,072 6,156	8,010,652 XXX XXX	12,604	XXX XXX XXX
8399999. Totx 8999998. Totx 8999998. Totx 8999998. Totx 8999999. Totx 00380-20-6 00748X-10-2 003701+10-0 03820-10-5 043436-10-4 04904-10-5 062540-10-5 062540-10-9 126402-10-6 126655-10-5 205394-10-5 205394-10-5 205394-10-5 339750-10-1 35138V-10-2 37670-10-5 339770-10-5 339776-10-1 35138V-10-2 37670-10-5 339774-10-1 450224-10-0 449253-10-3 513847-10-3 513847-10-3 513847-10-4 55306N-10-4 55306N-10-4 55306N-10-4 55306N-10-9 52750-10-9	al - Bonds al - Preferred Stocks - Part 3 al - Preferred Stocks - Part 5 al - Preferred Stocks - Part 5 al - Preferred Stocks Allegiant Travel Co Computer Stocks Corp Bank of Hawii Corp Computer Stocks Computer Stocks Computer Stocks Emergent BioSolutions Inc Floor & Decor Hidgs Inc Forward Air Corp Fox Factory Hidg Corp Glacier Bancorp Inc Grocery Outlet Hidg Corp Haemonet ics Corp IAA SpinCo Inc Lot Inds Lot In		05/14/2020 06/05/2020 04/29/2020 04/29/2020 05/28/2020 05/28/2020 06/26/2020 06/26/2020 06/26/2020 06/26/2020 06/26/2020 06/12/2020 05/06/2020 05/06/2020 05/28/2020 06/12/2020 06/28/2020 06/28/2020 06/28/2020 06/29/2020 06/29/2020 06/22/2020 06/22/2020 06/22/2020 06/22/2020 06/22/2020 06/22/2020 06/22/2020 06/22/2020 06/22/2020 06/22/2020 06/22/2020 06/22/2020 06/22/2020 06/22/2020 06/22/2020 06/	Various Variou		8,293,678 XXX 4,113 1,902 3,766 2,719 8,465 3,247 9,269 5,878 4,716 6,638 2,532 25,965 3,311 506 2,212 11,212 713 28,067 9,617 2,382 1,178 3,027 1,782 6,073 6,072 6,072 6	8,010,652 XXX XXX	12,604	XXX XXX XXX
8399999. Totx 8999997. Totx 899998. Totx 899998. Totx 899999. Totx 899999. Totx 800020-6 01748x-10-2 00380-20-6 01748x-10-2 038202-10-5 043436-10-4 049904-10-5 052540-10-9 126402-10-6 126853-10-5 299899-10-9 299899-10-9 29989-10-5 339750-10-1 34188y-10-5 29893-10-5 398750-10-1 349523-10-3 349523-10-3 349227-10-4 51184x-10-3 513847-10-3 513847-10-3 513847-10-3 513847-10-4 55306k-10-4 55308k-10-4 55308k-10-4 55308k-10-4 55308k-10-4 55308k-10-4 55308k-10-4 55308k-10-4 55308k-10-4	al - Bonds al - Preferred Stocks - Part 3 al - Preferred Stocks - Part 5 al - Preferred Stocks - Part 5 al - Preferred Stocks - Part 5 al - Preferred Stocks AA0N Inc Allegiant Travel Co AWENISAFE Inc Applied Ind Tech Inc Asbury Automotive Group Atrion Corp Bark of Hawaii Corp CSW Industrials Inc Cable One Inc Computer Svcs Computer Svcs Inc Computer Svcs Inc Computer Svcs Inc Computer Svcs Computer		05/14/2020 06/05/2020 04/28/2020 05/28/2020 05/28/2020 05/07/2020 06/26/2020 06/25/2020 06/25/2020 06/25/2020 06/12/2020 05/06/2020 05/08/2020 06/12/2020 06/12/2020 06/28/2020 06/28/2020 05/28/2020 06/28/2020 06/28/2020 06/29/	Various		8,293,678 XXX 4,113 1,902 3,786 2,719 8,465 3,247 9,269 5,878 4,716 6,638 2,532 25,965 3,311 506 2,212 11,212 7,13 28,067 9,617 2,382 1,178 3,027 17,822 6,072 6,072 6,158 4,032 7,137	8,010,652 XXX XXX	12,604	XXX XXX XXX
8399999. Tota 8999997. Tota 8999998. Tota 8999998. Tota 8999999. Tota 000360-20-6 001748X-10-2 003802-01-6 003802-01-5 003802-01-5 003802-01-5 002504-10-5 002504-10-5 126402-10-6 126402-10-6 126402-10-6 126402-10-7 126402-10-7 126402-10-7 126402-10-7 126402-10-7 126402-10-7 126402-10-7 126402-10-7 126402-10-7 126402-10-7 126402-10-7 126402-10-7 126402-10-7 126402-10-7 126402-10-7 126500-10-7	al - Bonds al - Preferred Stocks - Part 3 al - Preferred Stocks - Part 5 al - Preferred Stocks - Part 5 al - Preferred Stocks al - P			Various Various	25.000 60.000 55.000 130.000 130.000 150.000 150.000 100.000 100.000 140.000 140.000 140.000 140.000 140.000 10.000 245.000 20.000 260.000 260.000 25.000 55.000 55.000 240.000 240.000 240.000 265.000	8,293,678 XXX 4,113 1,902 3,766 2,719 8,465 3,247 9,269 5,878 4,716 6,638 2,532 25,965 3,311 506 2,212 11,212 7,13 28,067 9,617 2,382 1,178 3,027 1,782 6,072 6,783	8,010,652 XXX XXX	12,604	XXX XXX XXX
8399999. Tot: 8999998. Tot: 8999998. Tot: 8999998. Tot: 8999999. Tot: 00380-20-6 01748X-10-2 003701+10-0 03820-10-5 043436-10-4 04904-10-5 062540-10-9 126402-10-6 126402-10-6 126402-10-6 126394-10-9 205394-10-5 205394-10-5 205394-10-1 31687-10-1 31687-10-2 30874R-10-1 405024-10-0 40252-10-3 518415-10-4 55306N-10-4 55306N-10-4 55306N-10-4 55306N-10-4 55306N-10-4 55306N-10-5 5175-10-9 607525-10-2 64115T-10-4 55306N-10-5 5175-10-4	al - Bonds al - Preferred Stocks - Part 3 al - Preferred Stocks - Part 5 al - Preferred Stocks - Part 5 al - Preferred Stocks Allegiant Travel Co Computer Stocks Computer Group Artion Corp Bank of Hwaii Corp Computer Stocks Inc Computer Stocks Inc Computer Stocks Inc Floor & Decor Hidgs Inc For ard Air Corp Glacier Bancorp Inc Groery Outlet Hidg Corp Haemonet ics Corp IAA SpinCo Inc Lancaster Colony Corp Lattice Semiconductor Corp MKS Instruments Inc Model N Inc NetScout Sys Inc Prosperity Banchares Inc		05/14/2020 06/05/2020 04/29/2020 04/29/2020 05/28/2020 05/28/2020 06/26/2020 06/26/2020 06/25/2020 06/25/2020 06/12/2020 05/06/2020 05/06/2020 05/08/2020 05/28/2020 06/12/2020 06/28/2020 06/28/2020 06/28/2020 06/29/2020 06/22/2020 06/22/2020 06/22/2020 06/22/2020 06/22/2020 05/26/	Various	25.000 60.000 55.000 130.000 150.000 150.000 80.000 140.000 40.000 345.000 80.000 10.000 255.000 265.000 60.000 265.000 205.000 205.000 205.000	8,293,678 XXX 4,113 1,902 3,766 2,719 8,465 3,247 9,269 5,678 4,716 6,638 2,532 25,965 3,311 3,311 3,311 3,027 1,212 1,225 1,255 1,255 1,255 1,255 1,255 1,255 1,255 1,255 1,255 1,255 1,255 1,255 1,255 1,255 1,255 1,255 1,255	8,010,652 XXX XXX	12,604	XXX XXX XXX
8399999. Tota 8999998. Tota 8999998. Tota 8999998. Tota 00360-20-6 01748X-10-2 00371H-10-0 038202-10-5 043436-10-4 043904-10-5 043436-10-4 02590-10-9 126402-10-6 126852-10-5 229899-10-9 220899-10-9 220899-10-5 229899-10-7 239874-10-1 339750-10-1 339750-10-1 339750-10-1 339750-10-1 359874R-10-1 405024-10-0 404252-10-3 518415-10-4 553498-10-6 552750-10-9 607525-10-2 601552-10-2	al - Bonds al - Preferred Stocks - Part 3 al - Preferred Stocks - Part 5 al - Preferred Stocks - Part 5 al - Preferred Stocks al - P			Various Various	25.000 60.000 55.000 130.000 130.000 150.000 150.000 100.000 100.000 140.000 140.000 140.000 140.000 140.000 10.000 245.000 20.000 260.000 260.000 25.000 55.000 55.000 240.000 240.000 240.000 265.000	8,293,678 XXX 4,113 1,902 3,766 2,719 8,465 3,247 9,269 5,878 4,716 6,638 2,532 25,965 3,311 506 2,212 11,212 7,13 28,067 9,617 2,382 1,178 3,027 1,782 6,072 6,783	8,010,652 XXX XXX	12,604	XXX XXX XXX

SCHEDULE D - PART 3

				ong-renn bonds and Stock Acquired build the Current Quarter					
1	2	3	4	5	6	7	8	9	10
									NAIC
									Designation
									and
					Number of			Paid for Accrued	Admini-
CUSIP			Date		Shares of			Interest and	strative
Identification	Description	Foreign	Acquired	Name of Vendor	Stock	Actual Cost	Par Value	Dividends	Symbol
	RLI Corp		05/14/2020	Various					
	SPS Commerce Inc			Various					
	Simulations Plus Inc			UBS Securities					
	TechTarget Inc		06/04/2020	Various					
88162G-10-3	Tetra Tech Inc			Various					
	Vanguard Total Stk Mkt Indx S & P 500			Vanguard		6,143			
				Vanguard					
	Novanta Inc	A		Various		2,320			
	Payden & Rygel Emerging Mkts	D		Payden & Rygel	1,345.720				
9099999. Subto	otal - Common Stocks - Industrial and Miscellaneous (Unaffiliated) Publicly	Traded				357, 125	XXX		XXX
9799997. Total	- Common Stocks - Part 3					357, 125	XXX		XXX
9799998. Total	- Common Stocks - Part 5					XXX	XXX	XXX	XXX
9799999. Total	- Common Stocks					357, 125	XXX		XXX
98999999. Total	- Preferred and Common Stocks					357, 125	XXX		XXX
9999999 - Tota	IS					8,650,803	XXX	12,604	XXX

SCHEDULE D - PART 4

	-	-	1			-														
1	2	3	4	5	6	7	8	9	10	Change	In Book	k/Adjusted	Carrying Value	16	17	18	19	20	21	22
										11 1	12	13	14 1	5						
														-						
														tal				_		
												Current	Change in For	eign				Bond		NAIC
												Year's	Book/ Exch	ange Book/				Interest/		Desig-
									D · · · · ·					ango	– .				<u>.</u>	
									Prior Year	Curi	rrent (Other Than	Adjusted Char	ge in Adjusted	Foreign			Stock	Stated	nation
									Book/	Unrealized Yea	ar's	Temporary	Carrying Bo	ok Carrying	Exchange	Realized		Dividends	Con-	and
					Niversia an of								, ,		0		Tatal Oala			
CUSIP					Number of				Adjusted		mor- I	Impairment		isted Value at	Gain	Gain	Total Gain	Received	tractual	Admini-
Ident-		For-	Disposal	Name	Shares of	Consid-		Actual	Carrying	Increase/ tizati	tion)/	Recog-	(11 + 12 - Cari	ving Disposal	(Loss) on	(Loss) on	(Loss) on	During	Maturity	strative
ification	Description	eian		of Purchaser	Stock	eration	Par Value	Cost	Value		retion	nized	(13) Va	, ,	Disposal	Disposal	Disposal	Year	Date	Symbol
		eign			SLUCK					(Decrease) Accre		nizeu				Disposal	Disposal			Symbol
36179T-SF-3	GNMA Pool #MA5018 3.000% 02/20/48		06/01/2020 .	. Paydown		40,897					602		602		7				02/20/2048	. 1
36179T-SG-1	GNMA Pool #MA5019 3.500% 02/20/48		06/01/2020 .	Pavdown			32.622				(343)			32.62	2				02/20/2048	. 1
36179T-UA-1	GNMA Pool #MA5077 3.500% 03/20/48		06/01/2020 .	Pavdown			34.028				(358)		(358)	34.02	3			496	.03/20/2048	1
	GNMA Pool #MA5078 4.000% 03/20/48			Pavdown		24.760			25,473		(713)		(713)	24.76				412	03/20/2048	1
	GNMA Pool #MA5079 4.500% 03/20/48		06/01/2020 .	. Paydown		6, 178	6, 178	6 , 446	6,436		(258)		(258)	6, 17				116	03/20/2048	. 1
	GNMA Pool #MA5193 4.500% 05/20/48		06/01/2020 .	. Paydown				19,614			(853)								05/20/2048	. 1
912810-0Z-4	US Treasury Bond 3.125% 02/15/43		06/01/2020 .	. JP Morgan							(33)		(33)		3			1,618	02/15/2043	. 1
912810-RD-2	US Treasury Bond 3.750% 11/15/43		04/06/2020	Goldman Sachs							(249)		(249)		9					1
	US Treasury Bond 3.000% 02/15/49		.04/03/2020	Goldman Sachs							(40)		(40)						.02/15/2049	1
			05/12/2020								(31)									4
	US Treasury Note 2.375% 03/15/21			. JP Morgan		800,014							(31)			14,940	14,940		03/15/2021	· [
	US Treasury Note 2.875% 08/15/28		05/08/2020 .	. Nomura Securities							(183)		(183)					3,810	08/15/2028	. 1
912828-6B-1	US Treasury Note 2.625% 02/15/29	1	05/14/2020	Various							(162)		(162)		1 .			1,452	02/15/2029	. 1
	US Treasury Note 2.375% 05/15/29	I		Various					L		(399)		(399)		3					. 1
	US Treasury Note 2.000% 02/15/25	1	.04/23/2020	Goldman Sachs	[211.031											1
	US Treasury Note 1.625% 08/15/29		05/14/2020	Various															08/15/2029	4
					••••••															
	US Treasury Note INFL IX 0.125% 04/15/25		05/18/2020 .	UBS Securities							(52)					1,429	1,429	26	04/15/2025	. 1
0599999.	Subtotal - Bonds - U.S. Governments					2.890.802	2.596.243	2.658.397	2.173.047		(2.609)		(2.609)	2,655,15	1	235.651	235.651	36.022	XXX	XXX
	Republic of Hungary 6.375% 03/29/21	D	05/12/2020	UBS Securities	1						(138)		(138)							2FE
		U		. UBS Securities																
1099999. 5	Subtotal - Bonds - All Other Governme	ents				16,650	16,000	16,860	16,470		(138)		(138)	16,33	3	317	317	640	XXX	XXX
	California State BAB G O Taxable 7.550%																			
13063A-5G-5			05/18/2020 .	Various							(61)				1		1.853		04/01/2039	1FE
1799999.	Subtotal - Bonds - U.S. States, Territo	ries ar	nd Possess	lons		16,577	10,000	15,064	14,784		(61)		(61)	14,72	1	1,853	1,853	466	XXX	XXX
	Fed Home Loan Mtg Corp Gold Pool #G08791																			
3128M.I-27-2	3.000% 12/01/47		06/01/2020 .	Paydown							714				1				12/01/2047	1
LONG LE L	Fed Home Loan Mtg Corp Gold Pool #G08799			Tuyuum																
04001110114	Ped Holle Loan wild colp doi'd Pool #000/99		00/04/0000	D 1		.34.977	.34.977	04,400	04.454		825		005	04.07	-			446	00/04/0040	
3128MJ-3H-1	3.000% 02/01/48		06/01/2020 .	. Paydown	•••••••					••••••	825								02/01/2048	
	Fed Home Loan Mtg Corp Gold Pool #G08804																			
3128MJ-3N-8	3.500% 03/01/48			Paydown							(119)				1				03/01/2048	. 1
	Fed Home Loan Mtg Corp Gold Pool #G08805																			
3128M I-3P-3	4.000% 03/01/48		06/01/2020 .	Paydown							(786)				7				03/01/2048	1
	Fed Home Loan Mtg Corp Gold Pool #G08809										(
0100U L 0T F			00 /01 /0000	Devidence					.40,953		(1,046)		(1,046)		,			000	04/01/0040	4
3128MJ-31-5	4.000% 04/01/48		06/01/2020 .	. Paydown							.(1,046)		(1,046)						04/01/2048	
	Fed Home Loan Mtg Corp Gold Pool #G08810	1	1																	
3128MJ-3U-2	4.500% 04/01/48		06/01/2020 .	Paydown			8,439	8,849			(398)		(398)		9				04/01/2048	. 1
	Fed Home Loan Mtg Corp Gold Pool #G08813	1	1	1	1							-				1				
3128M L-3Y-6	3.500% 05/01/48	1		Paydown					47,277		(126)		(126)		>					1
	Fed Home Loan Mtg Corp Gold Pool #G08818	1			-									······	-					• ••••••
0400111 40		1	00/04/00005			10 010	10 01-	10.105	10 10-		(1.011)		(4.040)						00/04/00/0	
3128MJ-4C-1	4.500% 06/01/48		06/01/2020 .	. Paydown	····· ·	40,212					.(1,914)		(1,914)		<u>۲</u>			755	06/01/2048	. [
	Fed Home Loan Mtg Corp Super Pool #SD8004	1	1																	
3132DV-3M-5	3.000% 07/01/49	1	06/01/2020 .	Paydown	L L						(572)				3				07/01/2049	. 1
	Fed Home Loan Mtg Corp Super Pool #SD8055	1	1	1						1	· · · · [
2122DV_50_4	2.500% 03/01/50	1	06/01/2020 .	Paydown				5,461		1	(125)		.(125)	.5.33				.24	03/01/2050	1
									001											
	FNR 2012-75 KC 3.500% 05/25/42		06/01/2020 .	. Paydown		652					(8)							10	05/25/2042	
	FNR 2012-128 PD 1.500% 06/25/42		06/01/2020 .	. Paydown			3,548	3,507	3,508										06/25/2042	. 1
3136AD-2H-1	FNR 2013-41 WG 1.500% 08/25/41		06/01/2020 .	Paydown	.	1,575	1,575	1,555	1,556						5			10	08/25/2041	. 1
	FNR 2013-81 NC 1.700% 06/25/43	1	06/01/2020 .	Pavdown														16		1
	FNR 2016-25 LA GA 2.500% 03/25/46		.06/01/2020	Pavdown							28							10	03/25/2046	1
	FNR 2018-23 LA 3.500% 03/25/45		06/01/2020 .	Paydown		4, 185	4, 185	4 , 195	4, 190		(4)		(4)	4, 18				61	03/25/2045	
	FNA 2018-M8 A2 2018-72 BA 3.500% 07/25/54 .		06/01/2020 .	. Paydown	-	2,218	2,218		2,201		17		17						07/25/2054	. 1
3136B3-T5-9	FNA 2019-M1 A2 3.000% 02/25/49	1	06/01/2020 .	Paydown	L L		1,396	1,430		L	(34)		(34)		3 .			14	02/25/2049	. 1
	FNR 2019 38 PC 3.000% 08/25/49	1	06/01/2020	Pavdown		3.985	.3,985	4.027	.4,027		(42)		(42)	3.98				.50	.08/25/2049	1
	FNR 2020-1AC 3.500% 08/25/58		06/01/2020	Pavdown				5.993			(273)		(273)	5.71				66	08/25/2058	1
									0.050							• • • • • • • • • • • • • • • • • • • •				
	FHR 4216 KQ 1.700% 10/15/39		06/01/2020 .	Paydown	<u>├</u>	2,271	2,271	2,258	2,259							·····			10/15/2039	· [
	FHR 4961 JB 2.500% 12/15/42		06/01/2020 .	. Paydown		1,705	1,705	1,767			(62)			1,70	5			6	12/15/2042	. 1
	Fed Natl Mtg Assn Pool #AN8322 3.190%	1	1	1				1								1				
	02/01/28	1	06/01/2020 .	Pavdown		696	696	692	692		4		4	69	3	1		Q	02/01/2028	1
3138I M-68-0													······							
3138LM-G8-0	02/01/20			,					•											

SCHEDULE D - PART 4

				1		- U						Ū.	ne Current Quarter							
1	2	3	4	5	6	7	8	9	10	Ch	nange In Boo	ok/Adjusted	Carrying Value	16	17	18	19	20	21	22
										11	12	13	14 15							
											12	10								
													Total Total							
												Current	Change in Foreign					Bond		NAIC
														Book/				Interest/		Desig-
												Year's	Book/ Exchange							
									Prior Year		Current	Other Thar	Adjusted Change in	Adjusted	Foreign			Stock	Stated	nation
									Book/	Unrealized	Year's	Temporary		Carrying	Exchange	Realized		Dividends	Con-	and
					N												THEORY			
CUSIP					Number of				Adjusted	Valuation	(Amor-	Impairment	t Value /Adjusted	Value at	Gain	Gain	Total Gain	Received	tractual	Admini-
Ident-		For-	Disposal	Name	Shares of	Consid-		Actual	Carrying	Increase/	tization)/	Recog-	(11 + 12 - Carrying	Disposal	(Loss) on	(Loss) on	(Loss) on	During	Maturity	strative
ification	Description	eign	Date	of Purchaser	Stock	eration	Der Value	Cost	Value		,			Date		Disposal		Year	Date	Symbol
		eign	Dale	OI FUICIIASEI	SLUCK	eration	Par Value	COSI	value	(Decrease)	Accretion	nized	13) Value	Dale	Dispusai	Dispusai	Disposal	real	Dale	Symbol
	Fed Natl Mtg Assn Pool #AN8695 3.550%																			
3138LM-UV-3	03/01/28		06/01/2020	Paydown							(15)		(15)						03/01/2028 .	1
	Fed Natl Mtg Assn Pool #MA3356 4.000%												,							
	12/01/48			Paydown		20,222			20,642		(421)			20,222				341		1
				rayuuwii						•••••			(421)						12/01/2040 .	· ·····
	Fed Natl Mtg Assn Pool #MA3563 4.000%																			
	01/01/49		06/01/2020	Paydown							(468)								01/01/2049 .	1
	Fed Natl Mtg Assn Pool #MA3305 3.500%																			
31418C-U7-7	03/01/48		. 06/01/2020	Paydown										41,344					.03/01/2048	1
	Fed Natl Mtg Assn Pool #MA3333 4.000%			,		,.		,	,					,	[
31418C-V3-5			06/01/2020	Paydown															04/01/2048 .	1
				rayuown						• • • • • • • • • • • • • • • • • • • •	(0/4)		(0/4)							· ·····
	Fed Natl Mtg Assn Pool #MA3358 4.500%																			
31418C-WU-4			06/01/2020	Paydown							(1,145)		(1, 145)						05/01/2048 .	1
	Fed Natl Mtg Assn Pool #MA3691 3.000%																			
31418D-C5-9	07/01/49			Paydown							(316)		(316)						07/01/2049 .	1
	Fed Natl Mtg Assn Pool #MA3692 3.500%										(010)									
			00/04/0000			50 750	50 750	FF 044	54,000		(4,000)		(4.000)	50 750				700	07/04/0040	
	07/01/49		06/01/2020	Paydown							(1,233)		(1,233)						07/01/2049 .	
	Fed Natl Mtg Assn Pool #MA3685 3.000%																			
31418D-CX-8	06/01/49		06/01/2020	Paydown		9,441													06/01/2049 .	1
	Fed Natl Mtg Assn Pool #MA3990 2.500%			·																
	03/01/50		06/01/2020	Pavdown		5.756	5.756	5.891			(134)		(134)	5.756				27	.03/01/2050 .	1
				rayuowii					•••••	• • • • • • • • • • • • • • • • • • • •	(104)	•••••	(104)		•••••			21		· ·····
	Fed Natl Mtg Assn Pool #MA4019 2.500%																			
31418D-PD-8			06/01/2020	Paydown		1,866	1,866	1,938			(72)		(72)	1,866				4	05/01/2050 .	1
	Fed Natl Mtg Assn Pool #MA4055 2.500%																			
31418D-QH-8	06/01/50		06/01/2020	Paydown							(44)		(44)	1, 132				2	.06/01/2050 .	1
	Freddie Mac-SCRT 3.500% 10/25/58		06/01/2020	Pavdown			135	144	143		(9)			135				<u>-</u>	10/25/2058	1
	Freddie Mac-SCRT 2.500% 08/25/59		06/01/2020	Paydown		1,670	1,670	1,735		• • • • • • • • • • • • • • • • • • • •	(65)		(65)	1,670				11	08/25/2059 .	·· [·····
	GNR 2015-56 LB 1.500% 04/16/40		06/01/2020	Paydown		3,400	3,400		3,371					3,400				21	04/16/2040 .	1
38379Q-W4-3	GNR 2015-151 BA 1.700% 10/20/45		06/01/2020	Paydown		2,734	2,734	2,718	2,719					2,734				19	10/20/2045 .	1
3100000 5	Subtotal - Bonds - U.S. Special Reven			• •		635.042	635.042	643.642	618.091		(8,439)		(8,439)	635.042				9.214	XXX	XXX
		lues	05 (44 (0000	0.1.1 0.1					010,031		(0,409)		(0,409)			074	074			
	American Tower Corp 2.400% 03/15/25		05/11/2020	Goldman Sachs							1					671	671		03/15/2025 .	2FE
	AmeriCredit Auto Rec Trust 3.150% 03/20/23																			
03066L-AD-0				Pavdown															03/20/2023 .	1FE
.031162-CP-3	Amgen Inc 2.650% 05/11/22		05/14/2020	RBC		20.626		19,499			46		46	19.750			877	275	.05/11/2022	2FF
	Amgen Inc 2.200% 02/21/27		.06/08/2020	Chase Manhattan		20,917							2	19,959		958	958			2FE
											·····		······		⊦					
	Amgen Inc 1.900% 02/21/25		05/14/2020	Morgan Stanley							µ1	·	······	9,981	 		256	46	02/21/2025 .	2FE
	Angel Oak Mtg Trust 144A 2.993% 07/26/49		06/01/2020	Paydown															07/26/2049 .	1FM
03464N-AA-0	Angel Oak Mtg Trust 144A 3.649% 09/25/48		06/01/2020	Paydown		2,547	2,547	2,547	2,544					2,547	L				09/25/2048 .	1FM
	Anheuser-Busch Inbev Co 4.700% 02/01/36	1 1	.06/25/2020	RBC							(6)						1.469		.02/01/2036	2FE
	Anheuser-Busch InBev Inc 4.375% 04/15/38	1		First Union						[[[· · · · · ·				04/15/2038 .	2FE
		1		RBC											-					2FE
	Anheuser-Busch InBev Inc 4.750% 01/23/29																	1,108	01/23/2029 .	
	Apache Corp 4.750% 04/15/43		04/13/2020	Chase Manhattan		6,800					5		5	6,265		535	535		04/15/2043 .	2FE
	Arroyo Mtg Trust 144A 3.763% 04/25/48		06/01/2020	Paydown			4,227	4,227	4,224					4,227	-			65	04/25/2048 .	1FM
04285A-AA-3	Arroyo Mtg Trust 2.962% 10/25/48		06/01/2020	Paydown			4,453						L						10/25/2048 .	1FM
	AutoZone Inc 3.625% 04/15/25		06/17/2020	Barclays Capital							1		1						04/15/2025 .	2FE
	AutoZone Inc 4.000% 04/15/30		.04/07/2020	Various															04/15/2030 .	2FE
									00.001				50							
	Bank of America Corp 3.419% 12/20/28		04/20/2020	. Bank of America															12/20/2028 .	1FE
	Bank of America Corp 3.974% 02/07/30		05/13/2020	Morgan Stanley		5,550	5,000	5,087	5,081		(3)			5,079	↓	471	471		02/07/2030 .	1FE
	Bayview Opportunity Mstr Trust 144A 3.500%																			
	01/28/58			Paydown	l			3, 155		L	(4)	L	(4)		L				01/28/2058 .	1FM
	Bayview Opportunity Mstr Trust 144A 4.000%			.,																
				Paudawn		2,960	.2,960	2,988	.2,983		(24)		(24)	2,960					06/00/0050	1FM
	06/28/53			Paydown								·····	(24)		<u> </u>				06/28/2053 .	
	Becton Dickinson & Co 3.363% 06/06/24		06/08/2020	Citigroup Global Mkts							85					3,708	3,708		06/06/2024 .	2FE
	Boston Scientific Corp 3.750% 03/01/26		06/03/2020	BNP Capital							(66)					3,088			03/01/2026 .	2FE
101137-AZ-0	Boston Scientific Corp 1.900% 06/01/25			Barclays Capital															06/01/2025 .	2FE
	BP Cap Mkts America 3.633% 04/06/30		05/29/2020	JP Morgan															04/06/2030	
			05/21/2020	Conversion					20 205		54	1			-		002			2FE
	Broadcom Corp 3.625% 01/15/24																0.055		01/15/2024 .	. 4FE
125523-AG-5	CIGNA Corp 4.125% 11/15/25		05/14/2020	MarketAxess Corp							1					2,959	2,959		11/15/2025 .	

SCHEDULE D - PART 4

	-	1 -		-				,		1		J During the Curren			1					
1	2	3	4	5	6	7	8	9	10	Ch	ange In Bo	ok/Adjusted Carrying Va	alue	16	17	18	19	20	21	22
										11	12	13 14	15							
												Total	Total							
												Total								
												Current Change ir	n Foreign					Bond		NAIC
												Year's Book/	Exchange	Book/				Interest/		Desig-
									Dalaa Maaa		0				E a national				04-4-4	0
									Prior Year		Current	Other Than Adjusted	Change in	Adjusted	Foreign			Stock	Stated	nation
									Book/	Unrealized	Year's	Temporary Carrying	Book	Carrying	Exchange	Realized		Dividends	Con-	and
CUSIP					Number of				Adjusted	Valuation		, , , , , ,		Value at	Gain	Gain	Total Gain	Received	tractual	Admini-
		_	_								(Amor-		/Adjusted							
Ident-		For-	 Disposal 	Name	Shares of	Consid-		Actual	Carrying	Increase/	tization)/	Recog- (11 + 12 -	Carrying	Disposal	(Loss) on	(Loss) on	(Loss) on	During	Maturity	strative
ification	Description	eian	Date	of Purchaser	Stock	eration	Par Value	Cost	Value	(Decrease)	Accretion	nized 13)	Value	Date	Disposal	Disposal	Disposal	Year	Date	Symbol
		0.g.i			010011					(00010000)	100101011				Biopoodi					
	CSX Corp 3.250% 06/01/27		05/14/2020 .	. Morgan Stanley												3,647	3,647	452	06/01/2027 .	2FE
14313F-AD-1	CarMax Auto Owner Trust 3.130% 06/15/23		06/15/2020 .	. Paydown														8	06/15/2023	1FE
				Credit Suisse First																
172967-KU-4	Citigroup Inc 4.125% 07/25/28			Boston			40,000										3,770	1,251	07/25/2028	2FE
	Citigroup Inc 2.700% 10/27/22		04/27/2020 .	Various																1FE
	Citigroup Inc 3.980% 03/20/30			Various									1			4,247	4,247		03/20/2030	1FE
1/290/-IME-0				various									,							. IFE
	Citigroup Mtg Trust Inc 144A 3.500%											-								
17326U-AA-2			06/01/2020 .	. Paydown		2,486	2,486	2,485	2,484		2			2,486					02/25/2058	1FM
	Constellation Brands Inc 2.650% 11/07/22	.	05/11/2020 .	. Goldman Sachs		10,221			9,787					9,813			408			2FE
	Crown Castle Intl Corp 3.300% 07/01/30		04/23/2020 .	Jefferies							1	L 1							07/01/2030	2FE
	DT Auto Owner Trust 144A 3.020% 02/15/22			Pavdown	[6,911				Γ			[.02/15/2022	1FE
	Discovery Comm Inc 2.800% 06/15/20	-		Maturity							28	28								2FE
		• [• • • • • • • •										28							06/15/2020	
	Dominion Gas HIdgs LLC 2.500% 11/15/24		05/19/2020 .	. Fifth Third Bank							·····1	1								2FE
26078J-AB-6	DowDuPont Inc 4.205% 11/15/23	.	06/08/2020 .	. Various								·					5,020	1,261	11/15/2023	. 2FE
	Drive Auto Receivables Trust 3.340%											1								1
26208M-AD-8		1	05/15/2020	Call 100.0002					4,299			[]	1					60	10/15/2022	1FE
	Drive Auto Receivables Trust 3.340%																			
0000011 10 0			04 (45 (0000			0.050	0.050	0.040	0.040					0.050				00	40 /45 /0000	455
26208M-AD-8			04/15/2020 .	. Paydown			8,250	8,249	8,249				• • • • • • • • • • • • • • • • • • • •					92	10/15/2022	1FE
26441C-AS-4	Duke Energy Co 2.650% 09/01/26		05/14/2020 .	. UBK					60, 155		241	241						1,230	09/01/2026 .	2FE
	Enterprise Fleet Fin LLC 144A 2.870%																			
29373L-AB-7	10/20/23			Paydown							23	23							10/20/2023	1FE
	Evergy Inc 2.450% 09/15/24			. Morgan Stanley				9,983			1	1				.356			09/15/2024	2FE
	Exelon Corp 2.450% 04/15/21		05/14/2020	UBK												786			04/15/2021	2FF
				••••	•••••					•••••										. ZFE
	Fannie Mae - CAS 2014-C04 5.185% 11/25/24.		06/25/2020 .	. Paydown				9,235	9, 131		(465)								11/25/2024	
	Fannie Mae - CAS 2015-C04 5.735% 04/25/28 .			Paydown				11,495	11,469		(660))						. 04/25/2028	. 1
30711X-JS-4	Fannie Mae - CAS 2018-C04 1.135% 10/25/29 .			. Paydown							(42))						10/25/2029	. 1
337738-BB-3	Fiserv Inc 2.250% 06/01/27		06/17/2020 .	. Morgan Stanley							1	1							06/01/2027	2FF
	Flagship Credit Auto Trust 144A 2.970%			morgan oranto,																
33844N-AA-8				Devidence		4,914	4.914	4 014	4 014					4.914				60	10/17/0000	1FE
				Paydown				4,914	4,914	• • • • • • • • • • • • • • • • • • • •			•••••						10/17/2022 .	. IFE
	Flagship Credit Auto Trust 144A 3.070%																			
33844P-AA-3			06/15/2020 .	. Paydown		3,464	3,464		3,463					3,464					02/15/2023	. 1FE
345370-CS-7	Ford Motor Co 5.291% 12/08/46		04/03/2020	Chase Manhattan		2.650	.5.000	4.731	4.733		1	1		4.734		(2,084)	(2,084)	87	12/08/2046	3FE
	GLS Auto Rec Trust 3.350% 08/15/22			Paydown		3.004										, , ,	, , ,		08/15/2022	1FE
	GLS Auto Rec Trust 144A 2.470% 11/15/23			Pavdown					6.811											1FE
		·									~~									
	General Dynamics Corp 2.875% 05/11/20	• • • • • • • •	05/11/2020 .	. Maturity															05/11/2020 .	1FE
	Goldman Sachs Group Inc 4.750% 10/21/45		05/04/2020 .	. Morgan Stanley		23,877					(10)						2,565		10/21/2045	2FE
38141G-WL-4	Goldman Sachs Group Inc 3.691% 06/05/28		04/30/2020 .	Various		69,395		63, 125	63,345					63,400					06/05/2028	2FE
	Goldman Sachs Group Inc 4.223% 05/01/29		04/30/2020 .	Various							(15))			1,749	1,749		05/01/2029	1FE
	Goldman Sachs Group Inc 2.600% 02/07/30	1		Various							(10)	[[[] [] [] [] [] [] [] [] []					(133)		02/07/2030	1FE
	2.000 v 2/01/00	.		Toronto Dominion												(100)	(100)			
001407 40 0	0-1 days 0-2 ha 0-2 m 1-2 0 0700 40 (04 (00	1	04/01/0000		1	00 047	00,000	00.070	00.004		42			00.045		704	704		10/01/0000	100
	Goldman Sachs Group Inc 2.876% 10/31/22	· [04/21/2020 .	Securities												701	701		10/31/2022	1FE
	Humana Inc 2.500% 12/15/20	.	05/12/2020 .	. Morgan Stanley	·····	15, 103		14,736	14,904					14,941		162	162	155	12/15/2020	. 2FE
478160-CJ-1	Johnson & Johnson 2.625% 01/15/25		04/14/2020 .	. Chase Manhattan							62								01/15/2025	. 1FE
		1		Millennium Advisors, LLC							1	1 1			1 [
502431-4.68	L3Harris Corp 3.850% 06/15/23										(228))							2FF
	Editari 13 001p 0.000/10/20			has Observe Encounting							(220)		/							. 4 L
500 4014 55 5		1	05 /11 /00000	Jane Street Execution	1	45.051	15 6	15 6-5												055
	Mc Donald's Corp 3.350% 04/01/23	-	05/11/2020 .	. Services		15,951			15,051		(6)			15,045		905	905		04/01/2023 .	2FE
	Mill City Mtg Trust 3.500% 05/25/58		06/01/2020 .	. Paydown		5,092	5,092	5,070	5,072		20			5,092				75	05/25/2058	1FM
59980T-AA-4	Mill City Mtg Trust 144A 2.500% 04/25/57	1	06/01/2020 .	Paydown															04/25/2057	1FM
	Mill City Mtg Trust 144A 3.250% 05/25/62	1		Paydown		3, 102	3,102	3,090	3,091		11	11		3,102				42	05/25/2062	1FM
	Mill City Mtg Trust 144A 2.750% 07/25/59		06/01/2020 .	Paydown							(20)		1					30	07/25/2059	1FM
		1											/			4 400	4 400			
	Molson Coors Brewing Co 3.000% 07/15/26	· · · · · · · ·	06/10/2020 .	. First Union							21					1, 492	1,492		07/15/2026 .	2FE
	Morgan Stanley Group Inc 4.431% 01/23/30	.	04/22/2020 .	. Citigroup Global Mkts		17,086		16,944			(59)	(59)						01/23/2030	. 1FE
61744Y-AK-4	Morgan Stanley Inc 3.591% 07/22/28		04/22/2020 .	Morgan Stanley		10,723									L l				. 07/22/2028	1FE
	New Residential Mtg Loan Trust 144A 4.500%	1		1	1			1 1		1		1 1			1 [1			1 1
64828C-AA-7	02/25/58			Paydown							(78))						02/25/2058	1FM
											(/0)		/							1FM
	New Residential Mtg Trust 0.935% 01/25/48 .			. Paydown											••••••				01/25/2048	
65478B-AD-3	Nissan Auto Lease Trust 3.250% 09/15/21	<u>. </u>	06/15/2020 .	Paydown			3,305		3,305					3,305					. 09/15/2021	1FE
									-				-							

SCHEDULE D - PART 4

4	0	<u> </u>		-					1			Ŭ,			10	47	40	40	00	04	00
1	2	3	4	5	6	7	8	9	10			ok/Adjusted (lue	16	17	18	19	20	21	22
										11	12	13	14	15							
													Total	Total							
												Current	Change in	Foreign					Bond		NAIC
															D						
												Year's	Book/	Exchange	Book/				Interest/		Desig-
									Prior Year		Current	Other Than	Adjusted	Change in	Adjusted	Foreign			Stock	Stated	nation
									Book/	Unrealized	Year's	Temporary	Carrying	Book	Carrying	Exchange	Realized		Dividends	Con-	and
CUSIP					Niverskan of													Tatal Oala			
					Number of				Adjusted	Valuation	(Amor-	Impairment	Value	/Adjusted	Value at	Gain	Gain	Total Gain	Received	tractual	Admini-
Ident-		For-	Disposal	Name	Shares of	Consid-		Actual	Carrying	Increase/	tization)/	Recog-	(11 + 12 -	Carrying	Disposal	(Loss) on	(Loss) on	(Loss) on	During	Maturity	strative
ification	Description	eian	Date	of Purchaser	Stock	eration	Par Value	Cost	Value	(Decrease)	Accretion	nized	13)	Value	Date	Disposal	Disposal	Disposal	Year	Date	Symbol
	Novartis Capital Corp 2.750% 08/14/50	o.g.i	04/13/2020	Merrill Lynch	010011				14.40	(1000100000)	1	mzou	10/	Value		Biopoodi			47	08/14/2050	1FE
	Onslow Bay Fin LLC 144A 4.000% 11/25/48		06/01/2020									•••••						1,095		11/25/2048	1FM
	Santander Hildos USA Inc 3,700% 03/28/22	•••••		Paydown	••••••					• • • • • • • • • • • • • • • • • • • •							1.379	4 070			2FE
80282K-AT-3			06/01/2020	Goldman Sachs	••••••						(32)		(32)				1,3/9	1,379		03/28/2022	2FE
	SoFi Consumer Loan Trust 144A 2.450%																				
83405B-AA-0			06/25/2020	Paydown		12,397	12,397				1		1		12,397					08/25/2028	1FE
	SoFi Consumer Loan Trust 144A 2.900%																				
83405T-AA-1	05/25/28		06/25/2020	Paydown							1		1							05/25/2028	1FE
	SoFi Consumer Loan Trust 144A 3.540%																				
83406H-AA-6	11/26/27		06/25/2020	Paydown																11/26/2027	1FE
				Millennium Advisors, LLC																	
8/2587_01_0	Southern Co 2.950% 07/01/23		.05/14/2020			.26.301	25.000	24.409	24.590		42		42		24.632		1,669	1.669	649	07/01/2023	2FE
	Southern Co 3.250% 07/01/26		06/17/2020	Fuji Securities Inc								•••••					4,434				2FE
												•••••		•••••							
8426EP-AA-6	Southern Co Gas Cap Corp 2.450% 10/01/23		06/03/2020	Merrill Lynch		5,207	5,000	4,754	4,827						4,846		361			10/01/2023	
	Starbucks Corp 3.800% 08/15/25		06/03/2020	Citigroup Global Mkts				14,773	14,809						14,822		2, 176	2, 176		08/15/2025	
855244-AX-7	Starbucks Corp 3.350% 03/12/50		04/22/2020	Morgan Stanley			5,000	4,962							4,962					03/12/2050	. 2FE
	Thermo Fisher Scientific Inc 3.000%																				
883556-BN-1	04/15/23		05/12/2020	Citigroup Global Mkts													1,719	1,719		04/15/2023	2FE
	Thermo Fisher Scientific Inc 2.950%																				
883556-BR-2	09/19/26		05/14/2020	First Union															.294	09/19/2026	2FE
	Towd Point Mtg Trust 144A 3.250% 03/25/58 .		06/01/2020	Paydown		2.586	2.586				8		8		2,586		,		33	.03/25/2058	1FM
				Jane Street Execution				,													
012017_CP_9	United Technologies Corp 3.125% 05/04/27			Services							58		58		23.925				.458		2FE
			06/03/2020									•••••					2,922				
913017-00-8	United Technologies Corp 3.950% 08/16/25	•••••		Citigroup Global Mkts	••••••					• • • • • • • • • • • • • • • • • • • •	Z		Z							08/16/2025	2FE
	Verus Securitization Trust 144A 2.784%			- ·																	
92537J-AA-5			06/01/2020	Paydown		7,003	7,003	7,003	7,002		1		1		7,003				82	07/25/2059	. 1FM
	Verus Securitization Trust 144A 3.142%																				
92537K-AJ-3	11/25/59		06/01/2020	Paydown		7, 115	7,115				(45)		(45)		7, 115					11/25/2059	1FE
931142-EK-5	Wal-Mart Stores Inc 3.400% 06/26/23		06/18/2020	Goldman Sachs							1		1				2,102	2, 102		06/26/2023	1FE
				Millennium Advisors, LLC																	
94106L-BG-3	Waste Management Inc 3.450% 06/15/29		05/14/2020					.9.980	.9.982		1		1		.9.982					06/15/2029	2FE
	Waste Management Inc 3.200% 06/15/26		05/14/2020	Barclays Capital					24.994						24,995				340		2FE
	WellPoint Inc 3.500% 08/15/24		05/14/2020	Merrill Lynch							61		61				5,262	5,262	1,593	08/15/2024	
	10111 01111 1110 0.300/0 00/13/24			Credit Suisse First																	L L
0500011 00 0	Walls Farmer & Ca. 0.00EV 07/00/00						50,000	40 707	40, 400				104				1 040	1.842	1	07/00/0000	100
	Wells Fargo & Co 2.625% 07/22/22			Boston		ວI, IU8					104		104				1,842	1,842	1,014	07/22/2022	. 1FE
05005		1		Seaport Global							-		-								055
958254-AH-7	Western Gas Ptrs LP 4.500% 03/01/28		04/03/2020	Securities, LLC		5,638		9,599	9,640		9		9		9,649		(4,012)	(4,012)		03/01/2028	. 3FE
				Seaport Global																	
958254-AK-0	Western Gas Ptrs LP 4.750% 08/15/28		04/03/2020	Securities, LLC		11,363											(8, 195)	(8, 195)	612	08/15/2028	3FE
		1		Seaport Global							1						1				
958254-AL-8	Western Gas Ptrs LP 5.500% 08/15/48		04/03/2020	Securities, LLC		5,050			9,804		1		1				(4,755)	(4,755)		08/15/2048	3FE
	Westlake Automobile Rec Trust 144A 2.980%																				
96042G-AC-6	01/18/22		06/15/2020	Pavdown																01/18/2022	1FE
	Alimentation Couche-Tard Inc 144A 2.950%	1		.,													[
01626P-AM-8		Δ		BBC		4.838	.5.000	4.994			1				4.994			(156)	43	01/25/2030	2FE
	Methanex Corp 5.650% 12/01/44	Δ	06/01/2020	Various					15.019						15.019		(5,038)	(5,038)		12/01/2044	
	Nutrien Ltd 3.950% 05/13/50	A		Goldman Sachs																	2FE
		Å		RBC																	
	Royal Bank of Canada 2.800% 04/29/22	A	04/24/2020																	04/29/2022	1FE
/8013X-20-5	Royal Bank of Canada 2.550% 07/16/24	A	04/27/2020	Various		41, 167					4	•••••	4				1,225			07/16/2024	. 1FE
		1.	1	Toronto Dominion							1						1				
	Toronto Dominion Bank 2.650% 06/12/24	Α	04/24/2020	Securities			74,000				L1		1				2,400	2,400		06/12/2024	1FE
82481L-AB-5	Shire PLC 2.400% 09/23/21	D	05/11/2020	Goldman Sachs							177		177				1,426			09/23/2021	2FE
3899999	Subtotal - Bonds - Industrial and Misce	ellane	ous (Unaffili	ated)		2.284.965	2,190,980	2,168,527	1.768.802		143		143		2.174.935		110,030	110,030	37,916	XXX	XXX
	Fotal - Bonds - Part 4					5,844,037	5,448,265	5,502,490	4,591,196		(11, 103)		(11, 103)	1	5,496,185		347.852	347,852	84.257	XXX	XXX
								.,. , .		10			(, .,	10 7 1		10			1.1		
	Γotal - Bonds - Part 5					XXX	XXX	XXX	XXX	XXX	XXX	XXX	XXX	XXX	XXX	XXX	XXX	XXX	XXX	XXX	XXX
8399999	Fotal - Bonds					5.844.037	5,448,265	5.502.490	4.591.196		(11,103)		(11,103)		5,496,185		347.852	347.852	84.257	XXX	XXX
						0,011,007	XXX	0,002,400	-1,001,100		(11,100)	1	(11,100)	-	0,100,100		047,002	017,002	04,201	XXX	XXX
0999997.	Fotal - Preferred Stocks - Part 4						~~~	I	I	l	l	1		L			I			~~~	~~~

SCHEDULE D - PART 4

					SHOW AILED	J															
1	2	3	4	5	6	7	8	9	10	Ch	nange In Boo	ok/Adjusted	Carrying Va	lue	16	17	18	19	20	21	22
	l									11	12	13	14	15							
	l												Total	Total							
	l											Current	Change in	Foreign					Bond		NAIC
	l l											Year's	Book/	Exchange	Book/				Interest/		Desig-
	l l								Prior Year		Current	Other Than			Adjusted	Foreign			Stock	Stated	nation
	I													Change in			Dealized				
011015	l								Book/	Unrealized	Year's	Temporary		Book	Carrying	Exchange		-	Dividends	Con-	and
CUSIP	l	_			Number of				Adjusted	Valuation	(Amor-	Impairment		/Adjusted	Value at	Gain	Gain	Total Gain	Received	tractual	Admini-
Ident-	I	For-		Name	Shares of	Consid-		Actual	Carrying	Increase/	tization)/	Recog-	(11 + 12 -	Carrying	Disposal	(Loss) on	(Loss) on	(Loss) on	During	Maturity	strative
ification	Description	eign	Date	of Purchaser	Stock	eration	Par Value	Cost	Value	(Decrease)	Accretion	nized	13)	Value	Date	Disposal	Disposal	Disposal	Year	Date	Symbol
8999998. T	otal - Preferred Stocks - Part 5					XXX	XXX	XXX	XXX	XXX	XXX	XXX	XXX	XXX	XXX	XXX	XXX	XXX	XXX	XXX	XXX
8999999. T	otal - Preferred Stocks						XXX													XXX	XXX
045327-10-3	Aspen Technology Inc			UBS Securities		1,548		1,248	1,814	(566)			(566)		1,248						
06417N-10-3	Bank OZK Inc			Various						(12,157)			(12, 157)				(6,931)	(6,931)			
	Cabot Microelectronics Inc			Merrill Lynch		2, 127			2, 165										13		
	Cantel Medical Corp		05/14/2020	Various																	
16359R-10-3				Merrill Lynch	5.000	2,286		1,693	2, 196	(503)			(503)		1,693				3		
	Church & Dwight Inc			Goldman Sachs		765				(207)			(207)						5		
192422-10-3				Merrill Lynch	5.000	315				(26)			(26)				60	60	1		
197236-10-2	Columbia Banking Sys Inc		05/01/2020	Various		8, 154				546			546				(5,208)	(5,208)			
	FactSet Research Sys Inc		06/12/2020	Various						(4,566)			(4,566)				5,506	5,506			
	Fair Isaac & Co			UBS Securities	5.000	2, 124			1,873	(1,037)			(1,037)				1,288	1,288			
	First Hawaiian Inc		05/07/2020	Various		11,320						•••••					(8,595)	(8,595)	1/8		
	IDEXX Labs Inc			ISI Group					1,306			•••••									
	Ingevity Corp MarketAxess HIdas Inc		05/29/2020	Various Various		22,093						•••••									
	MarketAxess Hidgs Inc Middleby Corp			Various Various					5,687 55,308	(2,485) 7,459		•••••	(2,485) 7,459	•••••			3,319	3,319	12		
73278L-10-5				Bear Stearns															6		
	Power Integrations Inc			Various	20.000	1,835						•••••							D		
	Qualys Inc			Various		1.070				(13)			(13)								
75/212-10-8	Raven Inds Inc			Various						(13)							(2,519)		11		
	Rollins Inc			Various				3.050													
903371 - 10 - 8	US Physical Therapy Inc			Various						(7.834)			(7,834)				(2,827)	(2,827)	13		
	UniFirst Corp			Various						(9,742)			(9,742)				1,608	1,608	110		
	Valmont Inds Inc			Various						(248)			(248)						25		
				Various				3.512	3,689	(177)			(177)					(182)	15		
	West Pharmaceutical Svs Inc			Various						(6,625)			(6,625)						27		
	Zebra Tech Corp			Various						(3,469)			(3,469)								
9099999. S	Subtotal - Common Stocks - Industria	and I	Miscellaneo	us (Unaffiliated) Publ	icly Traded	274,331	XXX	395,919	394,750	(9,826)			(9,826)		395,919		(121,587)	(121,587)	1,782	XXX	XXX
	Total - Common Stocks - Part 4					274,331	XXX	395,919	394,750	(9,826)	1	1	(9,826)	Ì	395,919		(121,587)	(121,587)	1,782	XXX	XXX
	Total - Common Stocks - Part 5					XXX	XXX	XXX	XXX	XXX	XXX	XXX	XXX	XXX	XXX	XXX	XXX	XXX	XXX	XXX	XXX
	Total - Common Stocks					274,331	XXX	395,919	394,750	(9,826)	1	1	(9,826)	i i	395,919		(121,587)	(121,587)	1,782	XXX	XXX
9899999. T	otal - Preferred and Common Stocks	S				274,331	XXX	395,919	394,750	(9,826)			(9,826)		395,919		(121,587)	(121,587)	1,782	XXX	XXX
9999999 - 7	Totals					6.118.368	XXX	5,898,409	4,985,946	(9,826)	(11,103)	1	(20, 929)	i i	5,892,103		226,265	226, 265	86.040	XXX	XXX
						0,110,000		0,000,400	4,000,040	(0,020)	(11,100)	1	(10,020)		0,002,100		220,200	220,200	00,040		

Schedule DB - Part A - Section 1 - Options, Caps, Floors, Collars, Swaps and Forwards Open **NONE**

> Schedule DB - Part B - Section 1 - Futures Contracts Open **NONE**

Schedule DB - Part B - Section 1B - Brokers with whom cash deposits have been made **NONE**

Schedule DB - Part D - Section 1 - Counterparty Exposure for Derivative Instruments Open **NONE**

Schedule DB - Part D-Section 2 - Collateral for Derivative Instruments Open - Pledged By **NONE**

Schedule DB - Part D-Section 2 - Collateral for Derivative Instruments Open - Pledged To **NONE**

Schedule DB - Part E - Derivatives Hedging Variable Annuity Guarantees **NONE**

Schedule DL - Part 1 - Reinvested Collateral Assets Owned **NONE**

Schedule DL - Part 2 - Reinvested Collateral Assets Owned **NONE**

SCH	IED	ULE	E E - PA	RT 1 - C	ASH			
		Month	End Depository	Balances				
1	2	3	4	5		ance at End of Eac Iring Current Quarte		9
		Rate of	Amount of Interest Received During Current	Amount of Interest Accrued at Current	6	7	8	
Depository	Code	Interest	Quarter	Statement Date	First Month	Second Month	Third Month	*
BANK OF AMERICA Los Angeles, California					(383,534)			XXX
0199998. Deposits in depositories that do not exceed the allowable limit in any one depository (See instructions) - Open Depositories	xxx	xxx						xxx
0199999. Totals - Open Depositories	XXX	XXX			(383,534)	74.038	37.080	XXX
0299998. Deposits in depositories that do not exceed the allowable limit in any one depository (See instructions) - Suspended Depositories	xxx	xxx						xxx
0299999. Totals - Suspended Depositories	XXX	XXX						XXX
0399999. Total Cash on Deposit	XXX	XXX			(383,534)	74.038	37.080	XXX
0499999. Cash in Company's Office	XXX	XXX	XXX	XXX				XXX
0599999. Total - Cash	XXX	XXX			(383,534)	74,038	37,080	XXX

SCHEDULE E - PART 2 - CASH EQUIVALENTS

Show Investments Owned End of Current Quarter

1	2		vned End of Curren			-	<u>^</u>	<u> </u>
1	2	3	4	5	6		8	9
			.	D <i>i i i i i</i>		Book/Adjusted	Amount of Interest	Amount Received
CUSIP	Description	Code	Date Acquired	Rate of Interest	Maturity Date	Carrying Value	Due and Accrued	During Year
0599999. Total - U.S. Government Bonds								
1099999. Total - All Other Government Bond								
1799999. Total - U.S. States, Territories and								
2499999. Total - U.S. Political Subdivisions I								
3199999. Total - U.S. Special Revenues Bor								
3899999. Total - Industrial and Miscellaneou	us (Unaffiliated) Bonds							
4899999. Total - Hybrid Securities								
5599999. Total - Parent, Subsidiaries and Af	ffiliates Bonds							
6099999. Subtotal - SVO Identified Funds								
6599999. Subtotal - Unaffiliated Bank Loans	3							
7699999. Total - Issuer Obligations								
7799999. Total - Residential Mortgage-Back								
7899999. Total - Commercial Mortgage-Back								
7999999. Total - Other Loan-Backed and Str	ructured Securities							
8099999. Total - SVO Identified Funds								
8199999. Total - Affiliated Bank Loans								
8299999. Total - Unaffiliated Bank Loans								
8399999. Total Bonds								
4812C2-23-9 JPMorgan U.S. Treasury Plus MMKT				0.130				
	Mutual Funds - as Identified by the SVO			0.130		2,547,922 2,547,922		
4812C2-23-9 JPMorgan U.S. Treasury Plus MMKT	Mutual Funds - as Identified by the SVO	······		0.130				
4812C2-23-9 JPMorgan U.S. Treasury Plus MMKT	Mutual Funds - as Identified by the SVO	·····		0.130				
4812C2-23-9 JPMorgan U.S. Treasury Plus MMKT	Mutual Funds - as Identified by the SVO							
4812C2-23-9 JPMorgan U.S. Treasury Plus MMKT	Mutual Funds - as Identified by the SVO							
4812C2-23-9 JPMorgan U.S. Treasury Plus MMKT	Mutual Funds - as Identified by the SVO							
4812C2-23-9 JPMorgan U.S. Treasury Plus MMKT	Mutual Funds - as Identified by the SVO							
4812C2-23-9 JPMorgan U.S. Treasury Plus MMKT	Mutual Funds - as Identified by the SVO			0.130				
4812C2-23-9 JPMorgan U.S. Treasury Plus MMKT	Mutual Funds - as Identified by the SVO							
4812C2-23-9 JPMorgan U.S. Treasury Plus MMKT	Mutual Funds - as Identified by the SVO							
4812C2-23-9 JPMorgan U.S. Treasury Plus MMKT	Mutual Funds - as Identified by the SVO							
4812C2-23-9 JPMorgan U.S. Treasury Plus MMKT	Mutual Funds - as Identified by the SVO							
4812C2-23-9 JPMorgan U.S. Treasury Plus MMKT	Mutual Funds - as Identified by the SVO							
4812C2-23-9 JPMorgan U.S. Treasury Plus MMKT	Mutual Funds - as Identified by the SVO							
4812C2-23-9 JPMorgan U.S. Treasury Plus MMKT	Mutual Funds - as Identified by the SVO							
4812C2-23-9 JPMorgan U.S. Treasury Plus MMKT	Mutual Funds - as Identified by the SVO							
4812C2-23-9 JPMorgan U.S. Treasury Plus MMKT	Mutual Funds - as Identified by the SVO							
4812C2-23-9 JPMorgan U.S. Treasury Plus MMKT	Mutual Funds - as Identified by the SVO							
4812C2-23-9 JPMorgan U.S. Treasury Plus MMKT	Mutual Funds - as Identified by the SVO							