

HEALTH QUARTERLY STATEMENT

AS OF MARCH 31, 2020 OF THE CONDITION AND AFFAIRS OF THE

UnitedHealthcare of New England, Inc.

NAI	C Group Code 0707 0707 (Current) (Prior)	NAIC Company Code	95149 Employer's	s ID Number05-0413469
Organized under the Laws of	Rhode Island	, Sta	ate of Domicile or Port of	f Entry RI
Country of Domicile		United States of A	merica	
Licensed as business type:		Health Maintenance O	rganization	
Is HMO Federally Qualified?	Yes[]No[X]			
Incorporated/Organized	11/14/1984		commenced Business	12/27/1984
Statutory Home Office	475 Kilvert Street, Suite 31	0 ,		Warwick, RI, US 02886-1392
	(Street and Number)		(City	or Town, State, Country and Zip Code)
Main Administrative Office _		4 Research Drive, 5		
	Shelton, CT, US 06484	(Street and Num	iber)	203-447-4444
(City or	Town, State, Country and Zip Code)		((Area Code) (Telephone Number)
Mail Address	4 Research Drive, 5th Floor	,		Shelton, CT, US 06484
	(Street and Number or P.O. Box)		(City	or Town, State, Country and Zip Code)
Primary Location of Books and	Records	4 Research Drive,		
	Shelton, CT, US 06484	(Street and Num	iber)	203-447-4444
(City or	Town, State, Country and Zip Code)	,	((Area Code) (Telephone Number)
Internet Website Address		www.unitedhealthc	are.com	
Statutory Statement Contact	Joseph J. Dev	vev		203-447-4444
cuation, cuatomonic communic	(Name)			(Area Code) (Telephone Number)
	joseph_j_dewey@uhc.com (E-mail Address)			203-447-4451 (FAX Number)
	(=	0551050		(
President	Stephen John Farrell	OFFICERS	Chief Financial Officer	Robert Alden Hunter
	Sarah Ann Murdock		-	Peter Marshall Gill
		OTHER		
Patrice Evelyn Cooper, V			<i>"</i>	
Opera Mary Rachel Snyder, 0		Nyle Brent Cottington, \ Jessica Leigh Zuba, Assi		Heather Anastasia Lang, Assistant Secretary
		DIRECTORS OR TH	RUSTEES	
Patrice Eve	lyn Cooper	Stephen John F		Mary Rachel Snyder
State of	Rhode Island S	S:		
County of	Kent			
all of the herein described as statement, together with relate condition and affairs of the sai in accordance with the NAIC A rules or regulations require of respectively. Furthermore, the	sets were the absolute property of the side exhibits, schedules and explanations to differential entity as of the reporting perionnual Statement Instructions and Accolifferences in reporting not related to a scope of this attestation by the describer.	said reporting entity, free herein contained, annexe od stated above, and of i ounting Practices and Pro accounting practices an oed officers also includes	and clear from any lier do r referred to, is a full is income and deduction cedures manual except d procedures, accordin the related correspond	eporting entity, and that on the reporting period stated above its or claims thereon, except as herein stated, and that the land true statement of all the assets and liabilities and of the stherefrom for the period ended, and have been complete to the extent that: (1) state law may differ; or, (2) that stating to the best of their information, knowledge and belied ing electronic filing with the NAIC, when required, that is a lay be requested by various regulators in lieu of or in additional transfer of the state of the
Stephen John F President		Sarah Ann Muro Secretary	dock	Robert Alden Hunter Chief Financial Officer
Subscribed and sworn to befor day of	e me this		a. Is this an original filib. If no,1. State the amendr2. Date filed3. Number of pages	ment number

ASSETS

			Current Statement Date		4
		1 Assets	2 Nonadmitted Assets	3 Net Admitted Assets (Cols. 1 - 2)	December 31 Prior Year Net Admitted Assets
1.	Bonds	217,894,952		217,894,952	216,237,291
	Stocks:	, , , , , ,		, , , , , ,	, , ,
	2.1 Preferred stocks			0	0
	2.2 Common stocks			48,351,993	33,786,551
3.	Mortgage loans on real estate:			, , , , , , , , , , , , , , , , , , , ,	
	3.1 First liens			0	0
	3.2 Other than first liens.			0	0
4.	Real estate:				
	4.1 Properties occupied by the company (less \$				
	encumbrances)			0	0
	4.2 Properties held for the production of income (less				
	\$encumbrances)			0	0
	4.3 Properties held for sale (less \$				
	encumbrances)			0	0
5	Cash (\$(1,880,849)), cash equivalents				
٥.					
	(\$9,360,274) and short-term	7 470 405		7,479,425	7 007 700
	investments (\$)				
	Contract loans (including \$ premium notes)			0	0
7.	Derivatives				0
8.	Other invested assets			0	0
9.	Receivables for securities			0	0
10.	Securities lending reinvested collateral assets			0	0
11.	Aggregate write-ins for invested assets		0		0
	Subtotals, cash and invested assets (Lines 1 to 11)	2/3,/26,3/0	0	273,726,370	257,321,575
13.	Title plants less \$ charged off (for Title insurers			_	_
	only)			0	
	Investment income due and accrued	1,373,901		1,373,901	1,412,143
15.	Premiums and considerations:				
	15.1 Uncollected premiums and agents' balances in the course of collection	21,495,393	401,179	21,094,214	29,720,710
	15.2 Deferred premiums, agents' balances and installments booked but				
	deferred and not yet due (including \$				
	earned but unbilled premiums)			0	0
	15.3 Accrued retrospective premiums (\$793,278) and				
	contracts subject to redetermination (\$66,347,723)	67, 141,001		67,141,001	46,822,808
16.	Reinsurance:				
	16.1 Amounts recoverable from reinsurers	223,566		223,566	226,115
	16.2 Funds held by or deposited with reinsured companies			0	0
	16.3 Other amounts receivable under reinsurance contracts			58,178	7,297
17.	Amounts receivable relating to uninsured plans	1,549,017	12,707	1,536,310	5,537,883
	Current federal and foreign income tax recoverable and interest thereon			0	0
	Net deferred tax asset				4,444,960
19.	Guaranty funds receivable or on deposit			0	0
20.	Electronic data processing equipment and software			0	0
21.	Furniture and equipment, including health care delivery assets				
	(\$)				0
22.	Net adjustment in assets and liabilities due to foreign exchange rates				0
23.	Receivables from parent, subsidiaries and affiliates	2,338,305		, ,	0
24.	Health care (\$31,904,307) and other amounts receivable	38,631,530	6,727,223	31,904,307	28,547,335
25.	Aggregate write-ins for other than invested assets	24,896	24,896	0	429,738
26.	Total assets excluding Separate Accounts, Segregated Accounts and				
	Protected Cell Accounts (Lines 12 to 25)	410,110,999	7, 166,005	402,944,994	374,470,564
27.	From Separate Accounts, Segregated Accounts and Protected Cell Accounts			0	0
28.	Total (Lines 26 and 27)	410,110,999	7,166,005	402,944,994	374,470,564
	DETAILS OF WRITE-INS	,,	1,100,000	,	0. 1, 1.0,001
1101.	22.7.125 G. THATE III.G				
1101.					
1103.	Summary of remaining write-ins for Line 11 from overflow page		0	0	
		0	0	0	0
1199.	Totals (Lines 1101 through 1103 plus 1198)(Line 11 above)	_		·	
	Miscellaneous Receivable		24,529	0	0
	Prepaid Expenses		367	0	0
	Premium Tax Receivable		0	0	429,738
2598.	Summary of remaining write-ins for Line 25 from overflow page		0	0	0
2599.	Totals (Lines 2501 through 2503 plus 2598)(Line 25 above)	24,896	24,896	0	429,738

LIABILITIES, CAPITAL AND SURPLUS

			Current Period		Prior Year
		1 Covered	2 Uncovered	3 Total	4 Total
1.	Claims unpaid (less \$1,018,562 reinsurance ceded)	-			141,313,165
2.	Accrued medical incentive pool and bonus amounts			, ,	9,361,293
3.	Unpaid claims adjustment expenses			1,087,241	, ,
4.	Aggregate health policy reserves, including the liability of	1,007,241		1,007,241	1, 100,000
٦.	\$0 for medical loss ratio rebate per the Public				
	Health Service Act	4 513 164		4 513 164	4 906 363
5.	Aggregate life policy reserves			0	0
6.	Property/casualty unearned premium reserve			0	0
7.	Aggregate health claim reserves			701,909	698.902
8.	Premiums received in advance				40,902,118
9.	General expenses due or accrued			, ,	5,749,843
10.1	·	20,072,704		20,372,704	5,745,040
10.1	(including \$0 on realized gains (losses))	6 051 120		6,051,130	1 045 002
40.0					
	Net deferred tax liability				0
11.	Ceded reinsurance premiums payable				321,546
12.	Amounts withheld or retained for the account of others				153,400
13.	Remittances and items not allocated	27,551		27,551	25,337
14.	Borrowed money (including \$ current) and				
	interest thereon \$ (including				
	\$ current)			0	0
15.	Amounts due to parent, subsidiaries and affiliates				1,346,446
16.	Derivatives				0
17.	Payable for securities				0
18.	Payable for securities lending			0	0
19.	Funds held under reinsurance treaties (with \$				
	authorized reinsurers, \$ unauthorized				
	reinsurers and \$ certified reinsurers)			0	0
20.	Reinsurance in unauthorized and certified (\$				
	companies				0
21.	Net adjustments in assets and liabilities due to foreign exchange rates			0	0
22.	Liability for amounts held under uninsured plans	7,268,693		7,268,693	3,526,342
23.	Aggregate write-ins for other liabilities (including \$16,574				
	current)		0		
24.	Total liabilities (Lines 1 to 23)	245,224,661	0		211,308,782
25.	Aggregate write-ins for special surplus funds	XXX	XXX	0	24,645,178
26.	Common capital stock	xxx	XXX	5,862,835	5,862,835
27.	Preferred capital stock	XXX	XXX		
28.	Gross paid in and contributed surplus	xxx	XXX	12,000,000	12,000,000
29.	Surplus notes	XXX	XXX		
30.	Aggregate write-ins for other than special surplus funds	XXX	XXX	0	0
31.	Unassigned funds (surplus)	XXX	XXX	139,857,498	120,653,769
32.	Less treasury stock, at cost:				
	32.1shares common (value included in Line 26				
	\$)	xxx	XXX		
	32.2 shares preferred (value included in Line 27				
	\$)	xxx	xxx		
33.	Total capital and surplus (Lines 25 to 31 minus Line 32)				163, 161, 782
34.	Total liabilities, capital and surplus (Lines 24 and 33)	XXX	xxx	402,944,994	374,470,564
	DETAILS OF WRITE-INS			. ,	· · ·
2301.	Unclaimed Property	16 574		16 574	4,989
2302.	onoral model in Sportly				,,,,,,,,,,,,,,,,,,,,,,,,,,,,,,,,,
2303.					
2398.	Summary of remaining write-ins for Line 23 from overflow page		0	0	0
2399.	Totals (Lines 2301 through 2303 plus 2398)(Line 23 above)	16,574	0	16.574	4,989
2501.	Section 9010 ACA Subsequent Fee Year Assessment	,	xxx	, -	24,645,178
2501. 2502.	Section 30 to Now Subsequent ree real Assessment				24,043,176
2503.	Common of appointmental ine fact time OF from product news				
2598.	Summary of remaining write-ins for Line 25 from overflow page				0
2599.	Totals (Lines 2501 through 2503 plus 2598)(Line 25 above)	XXX	XXX	0	24,645,178
3001.					
3002.					
3003.					
3098.	Summary of remaining write-ins for Line 30 from overflow page				
3099.	Totals (Lines 3001 through 3003 plus 3098)(Line 30 above)	XXX	XXX	0	0

STATEMENT OF REVENUE AND EXPENSES

		То	nt Year Date	Prior Year To Date	Prior Year Ended December 31
		1 Uncovered	2 Total	3 Total	4 Total
1.	Member Months	XXX			1,895,030
2.	Net premium income (including \$ non-health				
	premium income)	xxx	354,999,046	319,250,819	1,293,822,796
3.	Change in unearned premium reserves and reserve for rate credits	XXX	611,654	3,666,104	11,406,432
4.	Fee-for-service (net of \$ medical expenses)				
5.	Risk revenue				
6.	Aggregate write-ins for other health care related revenues			0	
7.	Aggregate write-ins for other non-health revenues			0	
8.	Total revenues (Lines 2 to 7)	XXX	355,610,700	322,916,923	1,305,229,228
	Hospital and Medical:		040 450 704	004 050 070	004 000 040
9.	Hospital/medical benefits				
10.	Other professional services				_
11.	Outside referrals				
12.	Emergency room and out-of-area				
13.	•				
14.	Aggregate write-ins for other hospital and medical			1,645,861	0
15.	Subtotal (Lines 9 to 15)			273,892,343	
16.	Less:	0		273,692,343 [1, 117,747,320
17.	Net reinsurance recoveries		1 082 961	1 244 104	3 488 104
18.	Total hospital and medical (Lines 16 minus 17)			272,648,239	
19.	Non-health claims (net)			272,040,203	1, 114,233, 120
20.	Claims adjustment expenses, including \$				
20.	containment expenses		13 139 594	13,270,000	57 155 750
21.	General administrative expenses			, ,	96,447,132
22.	Increase in reserves for life and accident and health contracts		17,200,101	21,001,201	
	(including \$ increase in reserves for life only)			902.000	0
23.	Total underwriting deductions (Lines 18 through 22)				1,267,862,008
24.	Net underwriting gain or (loss) (Lines 8 minus 23)				37,367,220
25.	Net investment income earned			1,622,466	
26.	Net realized capital gains (losses) less capital gains tax of		, ,	, ,	, ,
	\$3,823		(3, 141)	(55,749)	321,771
27.	Net investment gains (losses) (Lines 25 plus 26)				
28.	Net gain or (loss) from agents' or premium balances charged off [(amount				
	recovered \$44,330)				
	(amount charged off \$179,033)]		(134,703)	(90,550)	(442,023)
29.	Aggregate write-ins for other income or expenses	0	0	0	0
30.	Net income or (loss) after capital gains tax and before all other federal		(4.554.000)	10 515 507	44 444 400
	income taxes (Lines 24 plus 27 plus 28 plus 29)				44,111,132
31.	Federal and foreign income taxes incurred				8,980,082
32.	Net income (loss) (Lines 30 minus 31)	XXX	(8,753,263)	10,542,775	35,131,050
	DETAILS OF WRITE-INS				
0601.					
0602.		XXX			
0603.					
0698.	Summary of remaining write-ins for Line 6 from overflow page	XXX		0	0
0699.	Totals (Lines 0601 through 0603 plus 0698)(Line 6 above)	XXX	0	0	0
0701.		XXX	-		
0702.		XXX	-		
0703.		XXX	-		
0798.	Summary of remaining write-ins for Line 7 from overflow page	XXX	0	0	0
0799.	Totals (Lines 0701 through 0703 plus 0798)(Line 7 above)	XXX	0	0	0
1401.					
1402.					
1403					
1498.	Summary of remaining write-ins for Line 14 from overflow page	0	0	0	0
1499.	Totals (Lines 1401 through 1403 plus 1498)(Line 14 above)	0	0	0	0
2901.			ļ		
2902.					
2903					
2998.	Summary of remaining write-ins for Line 29 from overflow page	0	0	0	0
2999.	Totals (Lines 2901 through 2903 plus 2998)(Line 29 above)	0		0	0

STATEMENT OF REVENUE AND EXPENSES (Continued)

	STATEMENT OF REVENUE AND EX	1	2	3
		Current Year to Date	Prior Year to Date	Prior Year Ended December 31
	CAPITAL AND SURPLUS ACCOUNT			
33.	Capital and surplus prior reporting year	163,161,782	132,604,785	132,604,785
34.	Net income or (loss) from Line 32	(8,753,263)	10,542,775	35,131,050
35.	Change in valuation basis of aggregate policy and claim reserves			
36.	Change in net unrealized capital gains (losses) less capital gains tax of \$(2,276)	8,566	(16,329)	84,721
37.	Change in net unrealized foreign exchange capital gain or (loss)			0
38.	Change in net deferred income tax	(893,841)	158,244	1,166,562
39.	Change in nonadmitted assets	4,197,089	(895,237)	(5,825,336
40	Change in unauthorized and certified reinsurance	0	0	0
41.	Change in treasury stock			
42.	Change in surplus notes		0	
43.	Cumulative effect of changes in accounting principles.			
44.	Capital Changes:			
	44.1 Paid in			0
	44.2 Transferred from surplus (Stock Dividend)		0	
	44.3 Transferred to surplus			
45	Surplus adjustments:			
	45.1 Paid in	0	0	0
	45.2 Transferred to capital (Stock Dividend)			
	45.3 Transferred from capital			
46.	Dividends to stockholders			
47.	Aggregate write-ins for gains or (losses) in surplus		0	0
48.	Net change in capital & surplus (Lines 34 to 47)			
49.	Capital and surplus end of reporting period (Line 33 plus 48)	157,720,333	142,394,238	163,161,782
	DETAILS OF WRITE-INS			
4701.				
4702.				
4703.				
4798.	Summary of remaining write-ins for Line 47 from overflow page	0	0	0
4799.	Totals (Lines 4701 through 4703 plus 4798)(Line 47 above)	0	0	0

CASH FLOW

	CASH FLOW			
		1 Current Year To Date	2 Prior Year To Date	3 Prior Year Ended December 31
	Cash from Operations			
1.	Premiums collected net of reinsurance	343,901,200	300,112,924	1,277,177,873
2.	Net investment income	2,084,359	1,883,637	7,781,273
3.	Miscellaneous income	0	0	0
4.	Total (Lines 1 to 3)	345,985,559	301,996,561	1,284,959,146
5.	Benefit and loss related payments	296,289,734	253, 124, 559	1,089,097,398
6.	Net transfers to Separate Accounts, Segregated Accounts and Protected Cell Accounts			
7.	Commissions, expenses paid and aggregate write-ins for deductions	29,325,143	31,212,397	158,845,302
8.	Dividends paid to policyholders			
9.	Federal and foreign income taxes paid (recovered) net of \$0 tax on capital			
	gains (losses)	0	1,170,239	8,413,238
10.	Total (Lines 5 through 9)	325,614,877	285,507,195	1,256,355,938
11.	Net cash from operations (Line 4 minus Line 10)	20,370,682	16,489,366	28,603,208
	Cash from Investments			
12.	Proceeds from investments sold, matured or repaid:			
	12.1 Bonds	6,842,117	10,334,295	57,019,445
	12.2 Stocks			
	12.3 Mortgage loans	0	0	0
	12.4 Real estate			
	12.5 Other invested assets			
	12.6 Net gains or (losses) on cash, cash equivalents and short-term investments			
	12.7 Miscellaneous proceeds	0	0	0
	12.8 Total investment proceeds (Lines 12.1 to 12.7)	349,387,665	310,363,017	1,378,976,325
13.	Cost of investments acquired (long-term only):		, ,	
	, , ,	8,794,667	3 210 448	58 820 441
		357,110,990		
	13.3 Mortgage loans			
	13.4 Real estate	0	0	0
	13.5 Other invested assets	0	0	0
	13.6 Miscellaneous applications	0	4,001,250	4,001,250
	13.7 Total investments acquired (Lines 13.1 to 13.6)	365,905,657	322,995,226	1,406,943,123
14.	Net increase (or decrease) in contract loans and premium notes	0	0	0
15.	Net cash from investments (Line 12.8 minus Line 13.7 and Line 14)	(16,517,992)	(12,632,209)	(27,966,798)
	Cash from Financing and Miscellaneous Sources			
16.	Cash provided (applied):			
	16.1 Surplus notes, capital notes	0	0	0
	16.2 Capital and paid in surplus, less treasury stock	0	0	0
	16.3 Borrowed funds	0	0	0
	16.4 Net deposits on deposit-type contracts and other insurance liabilities	0	0	0
	16.5 Dividends to stockholders	0	0	0
	16.6 Other cash provided (applied)	(3,670,999)	312,441	997,921
17.	Net cash from financing and miscellaneous sources (Line 16.1 through Line 16.4 minus Line 16.5 plus Line 16.6)	(3,670,999)	312,441	997,921
	RECONCILIATION OF CASH, CASH EQUIVALENTS AND SHORT-TERM INVESTMENTS			
18.		181,691	4, 169, 598	1,634,331
19.	Cash, cash equivalents and short-term investments:	, -	, -,	, , , , , ,
		7,297,733	5,663,402	5,663,402
	19.2 End of period (Line 18 plus Line 19.1)	7,479,425	9,833,000	, , ,

Note: Supplemental disclosures of cash flow information for non-cash transactions:		

EXHIBIT OF PREMIUMS, ENROLLMENT AND UTILIZATION

	1	Comprehe (Hospital & I	ensive Medical)	4	5	6	7	8	9	10
	Total	2 Individual	3 Group	Medicare Supplement	Vision Only	Dental Only	Federal Employees Health Benefit Plan	Title XVIII Medicare	Title XIX Medicaid	Other
	Total	maividuai	Group	Supplement	Only	Only	Pian	Wedicare	Medicaid	Other
Total Members at end of:										
1. Prior Year	155,497	30	1,204	0	0	0	0	71,247	83,016	
2. First Quarter	159,145	25	1, 152					75,421	82,547	
3. Second Quarter	0									
4. Third Quarter	0									
5. Current Year	0									
Current Year Member Months	478,397	74	3,484					225,768	249,071	
Total Member Ambulatory Encounters for Period:										
7 Physician	634,582	66	2,955					397,335	234,226	
8. Non-Physician	309,319	8	43					195,024	114,244	
9. Total	943,901	74	2,998	0	0	0	0	592,359	348,470	
10. Hospital Patient Days Incurred	39,083	0	14					11,218	27,851	
11. Number of Inpatient Admissions	10,737	0	10					2,386	8,341	
12. Health Premiums Written (a)	356,538,030	29,420	1,519,972					226,123,268	128,865,370	
13. Life Premiums Direct	0									
14. Property/Casualty Premiums Written	0									
15. Health Premiums Earned	357 , 149 , 683	29,420	1,519,439					226,537,262	129,063,562	
16. Property/Casualty Premiums Earned	0									
17. Amount Paid for Provision of Health Care Services	297,235,631	28,923	1,017,330					175,219,818	120,969,560	
18. Amount Incurred for Provision of Health Care Services	302,404,897	(11,357)	910,235					180,638,545	120,867,474	

CLAIMS UNPAID AND INCENTIVE POOL, WITHHOLD AND BONUS (Reported and Unreported)

Aging Analysi	s of Unpaid Claims					
1	2	3	4	5	6	7
Account	1 - 30 Days	31 - 60 Days	61 - 90 Days	91 - 120 Days	Over 120 Days	Total
Claims Unpaid (Reported)						
					· · · · · · · · · · · · · · · · · · ·	
0299999 Aggregate accounts not individually listed-uncovered						0
0399999 Aggregate accounts not individually listed-covered	47,702,842	2,889,034	1,438,269		4,229,370	57,318,909
0499999 Subtotals	47,702,842	2,889,034	1,438,269	1,059,394	4,229,370	57,318,909
0599999 Unreported claims and other claim reserves						82,051,690
0699999 Total amounts withheld						1,564,253
0799999 Total claims unpaid						140,934,852
0899999 Accrued medical incentive pool and bonus amounts						14,923,066

UNDERWRITING AND INVESTMENT EXHIBIT

ANALYSIS OF CLAIMS UNPAID - PRIOR YEAR - NET OF REINSURANCE

ANALYSIS OF CLAIMS UNPAID - P					_	
	Claims		Liab		5	6
	Year to		End of Curre	ent Quarter		
	1	2	3	4		Estimated Claim
	0-		0			Reserve and
	On Claims Incurred Prior	On	On Claims Unpaid	On	Claims Incurred in	Claim Liability
		Claims Incurred		Claims Incurred	Prior Years	
Line of Business	to January 1 of Current Year	During the Year	Dec. 31 of Prior Year	During the Year	(Columns 1 + 3)	December 31 of Prior Year
Line of pusiness	Current real	During the real	OI FIIOI TEAI	During the real	(Columns 1 + 3)	FIIUI Teal
Comprehensive (hospital and medical)	125,654	292,841	46,460	253,915	172,114	352,463
	·		·		·	
					^	^
2. Medicare Supplement					0	0
3. Dental Only					0	0
					0	•
4. Vision Only					0	0
5. Federal Employees Health Benefits Plan					0	0
S. Table 2. Polyton and 2. Polyton a					-	
	50 700 000	445 000 004	11 100 500	00 110 105	00 050 055	00 075 050
6. Title XVIII - Medicare	58,728,089	115,803,694	11,122,566	80,116,135	69,850,655	86,075,852
7 Title XIX - Medicaid	33,873,709	86,780,721	12,110,211	36,968,912	45,983,920	55,583,752
	30,0.0,.00					
					_	_
8. Other health					0	0
9. Health subtotal (Lines 1 to 8)	92.727.452	202.877.256	23.279.237	117.338.962	116.006.689	142,012,067
5. Today 640 (Enter 16 9)	J2,121,702					
10. Healthcare receivables (a)	19,207,750	13,274,873		6, 148, 907	19,207,750	39,492,741
11. Other non-health					n	n
TI. Guid Harriagui						
12. Medical incentive pools and bonus amounts	688,111		11,522,079	3,400,988	12,210,190	9,361,292
13. Totals (Lines 9-10+11+12)	74,207,813	189,602,383	34,801,316	114,591,043	109,009,129	111,880,618
13. 10tats (Littles 9-10+11+12)	14,201,013	103,002,303	34,001,310	114,551,043	105,005,125	111,000,010

⁽a) Excludes \$ loans or advances to providers not yet expensed.

NOTES TO FINANCIAL STATEMENTS

1. SUMMARY OF SIGNIFICANT ACCOUNTING POLICIES AND GOING CONCERN

A. Accounting Practices

The statutory basis financial statements of the UnitedHealthcare of New England, Inc. ("the Company") are presented on the basis of accounting practices prescribed and permitted by the Rhode Island Department of Business Regulation ("the Department").

The Department recognizes only statutory accounting practices, prescribed and permitted by the state of Rhode Island ("the State"), for determining and reporting the financial condition and results of operations of an health maintenance organization ("HMO"), for determining its solvency under Rhode Island Insurance Law. The State prescribes the use of the National Association of Insurance Commissioners' ("NAIC") Accounting Practices and Procedures manual ("NAIC SAP") in effect for the accounting periods covered in the statutory basis financial statements.

No significant differences exist between the practices prescribed and permitted by the State and the NAIC SAP which materially affect the statutory basis net (loss) income and capital and surplus, as illustrated in the table below:

		SSAP#	F/S Page #	F/S Line #	March 31, 2020	December 31, 2019
Net	(Loss) Income		_			
(1)	Company state basis (Page 4, Line 32, Columns 2 & 4)	XXX	xxx	XXX	\$ (8,753,263)	\$ 35,131,050
(2)	State prescribed practices that are an increase/(decrease) from NAIC SAP:					
	Not Applicable				-	-
(3)	State permitted practices that are an increase/(decrease) from NAIC SAP: Not Applicable					
(4)	NAIC SAP (1 - 2 - 3 = 4)	XXX	XXX	XXX	\$ (8,753,263)	\$ 35,131,050
Сар	ital and Surplus					
(5)	Company state basis (Page 3, Line 33, Columns 3 & 4)	XXX	xxx	XXX	\$ 157,720,333	\$ 163,161,782
(6)	State prescribed practices that are an increase/(decrease) from NAIC SAP:					
(7)	Not Applicable State permitted practices that are an increase/(decrease) from NAIC SAP: Not Applicable				- 	-
(8)	NAIC SAP (5 - 6 - 7 = 8)	XXX	XXX	XXX	\$ 157,720,333	\$ 163,161,782

B. Use of Estimates in the Preparation of the Statutory Basis Financial Statements

No significant change.

C. Accounting Policy

- (1) No significant change.
- (2) The Company does not have any mandatory convertible securities or Securities Valuation Office of the NAIC ("SVO") identified funds (i.e.: exchange traded funds or bond mutual funds) in its bond portfolio.
- (3–5) No significant change.

(6) U.S. government and agency securities and corporate debt securities include loan-backed securities (mortgage-backed securities and asset-backed securities), which are valued using the retrospective adjustment methodology. Prepayment assumptions for the determination of the book/adjusted carrying value, commonly referred to as amortized cost, of loan-backed securities are based on a three-month constant prepayment rate history obtained from external data source vendors. The Company's investment policy limits investments in nonagency residential mortgage-backed securities, including home equity and sub-prime mortgages, to 10% of total cash and invested assets. Total combined investments in mortgage-backed securities and asset-backed securities cannot exceed more than 30% of total cash and invested assets.

(7-13) No significant change.

D. Going Concern

The Company has the ability and will continue to operate for a period of time sufficient to carry out its commitments, obligations and business objectives.

2. ACCOUNTING CHANGES AND CORRECTION OF ERRORS

No significant change.

3. BUSINESS COMBINATIONS AND GOODWILL

A-D. No significant change.

4. DISCONTINUED OPERATIONS

A. Discontinued Operation Disposed of or Classified as Held for Sale

(1-4) No significant change.

- B. Change in Plan of Sale of Discontinued Operations Not applicable.
- C. Nature of any Significant Continuing Involvement with Discontinued Operations after Disposal Not applicable.
- D. Equity Interest Retained in the Discontinued Operation after Disposal Not applicable.

5. INVESTMENTS

A. Mortgage Loans, including Mezzanine Real Estate Loans

No significant change.

B. Debt Restructuring

No significant change.

C. Reverse Mortgages

No significant change.

D. Loan-Backed Securities

- (1) U.S. government and agency securities and corporate debt securities include loan-backed securities (mortgage-backed securities and asset-backed securities), which are valued using the retrospective adjustment methodology. Prepayment assumptions for the determination of the book/adjusted carrying value, commonly referred to as amortized cost, of loan-backed securities are based on a three-month constant prepayment rate history obtained from external data source vendors.
- (2) The Company did not recognize any other-than-temporary impairments ("OTTIs") on loan-backed securities as of March 31, 2020.
- (3) The Company did not have any loan-backed securities with OTTIs to report by CUSIP as of March 31, 2020.

(4) The following table illustrates the fair value, gross unrecognized unrealized losses, and length of time that the loan-backed securities have been in a continuous unrecognized unrealized loss position as of March 31, 2020 and December 31, 2019:

	Mar	ch 31, 2020
The aggregate amount of unrealized losses: 1. Less than 12 months 2. 12 months or longer	\$	304,262 136,318
The aggregate related fair value of securities with unrealized losses: 1. Less than 12 months 2. 12 months or longer		11,505,186 1,898,217
	Decer	mber 31, 2019
The aggregate amount of unrealized losses: 1. Less than 12 months 2. 12 months or longer	Decer \$	33,320 33,365

- (5) The Company believes that it will collect the timely principal and interest due on its debt securities that have an amortized cost in excess of fair value. The unrealized losses were primarily caused by interest rate changes and not by unfavorable changes in the credit quality associated with these securities that impacted the assessment on collectability of principle and interest. At each reporting period, the Company evaluates available-for-sale debt securities for any credit-related impairment when the fair value of the investment is less than its amortized cost. The Company evaluated the expected cash flows, the underlying credit quality and credit ratings of the issuers, and the potential economic impacts of COVID-19 on the issuers, noting no significant credit deterioration since purchase. As of March 31, 2020, the Company did not have the intent to sell any of the available-for-sale debt securities in an unrealized loss position. Therefore, the Company believes these losses to be temporary.
- E. Dollar Repurchase Agreements and/or Securities Lending Transactions Not applicable.
- F. Repurchase Agreements Transactions Accounted for as Secured Borrowing Not applicable.
- **G.** Reverse Repurchase Agreements Transactions Accounted for as Secured Borrowing Not applicable.
- H. Repurchase Agreements Transactions Accounted for as a Sale Not applicable.
- I. Reverse Repurchase Agreements Transactions Accounted for as a Sale Not applicable.
- J. Real Estate Not applicable.
- K. Low-Income Housing Tax Credits Not applicable.
- L. Restricted Assets No significant change.
- M. Working Capital Finance Investments Not applicable.
- N. Offsetting and Netting of Assets and Liabilities

The Company does not have any offsetting or netting of assets and liabilities as it relates to derivatives, repurchase and reverse repurchase agreements, and securities borrowing and securities lending activities.

O. 5GI Securities

The Company does not have any investments with an NAIC designation of 5GI as of March 31, 2020 and December 31, 2019.

- P. Short Sales Not applicable
- Q. Prepayment Penalty and Acceleration Fees No significant change.
- 6. JOINT VENTURES, PARTNERSHIPS, AND LIMITED LIABILITY COMPANIES
 - **A–B.** No significant change.

7. INVESTMENT INCOME

A-B. No significant change.

8. DERIVATIVE INSTRUMENTS

A-B. No significant change.

9. INCOME TAXES

- **A-C.** No significant change.
- D. The ratio between the provision for federal income taxes incurred and net loss (income) before federal income taxes and net realized capital gains has changed from the prior year primarily due to the annual health insurer fee ("HIF") under Section 9010 of the Patient Protection and Affordable Care Act ("ACA"). In 2020, the HIF is included in the statutory basis statements of operations, but is non-deductible for income tax purposes. The Company was required to expense 100% of the estimated annual fee on January 1, 2020. The Company's estimated HIF expense is \$24,645,045 in 2020 which will be paid in September 2020. Due to the moratorium in 2019, there was no HIF included in the 2019 statutory basis statements of operations.
- **E–I.** No significant change.

10. INFORMATION CONCERNING PARENT, SUBSIDIARIES, AND AFFILIATES

A-O. Material Related Party Transactions

No significant change.

11. **DEBT**

A–B. The Company had no outstanding debt with third-parties or outstanding Federal Home Loan Bank agreements during 2020 and 2019.

12. RETIREMENT PLANS, DEFERRED COMPENSATION, POSTEMPLOYMENT BENEFITS AND COMPENSATED ABSENCES, AND OTHER POSTRETIREMENT BENEFIT PLANS

A–I. The Company has no defined benefit plans, defined contribution plans, multiemployer plans, consolidated/holding company plans, postemployment benefits, and compensated absences plans and is not impacted by the Medicare Modernization Act on postretirement benefits, since all personnel are employees of United HealthCare Services, Inc. ("UHS"), which provides services to the Company under the terms of a management agreement ("the Agreement").

13. CAPITAL AND SURPLUS, SHAREHOLDERS' DIVIDEND RESTRICTIONS, AND QUASI-REORGANIZATIONS

(1-13) No significant change.

14. LIABILITIES, CONTINGENCIES AND ASSESSMENTS

A-F. No significant change.

15. LEASES

A–B. No significant change.

16. INFORMATION ABOUT FINANCIAL INSTRUMENTS WITH OFF-BALANCE-SHEET RISK AND FINANCIAL INSTRUMENTS WITH CONCENTRATIONS OF CREDIT RISK

(1-4) No significant change.

17. SALE, TRANSFER, AND SERVICING OF FINANCIAL ASSETS AND EXTINGUISHMENTS OF LIABILITIES

A–C. The Company did not participate in any transfers of receivables, financial assets, or wash sales as of March 31, 2020 or December 31, 2019.

18. GAIN OR LOSS TO THE REPORTING ENTITY FROM UNINSURED PLANS AND THE UNINSURED PORTION OF PARTIALLY INSURED PLANS

A–B. No significant change.

C. Medicare or Other Similarly Structured Cost Based Reimbursement Contract

The Medicare Part D program is a partially insured plan. The Company recorded a payable in liability for amounts held under uninsured plans in the statutory basis statements of admitted assets, liabilities, and capital and surplus of \$2,833,440 and a receivable in amounts receivable relating to uninsured plans of \$1,286,075 at March 31, 2020 and December 31, 2019, respectively, for cost reimbursement under the Medicare Part D program for the catastrophic reinsurance and low-income member cost-sharing subsidies as described in Note 1, *Amounts Receivable Relating to Uninsured Plans* and *Liability for Amounts Held Under Uninsured Plans*. The Company also recorded a receivable of \$1,536,310 and \$4,251,808 and also a payable of \$1,703,014 and \$2,512,055 at March 31, 2020 and December 31, 2019, respectively, for the Medicare Part D Coverage Gap Discount Program as described in Note 1, *Amounts Receivable Relating to Uninsured Plans* and *Liability for Amounts Held Under Uninsured Plans*.

The Company's Medicaid contract with the State includes provisions for various types of enhanced payments to participating providers. Funds are received from the State and the Company subsequently disburses these funds to providers as directed by the State. There is no risk to the Company as a result of these pass-through payments. The Company recorded a payable of \$2,732,239 and \$1,014,287 as of March 31, 2020 and December 31, 2019, respectively, in liability for amounts held under uninsured plans in the statutory basis statements of admitted assets, liabilities, and capital and surplus for the additional pass-through payments to providers.

19. DIRECT PREMIUM WRITTEN/PRODUCED BY MANAGING GENERAL AGENTS/THIRD-PARTY ADMINISTRATORS

No significant change.

20. FAIR VALUE MEASUREMENT

The NAIC SAP defines fair value, establishes a framework for measuring fair value, and outlines the disclosure requirements related to fair value measurements. The fair value hierarchy is as follows:

Level 1 — Quoted (unadjusted) prices for identical assets in active markets.

Level 2 — Other observable inputs, either directly or indirectly, including:

- Quoted prices for similar assets in active markets;
- Quoted prices for identical or similar assets in nonactive markets (few transactions, limited information, noncurrent prices, high variability over time, etc.);
- Inputs other than quoted prices that are observable for the asset (interest rates, yield curves, volatilities, default rates, etc.);
- Inputs that are derived principally from or corroborated by other observable market data.

Level 3 — Unobservable inputs that cannot be corroborated by observable market data.

The estimated fair values of bonds, common stocks, and cash equivalents are based on quoted market prices, where available. The Company obtains one price for each security primarily from a third-party pricing service ("pricing service"), which generally uses quoted prices or other observable inputs for the determination of fair value. The pricing service normally derives the security prices through recently reported trades for identical or similar securities, making adjustments through the reporting date based upon available observable market information. For securities not actively traded, the pricing service may use quoted market prices of comparable instruments or discounted cash flow analyses, incorporating inputs that are currently observable in the markets for similar securities. Inputs that are often used in the valuation methodologies include, but are not limited to, non-binding broker quotes, benchmark yields, credit spreads, default rates and prepayment speeds. As the Company is responsible for the determination of fair value, it performs quarterly analyses on the prices received from the pricing service to determine whether the prices are reasonable estimates of fair value. Specifically, the Company compares the prices received from the pricing service to a secondary pricing source; prices reported by its custodian, its investment consultant and third-party investment advisors. Additionally, the Company compares changes in the reported market values and returns to relevant market indices to test the reasonableness of the reported prices. The Company's internal price verification procedures and review of fair value methodology documentation provided by independent pricing services have not historically resulted in an adjustment in the prices obtained from the pricing service.

In instances in which the inputs used to measure fair value fall into different levels of the fair value hierarchy, the fair value measurement has been determined based on the lowest-level input that is significant to the fair value measurement in its entirety. The Company's assessment of the significance of a particular item to the fair value measurement in its entirety requires judgment, including the consideration of inputs specific to the asset or liability.

A. Fair Value

(1) Fair Value Measurements at Reporting Date

The following tables present information about the Company's financial assets that are measured and reported at fair value at March 31, 2020 and December 31, 2019, in the statutory basis statements of admitted assets, liabilities, and capital and surplus according to the valuation techniques the Company used to determine their fair values:

	March 31, 2020									
Description for Each Class of Asset or Liability	(Le	evel 1)	(Level 2)		(Lo	evel 3)	Net Asset Value (NAV)			Total
Assets at fair value: Perpetual preferred stock: Industrial and misc Parent, subsidiaries, and affiliates	\$	- -	\$	<u>.</u>	\$	<u>-</u>	\$	- -	\$	<u>-</u>
Total perpetual preferred stocks			_	-		-				
Bonds: U.S. governments Industrial and misc Hybrid securities Parent, subsidiaries, and affiliates		- - - -	_	- - - -		- - - -		- - - -		- - - -
Total bonds				-		<u>-</u>		-		
Common stock: Industrial and misc Parent, subsidiaries, and affiliates	48,	351,993 <u>-</u>		- -		- -		- -		48,351,993 -
Total common stock	48,	351,993								48,351,993
Derivative assets: Interest rate contracts Foreign exchange contracts Credit contracts Commodity futures contracts Commodity forward contracts		- - - - -		- - - -		- - - -		- - - -		- - - -
Total derivatives		-		-		-		-		-
Money-market funds Separate account assets	9,	360,272	_	<u>-</u>		<u>-</u>		<u>-</u>		9,360,272
Total assets at fair value/NAV	<u>\$ 57,</u>	712,265	\$	_	\$		\$	-	\$	57,712,265
b. Liabilities at fair value:										
Derivative liabilities	\$		\$		\$		\$		\$	
Total liabilities at fair value	\$		\$		\$		\$		\$	-

	December 31, 2019									
Description for Each Class of Asset or Liability	(Level 1)		(Le	evel 2)	(L	(Level 3)		Net Asset Value (NAV)		Total
Assets at fair value: Perpetual preferred stock: Industrial and misc Parent, subsidiaries, and affiliates	\$	- -	\$	- -	\$	- -	\$	<u>-</u>	\$	<u>-</u>
Total perpetual preferred stocks				_		-		_	_	<u>-</u>
Bonds: U.S. governments Industrial and misc Hybrid securities Parent, subsidiaries, and affiliates		- - - -		- - - -		- - - -		- - - -		- - - -
Total bonds									_	<u>-</u>
Common stock: Industrial and misc Parent, subsidiaries, and affiliates	33,	786,551 <u>-</u>		- -		- -		- -		33,786,551
Total common stock	33,	786,551							_	33,786,551
Derivative assets: Interest rate contracts Foreign exchange contracts Credit contracts Commodity futures contracts Commodity forward contracts		- - - -		- - - -		- - - -		- - - -		- - - -
Total derivatives		-		-		-		-		-
Money-market funds Separate account assets	8,	888,204		<u>-</u>		<u>-</u>		<u>-</u>		8,888,204
Total assets at fair value/NAV	\$ 42,	674,755	\$		\$		\$		\$	42,674,755
b. Liabilities at fair value:										
Derivative liabilities	\$		\$		\$		\$		\$	<u>-</u> .
Total liabilities at fair value	\$		\$		\$		\$		\$	-

- (2) The Company does not have any financial assets with a fair value hierarchy of Level 3 that were measured and reported at fair value for the three months ended March 31, 2020 and the year ended December 31, 2019.
- (3) Transfers between fair value hierarchy levels, if any, are recorded as of the beginning of the reporting period in which the transfer occurs. There were no transfers between Levels 1, 2 or 3 of any financial assets or liabilities during the three months ended March 31, 2020 and the year ended December 31, 2019.
- (4) The Company has no investments reported with a fair value hierarchy of Level 2 or Level 3 as of March 31, 2020 and December 31, 2019 and therefore has no valuation technique to disclose.
- (5) The Company has no derivative assets and liabilities to disclose.
- B. Fair Value Combination Not applicable.

C. Aggregate Fair Value Hierarchy

The aggregate fair value by hierarchy of all financial instruments as of March 31, 2020 and December 31, 2019, is presented in the table below:

				March 31, 2020			
Types of Financial Investment	Aggregate Fair Value	Admitted Assets	(Level 1)	(Level 2)	(Level 3)	Net Asset Value (NAV)	Not Practicable (Carrying Value)
U.S. government and agency securities State and agency municipal securities City and county municipal securities Corporate debt securities	\$ 86,986,596 25,474,763 18,421,872 94,381,959	\$ 82,048,601 24,384,925 17,588,029 93,873,396	\$ 38,583,931 - - -	\$ 48,402,665 25,474,763 18,421,872 94,381,959	\$ - - -	\$ - - - -	\$ - - - -
Cash equivalents Equity (including marketable common stock)	9,360,272 48,351,993	9,360,272 48,351,993	9,360,272 48,351,993				<u> </u>
Total bonds, cash equivalents and equity (including marketable common stocks)	\$ 282,977,455	\$ 275,607,216	\$ 96,296,196	\$ 186,681,259	\$	\$ -	\$ -
Types of Financial Investment	Aggregate Fair Value	Admitted Assets	(Level 1)	December 31, 201 (Level 2)	(Level 3)	Net Asset Value (NAV)	Not Practicable (Carrying Value)
U.S. government and agency securities State and agency municipal securities City and county municipal securities Corporate debt securities Cash equivalents Equity (including marketable common stock)	\$ 84,586,598 25,758,643 18,597,670 93,166,024 8,888,204 33,786,551	\$ 82,521,794 24,498,356 17,671,645 91,545,496 8,888,204 33,786,551	\$ 35,823,061 - - - 8,888,204 33,786,551	\$ 48,763,537 25,758,643 18,597,670 93,166,024	\$ - - - -	\$ - - - -	\$ - - - -
Total bonds, cash equivalents and equity (including marketable common stocks)	\$ 264,783,690	\$ 258,912,046	\$ 78,497,816	\$ 186,285,874	<u>\$ - </u>	\$ -	\$ -

- D. Not Practicable to Estimate Fair Value Not applicable.
- E. Investments Measured Using the NAV Practical Expedient Not applicable.

21. OTHER ITEMS

COVID-19 Trends and Uncertainties

The COVID-19 pandemic is rapidly evolving and the ultimate impact on our business, statutory basis results of operations, financial condition and cash flows is uncertain and difficult to predict. We have expanded benefit coverage in areas such as COVID-19 testing and treatment, telemedicine, and pharmacy benefits; offered additional enrollment opportunities to those who previously declined employer-sponsored offerings; extended certain premium payment terms for customers experiencing financial hardship; simplified administrative practices; and began accelerating payments to care providers, all with the aim of assisting our customers, providers and members in addressing the COVID-19 crisis. Potential economic costs, including cost of care and loss of commercial membership due to higher rates of unemployment, may initially be more than offset by temporary deferrals of elective care and increased membership in Medicaid and individual programs. Following the crisis, consumer demand for care is expected to return, resulting in potentially increased future medical costs. Depending on the pacing and intensity of the virus, as well as the duration of policies and initiatives to address COVID-19, such as stay-at-home and social distancing guidelines, the ultimate impact is uncertain.

A–I. No significant change.

22. EVENTS SUBSEQUENT

Subsequent events have been evaluated through May 14, 2020, which is the date these statutory basis financial statements were available for issuance.

TYPE I — Recognized Subsequent Events

Any material Type I events subsequent to March 31, 2020, have been recognized in the statutory basis financial statements and corresponding disclosures.

TYPE II — Non-Recognized Subsequent Events

There are no material non-recognized Type II events that require disclosure.

23. REINSURANCE

A-D. No significant change.

24. RETROSPECTIVELY RATED CONTRACTS AND CONTRACTS SUBJECT TO REDETERMINATION

- A-B. No significant change.
- C. Pursuant to the ACA, the Company's commercial business is subject to retrospectively rated features based on the actual medical loss ratios experienced on the commercial lines of business and redetermination features for premium adjustments for changes to each member's health scores based on guidelines determined by the ACA. The total amount of direct premiums written for the commercial lines of business for which a portion is subject to the retrospectively rated and redetermination features was \$1,549,392 and \$6,710,837, representing 1% of total direct premiums written as of March 31, 2020 and December 31, 2019.

Pursuant to the ACA, the Company's Medicare business is subject to retrospectively rated features based on the actual medical loss ratios experienced on the Medicare line of business and redetermination features for premium adjustments for changes to each member's health scores based on guidelines determined by CMS. The formula is calculated pursuant to the ACA guidance. The total amount of direct premiums written for the Medicare line of business for which a portion is subject to the retrospectively rated and redetermination features was \$226,123,269 and \$785,369,706, representing 63% and 60% of total direct premiums written as of March 31, 2020 and December 31, 2019, respectively.

The Company has Medicare Part D risk-corridor amounts from CMS which are subject to a retrospectively rated feature related to Part D premiums. The Company has estimated accrued retrospective premiums related to certain Part D premiums based on guidelines determined by CMS. The formula is tiered and based on the bid medical loss ratio. The amount of Medicare Part D direct premiums written subject to the retrospectively rated feature was \$7,569,511 and \$28,975,240 representing 2% of total direct premiums written as of March 31, 2020 and December 31, 2019, respectively.

CMS has released the final Medicaid Managed Care Rule which is subject to each State's administration elections. This rule is the first major update to the Medicaid Managed Care regulations in more than a decade. Many items including a minimum loss ratio requirement were implemented for contracts with an effective date starting on or after July 1, 2017 while other elements of the regulation will be implemented over the following decade. Pursuant to the regulations, for contracts effective on or after July 1, 2017 premiums associated with the Company's Medicaid line of business is subject to retrospectively rated features based on the actual medical loss ratios experienced on this product. The calculation is pursuant to the Medicaid Managed Care guidance. The total amount of direct premiums written for the Medicaid line of business for which a portion is subject to the retrospectively rated features was \$128,865,370 and \$508,258,457, representing 36% and 39% of total direct premiums written as of March 31, 2020 and December 31, 2019, respectively.

D. The Company is required to maintain specific minimum loss ratios on the comprehensive commercial and Medicare lines of business. The Company's actual loss ratios on the comprehensive commercial line of business were in excess of the minimum requirements and as a result, no minimum medical loss ratio rebate liability was required to be established at March 31, 2020 and December 31, 2019. The following table discloses the minimum medical loss ratio rebate liability for the Medicare line of business which is included in aggregate health policy reserves in the statutory basis statements of admitted assets, liabilities, and capital and surplus for the three months ended March 31, 2020 and the year ended December 31, 2019:

	1	2 Small Group	3 Large Group	4 Other Categories	5
	Individual	Employer	Employer	with Rebates	Total
Prior reporting year					
(1) Medical loss ratio rebates incurred	\$ -	\$ -	\$ -	\$ 65,459	\$ 65,459
(2) Medical loss ratio rebates paid	-	-	-	2,190,529	2,190,529
(3) Medical loss rebates unpaid	-	-	-	65,459	65,459
(4) Plus reinsurance assumed amounts	XXX	XXX	XXX	XXX	-
(5) Less reinsurance ceded amounts	XXX	XXX	XXX	XXX	-
(6) Rebates unpaid net of reinsurance	XXX	XXX	XXX	XXX	65,459
Current reporting year-to-date					
(7) Medical loss ratio rebates incurred	-	-	-	(65,459)	(65,459)
(8) Medical loss ratio rebates paid	-	-	-	· -	` - ´
(9) Medical loss rebates unpaid	-	-	-	-	-
(10) Plus reinsurance assumed amounts	XXX	XXX	XXX	XXX	-
(11) Less reinsurance ceded amounts	XXX	XXX	XXX	XXX	-
(12) Rebates unpaid net of reinsurance	XXX	XXX	XXX	XXX	-

E. Risk-Sharing Provisions of the Affordable Care Act

(1) The Company has accident and health insurance premiums in 2020 and 2019 subject to the risk-sharing provisions of the ACA.

The ACA imposed fees and premium stabilization provisions on health insurance issuers offering comprehensive commercial health insurance. The three premium stabilization programs are commonly referred to as the 3Rs – risk adjustment, reinsurance, and risk corridors.

Risk Adjustment – The permanent risk adjustment program, designed to mitigate the potential impact of adverse selection and provide stability for health insurance issuers, applies to all non-grandfathered plans not subject to transitional relief in the individual and small group markets both inside and outside of the insurance exchanges. The risk adjustments and distributions are calculated using a high-cost risk pool which adds a reinsurance-like element to this program. The operation of the high-cost risk pools exclude a percentage of costs above a threshold level determined by federal regulations. The program operates two national high-cost risk pools, one for individuals and one for small groups. Premium adjustments pursuant to the risk adjustment program are accounted for as premium subject to redetermination and user fees are accounted for as assessments.

Reinsurance – The transitional reinsurance program was designed to protect issuers in the individual market from an expected increase in large claims due to the elimination of preexisting condition limitations. The transitional reinsurance program was effective from 2014 through 2016 and applied to all issuers of major medical commercial products and third party administrators. Contributions attributable to enrollees in ACA compliant individual plans, including program administrative costs, were accounted for as ceded premium and payments received were accounted for as ceded benefit recoveries. The portion of the individual contributions earmarked for the U.S. Treasury was accounted for as an assessment. Contributions made for enrollees in fully insured plans other than ACA compliant individual plans, including program administrative costs and payments to the U.S. Treasury, were treated as assessments.

Risk Corridors – The temporary risk corridors program, designed to provide some aggregate protection against variability for issuers in the individual and small group markets during the period 2014 through 2016, applied to Qualified Health Plans in the individual and small group markets both inside and outside of the insurance exchanges. Premium adjustments pursuant to the risk corridors program were accounted for as premium adjustments for retrospectively rated contracts.

(2) The following table presents the current year impact of risk-sharing provisions of the ACA on assets, liabilities and operations.

a. Permanent ACA Risk Adjustment Program	Mar	ch 31, 2020
<u>Assets</u>		
 Premium adjustments receivable due to ACA Risk Adjustment (including high-risk pool payments) 	\$	3,664
<u>Liabilities</u>		
2. Risk adjustment user fees payable for ACA Risk Adjustment		2,739
Premium adjustments payable due to ACA Risk Adjustment (including high risk pool premium)		731,468
Operations (Revenue & Expense)		
4. Reported as revenue in premium for accident and health		(470 474)
contracts (written/collected) due to ACA Risk Adjustment 5. Reported in expenses as ACA risk adjustment user fees		(172,471)
(incurred/paid)		521
b. Transitional ACA Reinsurance Program		
<u>Assets</u>		
1. Amounts recoverable for claims paid due to ACA Reinsurance	\$	-
2. Amounts recoverable for claims unpaid due to ACA Reinsurance (Contra Liability)		-
Amounts receivable relating to uninsured plans for contributions for ACA Reinsurance		-
<u>Liabilities</u>		
 4. Liabilities for contributions payable due to ACA Reinsurance - not reported as ceded premium 		-
5. Ceded reinsurance premiums payable due to ACA Reinsurance		-
Liability for amounts held under uninsured plans contributions for ACA Reinsurance		-
Operations (Revenue & Expense)		
7. Ceded reinsurance premiums due to ACA Reinsurance		-
Reinsurance recoveries (income statement) due to ACA		
reinsurance payments or expected payments		-
ACA Reinsurance contributions - not reported as ceded premium		-
c. Temporary ACA Risk Corridors Program		
Assets	•	
Accrued retrospective premium due to ACA Risk Corridors	\$	-
<u>Liabilities</u>		
Reserve for rate credits or policy experience rating refunds due to ACA Risk Corridors		-
Operations (Revenue & Expense)		
 Effect of ACA Risk Corridors on net premium income (paid/received) Effect of ACA Risk Corridors on change in reserves for rate credits 		-

The following table is a rollforward of prior year ACA risk-sharing provisions for asset and liability (3) balances, along with reasons for adjustments to prior year balances.

							ences	Adjus	stments	_	the Repo	alances as of rting Date
		Accrued During the Prior Year on Business Written before December 31 of the Prior Year		the Current Year ten on Business Written 31 before December 31		Prior Year Accrued Less Payments (Col 1 - 3)	Prior Year Accrued Less Payments (Col 2 - 4)	To Prior Year Balances	To Prior Year Balances		Cumulative Balance from Prior Years (Col 1 - 3 + 7)	Cumulative Balance from Prior Years (Col 2 - 4 + 8)
		1 Receivable	2 (Payable)	3 Receivable	4 (Payable)	5 Receivable	6 (Payable)	7 Receivable	8 (Payable)	Ref	9 Receivable	10 (Payable)
a.	Permanent ACA Risk Adjustment Program 1. Premium Adjustment Receivable											
	(including high-risk pool payments) 2. Premium Adjustment (Payable)	\$ 7,265	\$ -	\$ -	\$ -	\$ 7,265	\$ -	\$ (6,265)	\$ -	Α	\$ 1,000	\$ -
	(including high-risk pool premium)		(562,598)				(562,598)	-	(28,646)	В		(591,244)
	Subtotal ACA Permanent Risk Adjustment Program	7,265	(562,598)			7,265	(562,598)	(6,265)	(28,646)		1,000	(591,244)
b.	Transitional ACA Reinsurance Program 1. Amounts recoverable for claims paid 2. Amounts recoverable for claims	-	-	-	-	-	-	-	-	С	-	-
	unpaid (contra liability) 3. Amounts receivable relating to	-	-	-	-	-	-	-	-	D	-	-
	uninsured plans 4. Liabilities for contributions payable due to ACA Reinsurance—not	-	-	-	-	-	-	-	-	E	-	-
	reported as ceded premium 6. Liability for amounts held under	-	-	-	-	-	-	-	-	F	-	-
	uninsured plans					<u> </u>				Н	<u> </u>	
	Subtotal ACA Transitional Reinsurance Program											
C.	Temporary ACA Risk Corridors Program 1. Accrued retrospective premium 2. Reserve for rate credits or policy	-	-	-	-	-	-	-	-	I		-
	experience rating refunds						<u> </u>			J		
	Subtotal ACA Risk Corridors Program										<u> </u>	
d.	Total for ACA Risk-Sharing Provisions	\$ 7,265	\$ (562,598)	<u> - </u>	<u> - </u>	\$ 7,265	\$ (562,598)	\$ (6,265)	\$ (28,646)		\$ 1,000	\$ (591,244)

Explanation of Adjustments

A. The risk adjustment receivable as of March 31, 2020 was adjusted based on estimated state risk transfer factors by risk pool utilizing paid claims through December 31, 2019. The risk adjustment receivable as of December 31, 2018 utilized paid claims through October 31, 2019. The adjustment to the December receivable balance reflects the impact of the additional two months of paid claim information on the expected receivable at the legal entity, state and market level. The risk adjustment receivable was further adjusted based the estimated impact of 2018 Benefit Year Risk Adjustment Data Validation

Adjustments to Risk Adjustment Transfers.

B. The risk adjustment payable as of March 31, 2020 was adjusted based on estimated state risk transfer factors by risk pool utilizing paid claims through December 31, 2019. The risk adjustment payable as of December 31, 2019 utilized paid claims through October 31, 2019. The adjustment to the December payable balance reflects the impact of the additional two months of paid claim information on the expected payable at the legal entity, state and market level. The risk adjustment payable was further adjusted based on the estimated impact of 2018 Benefit Year Risk Adjustment Data Validation Adjustments to Risk Adjustment Transfers.

C. N/A D. N/A E. N/A F. N/A

G. N/A H. N/A

I. N/A J. N/A

(4) The Company does not have any risk corridor receivables or payables to present in the table below.

	Accri	ued Du	ring the	Prior	Receive	d or	r Paid as of	Differences				Adju	ustme	nts		Unsettled Balances as of the Reporting Date		
	Year o	on Bus ore Dec	iness V ember	Vritten 31 of	Business	the Current Year on Business Written Before December 31 of the Prior Year				Te	To Prior To Prior Year Year Balances Balances		Cumulative Balance fron Prior Years (Col 1–3+7)		Cumulative Balance from Prior Years (Col 2–4+8)			
		1	:	2	3		4	5		6		7		8		9	10	
Risk Corridors Program Year:	Rece	ivable	(Pay	able)	Receivat	ole	(Payable)	Receiva	ble	(Payable)	Re	ceivable	(Pa	yable)	Ref	Receivable	(Payable)	
a. 2014																		
Accrued retrospective premium Reserve for rate credits or policy	\$	-	\$		\$	7	\$ -	\$	(7)	\$ -	\$	-	\$	-	A B	\$ (7)	\$ -	
experience rating refunds																		
b. 2015																		
Accrued retrospective premium		-		-	-		-		-	-		-		-	С	-	-	
Reserve for rate credits or policy experience rating refunds		-		-	-		-		-	-		-		-	D	-	-	
c. 2016																		
Accrued retrospective premium Reserve for rate credits or policy		-		-	-		-		-	-		-		-	Е	-	-	
experience rating refunds		-		-	-		-		-	-		-		-	F	-	-	
d. Total for Risk Corridors	\$	-	\$	-	\$	7	\$ -	\$	(7)	\$ -	\$	-	\$	-	- :	\$ (7)	\$ -	

Explanation of Adjustments
A.
B.

C. D.

F.

(5) The following table discloses ACA risk corridor receivable balances by risk corridor program year.

	1	2	3	4	5	6
Risk Corridors Program Year:	Estimated Amount to be Filed or Final Amount Filed with CMS	Non-Accrued Amounts for Impairment or Other Reasons	Amounts received from CMS	Asset Balance (Gross of Non- admissions) (1-2-3)	Non-admitted Amount	Net Admitted Asset (4-5)
a. 2014	\$ 764	\$ 636	\$ 128	\$ -	\$ -	\$ -
b. 2015	-	-	-	-	-	-
c. 2016		=	=	=	-	-
d. Total (a+b+c)	\$ 764	\$ 636	\$ 128	\$ -	\$ -	\$ -

25. CHANGE IN INCURRED CLAIMS AND CLAIMS ADJUSTMENT EXPENSES

A. Changes in estimates related to the prior year incurred claims are included in total hospital and medical expenses in the current year in the statutory basis statements of operations. The following tables disclose paid claims, incurred claims, and the balance in the claims unpaid, accrued medical incentive pool and bonus amounts, aggregate health claim reserves, health care and other amounts receivable and reinsurance recoverables at March 31, 2020 and December 31, 2019:

		March 31, 2020	
	Current Year Incurred Claims	Prior Years Incurred Claims	Total
Beginning of year claim reserve Paid claims—net of health care receivables*	\$ -	\$(151,373,360)	\$(151,373,360)
and reinsurance recoveries collected End of year claim reserve	 203,109,719 120,739,949	93,180,552 34,801,316	296,290,271 155,541,265
Incurred claims excluding the change in health care receivables and reinsuance recoverables as presented below	323,849,668	(23,391,492)	300,458,176
Beginning of year health care receivables* and reinsurance recoverables End of year health care receivables*	-	39,718,857	39,718,857
and reinsurance recoverables	 (19,656,242)	(19,198,854)	(38,855,096)
Total incurred claims	\$ 304,193,426	\$ (2,871,489)	\$ 301,321,937

^{*}Health care receivables excludes provider loans and advances not yet expensed of \$0 and \$538 for 2020 and 2019, respectively.

		De	ecember 31, 2019	9	
	Current Year Incurred Claims		Prior Years Incurred Claims		Total
Beginning of year claim reserve Paid claims—net of health care receivables*	\$ -	\$	(118,666,267)	\$	(118,666,267)
and reinsurance recoveries collected End of year claim reserve	 1,009,176,939 142,719,060		79,919,921 8,654,300		1,089,096,860 151,373,360
Incurred claims excluding the change in health care receivables and reinsuance recoverables as presented below	1,151,895,999		(30,092,046)		1,121,803,953
Beginning of year health care receivables* and reinsurance recoverables End of year health care receivables* and reinsurance recoverables	 - (30,699,691)		32,174,030 (9,019,166)		32,174,030 (39,718,857)
Total incurred claims	\$ 1,121,196,308	\$	(6,937,182)	\$	1,114,259,126

^{*}Health care receivables excludes provider loans and advances not yet expensed of \$538 and \$0 for 2019 and 2018, respectively.

The liabilities for claims unpaid, accrued medical incentive pool and bonus amounts, aggregate health claim reserves, net of health care receivable and reinsurance recoverables as of December 31, 2019 was \$111,654,503. As of March 31, 2020, \$93,180,552 has been paid for incurred claims attributable to insured events of prior years. Reserves remaining for prior years, net of healthcare receivable and reinsurance recoverables are now \$15,602,462 as a result of re-estimation of unpaid claims. Therefore, there has been \$2,871,489 favorable prior year development since December 31, 2019 to March 31, 2020. The primary drivers consist of favorable development of \$6,052,903 as a result of a favorable change in the provision for adverse deviations in experience and \$927,486 in pharmacy rebates; partially offset by an unfavorable change of \$984,432 in retroactivity for inpatient, outpatient, physician and \$2,887,611 in risk share. At December 31, 2019, the Company recorded \$6,937,182 favorable prior year development related to favorable development of \$5,046,591 as a result of a favorable change in the provision for adverse deviations in experience and \$1,922,187 in pharmacy rebates; partially offset by an unfavorable change of \$349,882 in retroactivity for inpatient, outpatient, physician. Original estimates are increased or decreased, as additional information becomes known regarding individual claims, which could have an impact to the accruals for medical loss ratio rebates and retrospectively rated contracts. As a result of the prior year effects, on a regular basis, the Company adjusts revenue and the corresponding liability and/or receivable related to retrospectively rated policies and the impact of the change is included as a component of change in unearned premium reserves and reserve for rate credits in the statutory basis statements of operations.

The Company incurred claims adjustment expenses of \$13,139,594 and \$57,155,750 for the three months ended March 31, 2020 and the year ended December 31, 2019, respectively. These costs are included in the management service fees paid by the Company to UHS as a part of its management agreement. The following tables disclose paid claims adjustment expense ("CAE"), incurred CAE, and the balance in the unpaid claim adjustment expenses reserve for the three months ended March 31, 2020 and the year ended December 31, 2019:

	N	larch 31, 2020	Dec	cember 31, 2019
Total claims adjustment expenses incurred Less current year unpaid claims adjustment expenses Add prior year unpaid claims adjustment expenses	\$	13,139,594 (1,087,241) 1,153,055	\$	57,155,750 (1,153,055) 916,943
Total claims adjustment expenses paid	\$	13,205,408	\$	56,919,638

B. The Company did not make any significant changes in methodologies and assumptions used in the calculation of the liability for claims unpaid and unpaid CAE in 2020.

26. INTERCOMPANY POOLING ARRANGEMENTS

A-G. No significant change.

27. STRUCTURED SETTLEMENTS

A-B. No significant change.

28. HEALTH CARE AND OTHER AMOUNTS RECEIVABLE

A. Pharmacy rebates receivable are recorded when reasonably estimated or billed by the affiliated pharmaceutical benefit manager in accordance with pharmaceutical rebate contract provisions. Information used to support rebates billed to the manufacturer is based on utilization information gathered by the pharmaceutical benefit manager and adjusted for significant changes in pharmaceutical contract provisions.

The Company evaluates admissibility of all pharmacy rebates receivable based on the administration of each underlying pharmaceutical benefit management agreement. The Company has nonadmitted and excluded all pharmacy rebates receivable that do not meet the admissibility criteria of SSAP No. 84, *Certain Health Care Receivables and Receivables under Government Insured Plans* ("SSAP No. 84") from the statutory basis statements of admitted assets, liabilities, and capital and surplus.

For each pharmaceutical management agreement for which a portion of the total pharmacy rebates receivable can be admitted based on the admissibility criteria of SSAP No. 84, the pharmacy rebate transaction history is summarized as follows:

Quarter	Estimated Pharmacy Rebates as Reported on Financial Statements	Pharmacy Rebates as Billed or Otherwise Confirmed	Actual Rebates Received within 90 Days of Billing	Actual Rebates Received within 91 to 180 Days of Billing	Actual Rebates Received More than 180 Days After Billing
3/31/2020	\$ 17,052,463	\$ -	\$ -	\$ -	\$ -
12/31/2019	15,187,697	10,373,183	8,672,228	-	-
9/30/2019	14,964,097	15,024,509	11,002,671	2,720,992	-
6/30/2019	15,219,293	15,134,304	10,377,693	4,284,234	14,052
3/31/2019	15,373,602	15,195,636	11,918,966	1,747,268	951,557
12/31/2018	12,522,148	13,349,571	10,450,747	2,323,116	385,339
9/30/2018	12,395,796	12,961,754	9,647,796	1,994,735	751,645
6/30/2018	11,898,447	11,756,995	9,348,215	1,844,940	415,658
3/31/2018	11,057,806	10,925,246	8,665,660	1,863,926	343,293
12/31/2017	9,510,207	9,166,428	7,040,977	1,847,869	341,211
9/31/2017	9,449,099	8,890,584	6,846,254	1,475,666	616,316
6/30/20217	9,311,994	9,288,687	6,227,204	2,391,964	716,427

Of the amount reported as health care and other amounts receivable, \$22,815,198 and \$20,873,023 relates to pharmacy rebates receivable as of March 31, 2020 and December 31, 2019, respectively. This increase is primarily due to an increase in membership.

In addition, the Company also admitted \$4,932,282 and \$4,500,813 for receivables from the State of Rhode Island for the stop loss program as of March 31, 2020 and December 31, 2019, respectively, which are included in health care and other amounts receivable in the statutory basis statements of admitted assets, liabilities, and capital and surplus.

The Company also admitted \$4,156,827 and \$3,173,499 for provider overpayment receivables as of as of March 31, 2020 and December 31, 2019, respectively.

B. The Company does not have any risk-sharing receivables.

29. PARTICIPATING POLICIES

No significant change.

30. PREMIUM DEFICIENCY RESERVES

The following table summarizes the Company's premium deficiency reserves as of March 31, 2020 and December 31, 2019:

	March	31, 2020
1. Liability carried for premium deficiency reserves	\$	-
2. Date of the most recent evaluation of this liability	3/3	1/2020
3. Was anticipated investment income utilized in this calculation?	Yes X	No
	Decemb	er 31, 2019
Liability carried for premium deficiency reserves	\$	-
2. Date of the most recent evaluation of this liability	12/	31/2019
3. Was anticipated investment income utilized in this calculation?	Yes X	No

31. ANTICIPATED SALVAGE AND SUBROGATION

No significant change.

GENERAL INTERROGATORIES

PART 1 - COMMON INTERROGATORIES

GENERAL

1.1	Did the reporting entity experience any material transactions requiring the filin Domicile, as required by the Model Act?			Yes [] No [X]
1.2	If yes, has the report been filed with the domiciliary state?			Yes [] No []
2.1	Has any change been made during the year of this statement in the charter, by reporting entity?			Yes [] No [X]
2.2	If yes, date of change:		<u>-</u>	
3.1	Is the reporting entity a member of an Insurance Holding Company System of is an insurer? If yes, complete Schedule Y, Parts 1 and 1A.			Yes [X] No []
3.2	Have there been any substantial changes in the organizational chart since the	e prior quarter end?		Yes [] No [X]
3.3	If the response to 3.2 is yes, provide a brief description of those changes.			
3.4	Is the reporting entity publicly traded or a member of a publicly traded group?			Yes [X] No []
3.5	If the response to 3.4 is yes, provide the CIK (Central Index Key) code issued	by the SEC for the entity/group	·	0000731766
4.1	Has the reporting entity been a party to a merger or consolidation during the party less, complete and file the merger history data file with the NAIC.	period covered by this statement	?	Yes [] No [X]
4.2	If yes, provide the name of the entity, NAIC Company Code, and state of dom ceased to exist as a result of the merger or consolidation.	icile (use two letter state abbrev	viation) for any entity that has	
	1 Name of Entity	2 NAIC Company Code	3 State of Domicile	
5.	If the reporting entity is subject to a management agreement, including third-in-fact, or similar agreement, have there been any significant changes regard If yes, attach an explanation.	party administrator(s), managing ing the terms of the agreement	general agent(s), attorney- or principals involved? Yes [] No [X] N/A [
6.1	State as of what date the latest financial examination of the reporting entity w	as made or is being made		12/31/2018
6.2	State the as of date that the latest financial examination report became availadate should be the date of the examined balance sheet and not the date the			12/31/2014
6.3	State as of what date the latest financial examination report became available the reporting entity. This is the release date or completion date of the examin date).	ation report and not the date of	the examination (balance sheet	06/06/2016
6.4	By what department or departments?			
6.5	Rhode Island Department of Business Regulation Have all financial statement adjustments within the latest financial examination statement filed with Departments?] No [] N/A [X
6.6	Have all of the recommendations within the latest financial examination repor	t been complied with?	Yes [] No [] N/A [X
7.1	Has this reporting entity had any Certificates of Authority, licenses or registral revoked by any governmental entity during the reporting period?			Yes [] No [X]
7.2	If yes, give full information:			
8.1	Is the company a subsidiary of a bank holding company regulated by the Fed	eral Reserve Board?		Yes [] No [X]
8.2	If response to 8.1 is yes, please identify the name of the bank holding compa	ny.		
8.3	Is the company affiliated with one or more banks, thrifts or securities firms?			Yes [X] No []
8.4	If response to 8.3 is yes, please provide below the names and location (city a regulatory services agency [i.e. the Federal Reserve Board (FRB), the Office Insurance Corporation (FDIC) and the Securities Exchange Commission (SE	of the Comptroller of the Curren	cy (OCC), the Federal Deposit	
	11	2	3 4 5	6
	Affiliate Name Optum Bank, Inc. Salt La	Location (City, State)	FRB OCC FDIC	SEC NO

1	2	3	4	5	6
Affiliate Name	Location (City, State)	FRB	OCC	FDIC	SEC
Optum Bank, Inc.	Salt Lake City. UT	NO	NO	YES	NO
	,,			-	

GENERAL INTERROGATORIES

9.1	Are the senior officers (principal executive officer, principal financial officer, principal accounting officer or controller, or persons performing similar functions) of the reporting entity subject to a code of ethics, which includes the following standards? (a) Honest and ethical conduct, including the ethical handling of actual or apparent conflicts of interest between personal and professional relationships;	. Yes [X] No []
	(b) Full, fair, accurate, timely and understandable disclosure in the periodic reports required to be filed by the reporting entity;	
	(c) Compliance with applicable governmental laws, rules and regulations; (d) The prompt internal reporting of violations to an appropriate person or persons identified in the code; and	
	(d) The prompt methal reporting of violations to an appropriate person of persons identified in the code, and (e) Accountability for adherence to the code.	
9.11	If the response to 9.1 is No, please explain:	
9.2	Has the code of ethics for senior managers been amended?	Yes [] No [X]
9.21	If the response to 9.2 is Yes, provide information related to amendment(s).	100 [] 110 [N]
9.3	Have any provisions of the code of ethics been waived for any of the specified officers?	Yes [] No [X]
9.31	If the response to 9.3 is Yes, provide the nature of any waiver(s).	
	FINANCIAL	
10.1	Does the reporting entity report any amounts due from parent, subsidiaries or affiliates on Page 2 of this statement?	
10.2	If yes, indicate any amounts receivable from parent included in the Page 2 amount:\$	2,338,305
	INVESTMENT	
11.1	Were any of the stocks, bonds, or other assets of the reporting entity loaned, placed under option agreement, or otherwise made available for	
11.2	use by another person? (Exclude securities under securities lending agreements.) If yes, give full and complete information relating thereto:	Yes [] No [X]
12.	Amount of real estate and mortgages held in other invested assets in Schedule BA:	
13. 14.1	Amount of real estate and mortgages held in short-term investments:\$ Does the reporting entity have any investments in parent, subsidiaries and affiliates?	
14.1	If yes, please complete the following:	
	1 Prior Year-End	2 Current Quarter
	Book/Adjusted	Book/Adjusted
	Carrying Value	Carrying Value
	Bonds \$0	\$0
	Preferred Stock \$0	\$0
	Common Stock \$ 0 Short-Term Investments \$ 0	\$0 \$0
	Short-rerii investments 5 0 Mortgage Loans on Real Estate \$ 0	
	All Other \$ 0	\$0 \$0
	Total Investment in Parent, Subsidiaries and Affiliates (Subtotal Lines 14.21 to 14.26)\$	\$0
	Total Investment in Parent included in Lines 14.21 to 14.26 above	\$0
15.1	Has the reporting entity entered into any hedging transactions reported on Schedule DB?	Vac [] No [Y]
15.2		
	If no, attach a description with this statement.	. 1 1 1
16.	For the reporting entity's security lending program, state the amount of the following as of the current statement date:	
	16.1 Total fair value of reinvested collateral assets reported on Schedule DL, Parts 1 and 2.	\$0
	16.2 Total book adjusted/carrying value of reinvested collateral assets reported on Schedule DL, Parts 1 and 2	
	16.3 Total payable for securities lending reported on the liability page.	_\$0

GENERAL INTERROGATORIES

Outsourcing of Critic For all agreements t	nat comply with the re	equirements of the NAIC Financ		aminers Handbook, co		o ronowing.		_	
	1 Name of Custo	dian(s)		Custodia	2 in Address				
Bank of New York M	ellon	uiaii(s)	Global Liquidi	ty Services, 1 Wall	St, 14th	Floor, New Yor	rk NY 10286 .	1	
	hern Trust								
For all agreements t location and a comp		th the requirements of the NAIC	Financial Conditi	ion Examiners Handb	ook, provi	ide the name,		-	
1 2 3 Name(s) Location(s) Complete Explanation(s)									
ave there been any changes, including name changes, in the custodian(s) identified in 17.1 during the current quarter?						Yes]	No [X	
If yes, give full inform	nation relating thereto): -		_	7			٠. ،	no į x
1 Old Cus	todian	2 New Custodian		3 f Change		4 Reason			
make investment de	cisions on behalf of t	estment advisors, investment m he reporting entity. For assets th nent accounts"; "handle secur	nat are managed rities"]						
İ	Name of Firm	or Individual	2 Affiliation	on					
	t Management Inc								
Deutsche Investmen	•	as Inc.							
17.5097 For those fi	ms/individuals listed	in the table for Question 17.5, d	do any firms/indiv	······ riduals unaffiliated witl assets?	h the repo	rting entity (i.e.	Ye	s [X]	1 No [
17.5098 For firms/in	dividuals unaffiliated	with the reporting entity (i.e. des							
เบเลเ สรรษเร		aggregate to more than EOO/ of		itu'a invested assets?				e [Y]	1 NA [
	J	aggregate to more than 50% of	the reporting enti	•)		Ye	s[X] No [
For those firms or in table below.	J	table for 17.5 with an affiliation	the reporting enti	ated) or "U" (unaffiliat)	de the informat	Ye		
For those firms or in table below.	dividuals listed in the		the reporting enti	•)		Ye	Inve Mana	5 stment
For those firms or in table below. 1 Central Registration Depository Numbe	dividuals listed in the	table for 17.5 with an affiliation of 2 Name of Firm or Individual	the reporting enti-	ated) or "U" (unaffiliat 3 Legal Entity Identifier	ted), provid	de the informat 4 Registere	tion for the	Inve Mana Agre (IMA	5 stment gement eement
For those firms or in table below. 1 Central Registration Depository Numbe 107038	dividuals listed in the	table for 17.5 with an affiliation of 2 Name of Firm or Individual nt Management Inc	the reporting entitions the reporting entition code of "A" (affilial code of "A" (affili	ated) or "U" (unaffiliat 3 Legal Entity Identifier 49300W78QHV4XMM6K69 283K4EEEX8QVCT3B128	(LEI) SE SE	Registere	tion for the	Inve Mana Agre (IMA N0	5 stment igement eement () Filed
For those firms or in table below. 1 Central Registration Depository Number 107038	dividuals listed in the	table for 17.5 with an affiliation of 2 Name of Firm or Individual of Management Inc.	the reporting entitions the reporting entition code of "A" (affilial code of "A" (affili	Legal Entity Identifier 49300W78QHV4XMM6K69 283K4EEEX8QVCT3B128	(LEI) SE	de the informat 4 Registere C C	tion for the	Inve Mana Agre (IMA NO	5 stment igement eement () Filed
For those firms or in table below. 1 Central Registration Depository Number 107038	dividuals listed in the	table for 17.5 with an affiliation of 2 Name of Firm or Individual of Management Inc	the reporting entitions the reporting entition code of "A" (affilial code of "A" (affili	Legal Entity Identifier 49300W78QHV4XMM6K69 283K4EEEX8QVCT3B128	(LEI) SE	de the informat 4 Registere C C	tion for the	Inve Mana Agre (IMA NO	5 stment igement eement \) Filed
For those firms or in table below. 1 Central Registration Depository Number 107038 104518 104518 104518 105518 1	dividuals listed in the	table for 17.5 with an affiliation of 2 Name of Firm or Individual of Management Inc. on Management Americas Inc. or Management American Inc. or Management Inc. or Mana	the reporting entitions the reporting entition code of "A" (affiliation of the NAIC Investowing elements for	Legal Entity Identifier 49300W780HV4XMM6K69 283K4EEEX8QVCT3B128 stment Analysis Office	(LEI) SE SE e been foll	Registere C	d With	Inve Mana Agre (IMA NO	5 stment igement eement () Filed
For those firms or in table below. 1 Central Registration Depository Number 107038	dividuals listed in the	table for 17.5 with an affiliation of 2 Name of Firm or Individual nt Management Inc	the reporting entition to the reporting entition code of "A" (affiliation of "A" (affi	Legal Entity Identifier 49300W780HV4XMM6K69 283K4EEEX8QVCT3B128 stment Analysis Office	(LEI) SE SE e been foll	Registere C	d With	Inve Mana Agre (IMA NO	5 stment igement eement () Filed
For those firms or in table below. 1 Central Registration Depository Number 107038	JPMorgan Investme Deutsche Investme Deutsche Investme Deutsche Investme GGI securities, the report necessary to permit available. Jor is current on all co	table for 17.5 with an affiliation of 2 Name of Firm or Individual nt Management Inc	the reporting entitle code of "A" (affilial	ated) or "U" (unaffiliat 3 Legal Entity Identifier 49300W780HV4XMM6K69 283K4EEEX80VCT3B128 stment Analysis Office for each self-designate kist or an NAIC CRP of	(LEI) SE SE e been foll	Registere C	d With	Inve Mana Agre (IMA NO	5 stment igement eement \) Filed
For those firms or in table below. 1 Central Registration Depository Number 107038	JPMorgan Investme Deutsche Investme Deutsche Investme Juirements of the Pur Jen necessary to permit available, Jor is current on all coas an actual expecta	table for 17.5 with an affiliation of 2 Name of Firm or Individual nt Management Inc	the reporting entitle code of "A" (affilial	ated) or "U" (unaffiliat 3 Legal Entity Identifier 49300W78QHV4XMM6K69 283K4EEEX8QVCT3B128 stment Analysis Office for each self-designate kist or an NAIC CRP of	(LEI) SE e been foll ed 5GI secredit rating	Registere C	tion for the	Inve Mana Agre (IMA NO NO	5 stment gement eement N) Filed
For those firms or intable below. 1 Central Registration Depository Number 107038 104518 Have all the filing refif no, list exceptions: By self-designating security is not be a lister or obliging. The insurer has the reporting entry self-designating of the self-desig	JPMorgan Investme Deutsche Investme Deutsche Investme Juirements of the Pur JPMorgan Investme Deutsche Investme JPMorgan Investme Deutsche Investme JPMorgan Investme Deutsche Investme JPMOrgan Investme Deutsche Investme JPMOrgan	Name of Firm or Individual Int Management Inc. Int Management Americas Inc. Int Management Int Man	the reporting enti- code of "A" (affilia 50 Cr of the NAIC Invest owing elements for curity does not ex- payments. ontracted interest	Legal Entity Identifier 49300W780HV4XMM6K69 283K4EEEX80VCT3B128 stment Analysis Office for each self-designate fixist or an NAIC CRP of	(LEI) SE e been foll ed 5GI secredit rating	Registere C	tion for the	Inve Mana Agre (IMA NO NO	5 stment gement eement N) Filed
For those firms or in table below. 1 Central Registration Depository Number 107038	JPMorgan Investme Deutsche Investme Deutsche Investme Deutsche Investme Juirements of the Pur JPMorgan Investme Deutsche Investme Juirements of the Pur JPMorgan Investme JPMO	table for 17.5 with an affiliation of 2 Name of Firm or Individual nt Management Inc	the reporting entitle reporting entitle code of "A" (affilial code	Legal Entity Identifier 49300W780HV4XMM6K69 783K4EEEX8QVCT3B128 stment Analysis Office for each self-designate dist or an NAIC CRP of and principal. s of each self-designal orted for the security.	(LEI) SE SE e been foll ed 5GI sec credit rating	Registere C	d With Ye	Inve Mana Agre (IMA NO NO	5 stment gement eement N) Filed
For those firms or in table below. 1 Central Registration Depository Number 107038	JPMorgan Investme Deutsche Investme Deutsche Investme Deutsche Investme guirements of the Pur GGI securities, the rep in necessary to perm it available, or is current on all cr as an actual expectar tity self-designated 5 PLGI securities, the re as purchased prior tr entity is holding capit ignation was derived ivate letter rating hele entity is not permitted	Name of Firm or Individual Int Management Inc	owing elements for curity does not expayments. Designation reproduct the security does not expayments. Designation reproduct the security does not expayments. Designation reproduct the security with the security with the security with the security with the report of the security with the security	Legal Entity Identifier 49300W780HV4XMM6K69 283K4EEEX80VCT3B128 stment Analysis Office for each self-designate dist or an NAIC CRP of and principal. s of each self-designal orted for the security. In its legal capacity a y state insurance regulates	(LEI) SE e been foll ed 5GI secredit rating	Registere C	tion for the	Inve Mana Agre (IMA NO NO s [X]	5 stment gement y) Filed
For those firms or in table below. 1 Central Registration Depository Number 107038	JPMorgan Investme Deutsche Investme Deutsche Investme Deutsche Investme Juirements of the Pur JPMorgan Investme Deutsche Investme JPMorgan Investme Deutsche Investme JPMorgan Investme Deutsche Investme JPMorgan	Name of Firm or Individual Int Management Inc. Int Management Americas Inc. Int Management Inc. Int	owing elements for curity does not expayments. Collowing elements for curity does not expayments. Collowing elements	Legal Entity Identifier 49300W780HV4XMM6K69 283K4EEEX80VCT3B128 stment Analysis Office for each self-designate dist or an NAIC CRP of and principal. s of each self-designal orted for the security. In its legal capacity a y state insurance regul the SVO.	(LEI) (LEI) SE	Registere C	tion for the	Inve Mana Agre (IMA NO NO s [X]	5 stment gement eement N) Filed
For those firms or in table below. 1 Central Registration Depository Number 107038	JPMorgan Investme Deutsche Investme Deutsche Investme Deutsche Investme Deutsche Investme Deutsche Investme Juirements of the Pur Jerich and Je	Name of Firm or Individual Int Management Inc. Int Management Americas Inc. Int Management Americas Inc. Introposes and Procedures Manual of Procedures Manu	or the NAIC Investory of the NAIC Investory	Legal Entity Identifier 49300W780HV4XMM6K69 283K4EEEX80VCT3B128 stment Analysis Office for each self-designate dist or an NAIC CRP of and principal. So of each self-designate orted for the security. In its legal capacity a y state insurance regulate SVO.	(LEI) (LEI) SE SE e been foll ed 5GI sec credit rating atted PLGI:	Registere C	tion for the	Inve Mana Agre (IMA NO NO s [X]	5 stment gement y) Filed
For those firms or in table below. 1 Central Registration Depository Number 107038	JPMorgan Investme Deutsche Investme Deutsche Investme Deutsche Investme Deutsche Investme guirements of the Pur GGI securities, the reput necessary to permit a vavailable, por is current on all crass an actual expectatitity self-designated 5 PLGI securities, the reput is holding capit ignation was derived invate letter rating hele entity is not permitted tity self-designated F Schedule BA non-reput purchased prior to the control of the purchased prior to the purchased prior	Name of Firm or Individual Int Management Inc. Int Management Americas Inc. Int Management Inc. In	or the NAIC Investory of the NAIC Investory	Legal Entity Identifier 49300W780HV4XMM6K69 283K4EEEX80VCT3B128 stment Analysis Office for each self-designate dist or an NAIC CRP of and principal. Is of each self-designate orted for the security. It is legal capacity at a state insurance regulate insurance regulate of the SVO. fying the following ele- sorted for the security.	(LEI) SE SE e been foll ed 5GI sec credit rating sted PLGI: as a NRSF llators.	Registere C C C C C C C C C C C C C C C C C C	d With Ye	Inve Mana Agre (IMA NO NO s [X]	5 stment gement comment sylvariation in the state of the
For those firms or in table below. 1 Central Registration Depository Number 107038	JPMorgan Investme Deutsche Investme Deutsche Investme Deutsche Investme Deutsche Investme Juirements of the Pur Jerich and Jerich an	Name of Firm or Individual Int Management Inc. Int Management Americas Inc. Int Management Int M	or the NAIC Investory of the NAIC Investory	Legal Entity Identifier 49300W780HV4XMM6K69 283K4EEEX80VCT3B128 stment Analysis Office for each self-designate dist or an NAIC CRP of and principal. In its legal capacity a y state insurance regulate insurance regulate insurance regulate in the SVO. fying the following electored for the security. AIC CRP in its legal capacity along the SVO.	(LEI) SE SE e been foll ed 5GI secredit rating sted PLGI secredit rating as a NRSF elators.	Registere C C C C C C C C C C C C C C C C C C	tion for the	Inve Mana Agre (IMA NO NO s [X]	5 stment gement y) Filed

GENERAL INTERROGATORIES

PART 2 - HEALTH

1. Operating Percentages:

	1.1 A&H loss percent		87.3 %
	1.2 A&H cost containment percent		2.5 %
	1.3 A&H expense percent excluding cost containment expenses		14.5 %
2.1	Do you act as a custodian for health savings accounts?		Yes [] No [X]
2.2	If yes, please provide the amount of custodial funds held as of the reporting date\$	j	
2.3	Do you act as an administrator for health savings accounts?	-	Yes [] No [X]
2.4	If yes, please provide the balance of the funds administered as of the reporting date\$	i	
3.	Is the reporting entity licensed or chartered, registered, qualified, eligible or writing business in at least two states?		Yes [X] No []
3.1	If no, does the reporting entity assume reinsurance business that covers risks residing in at least one state other than the state of domicile of the reporting entity?	_	Yes [] No []

SCHEDULE S - CEDED REINSURANCE

Showing All New Reinsurance Treaties - Current Year to Date

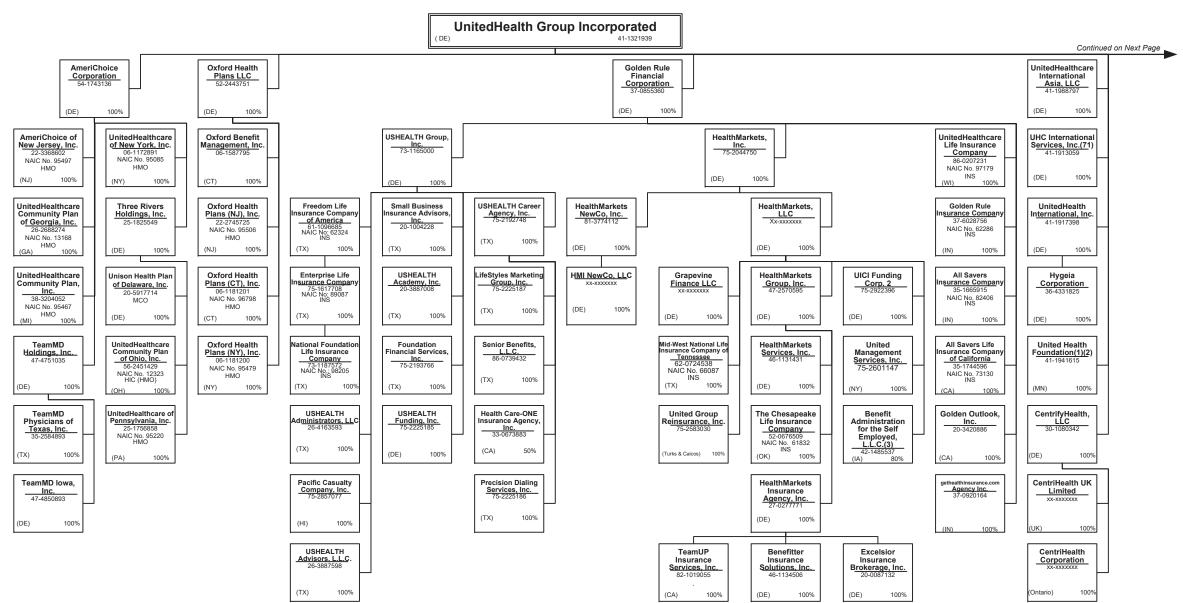
	Showing All New Reinsurance Treaties - Current Year to Date									
1	2	3 4	5	6	7	8	9	10 Effective		
NAIC Company	ID	Effective	Domiciliary	Type of Reinsurance	Type of Business		Certified Reinsurer Rating	Date of Certified Reinsurer		
Code	Number	Date Name of Reinsurer	Jurisdiction	Ceded	Ceded	Type of Reinsurer	(1 through 6)	Rating		
								}		
	 							ſ		
	 							ſ		
	 									
								/ 		
								L		
	1							k		
										
	 			-				}		
	 							 		
	 							ſ		
								ſ		
								ſ		
								1		
	†							 		
	†							 		
	†							 		
			\ \ \ \ \ \ \ \ \ \ \ \ \ \ \ \ \ \ \					<u> </u>		
								L		
										
								}		
								r		
								<u></u>		
								ſ		
								1		
	†							I		
·	†							i		
								<u> </u>		
	I							L		
	1						ļ	k		
								+		
	ļ							}		
	-							ſ		
	ł							1		
	t									
·	t			-				 		
l	t									
	İ							, 		
								L		
						t e e e e e e e e e e e e e e e e e e e				

SCHEDULE T - PREMIUMS AND OTHER CONSIDERATIONS

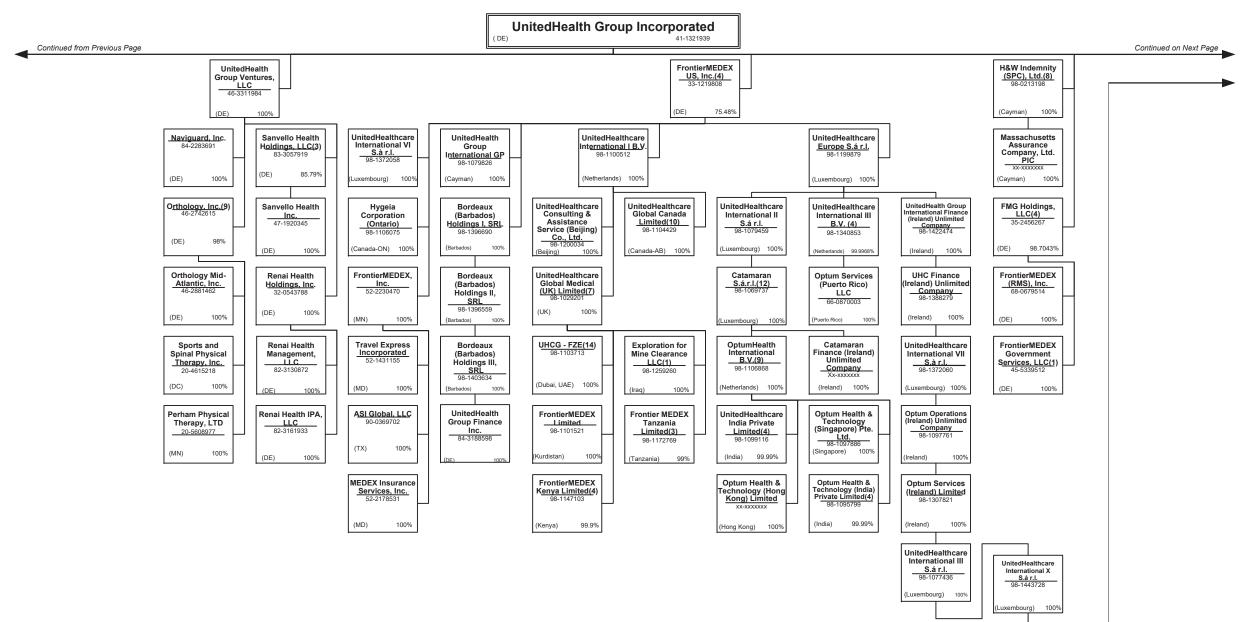
Current Year to Date - Allocated by States and Territories Direct Business Only Federal Employees Life and Health Annuity Active Accident and **Benefits** Premiums & Property/ Total Status Medicaid Other Casualty Columns 2 Deposit-Type Health Program Premiums States, etc (a) Title XVIII Title XIX Premiums Consideration Premiums Through 7 Contracts 1. Alabama ΑL N. Alaska 2. ΑK N 0 3. Arizona ΑZ .N. 0 4. Arkansas AR N 0 California .. 5. CA N 0 6. Colorado . CO N 0 Connecticut... 7. CT N 0 8. Delaware 0 DE N District of Columbia DC 9. N 0 10. Florida .. FL N. 0 Georgia ... 11. . GA N 0 12. Hawaii .. ΗΙ .N. 0 13. Idaho .. ID N 0 Illinois 14. Ш N 0 15. Indiana .. IN N 0 16. lowa .. IΑ N 0 17. Kansas KS N 0 18. Kentucky. ΚY N 0 Louisiana 19. LA N. 0 20. Maine. MF N 0 21. Maryland. MD .N. 0 Massachusetts ... 50.138.289 50.138.289 22. MA 23. Michigan . MI N 0 24. Minnesota MN N 0 Mississippi ... 25. MS N 0 26. Missouri . MO N. 0 27. Montana MT N 0 28. Nebraska. NE .N. 0 29. Nevada ... NV N 0 35 356 899 30. New Hampshire NH 1 35 356 899 31. New Jersey N.I N 0 32. New Mexico . NM N 0 33. New York .. NY N 0 North Carolina ... 34. NC N 0 35. North Dakota - ND N. 0 36. Ohio. ОН N 0 37. Oklahoma ... OK .N. 0 38. Oregon .. OR N 0 53 043 958 39. 53 043 958 Pennsylvania ... PA 1 201.451.602 40. Rhode Island. 1.549.392 .71,036,840 RI L 128.865.370 South Carolina ... 41. SC N 0 42. South Dakota .. 0 SD N 43. Tennessee TN N 0 44. Texas. TX N. 0 45. Utah ... UT N 0 16 547 282 16.547.282 46. Vermont. VT L 47. Virginia .. VA N 0 48. Washington. WA N 0 49. West Virginia WV N 0 50. Wisconsin ... WI N 0 51. Wyoming. WY N. 0 52. American Samoa AS N 0 53. Guam .. GU .N. 0 Puerto Rico .. 54. PR N 0 55. U.S. Virgin Islands ... VI N 0 Northern Mariana 56. N 0 Islands MP 57. Canada CAN N 0 Aggregate Other 58. 0 0 OT XXX 0 0 0 0 0 59. 226.123.268 356 538 030 Subtotal XXX 1 549 392 128.865.370 0 0 0 0 Reporting Entity 60. Contributions for Employed Benefit Plans XXX 61. Totals (Direct Business) 0 0 356,538,030 0 1,549,392 226,123,268 128,865,370 XXX DETAILS OF WRITE-INS 58001. XXX 58002. XXX 58003 58998. Summary of remaining write-ins for Line 58 from overflow page ..0 ..0 ..0 .0 ..0 .0 ..0 .0 XXX Totals (Lines 58001 through 58003 plus 58998)(Line 58 58999 0 0 0 0 0 0 0 above) XXX 0

Premiums are allocated by state based on geographic market.

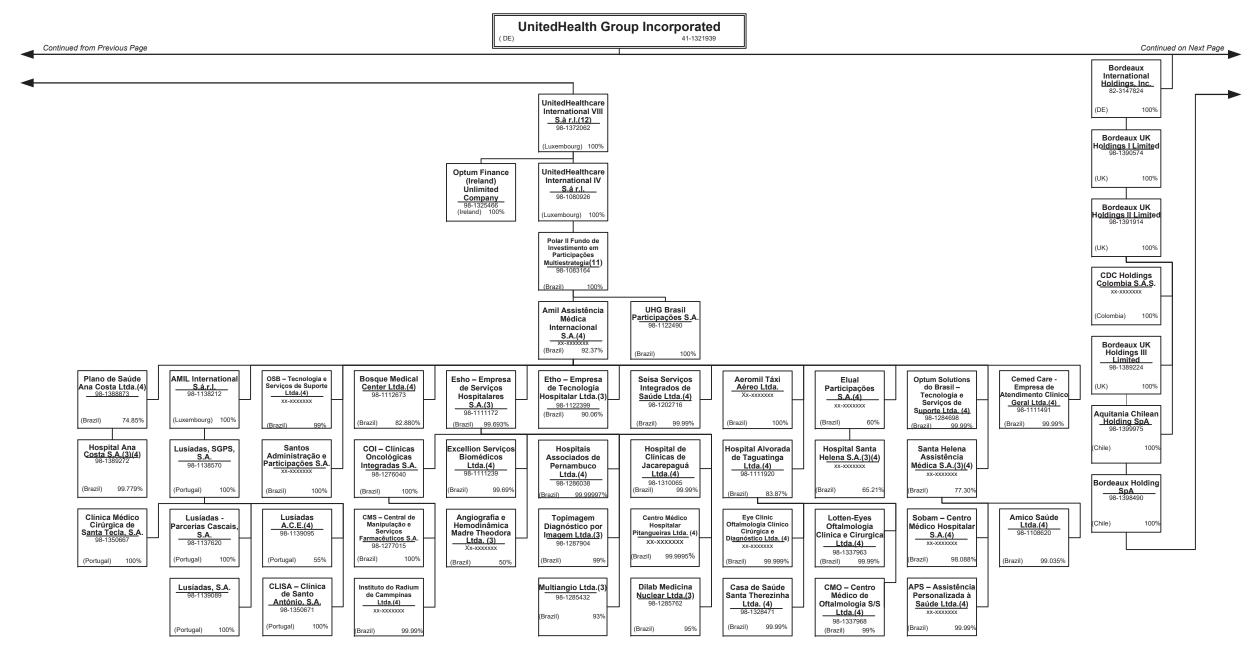
SCHEDULE Y – INFORMATION CONCERNING ACTIVITIES OF INSURER MEMBERS OF A HOLDING COMPANY GROUP



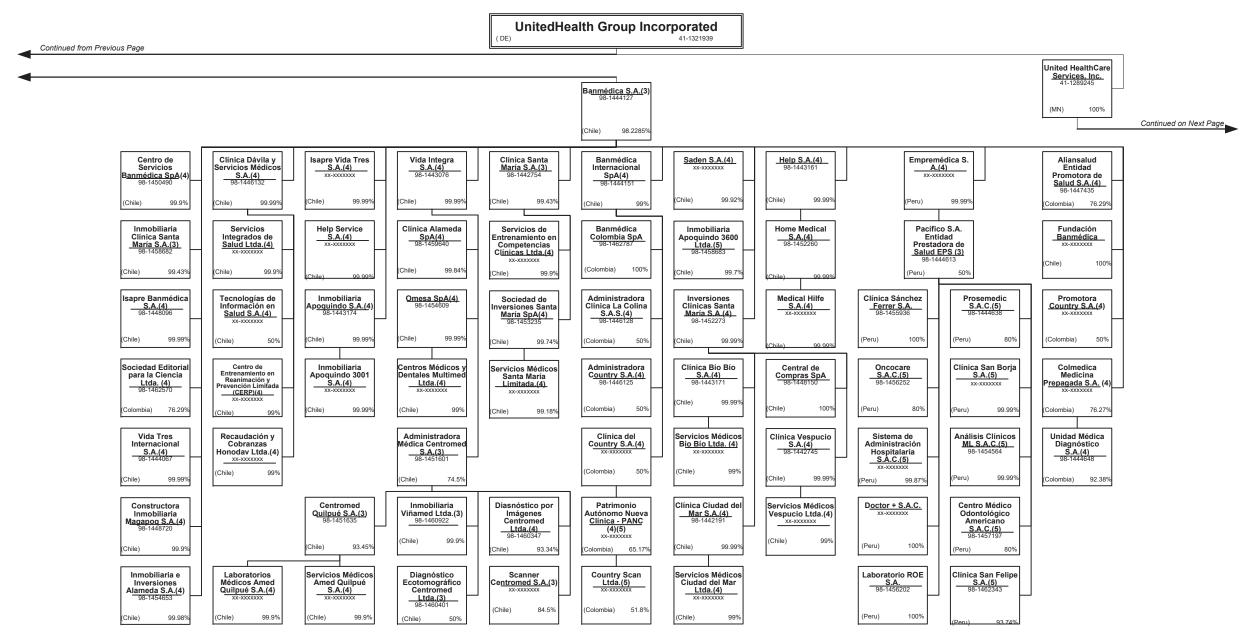
SCHEDULE Y - INFORMATION CONCERNING ACTIVITIES OF INSURER MEMBERS OF A HOLDING COMPANY GROUP



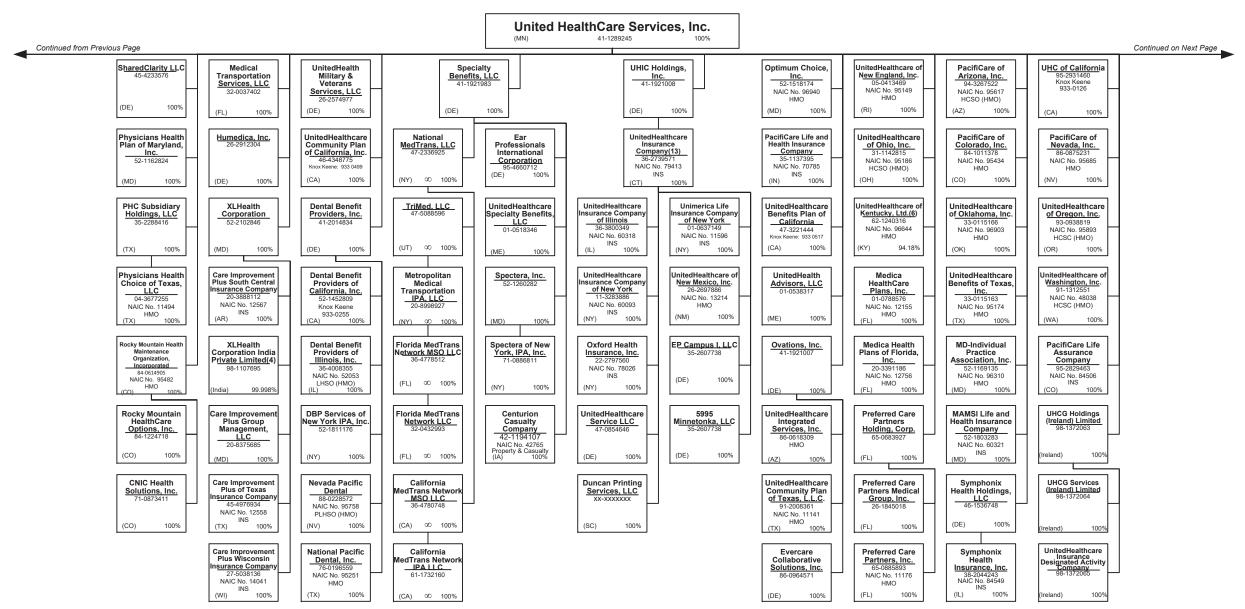
SCHEDULE Y – INFORMATION CONCERNING ACTIVITIES OF INSURER MEMBERS OF A HOLDING COMPANY GROUP



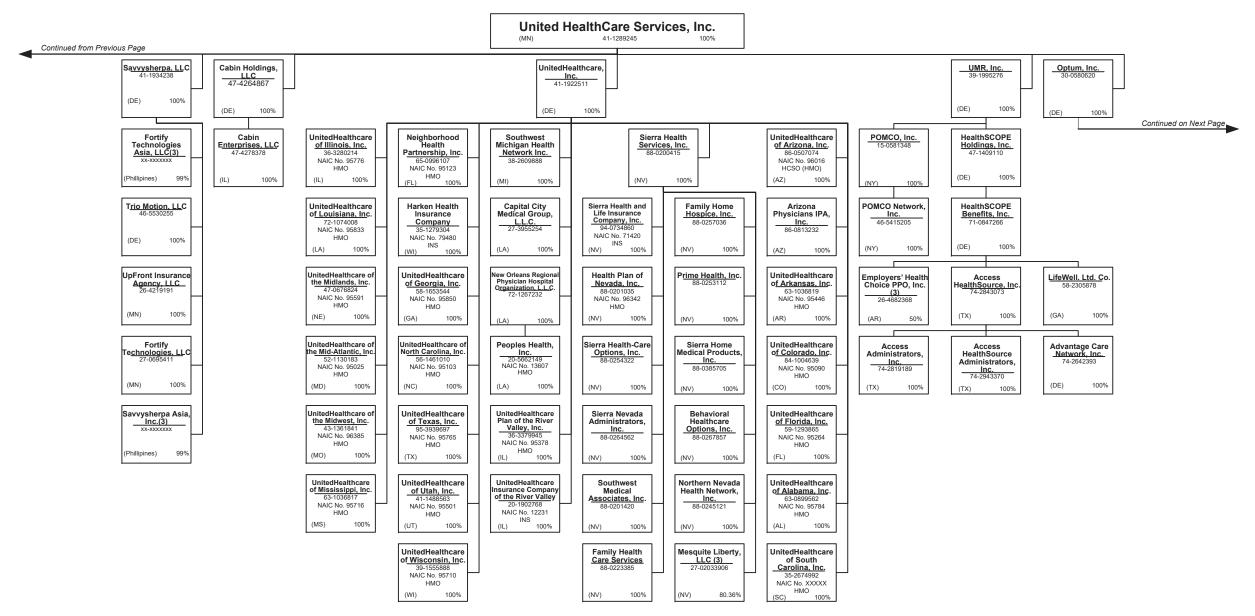
SCHEDULE Y - INFORMATION CONCERNING ACTIVITIES OF INSURER MEMBERS OF A HOLDING COMPANY GROUP

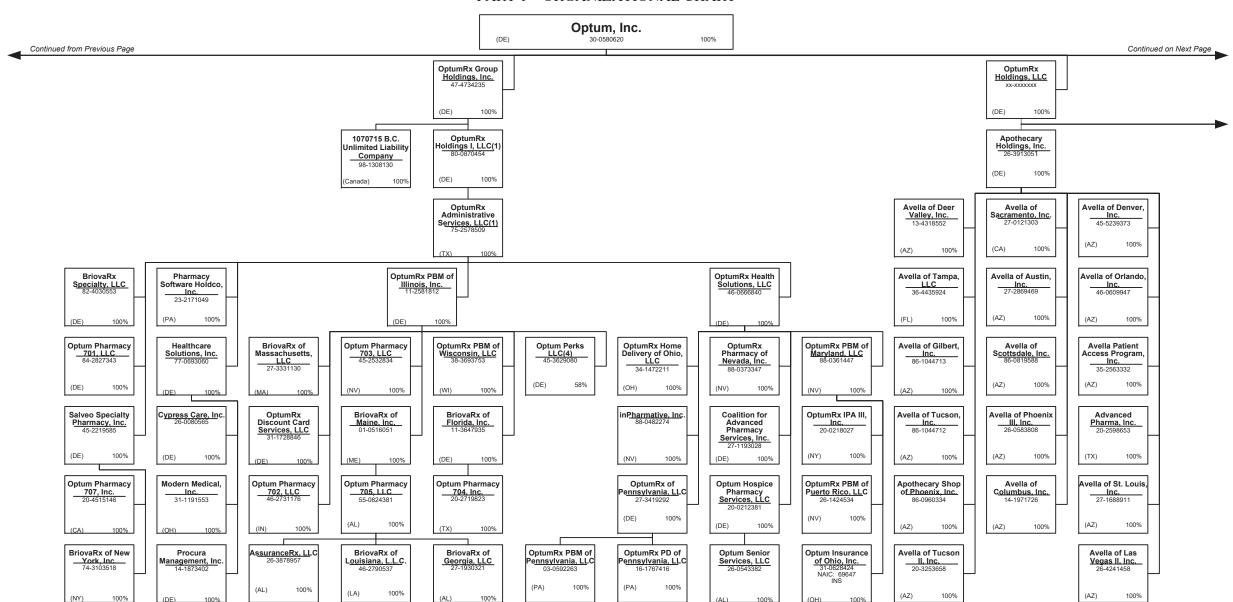


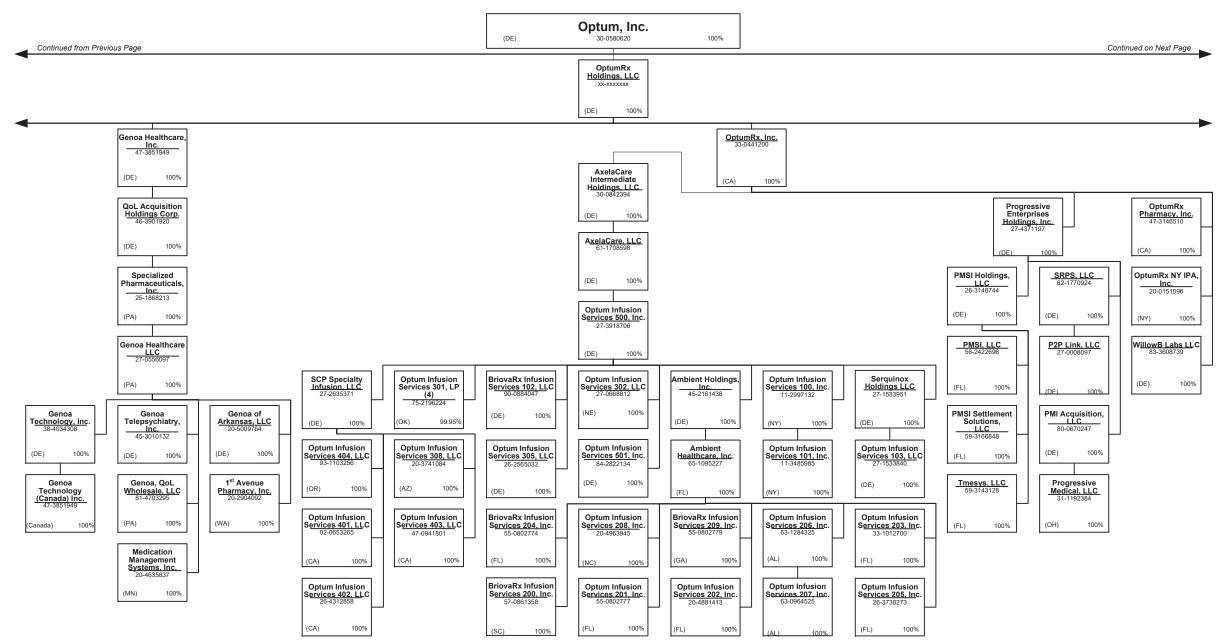
SCHEDULE Y – INFORMATION CONCERNING ACTIVITIES OF INSURER MEMBERS OF A HOLDING COMPANY GROUP

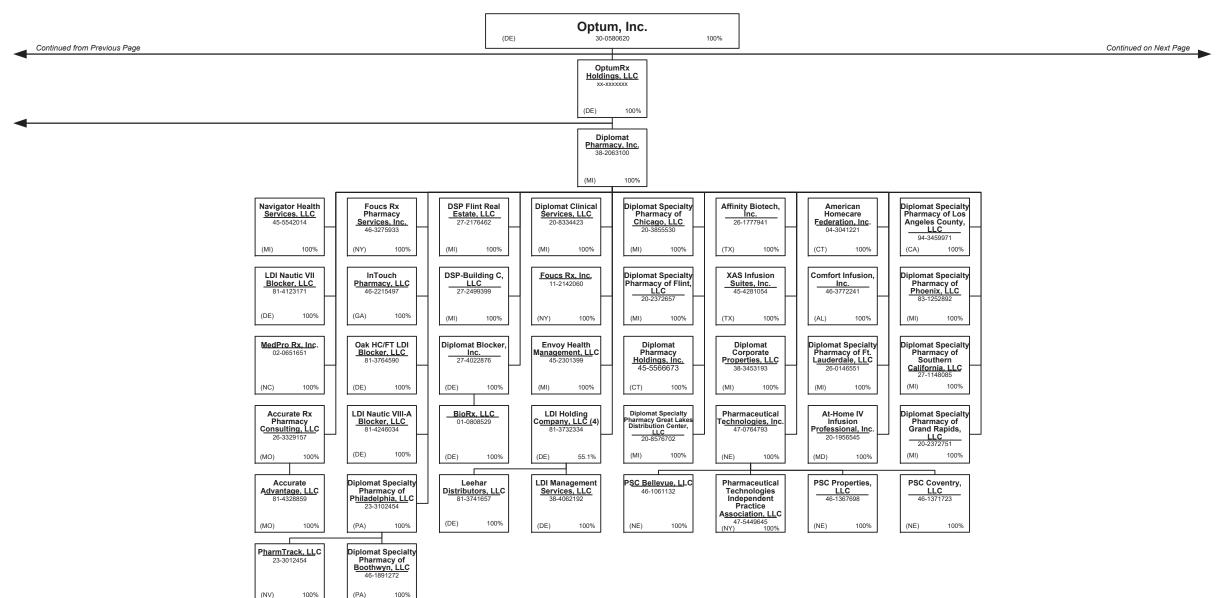


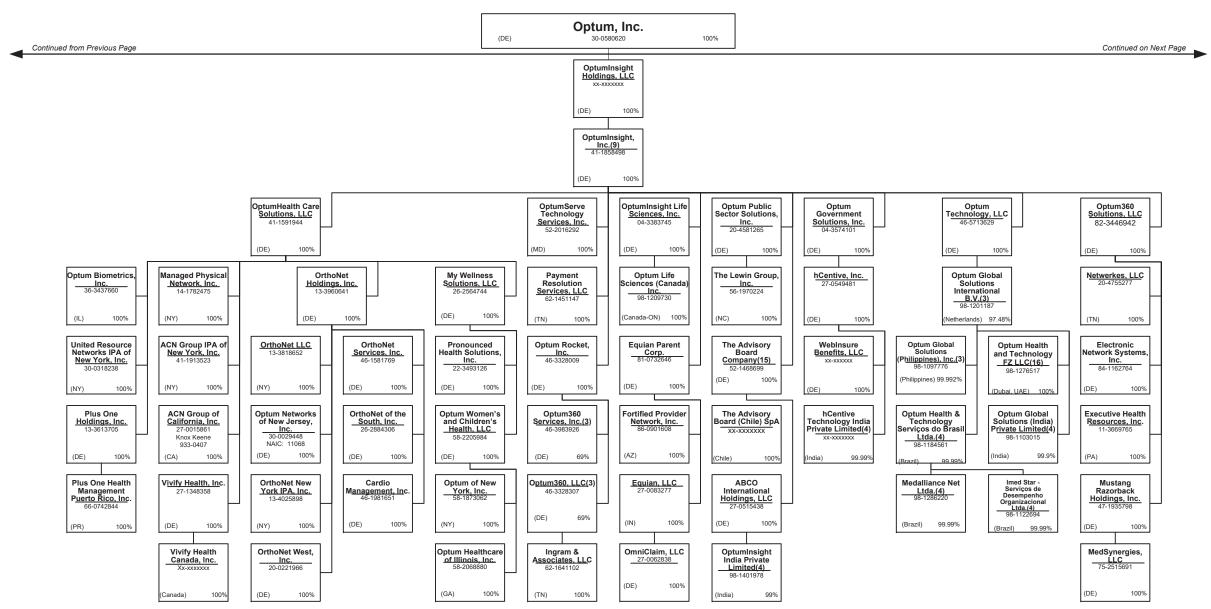
SCHEDULE Y - INFORMATION CONCERNING ACTIVITIES OF INSURER MEMBERS OF A HOLDING COMPANY GROUP

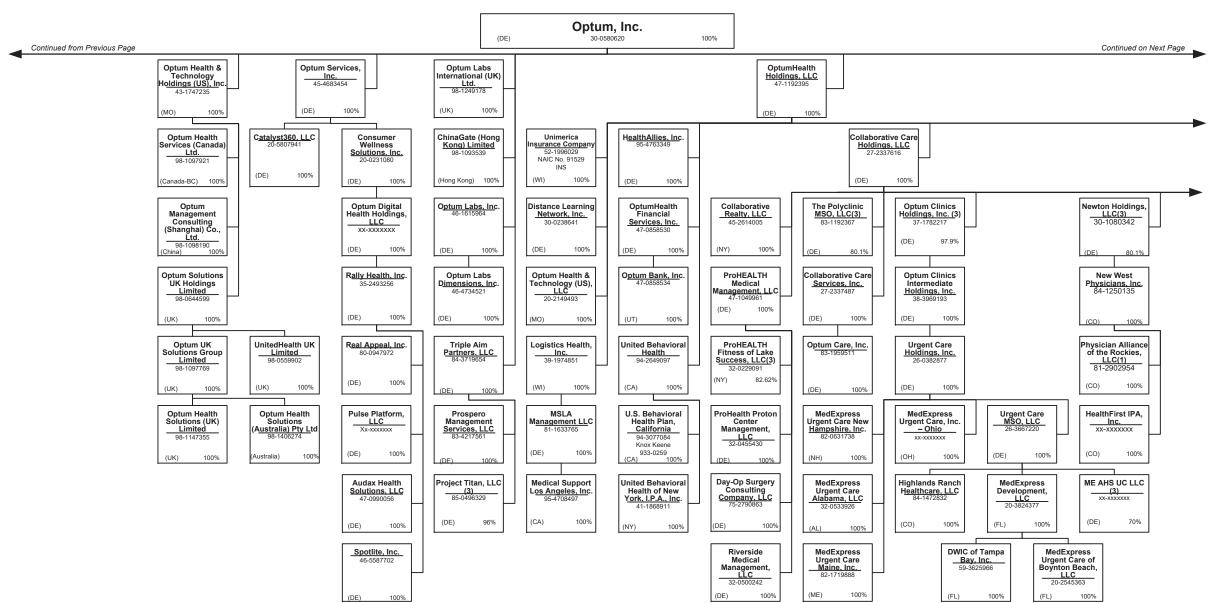


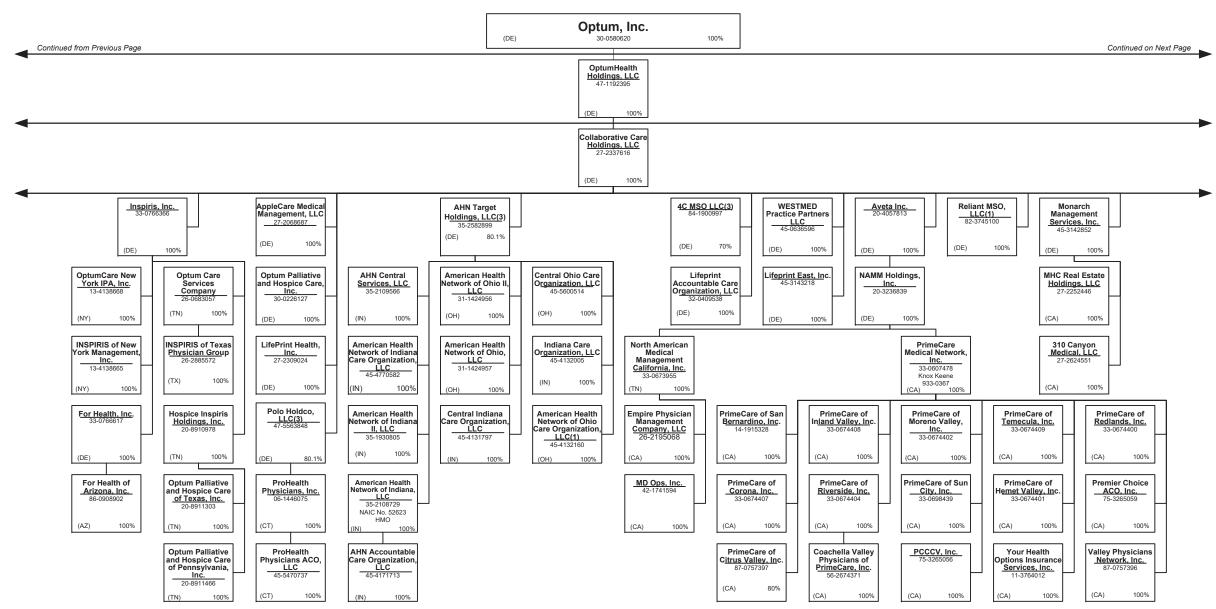


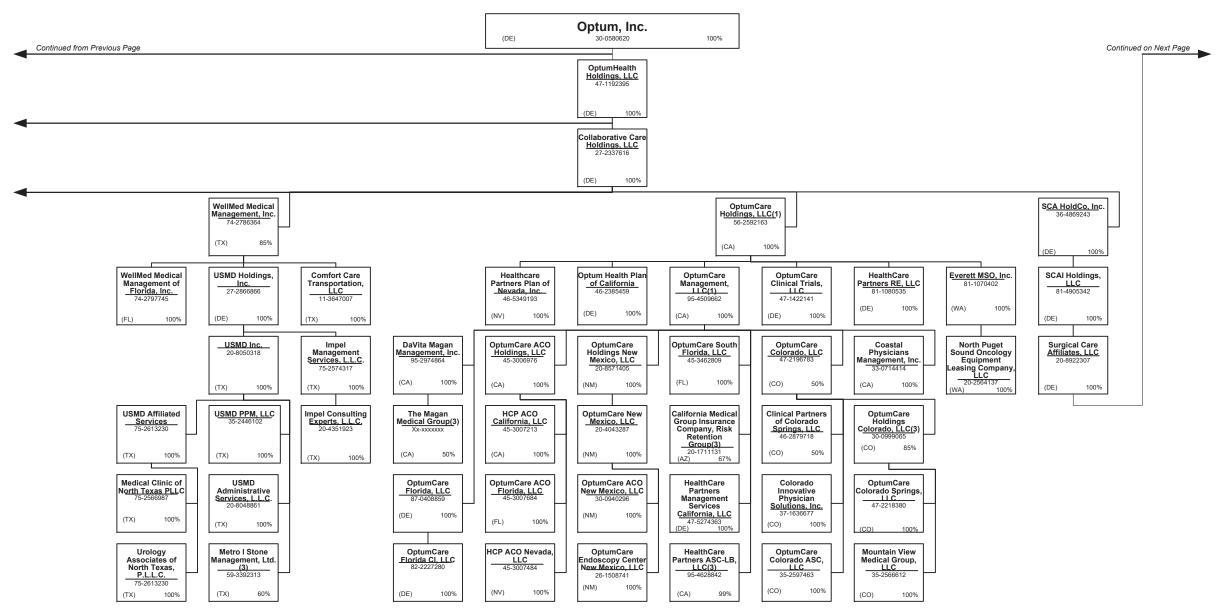






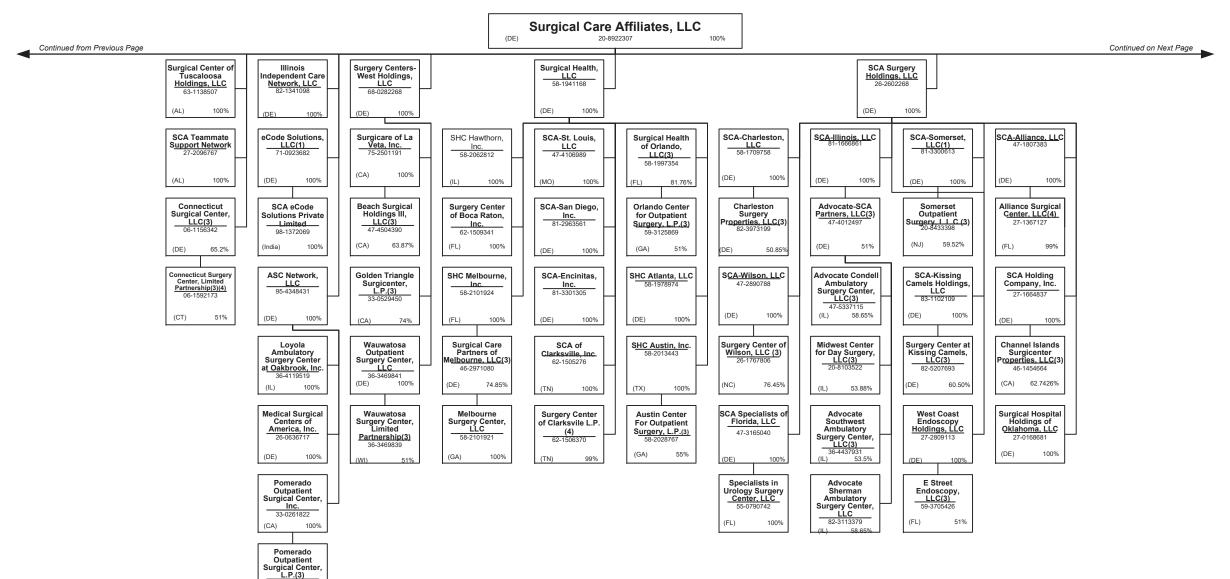


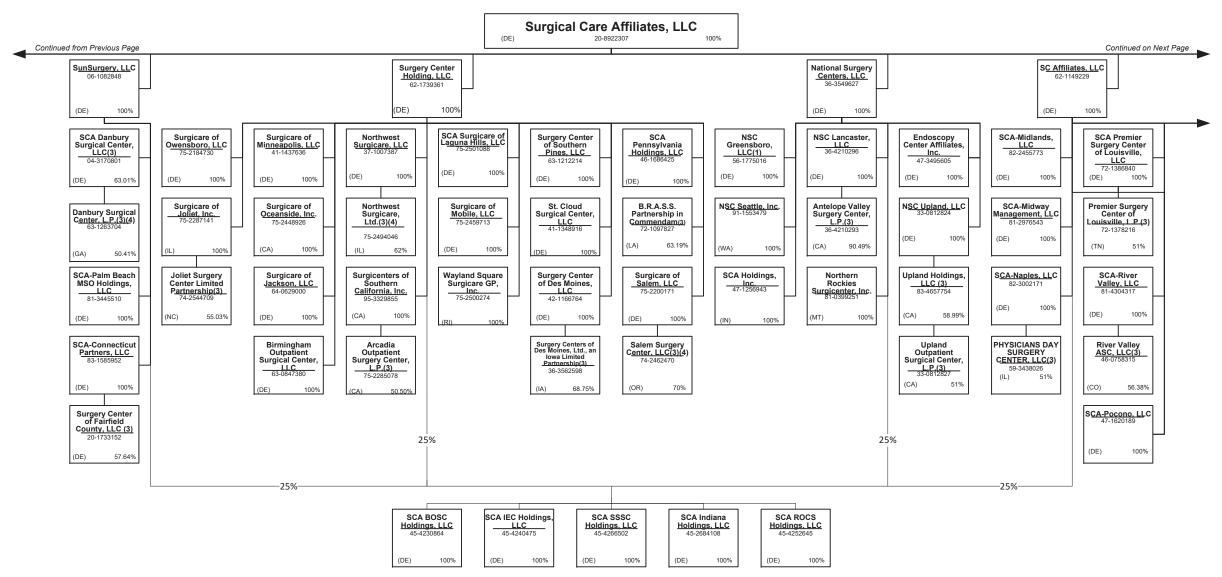


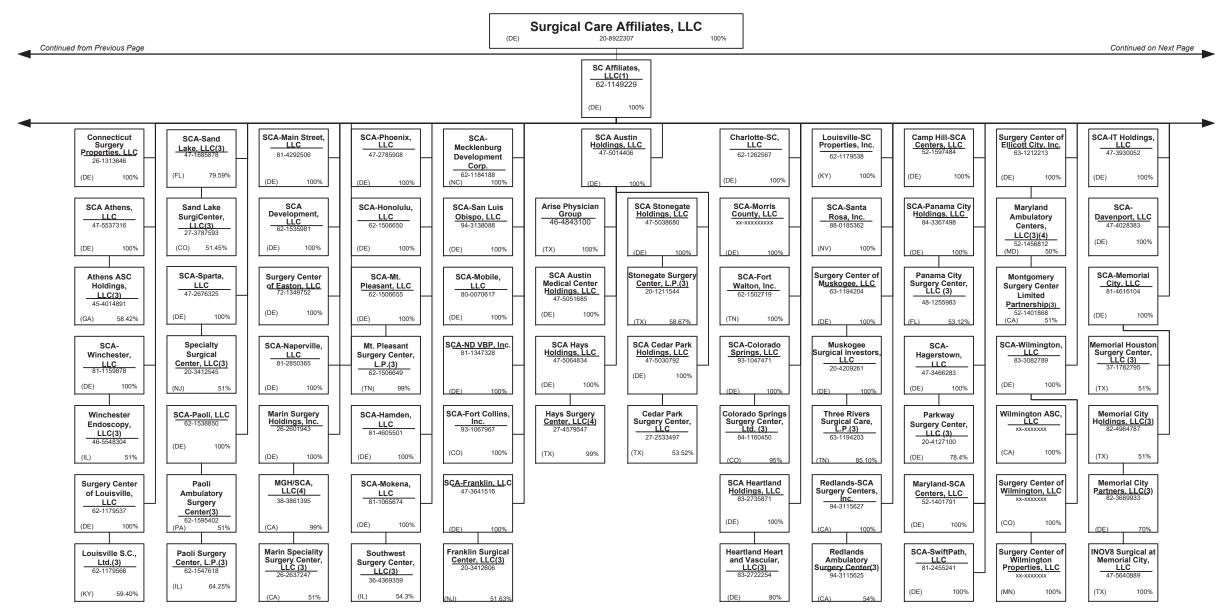


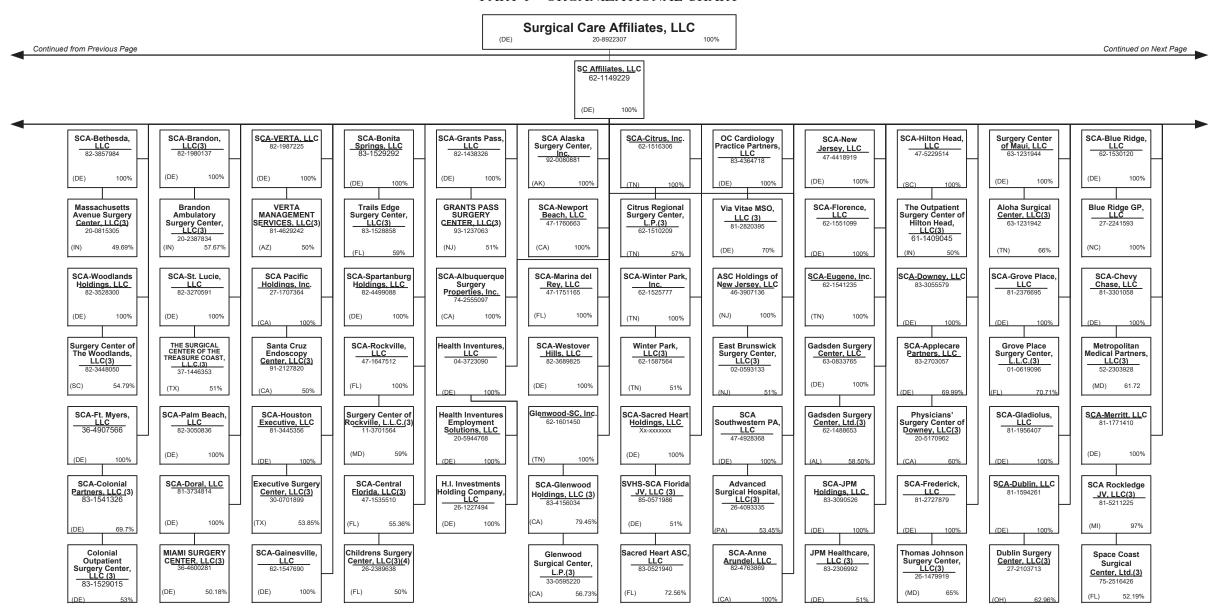
(CA)

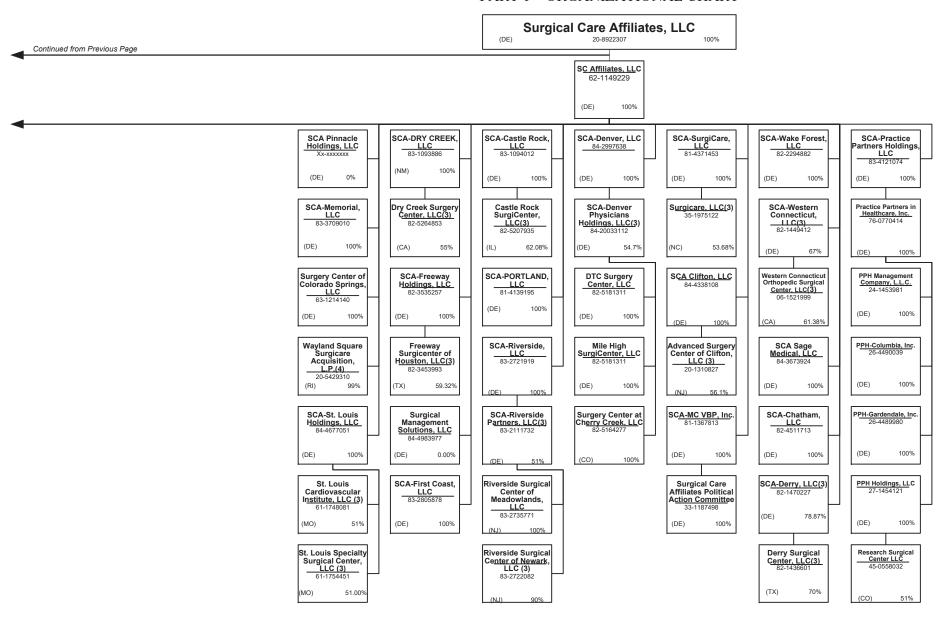
SCHEDULE Y – INFORMATION CONCERNING ACTIVITIES OF INSURER MEMBERS OF A HOLDING COMPANY GROUP











PART 1 – ORGANIZATIONAL CHART

Minority Held or Physician Owned Entities

Entity	FEIN	Juris.	Entity	FEIN	Juris
4C Medical Group, PLC	45-2402948	AZ	Everett Physicians, Inc. P.S.	81-1625636	W
4C MHT, LLC	35-2564092	AZ	First Hill Surgery Center, LLC	47-2066485	W
A.G. Dikengil, Inc.	22-3149900	NJ	Florence Surgery Center, L.P.	62-1551098	TN
Alaska Spine Center, LLC	92-0175856	AK	Fort Worth Endoscopy Centers, LLC	77-0368346	TX
Alaska Surgery Center, Limited Partnership	93-0982396	AK	Gladiolus Surgery Center, LLC	65-1025514	FL
Anne Arundel-SCA Holdings, LLC	82-5124069	MD	Greater Phoenix Collaborative Care, P.C.	27-2337725	AZ
Anne Arundel-SCA Surgicenter, LLC	82-4763728	MD	Greensboro Specialty Surgery Center, LLC	36-4053840	NO
AppleCare Hospitalists Medical Group, Inc.	14-1890491	CA	Grossmont Surgery Center, L.P.	33-0749339	CA
AppleCare Medical ACO, LLC	45-2852872	CA	Grossmont Surgery Center, L.P.	33-0749339	CA
AppleCare Medical Group St. Francis, Inc.	33-0845269	CA	HealthCare Partners Affiliates Medical Group	95-4526112	CA
AppleCare Medical Group, Inc.	33-0898174	CA	HealthCare Partners ASC-HB, LLC	26-4247365	CA
ARTA Health Network, P.C.	46-1772418	CA	HealthCare Partners ASC-LB, LLC	95-4628842	CA
ARTA Western California, Inc.	33-0658815	CA	HealthCare Partners Associates Medical Group, P.C.	45-5273760	CA
Aspectus, Inc.	04-3403101	MA	HealthCare Partners Medical Group, P.C.	95-4340584	CA
Beach Surgical Holdings II LLC	47-2083076	CA	HealthEast Surgery Center-Maplewood, LLC	20-3349887	M
Better Health Value Network, LLC	47-4349079	WA	Hemonefro - Hemodiálise e Nefrologia Ltda		BR
Bexar Imaging Center, LLC	22-3858211	TX	HFHS-SCA Holdings, LLC	46-5291602	M
Birmingham Outpatient Surgery Center, Ltd., an Alabama Limited Partnership	63-0984076	AL	Homecare Dimensions of Florida, Inc.		TX
Blue Ridge Day Surgery Center, L.P.	62-1530122	TN	Homecare Dimensions, Inc.		D
Blue Ridge Properties, LLC	37-1945431	DE	IN Style OPTICAL, LLC	27-3296953	MA
Boca Raton Outpatient Surgery & Laser Center, Ltd.	65-0241934	FL	Inland Faculty Medical Group, Inc.	33-0618077	CA
California Spring Holdings, PC	81-0881243	CA	Inspiris Medical Services of New Jersey, P.C.	45-2563134	NJ
Camp Hill Ambulatory Centers	52-1597478	PA	INSPIRIS of Michigan Medical Services, P.C.	27-1561674	M
CCEC Anesthesia Management, LLC	82-1715584	TX	INSPIRIS of New York Medical Services, P.C.	13-4168739	NY
Centers for Family Medicine, GP	33-0483510	CA	INSPIRIS of Pennsylvania Medical Services, P.C.	26-2895670	PA
Charleston Surgery Center Limited Partnership	58-1709761	SC	Lexington Surgery Center, Ltd.	61-1028180	KY
Charlotte Surgery Center, LLC	56-1449531	NC	LGH-A/GOLF ASTC, L.L.C.	36-3468942	11.
Chatham Orthopaedic ASC, LLC	82-4075002	GA	Liberty Anesthesia Services, LLC	81-4465348	11
Cleburne Surgical Center, LLC	20-3742012	TX	Loyola Ambulatory Surgery Center at Oakbrook, L.P.	36-4119522	IL
Clinton Partners, LLC	20-2236024	MI	March Holdings, Inc.	20-2880404	CA
Corpus Christi Endoscopy Center, L.L.P.	20-2595593	TX	March Vision Care Group, Incorporated	95-4874334	CA
David Moen, M.D. P.C.	81-5101448	NY	March Vision Care IPA, Inc.	27-3115058	NY
David R. Ferrell, M.D., P.C.	45-2380022	NV	March Vision Care, Inc.	20-3042852	CA
Day-OP Center Of Long Island Inc.	11-2811353	NY	MAT-RX DEVELOPMENT, L.L.C.	43-1967820	TX
Denton Endoscopy Surgery Center, LLC		TX	McKenzie Surgery Center, L.P.	62-1600267	TN
Denton Surgery Center, LLC	47-0926556	TX	ME Urgent Care Nebraska, Inc.	81-0936574	NE
Durable Medical Equipment, Inc.	04-3106404	MA	MedExpress Primary Care Arizona, P.C.	81-4550969	AZ
Empire Physicians' Medical Group, Inc.	33-0181426	CA	MedExpress Primary Care Kansas, P.A.	81-4605885	K

PART 1 – ORGANIZATIONAL CHART

Minority Held or Physician Owned Entities

Entity	FEIN	Juris.	Entity	FEIN	Juris
MedExpress Primary Care Maryland, P.C.	82-3384324	MD	MedExpress Urgent Care, P.S.C Kentucky	83-1565124	KY
MedExpress Primary Care Massachusetts, P.C.	82-1096099	MA	MedExpress, Inc. – Delaware	45-5436856	DE
MedExpress Primary Care Minnesota P.C.	81-4396738	MN	Memorial Healthcare IPA, GP	95-4688463	CA
MedExpress Primary Care Oklahoma, P.C.	83-1077265	OK	MHCH, Inc.	80-0507474	CA
MedExpress Primary Care South Carolina, P.C.	83-0764858	SC	Midlands Orthopaedics Surgery Center, LLC	20-3345412	SC
MedExpress Primary Care Texas, P.A.	84-2500750	TX	Mobile Medical Services, P.C.	30-0445773	N
MedExpress Primary Care Virginia, P.C.	82-3395792	VA	Mobile-SC, LTD.	63-0883553	AL
MedExpress Primary Care West Virginia, Inc.	82-4401181	WV	Monarch Health Plan, Inc.	22-3935634	CA
MedExpress Primary Care Wisconsin, S.C.	81-4563448	WI	Monarch HealthCare, A Medical Group, Inc.	33-0587660	CA
MedExpress Urgent Care – New Jersey, P.C.	45-5388778	NJ	Monarch Hospice, LLC	30-0606451	CA
MedExpress Urgent Care - Northern New Jersey PC	83-2089623	NJ	Mosaic Management Services, Inc.	20-5892451	CA
MedExpress Urgent Care Arizona, P.C.	81-4030280	AZ	NAMM Medical Group Holdings, Inc.	56-2627070	CA
MedExpress Urgent Care Arkansas, P.A.	46-4348120	AZ	NAMM MGH, Inc.	61-1627269	CA
MedExpress Urgent Care California, P.C.	82-0930142	CA	Nifty After Fifty/Monarch, LLC	26-2995765	CA
MedExpress Urgent Care Connecticut, P.C.	81-1956812	CT	North Dallas Surgical Center, LLC	27-2248103	Di
MedExpress Urgent Care Idaho, P.C.	82-1135336	ID	Northern Rockies Surgery Center, L.P.	63-1240726	TP
MedExpress Urgent Care Illinois, P.C.	47-4308614	IL	Northridge Medical Group, Inc.	95-4748023	C
MedExpress Urgent Care Iowa, P.C.	81-5353472	IA	NPN IPA Washington, PLLC	61-1855159	W
MedExpress Urgent Care Kansas, P.A.	47-1919283	KS	NSC Greensboro West, LLC	56-1963226	DE
MedExpress Urgent Care Minnesota P.C.	81-1125396	MN	OPHTHALMOLOGY SURGERY CENTER OF DALLAS, LLC	26-1914835	T
MedExpress Urgent Care Missouri P.C.	47-3132625	MO	Optum Clinic, P.A.	75-2778455	T
MedExpress Urgent Care North Carolina, P.C.	81-5138747	NC	Optum Medical Services of California, P.C.	30-0826311	CA
MedExpress Urgent Care Oregon, P.C.	82-1919436	OR	Optum Medical Services of Colorado, P.C.	45-5424191	CC
MedExpress Urgent Care Rhode Island, P.C.	81-5362765	RI	Optum Medical Services, P.C.	45-3866363	N
MedExpress Urgent Care South Carolina, P.C.	81-5380706	SC	OREGON OUTPATIENT SURGERY CENTER, LLC	22-3883387	OF
MedExpress Urgent Care Texas, P.A.	47-5147441	TX	Park Hill Surgery Center, LLC	45-1484375	T
MedExpress Urgent Care Washington, P.C.	82-2443118	WA	Perham Physical Therapy, LTD	20-5608977	M
MedExpress Urgent Care Wisconsin, S.C.	81-4281678	WI	Physician Associates of the Greater San Gabriel Valley, a Medical Group		CA
MedExpress Urgent Care, Inc. – West Virginia	26-4546400	WV	Physician Partners Medical Group, Inc.	30-0516435	CA
MedExpress Urgent Care, P.C Georgia	47-1804667	GA	Physicians Care Network, L.L.C.	91-1822767	W
MedExpress Urgent Care, P.C. – Indiana	90-0929572	IN	Plano de Saúde Ana Costa Ltda.	98-1388873	BR
MedExpress Urgent Care, P.C Maryland	45-3461101	MD	Polyclinic Management Services Company, LLC	46-0508606	W
MedExpress Urgent Care, P.C Massachusetts	47-1857908	MA	Primary Care Associated Medical Group, Inc.	33-0527335	CA
MedExpress Urgent Care, P.C. – Michigan	46-4793937	MI	Prime Community Care, Inc.	30-0516440	CA
MedExpress Urgent Care, P.C. – Oklahoma	47-1824365	OK	ProHEALTH Accountable Care Medical Group, PLLC	45-4469117	N
MedExpress Urgent Care, P.C. – Pennsylvania	26-3750502	PA	ProHEALTH Ambulatory Surgery Center, Inc.	11-3447394	N
MedExpress Urgent Care, P.C. – Tennessee	45-4973138	TN	ProHEALTH Care Associates of New Jersey LLP	47-5656253	N.
MedExpress Urgent Care, P.C Virginia	45-3123110	VA	ProHEALTH Care Associates, L.L.P.	11-3355604	N

PART 1 – ORGANIZATIONAL CHART

Minority Held or Physician Owned Entities

Entity	FEIN	Juris.	Entity	FEIN	Juris
ProHealth Physicians ACO, LLC	45-5470737	CT	Texas Health Flower Mound Orthopedic Surgery Center, LLC	80-0866449	TX
ProHealth Physicians, P.C.	06-1469068	CT	Texas Health Orthopedic Surgery Center Alliance, LLC	81-4977249	TX
ProHEALTH Urgent Care Medicine of New Jersey LLP	47-5661535	NJ	Texas Health Surgery Center Alliance, LLC	82-2296081	TX
ProHEALTH Urgent Care Medicine, PLLC	46-1883579	NY	Texas Health Surgery Center Bedford, LLC	82-1307876	TX
Prospero Health Partners New York, P.C.	82-2400620	NY	Texas Health Surgery Center Las Colinas, LLC	83-0781259	TX
Prospero Health Partners, P.C.	84-3234753	MN	Texas Health Surgery Center Preston Plaza, LLC	20-3991622	TX
Providence & SCA Off-Campus Holdings, LLC	82-3765555	DE	Texas Health Surgery Center Rockwall, LLC	47-4425996	TX
Providence & SCA On-Campus Holdings, LLC	82-3270499	DE	Texas Health Surgery Center Southwest Fort Worth, LLC	84-3814490	TX
Providence & SCA Outreach Markets Holdings, LLC	83-1591205	DE	Texas Health Surgery Center Waxahachie, LLC	83-1464243	TX
PS Center, LLC	90-0876656	CA	Texas Health Surgery Center Willow Park, LLC		TX
Redlands Family Practice Medical Group, Inc.	56-2627067	CA	The Everett Clinic, PLLC	91-0214500	WA
Reliant Medical Group The Endoscopy Center, LLC	20-5251393	MA	The Eye Surgery Center of the Carolinas, L.P.	20-5562797	NC
Reliant Medical Group, Inc.	04-2472266	MA	The Polyclinic, PLLC	91-0369070	WA
Riverside Community Healthplan Medical Group, Inc.	33-0055097	CA	THR-SCA Holdings, LLC	46-1096461	TX
Riverside Electronic Healthcare Resources, Inc.	20-3420379	CA	Trauma Surgery Affiliates, LLC	46-5482620	TX
Riverside Pediatric Group, P.C.	22-3624559	NJ	USMD Diagnostic Services, LLC	27-2803133	TX
Robert B. McBeath, M.D. II, P.C.	86-0857176	NV	USMD of Arlington GP, LLC.	73-1662757	TX
Robert B. McBeath, M.D. III, P.C.	46-2662506	NV	Virtual Therapeutics Corporation		DE
Robert B. McBeath, M.D., Professional Corporation	88-0310956	NV	Walnut Hill Surgery Center, LLC	36-4499777	TX
Sanvello Behavioral Health Services of Texas, P.A.	84-3152209	TX	Waypoint Minnesota PC	46-2854394	MN
Sanvello Behavioral Health Services, P.A.	84-1754732	DE	Waypoint Minnesota Sports PC	46-3949765	MN
SCA Sage Medical MSO, LLC	84-3689385	DE	WellMed Medical Group, P.A.	74-2574229	TX
South Arlington Surgical Providers, LLC	75-2723958	TX	WellMed Network of Florida, Inc.	35-2314192	TX
Southern California Medical Practice Concepts, LLC	30-0743767	CA	WellMed Networks - DFW, Inc.	41-2250215	TX
Spartanburg Surgery Center, LLC	57-0953005	SC	WellMed Networks, Inc.	74-2889447	TX
St. Cloud Outpatient Surgery, Ltd., a Minnesota Limited Partnership	75-2201400	MN	WellMed of Las Cruces, Inc.	92-0183013	TX
Surgery Center at St. Vincent, LLC	81-3129674	OR	West Valley Internal Medicine Associates, L.L.C.	86-0899846	AZ
Surgery Center of Lexington, LLC	62-1179539	DE	West Valley Urgent Care, LLC	86-1029261	AZ
Surgical Eye Experts, LLC	65-1321064	MA	WND Medical, PLLC	45-2158334	TX
Surgicare of Jackson, Ltd., a Mississippi Limited Partnership	75-2162993	MS	XLHome Michigan, P.C.	46-3537245	MI
Surgicare of La Veta, Ltd., a California Limited Partnership	75-2507129	CA	XLHome Northeast, P.C.	45-5530241	NJ
Surgicare of Minneapolis, Ltd., a Minnesota Limited Partnership	41-1624905	MN	XLHome Oklahoma, Inc.	46-2931689	OK
Surgicare of Mobile, Ltd.	75-2459715	AL	XLHome, P.C.	27-3543997	MD
SurgiCenter of San Antonio at Westover Hills, LLC	82-3717201	TX		The second secon	-
Taidene Medical Ltd.	98-1260384	CAN			
Talbert Medical Group, P.C.	93-1172065	CA			
TeamMD Physicians, P.C.	42-1446216	IA			
Texas Health Craig Ranch Surgery Center, LLC	38-3897811	TX			

UnitedHealth Group Incorporated Organizational Chart

As of March 31, 2020

Notes

- (1) Entity is owned in full or in part by a UnitedHealth Group Incorporated friendly physician.
- (2) Control of the Foundation is based on sole membership, not the ownership of voting securities.
- (3) The remaining percentage is owned either by a non-affiliated entity, outside investor(s), former company officer(s), or third party shareholder(s).
- (4) The minority percentage is owned by one or more affiliated UnitedHealth Group Incorporated subsidiaries. Voting rights do vary.
- (5) No information of the other shareholder(s) has been provided
- (6) General partnership interests are held by United HealthCare Services, Inc. (89.77%) and by United HealthCare Services, Inc. also holds 100% of the limited partnership interests. When combining general and limited partner interests, United HealthCare Services, Inc. owns 94.18% and UnitedHealthcare, Inc. owns 5.83%.
- (7) Branch offices in Iraq and Uganda.
- (8) H&W Indemnity (SPC), Ltd. is an exempted segregated portfolio company organized under the laws of the Cayman Islands and holds a Cayman insurance license.
- (9) Registered as a foreign shareholder in Brazil.
- (10) Registered in Nova Scotia and Newfoundland& Labrador.
- (11) Polar II Fundo de Investimento em Participações is a Brazilian private equity investment fund incorporated in the form of a closed-end condominium.
- (12) Branch office located in the United States.
- (13) Entity has a representative office in Beijing, China.
- (14) Registered in the Dubai Silicon Oasis free zone.
- (15) Registered branches in Australia and the UK.
- (16) Registered in the Dubai Healthcare City free zone.

					11 1 1 1 1 1		L OF INSURANC	/L	IOLL	INO COMI ANT	SISILIVI				
1	2	3	4	5	6	7	8	9	10	11	12	13	14	15	16
											Type	If			
											of Control	Control			
											(Ownership,	is		ls an	
						Name of Committee			D-1-4:						
						Name of Securities			Relation-		Board,	Owner-		SCA	
						Exchange		Domi-	ship		Management,	ship		Filing	
		NAIC				if Publicly Traded	Names of	ciliary	to		Attorney-in-Fact,	Provide		Re-	
Group		Company	ID	Federal		(U.S. or	Parent, Subsidiaries	Loca-	Reporting	Directly Controlled by	Influence,	Percen-	Ultimate Controlling	quired?	
Code	Group Name	Code	Number	RSSD	CIK	International)	Or Affiliates	tion	Entity	(Name of Entity/Person)	Other)	tage	Entity(ies)/Person(s)	(Y/N)	*
	-	00000	98-1308130			,	1070715 B.C. Unlimited Liability Company	CAN	NIA	OptumRx Group Holdings, Inc.	Ownership	100,000	UnitedHealth Group Incorporated	,	
		00000	20-2904092				1st Avenue Pharmacy, Inc.	WA	NIA	Genoa Healthcare LLC	Ownership	100.000	UnitedHealth Group Incorporated		
		00000	27-2624551				310 Canyon Medical, LLC	CA	NI A.	Monarch Management Services, Inc.	Ownership	100.000	UnitedHealth Group Incorporated		
		00000	45-2402948				4C Medical Group, PLC	AZ	NI A	Physician(s) owned	Influence	0.000	.UnitedHealth Group Incorporated		Δ
		00000	35-2564092				4C MHT, LLC	AZ	NI A.	Physician(s) owned	Influence	0.000	UnitedHealth Group Incorporated		4
		00000	84-1900997				4C MSO LLC	DE	NIA	Collaborative Care Holdings, LLC	Ownership.	70.000	UnitedHealth Group Incorporated		2
		00000	35-2607738				5995 Minnetonka, LLC	DE	NIA	UnitedHealthcare Insurance Company	Ownership	100.000	UnitedHealth Group Incorporated		······
		00000	22-3149900				A.G. Dikengil, Inc.	NJ	NIA	Physician(s) owned	Influence.	0.000	.UnitedHealth Group Incorporated		4
		00000	27-0515438				ABCO International Holdings, LLC	DE	NIA	The Advisory Board Company	Ownership	100.000	UnitedHealth Group Incorporated		
		00000	74-2819189				Access Administrators, Inc.	TX	NIA	Access HealthSource. Inc.	Ownership	100.000	UnitedHealth Group Incorporated	l	·····
		00000	74-2819189				Access HealthSource Administrators, Inc.	TX	NIA	Access HealthSource, Inc.	Ownership	100.000	UnitedHealth Group Incorporated		
l		00000						TX	NIA					l	·····
			74-2843073 81-4328859				Access HealthSource, Inc.			HealthScope Benefits, Inc.	Ownership	100.000	UnitedHealth Group Incorporated		
		00000					Accurate Advantage, LLC	MO	NI A	Accurate Rx Pharmacy Consulting, LLC	Ownership	100.000	UnitedHealth Group Incorporated		
		00000	26-3329157				Accurate Rx Pharmacy Consulting, LLC	MO	NI A	Diplomat Pharmacy, Inc.	Ownership	100.000	UnitedHealth Group Incorporated		
		00000	41-1913523				ACN Group IPA of New York, Inc.	NY	NI A	OptumHealth Care Solutions, LLC	Ownership	100.000	UnitedHealth Group Incorporated		
		00000	27-0015861				ACN Group of California, Inc.	CA	IA	OptumHealth Care Solutions, LLC	Ownership	100.000	UnitedHealth Group Incorporated		
		00000	98-1446128				Administradora Clínica La Colina S.A.S	COL	NI A	Banmédica Internacional SpA	Ownership	50.000	UnitedHealth Group Incorporated		
		00000	98-1446128				Administradora Clínica La Colina S.A.S	COL	NI A	CDC Holdings Colombia S.A.S.	Ownership	50.000	UnitedHealth Group Incorporated		
		00000	98-1446125				Administradora Country S.A	COL	NI A	Banmédica Internacional SpA	Ownership	50.000	UnitedHealth Group Incorporated		
		00000	98-1446125				Administradora Country S.A.	COL	NI A	CDC Holdings Colombia S.A.S.	Ownership	50.000	UnitedHealth Group Incorporated		
		00000	98-1451601				Administradora Médica Centromed S.A	CHL	NI A	Vida Integra S.A	Ownership	74.500	.UnitedHealth Group Incorporated		2
		00000	20-2598653				Advanced Pharma, Inc.	TX	NI A	Apothecary Holdings, Inc.	Ownership	100.000	UnitedHealth Group Incorporated		
		00000	20-1310827				Advanced Surgery Center of Clifton, LLC	NJ	NI A	SCA Clifton, LLC	Ownership	56.100	.UnitedHealth Group Incorporated		2
		00000	26-4093335				Advanced Surgical Hospital, LLC	PA	NI A	SCA Southwestern PA, LLC	Ownership	53.450	UnitedHealth Group Incorporated		2
		00000	74-2642393				Advantage Care Network, Inc.	DE	NI A	Access HealthSource, Inc.	Ownership	100.000	UnitedHealth Group Incorporated		
							Advocate Condell Ambulatory Surgery Center,			·	·		· · ·		
		00000	47-5337115				LLC	IL	NI A	Advocate-SCA Partners, LLC	Ownership.	59.645	UnitedHealth Group Incorporated		2
							Advocate Sherman Ambulatory Surgery Center,								
		00000	82-3113379				LLC	IL	NI A	Advocate-SCA Partners, LLC	Ownership	100.000	UnitedHealth Group Incorporated		
			02 01.00.0				Advocate Southwest Ambulatory Surgery Center,			The state of the s			on tours are appropriated		
		00000	36-4437931				L.L.C.	IL	NI A	Advocate-SCA Partners, LLC	Ownership	53.500	UnitedHealth Group Incorporated		2
		00000	47-4012497				Advocate-SCA Partners, LLC	DE	NIA	SCA-III inois, LLC	Ownership	51.000	UnitedHealth Group Incorporated		2
							, area of the thoro, 220			Amil Assistência Médica Internacional S.A.			on tourout a sup montpolated		·
		00000					Aeromil Táxi Aéreo Ltda.	BRA	NIA	Amili Assistancia modica internacional c.A.	Ownership	100.000	UnitedHealth Group Incorporated		
		00000	26-1777941				Affinity Biotech, Inc.	TX	NIA	Diplomat Pharmacy, Inc.	Ownership	100.000	UnitedHealth Group Incorporated		İ
		00000	45-4171713				AHN Accountable Care Organization, LLC	IN	NIA	American Health Network of Indiana, LLC	Ownership	100.000	UnitedHealth Group Incorporated		
		00000	35-2109566				AHN Central Services, LLC	IN	NIA	AHN Target Holdings, LLC	Ownership.	100.000	UnitedHealth Group Incorporated		
		00000	35-2582899				AHN Target Holdings, LLC	DE	NI A	Collaborative Care Holdings, LLC	Ownership		UnitedHealth Group Incorporated		2
		00000	00-2002099				nin iarget norunigs, LLC	uC	INI A	Alaska Surgery Center, Limited Partnership	Owner Strip		John teanearth droup incorporated		
		00000	92-0175856				Alaska Caina Cantan IIC	AK	NIA	Alaska surgery center, Limited Partnership	Influence.	0.000	United to the Cray Incompany		_
							Alaska Spine Center, LLC			COA Alaska Curanu Continuita		0.000	UnitedHealth Group Incorporated	l	5
		00000	93-0982396				Alaska Surgery Center, Limited Partnership	AK	NIA	SCA Alaska Surgery Center, Inc.	Influence	40.462	UnitedHealth Group Incorporated		5
0707	In the allegate to the control of th	00000	98-1447435				Aliansalud Entidad Promotora de Salud S.A	COL	IA	Banmédica S.A.	Ownership		UnitedHealth Group Incorporated	l	1
0707	UnitedHealth Group Incorporated	82406	35-1665915				All Savers Insurance Company	IN	IA	Golden Rule Financial Corporation	Ownership	100.000	UnitedHealth Group Incorporated		
0707		70.100	05 4744500				All Savers Life Insurance Company of	٥.	, .	0.11 81 51 17 0 11		400 000			
0707	UnitedHealth Group Incorporated	73130	35-1744596				California	CA	IA	Golden Rule Financial Corporation	Ownership	100.000	UnitedHealth Group Incorporated		
		00000	27-1367127				Alliance Surgical Center, LLC	FL	NI A	SCA-Alliance, LLC	Ownership	51.290	UnitedHealth Group Incorporated		2
		00000	63-1231942				Aloha Surgical Center, LLC	TN	NI A	Surgery Center of Maui, LLC	Ownership	74.000	UnitedHealth Group Incorporated		2
		00000	65-1095227				Ambient Healthcare, Inc.	FL	NI A	Ambient Holdings, Inc.	Ownership	100.000	UnitedHealth Group Incorporated	ļ	ļ
		00000	45-2161438				Ambient Holdings, Inc.	DE	NI A	Optum Infusion Services 500, Inc.	Ownership	100.000	UnitedHealth Group Incorporated		
		1					American Health Network of Indiana Care								
		00000	45-4770582				Organization, LLC	IN	NI A	AHN Target Holdings, LLC	Ownership	100.000	UnitedHealth Group Incorporated		
		00000	35-1930805				American Health Network of Indiana II, LLC	IN	NI A	AHN Target Holdings, LLC	Ownership	100.000	UnitedHealth Group Incorporated		
0707	UnitedHealth Group Incorporated	52623	35-2108729				American Health Network of Indiana, LLC	IN	IA	AHN Target Holdings, LLC	Ownership	100.000	UnitedHealth Group Incorporated	I	L

				PA		A - DE I AI	L OF INSURANC		JOLL	HING COMPANT	SISIEIVI				
1	2	3	4	5	6	7	8	9	10	11	12	13	14	15	16
											Type	If		,	
											of Control	Control		,	
											(Ownership,	is		ls an	
						Name of Securities			Relation-		Board,			SCA	
								D:				Owner-		Filing	
						Exchange		Domi-	ship		Management,	ship		5	
_		NAIC				if Publicly Traded	Names of	ciliary	to		Attorney-in-Fact,	Provide		Re-	
Group		Company	ID	Federal		(U.S. or	Parent, Subsidiaries	Loca-	Reporting	Directly Controlled by	Influence,	Percen-	Ultimate Controlling	quired?	
Code	Group Name	Code	Number	RSSD	CIK	International)	Or Affiliates	tion	Entity	(Name of Entity/Person)	Other)	tage	Entity(ies)/Person(s)	(Y/N)	*
							American Health Network of Ohio Care								
		00000	45-4132160				Organization, LLC	H	NI A	AHN Target Holdings, LLC	Ownership	100.000	UnitedHealth Group Incorporated		
		00000	31-1424956				American Health Network of Ohio II, LLC	H	NI A	AHN Target Holdings, LLC	Ownership	100.000	UnitedHealth Group Incorporated		
		00000	31-1424957				American Health Network of Ohio, LLC	OH	NI A	AHN Target Holdings, LLC	Ownership	100.000	_UnitedHealth Group Incorporated		
		00000	04-3041221				American Homecare Federation, Inc.	CT	NI A	Diplomat Pharmacy, Inc.	Ownership	100.000	UnitedHealth Group Incorporated	.	
		00000	54-1743136				AmeriChoice Corporation	DE	NI A	UnitedHealth Group Incorporated	Ownership	100.000	_UnitedHealth Group Incorporated		
0707	UnitedHealth Group Incorporated	95497	22-3368602				AmeriChoice of New Jersey, Inc.	NJ	IA	AmeriChoice Corporation	Ownership	100.000	UnitedHealth Group Incorporated	.	-
		00000	98-1108620				Amico Saúde Ltda.	BRA	NI A	Santa Helena Assistência Médica S.A	Ownership	99.035	.UnitedHealth Group Incorporated		
										Cemed Care — Empresa de Atendimento Clínic	·				
		00000	98-1108620				Amico Saúde Ltda.	BRA	NI A	Geral Ltda.	Ownership	0.965	UnitedHealth Group Incorporated		·
								pr :	l	Polar II Fundo de Investimento em	L	as:		1	
		00000					Amil Assistência Médica Internacional S.A	BRA	IIA	Participações Multiestrategia	Ownership	92.374	UnitedHealth Group Incorporated		·
		00000					Amil Assistência Médica Internacional S.A	BRA	IA	UHG Brasil Participações S.A.	Ownership	7.626	UnitedHealth Group Incorporated	.	-
										Amil Assistência Médica Internacional S.A.					
		00000	98-1138212				AMIL International S.á.r.I.	LUX	NI A		Ownership	100.000	UnitedHealth Group Incorporated	.	-
										Pacífico S.A. Entidad Prestadora de Salud				,	
		00000	98-1454564				Análisis Clínicos ML S.A.C.	PER	NI A	EPS	Ownership	100.000	UnitedHealth Group Incorporated	.	
							Angiografia e Hemodinâmica Madre Theodora			Esho — Empresa de Serviços Hospitalares				,	_
		00000					Ltda.	BRA	NI A	S.A	Ownership	50.000	UnitedHealth Group Incorporated		2
		00000	82-5124069				Anne Arundel-SCA Holdings, LLC	MD	NI A	SCA-Anne Arundel, LLC	Influence	33.340	UnitedHealth Group Incorporated		5
		00000	82-4763728				Anne Arundel-SCA Surgicenter, LLC	MD	NI A	Anne Arundel-SCA Holdings, LLC	Influence	66.760	UnitedHealth Group Incorporated		5
		00000	36-4210293				Antelope Valley Surgery Center, L.P.	CA	NI A	NSC Lancaster, LLC	Ownership	90.490	UnitedHealth Group Incorporated		2
		00000	26-3913051				Apothecary Holdings, Inc.	DE	NI A	OptumRx Holdings, LLC	Ownership	100.000	UnitedHealth Group Incorporated		
		00000	86-0960334				Apothecary Shop of Phoenix, Inc.	AZ	NIA	Apothecary Holdings, Inc.	Ownership	100.000	UnitedHealth Group Incorporated		······
		00000 00000	. 14-1890491 45-2852872				AppleCare Hospitalists Medical Group, Inc AppleCare Medical ACO, LLC	CA	NI A NI A	Physician(s) ownedPhysician(s) owned	InfluenceInfluence	0.000 0.000	UnitedHealth Group Incorporated		4
		00000	33-0845269					CA	NIA		Influence	0.000	UnitedHealth Group Incorporated		44
		00000	33-0845269				AppleCare Medical Group St. Francis, Inc AppleCare Medical Group, Inc	CA	NIA	Physician(s) ownedPhysician(s) owned	Influence	0.000	.UnitedHealth Group Incorporated UnitedHealth Group Incorporated		4
			27-2068687				AppleCare Medical Management, LLC	DE	NIA	Collaborative Care Holdings, LLC	Ownership	100.000	UnitedHealth Group Incorporated		4
		00000	21-2000001				APS — Assistência Personalizada à Saúde Ltda	UE	NI A	Corraborative care nordings, LLC	owner strip		John tedhearth Group Incorporated		
		00000					APS — ASSISTENCIA PERSONATIZADA A SAUDE LIDA		1.4	Santa Helena Assistência Médica S.A.	Ownership	100.000	United to 1th Crays Incorporated	,	
		00000					APS — Assistência Personalizada à Saúde Ltda	DHA	IA	Amil Assistência Médica Internacional S.A.	owner strip		UnitedHealth Group Incorporated		
		00000					AFS - ASSISTENCIA FEISUNATIZADA A SAUDE ETDA	BRA	IA	Alli i Assistencia medica internacional S.A.	Ownership	0.000	UnitedHealth Group Incorporated	,	
		00000	98-1399975				Aquitania Chilean Holding SpA	CHL	NIA	Bordeaux UK Holdings II Limited	Owner ship	100.000	UnitedHealth Group Incorporated		
		00000	75-2285078				Arcadia Outpatient Surgery Center, L.P.	CA	NIA	Surgicenters of Southern California, Inc.	Ownership	50.500	UnitedHealth Group Incorporated		22
		00000	46-4843100				Arise Physician Group	TX	NIA	SCA Austin Holdings, LLC	Ownership	100.000	UnitedHealth Group Incorporated		·····
		00000	86-0813232				Arizona Physicians IPA, Inc.	AZ	IA	UnitedHealthcare, Inc.	Ownership	100.000	UnitedHealth Group Incorporated		1
		00000	75-2055800				Arlington Surgery Center, LLC	TX	NIA	THR-SCA Holdings, LLC	Ownership	0.000	UnitedHealth Group Incorporated		2
		00000	46-1772418				ARTA Health Network, P.C.	CA	NIA	Physician(s) owned	Influence	0.000	UnitedHealth Group Incorporated		4
		00000	33-0658815				ARTA Western California, Inc.	CA	NIA	Physician(s) owned	Influence	0.000	UnitedHealth Group Incorporated		4
		00000	46-3907136				ASC Holdings of New Jersey, LLC	NJ	NIA	SC Affiliates, LLC	Ownership.	100.000	UnitedHealth Group Incorporated		· · · · · · · · · · · · · · · · · · ·
		00000	95-4348431				ASC Network, LLC	DE	NIA	Surgical Care Affiliates, LLC	Ownership	100.000	UnitedHealth Group Incorporated		1
		00000	90-0369702				ASI Global, LLC	TX	NIA	FrontierMEDEX. Inc.	Ownership	100.000	UnitedHealth Group Incorporated		1
		00000	04-3403101				Aspectus, Inc.	MA	NI A	Physician(s) owned	Influence	0.000	UnitedHealth Group Incorporated		4
		00000	26-3878957				AssuranceRx, LLC	AL	NIA	Optum Pharmacy 705, LLC	Ownership.	100.000	UnitedHealth Group Incorporated		· · · · · · · · · · · · · · · · · · ·
		00000	45-4014891				Athens ASC Holdings, LLC	GA	NIA	SCA Athens. LLC	Ownership	58.420	UnitedHealth Group Incorporated		2
		00000	20-1956545				At-Home IV Infusion Professional, Inc.	MD	NI A	Diplomat Pharmacy, Inc.	Ownership	100.000	UnitedHealth Group Incorporated		1
		00000	47-0990056				Audax Health Solutions, LLC	DE	NIA	Rally Health, Inc.	Ownership	100.000	UnitedHealth Group Incorporated		1
		00000	58-2028767				Austin Center for Outpatient Surgery, L.P	GA	NI A	SHC Austin. Inc.	Ownership.	54.000	UnitedHealth Group Incorporated		22
		00000	27-2869469				Avella of Austin, Inc.	AZ	NI A	Apothecary Holdings, Inc.	Ownership	100.000	UnitedHealth Group Incorporated		1
		00000	14-1971726				Avella of Columbus, Inc.	AZ	NI A	Apothecary Holdings, Inc.	Ownership	100.000	UnitedHealth Group Incorporated		1
		00000	13-4318552				Avella of Deer Valley, Inc.	AZ	NIA	Apothecary Holdings, Inc.	Ownership	100.000	UnitedHealth Group Incorporated		1
		00000	45-5239373				Avella of Denver, Inc.	AZ	NI A	Apothecary Holdings, Inc.	Ownership	100.000	UnitedHealth Group Incorporated		
		00000	86-1044713				Avella of Gilbert, Inc.	AZ	NI A	Apothecary Holdings, Inc.	Ownership.	100.000	UnitedHealth Group Incorporated		1
			100 10171 10				vi viibvit, iiiv			I po modul j nordingo, mo.			- con tour out the droup intour por a tou		

				PA		A - DE I AI	L OF INSURANC	/C	JOLL	HING COMPAINT	3131EW				
1	2	3	4	5	6	7	8	9	10	11	12	13	14	15	16
-	-	-	-		-			-			Type	lf			, ' '
											of Control	Control			, ,
											(Ownership,	is		ls an	, ,
						Name of Securities			Relation-		Board,	Owner-		SCA	, l
						Exchange		Domi-	ship		Management,	ship		Filina	, ,
		NAIC				if Publicly Traded	Names of	ciliary	to		Attorney-in-Fact,	Provide		Re-	, l
Group		Company	ID	Federal		(U.S. or	Parent, Subsidiaries	Loca-	Reporting	Directly Controlled by	Influence,	Percen-	Ultimate Controlling	quired?	, l
Code	Group Name	Code	Number	RSSD	CIK	International)	Or Affiliates	tion	Entity	(Name of Entity/Person)	Other)	tage	Entity(ies)/Person(s)	(Y/N)	*
Code	Group Name	00000	26-4241458	NOOD	OIIX	international)	Avella of Las Vegas II, Inc.	AZ	NIA	Apothecary Holdings, Inc.	Ownership	100.000	UnitedHealth Group Incorporated	(1/14)	$\overline{}$
		00000	46-0609947				Avella of Orlando, Inc.	AZ	NIA	Apothecary Holdings, Inc.	Ownership	100.000	UnitedHealth Group Incorporated		
		00000	26-0583808				Avella of Phoenix III, Inc.	AZ	NIA	Apothecary Holdings, Inc.	Ownership	100.000	UnitedHealth Group Incorporated		
		00000	27-0121303				Avella of Sacramento, Inc.	CA	NI A	Apothecary Holdings, Inc.	Ownership.	100.000	UnitedHealth Group Incorporated		
		00000	86-0819588				Avella of Scottsdale, Inc.	AZ	NI A	Apothecary Holdings, Inc.	Ownership	100.000	UnitedHealth Group Incorporated		
		00000	27-1688911				Avella of St. Louis, Inc.	AZ	NI A	Apothecary Holdings, Inc.	Ownership	100.000	UnitedHealth Group Incorporated		,l
		00000	36-4435924				Avella of Tampa, LLC	FL	NI A	Apothecary Holdings, Inc.	Ownership	100.000	UnitedHealth Group Incorporated		
		00000	20-3253658				Avella of Tucson II, Inc.	AZ	NI A	Apothecary Holdings, Inc.	Ownership	100.000	UnitedHealth Group Incorporated		·
		00000	86-1044712				Avella of Tucson, Inc.	AZ	NIA	Apothecary Holdings, Inc.	Ownership	100.000	UnitedHealth Group Incorporated		
		00000	35-2563332				Avella Patient Access Program, Inc.	AZ DE	NIA	Apothecary Holdings, Inc.	Ownership	100.000	UnitedHealth Group Incorporated		·
		00000	20-4057813 30-0842394				Aveta IncAxelaCare Intermediate Holdings, LLC	DE	NIA	Collaborative Care Holdings, LLC	Ownership	100.000	UnitedHealth Group Incorporated UnitedHealth Group Incorporated		
		00000	61-1708598				AxelaCare LLC	DE	NIA	AxelaCare Intermediate Holdings, LLC	Ownership	100.000	UnitedHealth Group Incorporated		
		00000	72-1097827				B.R.A.S.S. Partnership in Commendam	LA	NIA	Surgery Center Holding, LLC	Ownership	67.940	UnitedHealth Group Incorporated		2
		00000	98-1462787				Banmédica Colombia SpA	COL	NIA	Banmédica Internacional SpA	Ownership	100.000	UnitedHealth Group Incorporated		
		00000	98-1444151				Banmédica Internacional SpA	CHL	NI A	Banmédica S.A.	Ownership.	99.000	UnitedHealth Group Incorporated		,
		00000	98-1444151				Banmédica Internacional SpA	CHL	NI A	Saden S.A.	Ownership	1.000	UnitedHealth Group Incorporated		
		00000	98-1444127				Banmédica S.A.	CHL	NI A	Bordeaux Holding SpA	Ownership	98.229	UnitedHealth Group Incorporated		2
		00000	47-2083076				Beach Surgical Holdings II LLC	CA	NI A	SCA Surgicare of Laguna Hills, LLC	Influence	49.000	UnitedHealth Group Incorporated		5
		00000	47-4504390				Beach Surgical Holdings III, LLC	CA	NIA	Surgicare of La Veta, Inc.	Ownership	63.870	UnitedHealth Group Incorporated		2
		00000	88-0267857				Behavioral Healthcare Options, Inc.	NV	NI A	Sierra Health Services, Inc	Ownership	100.000	UnitedHealth Group Incorporated		il
							Benefit Administration for the Self Employed,								, , ,
		00000	42-1485537 46-1134506				L.L.C. Benefitter Insurance Solutions. Inc.	IA DE	NIA	HealthMarkets, LLC	Ownership	80.000	UnitedHealth Group Incorporated		2
		00000	47-4349079			***************************************	Better Health Value Network, LLC	WA	NIA NIA	HealthMarkets Insurance Agency, Inc The Polyclinic, PLLC	Influence	60.000	UnitedHealth Group Incorporated UnitedHealth Group Incorporated		5
		00000	22-3858211				Bexar Imaging Center, LLC	TX	NIA	Physician(s) owned	Influence	0.000	UnitedHealth Group Incorporated		4
		00000	01-0808529				BioRx. LLC	DE	NIA	Diplomat Blocker, Inc.	Ownership	100.000	UnitedHealth Group Incorporated		
							Birmingham Outpatient Surgery Center, Ltd.,			Birmingham Outpatient Surgical Center, LLC			om tou our til droup moorporatou		,
		00000	63-0984076				an Alabama Limited Partnership	AL	NI A	, , , , , , , , , , , , , , , , , , , ,	Ownership	30.220	UnitedHealth Group Incorporated		5
		00000	63-0847380				Birmingham Outpatient Surgical Center, LLC	DE	NI A	Surgery Center Holding, LLC	Ownership	100.000	UnitedHealth Group Incorporated		اــــا
		00000	62-1530122				Blue Ridge Day Surgery Center, L.P.	TN	NI A	Blue Ridge GP, LLC	Influence	40.497	UnitedHealth Group Incorporated		5
		00000	27-2241593				Blue Ridge GP, LLC	NC	NI A	SCA-Blue Ridge, LLC	Ownership	100.000	UnitedHealth Group Incorporated		,l
		00000	37-1945431				Blue Ridge Properties, LLC	DE	NI A	Blue Ridge Day Surgery Center, L.P	Influence	100.000	UnitedHealth Group Incorporated		5
		00000	CE 0044004				Boca Raton Outpatient Surgery & Laser Center,	FL	NI A	Owner, Order of Deer Dates In	Latheren	00,000	Ibitadila lab Carre Incoment		, , !
		00000	65-0241934 98-1396690				Ltd	FL BRB	NIA NIA	Surgery Center of Boca Raton, Inc FrontierMEDEX US. Inc.	Influence	30.000	UnitedHealth Group Incorporated UnitedHealth Group Incorporated		b
		00000	98-1396559				Bordeaux (Barbados) Holdings I, SRL	BRB	NIA	Bordeaux (Barbados) Holdings I, SRL	Ownership	100.000	UnitedHealth Group Incorporated		
		00000	98-1403634				Bordeaux (Barbados) Holdings III, SRL	BRB	NIA	Bordeaux (Barbados) Holdings II, SRL	Ownership	100.000	UnitedHealth Group Incorporated		
		00000	98-1398490				Bordeaux Holding SpA	CHL	NIA	Aguitania Chilean Holding SpA	Ownership.	100.000	UnitedHealth Group Incorporated		
		00000	82-3147824				Bordeaux International Holdings, Inc.	DE	NI A	UnitedHealth Group Incorporated	Ownership	100.000	UnitedHealth Group Incorporated		
		00000	98-1390574				Bordeaux UK Holdings I Limited	GBR	NIA	Bordeaux International Holdings, Inc	Ownership	100.000	UnitedHealth Group Incorporated		
		00000	98-1391914				Bordeaux UK Holdings II Limited	GBR	NI A	Bordeaux UK Holdings Limited	Ownership	100.000	UnitedHealth Group Incorporated		اــــا
		00000	98-1389224				Bordeaux UK Holdings III Limited	GBR	NI A	Bordeaux UK Holdings II Limited	Ownership	100.000	UnitedHealth Group Incorporated		
									l	Amil Assistência Médica Internacional S.A.	l				, !
		00000	98-1112673				Bosque Medical Center Ltda.	BRA	NIA		Ownership	82.881	UnitedHealth Group Incorporated		[
		00000	00 1110070				Decris Medical Center 144	DD A	NI A	Esho — Empresa de Serviços Hospitalares	O-manahi -	17 110	Illa i tadila a I the Cuarra I accommendad		, ,
		00000	98-1112673				Bosque Medical Center Ltda.	BRA	NIA	S.ASCA-Brandon, LLC	Ownership	17.119	UnitedHealth Group Incorporated UnitedHealth Group Incorporated		
		00000	90-0884047				Brandon Ambulatory Surgery Center, LLC BriovaRx Infusion Services 102, LLC	FL	NIA	Optum Infusion Services 500. Inc.	Ownership	54.540	UnitedHealth Group Incorporated		2
		00000	57-0861358				BriovaRx Infusion Services 102, LLC	SC	NIA	Ambient Healthcare, Inc.	Ownership	100.000	UnitedHealth Group Incorporated		
		00000	55-0802774				BriovaRx Infusion Services 204, Inc.	FL	NIA	Ambient Healthcare, Inc.	Ownership	100.000	UnitedHealth Group Incorporated		
		00000	55-0802779				BriovaRx Infusion Services 209, Inc.	GA	NI A	Ambient Healthcare, Inc.	Ownership	100.000	UnitedHealth Group Incorporated		
		00000	11-3647935				BriovaRx of Florida, Inc.	DE	NI A	OptumRx PBM of Illinois, Inc.	Ownership	100.000	UnitedHealth Group Incorporated		,
		00000	27-1930321				BriovaRx of Georgia, LLC	AL	NI A	Optum Pharmacy 705, LLC	Ownership.	100.000	UnitedHealth Group Incorporated		لــــا

				PA		A - DE I AI	L OF INSURANC	, C I	JOLL	ING COMPANT	3131EW				
1	2	3	4	5	6	7	8	9	10	11	12	13	14	15	16
											Type	If			
											of Control	Control			
											(Ownership,	is		ls an	
						Name of Securities			Relation-		Board,	Owner-		SCA	
						Exchange		Domi-	ship		Management,	ship		Filing	
		NAIC				if Publicly Traded	Names of	ciliary	to		Attorney-in-Fact,	Provide		Re-	
Group		Company	ID	Federal		(U.S. or	Parent, Subsidiaries	Loca-	Reporting	Directly Controlled by	Influence,	Percen-	Ultimate Controlling	quired?	
Code	Group Name	Code	Number	RSSD	CIK	International)	Or Affiliates	tion	Entity	(Name of Entity/Person)	Other)	tage	Entity(ies)/Person(s)	(Y/N)	*
Couc	Group Hame	00000	46-2790537	TOOD	Oiix	internationary	BriovaRx of Louisiana, L.L.C.	LA	NIA	Optum Pharmacy 705. LLC	Ownership	100.000	UnitedHealth Group Incorporated	(1/14)	+
		00000	01-0516051				Briovanx of Maine, Inc.	ME	NIA	OptumRx PBM of Illinois, Inc.	Ownership	100.000	UnitedHealth Group Incorporated		
		00000	27-3331130				BriovaRx of Massachusetts, LLC	MA	NIA	OptumRx PBM of Illinois, Inc.	Ownership	100.000	UnitedHealth Group Incorporated		
		00000	74-3103518				BriovaRx of New York, Inc.	NY	NI A	Salveo Specialty Pharmacy, Inc.	Ownership	100.000	UnitedHealth Group Incorporated		
		00000	82-4030553				BriovaRx Specialty, LLC	DE	NI A	OptumRx Administrative Services, LLC	Ownership	100.000	UnitedHealth Group Incorporated		
		00000	47-4278378				Cabin Enterprises, LLC	DE	NI A	Cabin Holdings, LLC	Ownership	100.000	UnitedHealth Group Incorporated		
		00000	47-4264867				Cabin Holdings, LLC	DE	NI A	United HealthCare Services, Inc.	Ownership	100.000	UnitedHealth Group Incorporated		
							California Medical Group Insurance Company,							1	
		00000	20-1711131				Risk Retention Group	AZ	NI A	OptumCare Management, LLC	Ownership	67.000	UnitedHealth Group Incorporated		2
		00000	61-1732160				California MedTrans Network IPA LLC	CA	NIA	California MedTrans Network MSO LLC	Ownership	100.000	UnitedHealth Group Incorporated		4
		00000	36-4780748	-			California MedTrans Network MSO LLC	CA	NIA	National MedTrans, LLC	Ownership	100.000	UnitedHealth Group Incorporated	[·
		00000	81-0881243 .52-1597478				California Spring Holdings, PC	CA	NIA NIA	Physician(s) owned Camp Hill-SCA Centers, LLC	Influence		UnitedHealth Group Incorporated UnitedHealth Group Incorporated		4 5
		00000	52-1597478				Camp Hill-SCA Centers, LLC	PA	NIA	SC Affiliates, LLC	Ownership	49.000	UnitedHealth Group Incorporated	1	G
		00000	27-3955254				Capital City Medical Group, L.L.C.	LA	NIA	UnitedHealthcare, Inc.	Ownership	100.000	UnitedHealth Group Incorporated		
		00000	46-1981651				Cardio Management, Inc.	DE	NI A	OrthoNet Holdings, Inc.	Ownership	100.000	UnitedHealth Group Incorporated		1
		00000	20-8375685				Care Improvement Plus Group Management, LLC .	MD	NI A	XLHealth Corporation	Ownership	100.000	UnitedHealth Group Incorporated		
							Care Improvement Plus of Texas Insurance								
0707	UnitedHealth Group Incorporated	12558	45-4976934				Company	TX	IA	XLHealth Corporation	Ownership	100.000	UnitedHealth Group Incorporated		
							Care Improvement Plus South Central Insurance	:		·					
0707	UnitedHealth Group Incorporated	12567	20-3888112				Company	AR	IA	XLHealth Corporation	Ownership	100.000	UnitedHealth Group Incorporated		
							Care Improvement Plus Wisconsin Insurance								
0707	UnitedHealth Group Incorporated	14041	27-5038136				Company	WI	IA	XLHealth Corporation	Ownership	100.000	UnitedHealth Group Incorporated		
		00000	98-1328471				Casa de Saúde Santa Therezinha Ltda	BRA	NI A	Hospital Alvorada de Taguatinga Ltda	Ownership	100.000	UnitedHealth Group Incorporated		
			00 4000474					20.4		Esho — Empresa de Serviços Hospitalares					
		00000	98-1328471				Casa de Saúde Santa Therezinha Ltda.	BRA	NIA	S.A. SCA-Castle Rock, LLC	Ownership	0.000	UnitedHealth Group Incorporated		
		00000	82-5207935 20-5807941				Castle Rock SurgiCenter, LLC	CO DE	NIA	Optum Services, Inc.	Ownership	62.080	UnitedHealth Group Incorporated UnitedHealth Group Incorporated		2
		00000	20-3607941				Catamaran Finance (Ireland) Unlimited Company	UE	NI A	optum services, inc.	Owner Sirrp		Officeunearth Group Theorporated		+
		00000					Catamaran i mance (Trefand) om imited company	IRL	NIA	Catamaran S.á.r.l.	Ownership	100.000	UnitedHealth Group Incorporated		
										UnitedHealthcare International II S.á r.I.	owner strip		on tealearth aroup meorporated		
		00000	98-1069737				Catamaran S.á.r.I.	LUX	NIA		Ownership	100.000	UnitedHealth Group Incorporated		
		00000	82-1715584				CCEC Anesthesia Management, LLC	TX	NI A	Corpus Christi Endoscopy Center, L.L.P	Influence	100.000	UnitedHealth Group Incorporated		5
		00000					CDC Holdings Colombia S.A.S.	COL	NI A	Bordeaux UK Holdings II Limited	Ownership	100.000	UnitedHealth Group Incorporated		
		00000	27-2533497				Cedar Park Surgery Center, LLC	TX	NI A	SCA Cedar Park Holdings, LLC	Ownership	53.520	UnitedHealth Group Incorporated		2
							Cemed Care — Empresa de Atendimento Clínico		1	Amil Assistência Médica Internacional S.A.				1	
		00000	98-1111491				Geral Ltda.	BRA	NI A		Ownership	100.000	UnitedHealth Group Incorporated		·
		00000	00 44440;				Cemed Care — Empresa de Atendimento Clínico	DDA		Esho — Empresa de Serviços Hospitalares		0.000		1	
		00000	98-1111491				Geral Ltda.	BRA	NIA	S.A.	Ownership	0.000	UnitedHealth Group Incorporated		·····
		00000	. 33-0483510 . 98-1448150				Centers for Family Medicine, GP Central de Compras SpA	CA	NIA	Physician(s) ownedInversiones Clínicas Santa María S.A.	Ownership.	0.000	UnitedHealth Group Incorporated UnitedHealth Group Incorporated	1	4
		00000	45-4131797				Central Indiana Care Organization, LLC	IN	NIA	AHN Target Holdings, LLC	Ownership	100.000	UnitedHealth Group Incorporated		
		00000	45-5600514				Central Onio Care Organization, LLC	OH	NIA	AHN Target Holdings, LLC	Ownership	100.000	UnitedHealth Group Incorporated	1	1
		00000	30-1080342				CentrifyHealth, LLC	DE	NIA	UnitedHealth Group Incorporated	Ownership	100.000	UnitedHealth Group Incorporated		
		00000]				CentriHealth Corporation	CAN	NI A	CentrifyHealth, LLC	Ownership	100.000	UnitedHealth Group Incorporated		
		00000	98-1390073				CentriHealth UK Limited	GBR	NI A	CentrifyHealth, LLC	Ownership	100.000	UnitedHealth Group Incorporated		1
							Centro de Entrenamiento en Reanimación y		1	,,				1	
		00000					Prevención Limitada (CERP)	CHL	NI A	Clínica Dávila y Servicios Médicos S.A	Ownership	99.000	UnitedHealth Group Incorporated		l
							Centro de Entrenamiento en Reanimación y							1	
		00000					Prevención Limitada (CERP)	CHL	NI A	Servicios Integrados de Salud Ltda	Ownership	1.000	.UnitedHealth Group Incorporated		l
		00000	98-1450490				Centro de Servicios Banmédica SpA	CHL	NI A	Banmédica S.A.	Ownership	99.900	UnitedHealth Group Incorporated	[·
		00000	98-1450490				Centro de Servicios Banmédica SpA	CHL		Inversiones Clínicas Santa María S.A.	Ownership	0.100	UnitedHealth Group Incorporated		
		00000					Out and Middle of the city of the Control of the Co	DD.	NI A	Esho — Empresa de Serviços Hospitalares	0	100 000	Heiden Heelde Ocean I	1	
		00000					Centro Médico Hospitalar Pitangueiras Ltda	BRA	NI A	S.A	Ownership	100.000	UnitedHealth Group Incorporated	1'	

					M	4 - DE I AI	L OF INSURANC	<u>'</u>	IOLL	ING COMPANT	SISILIVI				
1	2	3	4	5	6	7	8	9	10	11	12	13	14	15	16
											Туре	lf			
											of Control	Control			
											(Ownership,	is		Is an	
						Name of Securities			Relation-		Board,	Owner-		SCA	
						Exchange		Domi-	ship		Management,	ship		Filing	
		NAIC				if Publicly Traded	Names of	ciliary	to		Attorney-in-Fact,	Provide		Re-	
O			ıD	F11			Parent. Subsidiaries			Di			I liking aka O anakan liin n	quired?	
Group	0 11	Company	, ID	Federal	0114	(U.S. or		Loca-	Reporting	Directly Controlled by	Influence,	Percen-	Ultimate Controlling		
Code	Group Name	Code	Number	RSSD	CIK	International)	Or Affiliates	tion	Entity	(Name of Entity/Person)	Other)	tage	Entity(ies)/Person(s)	(Y/N)	
		00000					Centro Médico Hospitalar Pitangueiras Ltda.	BRA	NI A	Hospital Alvorada de Taguatinga Ltda	Ownership	0.000	UnitedHealth Group Incorporated		
										Pacífico S.A. Entidad Prestadora de Salud					
		00000	98-1457197				Centro Médico Odontológico Americano S.A.C.	PER	NI A	EPS	Ownership	80.000	UnitedHealth Group Incorporated		ļ <u>1</u>
		00000	98-1451635				Centromed Quilpué S.A.	CHL	NI A	Administradora Médica Centromed S.A	Ownership	93.450	UnitedHealth Group Incorporated		2
		00000					Centros Médicos y Dentales Multimed Ltda	CHL	NI A	Omesa SpA	Ownership	99.990	UnitedHealth Group Incorporated		
		00000					Centros Médicos y Dentales Multimed Ltda	CHL	NI A	Clínica Dávila y Servicios Médicos S.A	Ownership	0.010	UnitedHealth Group Incorporated		
0707	UnitedHealth Group Incorporated	42765	42-1194107				Centurion Casualty Company	IA	IA	Specialty Benefits, LLC	Ownership	100.000	UnitedHealth Group Incorporated		
		00000	46-1454664				Channel Islands Surgicenter Properties, LLC.	DE	NI A	SCA Holding Company, Inc.	Ownership	62.743	UnitedHealth Group Incorporated		2
		05	F0 470	l			Charleston Surgery Center Limited Partnership			l.,	l				_
		00000	. 58-1709761					SC	NI A	SCA-Charleston, LLC	Influence	22.632	UnitedHealth Group Incorporated		5
		00000	82-3973199				Charleston Surgery Properties, LLC	DE	NI A	SCA-Charleston, LLC	Ownership	50.850	UnitedHealth Group Incorporated		2
		00000	. 56-1449531				Charlotte Surgery Center, LLC	NC	NI A	Charlotte-SC, LLC	Influence	16.609	UnitedHealth Group Incorporated		5
		00000	62-1262567				Charlotte-SC, LLC	DE	NI A	SC Affiliates, LLC	Ownership	100.000	UnitedHealth Group Incorporated		ļ
		00000	82-4075002				Chatham Orthopaedic ASC, LLC	GA	NI A	SCA-Chatham, LLC	Influence	15.000	UnitedHealth Group Incorporated		5
		00000	26-2389638				Childrens Surgery Center, LLC	FL	NI A	SCA-Central Florida, LLC	Ownership	52.202	UnitedHealth Group Incorporated		2
		00000	98-1093539				ChinaGate (Hong Kong) Limited	CHN	NI A	Optum, Inc.	Ownership	100.000	UnitedHealth Group Incorporated		
		00000	62-1510209				Citrus Regional Surgery Center, L.P.	TN	NI A	SCA-Citrus, Inc.	Ownership	57.000	UnitedHealth Group Incorporated		2
		00000	20-3742012				Cleburne Surgical Center, LLC	TX	NI A	THR-SCA Holdings, LLC	Influence	0.000	UnitedHealth Group Incorporated		5
		00000	98-1459640				Clínica Alameda SpA	CHL	NI A	Vida Integra S.A.	Ownership	99.841	UnitedHealth Group Incorporated		
		00000	98-1459640				Clínica Alameda SpA	CHL	NI A	Saden S.A.	Ownership	0.159	UnitedHealth Group Incorporated		
		00000	98-1443171				Clínica Bío Bío S.A.	CHL	NI A	Inversiones Clínicas Santa María S.A	Ownership	100.000	UnitedHealth Group Incorporated		
		00000	98-1443171				Clínica Bío Bío S.A.	CHL	NI A	Banmédica S.A.	Ownership	0.000	UnitedHealth Group Incorporated		
		00000	98-1442191				Clínica Ciudad del Mar S.A.	CHL	NI A	Inversiones Clínicas Santa María S.A	Ownership	100.000	UnitedHealth Group Incorporated		
		00000	98-1442191				Clínica Ciudad del Mar S.A.	CHL	NI A	Banmédica S.A.	Ownership	0.000	UnitedHealth Group Incorporated		
		00000	98-1446132				Clínica Dávila y Servicios Médicos S.A	CHL	NI A	Banmédica S.A.	Ownership	99.991	UnitedHealth Group Incorporated		
			98-1446132				Clínica Dávila y Servicios Médicos S.A	CHL	NI A	Clínica Santa María S.A.	Ownership	0.009	UnitedHealth Group Incorporated		
		00000					Clínica del Country S.A.	DOL	NI A	Banmédica Internacional SpA	Ownership	50.000	UnitedHealth Group Incorporated		
		00000					Clínica del Country S.A	COL	NI A	CDC Holdings Colombia S.A.S.	Ownership	50.000	UnitedHealth Group Incorporated		
			00 4050007				Clínica Médico Cirúrgica de Santa Tecla, S.A.			. ,		400 000			
		00000	98-1350667					PRT	NI A	Lusíadas, SGPS, S.A.	Ownership	100.000	UnitedHealth Group Incorporated		
										Pacífico S.A. Entidad Prestadora de Salud					
		00000					Clínica San Borja S.A.	PER	NI A	EPS	Ownership	100.000	UnitedHealth Group Incorporated		
										Pacífico S.A. Entidad Prestadora de Salud					
		00000	98-1462343				Clínica San Felipe S.A.	PER	NI A	EPS	Ownership	93.740	UnitedHealth Group Incorporated		ļ1
		05	00 445	l			24 . 24 . 5			Pacífico S.A. Entidad Prestadora de Salud	l	40			
		00000	98-1455936				Clínica Sánchez Ferrer S.A.	PER	NIA	EPS	Ownership	100.000	UnitedHealth Group Incorporated		
		00000	98-1442754				Clínica Santa María S.A.	CHL	NI A	Banmédica S.A.	Ownership	99.433	UnitedHealth Group Incorporated		2
		00000	98-1442745				Clínica Vespucio S.A.	CHL	NI A	Inversiones Clínicas Santa María S.A	Ownership	100.000	UnitedHealth Group Incorporated		
		00000	98-1442745				Clínica Vespucio S.A.	CHL	NI A	Banmédica S.A.	Ownership	0.000	UnitedHealth Group Incorporated		
		00000	46-2879718				Clinical Partners of Colorado Springs, LLC	CO	NI A	OptumCare Colorado, LLC	Ownership	50.000	UnitedHealth Group Incorporated		2
		00000	20-2236024				Clinton Partners, LLC	MI	NI A	HFHS-SCA Holdings, LLC	Influence	51.000	UnitedHealth Group Incorporated		5
		00000	98-1350671				CLISA — Clínica de Santo António, S.A.	PRT	NI A	Lusíadas, SGPS, S.A.	Ownership	100.000	UnitedHealth Group Incorporated	ļ	
		05	00 100====				CMO — Centro Médico de Oftalmologia S/S Ltda.			l., ., . , . ,	L	00			
		00000	98-1337968					BRA	NI A	Hospital Alvorada de Taguatinga Ltda	Ownership	99.000	UnitedHealth Group Incorporated	ļ	
				l			CMO — Centro Médico de Oftalmologia S/S Ltda.			Lotten-Eyes Oftalmologia Clinica e	L				
		00000	98-1337968				010 0 1 1 1 1 1 1 1 1 1 1 1 1 1 1 1 1 1	BRA	NI A	Cirurgica Ltda.	Ownership	1.000	UnitedHealth Group Incorporated		
				l			CMS — Central de Manipulação e Serviços			COI — Clínicas Oncológicas Integradas S.A.	L				
		00000	98-1277015				Farmacêuticos S.A.	BRA	NI A		Ownership	100.000	UnitedHealth Group Incorporated		
										Rocky Mountain Health Maintenance	L				
		00000	71-0873411				CNIC Health Solutions, Inc.	CO	NI A	Organization, Incorporated	Ownership	100.000	UnitedHealth Group Incorporated		
							Coachella Valley Physicians of PrimeCare,			L	L				
		00000	56-2674371				Inc.	CA	NI A	PrimeCare of Riverside, Inc.	Ownership	100.000	UnitedHealth Group Incorporated		
				l			Coalition for Advanced Pharmacy Services,			L	L				
		00000	27-1193028				Inc.	DE	NI A	OptumRx Health Solutions, LLC	Ownership	93.266	UnitedHealth Group Incorporated		

				P P		A - DE I AI	L OF INSURANC	J⊑ I	JOLL	ING COMPANT	SISIEIVI				
1	2	3	4	5	6	7	8	9	10	11	12	13	14	15	16
							-				Type	If			
											of Control	Control			
											(Ownership,	is		ls an	
						Name of Securities			Relation-		Board,	Owner-		SCA	
						Exchange		Domi-	ship		Management,	ship		Filing	
		NAIC				if Publicly Traded	Names of	ciliary	to		Attorney-in-Fact,	Provide		Re-	
Group		Company	ID	Federal		(U.S. or	Parent, Subsidiaries	Loca-	Reporting	Directly Controlled by	Influence,	Percen-	Ultimate Controlling	quired?	
Code	Croun Name			RSSD	CIK	International)	Or Affiliates			(Name of Entity/Person)	Other)		Entity(ies)/Person(s)	(Y/N)	
Code	Group Name	Code	Number	KOOD	CIK	international)	Coalition for Advanced Pharmacy Services,	tion	Entity	(Name of Entity/Person)	Other)	tage	Entity(les)/Person(s)	(Y/N)	
		00000	27-1193028				Inc.	DE	NIA	OptumRx PBM of Maryland, LLC	Ownership	5.341	UnitedHealth Group Incorporated		l .
		00000	21-1193020				Coalition for Advanced Pharmacy Services,	UE	NI A	Optumnx rbm of maryranu, LLC	owner strip	140.0	on teunearth droup incorporated		
		00000	27-1193028				Inc	DE	NIA	Optum Hospice Pharmacy Services, LLC	Ownership	1.277	UnitedHealth Group Incorporated		
			27 1130020				Coalition for Advanced Pharmacy Services,			optum hospice i narmacy ocivices, ELO	Owner strip.		on tearent aroup meorporatea		
		00000	27-1193028				Inc.	DE	NI A	OptumRx Home Delivery of Ohio, LLC	Ownership	0.116	UnitedHealth Group Incorporated		
		00000	33-0714414				Coastal Physicians Management, Inc.	CA	NIA	OptumCare Management, LLC	Ownership	100.000	UnitedHealth Group Incorporated		
							,			Esho — Empresa de Serviços Hospitalares					
<u> </u>		00000	98-1276040				COI — Clínicas Oncológicas Integradas S.A	BRA	NI A	S.A	Ownership	100.000	UnitedHealth Group Incorporated		<u> </u>
		00000	27-2337616				Collaborative Care Holdings, LLC	DE	NI A	OptumHealth Holdings, LLC	Ownership	100.000	UnitedHealth Group Incorporated		
		00000	27-2337487				Collaborative Care Services, Inc.	DE	NI A	Collaborative Care Holdings, LLC	Ownership	100.000	UnitedHealth Group Incorporated		ļl
		00000	45-2614005				Collaborative Realty, LLC	NY	NI A	Collaborative Care Holdings, LLC	Ownership	100.000	UnitedHealth Group Incorporated		
		00000		.			Colmedica Medicina Prepagada S.A.	COL	NI A	Banmédica S.A.	Ownership	76.270	UnitedHealth Group Incorporated		2
		00000					Colmedica Medicina Prepagada S.A	COL	NI A	Constructora Inmobiliaria Magapoq S.A	Ownership	0.000	UnitedHealth Group Incorporated		2
		00000	83-1529015				Colonial Outpatient Surgery Center, LLC	FL	NI A	SCA-Colonial Partners, LLC	Ownership	53.000	UnitedHealth Group Incorporated		2
							Colorado Innovative Physician Solutions, Inc								
		00000	37-1636677					CO	NI A	OptumCare Colorado, LLC	Ownership	100.000	UnitedHealth Group Incorporated		
		00000	84-1160450				Colorado Springs Surgery Center, Ltd	CO	NI A	SCA-Colorado Springs, LLC	Ownership	95.000	UnitedHealth Group Incorporated		2
		00000	11-3647007	-			Comfort Care Transportation LLC	TX	NI A	WellMed Medical Management, Inc.	Ownership	100.000	UnitedHealth Group Incorporated		
		00000	46-3772241				Comfort Infusion, Inc.	AL	NI A	Diplomat Pharmacy, Inc.	Ownership	100.000	UnitedHealth Group Incorporated		
		00000	00 4500470				Connecticut Surgery Center, Limited	от				54 000			
		00000	06-1592173				Partnership	CT	NIA	Connecticut Surgical Center, LLC	Ownership	51.000	UnitedHealth Group Incorporated		2
		00000 00000	26-1313646 06-1156342				Connecticut Surgery Properties, LLC	DE	NI A NI A	Connecticut Surgical Center, LLC Surgical Care Affiliates, LLC	Ownership	100.000 62.250	UnitedHealth Group Incorporated UnitedHealth Group Incorporated		2
		00000	98-1448720				Constructora Inmobiliaria Magapog S.A.	CHL	NIA	Banmédica S.A.	Ownership	99.900	UnitedHealth Group Incorporated		2
		00000	98-1448720				Constructora Inmobiliaria Magapoq S.A	CHL	NIA	Inmobiliaria Apoquindo 3600 Ltda.	Owner ship	0.100	UnitedHealth Group Incorporated		1
		00000	20-0231080				Consumer Wellness Solutions, Inc.	DE	NIA	Optum Services, Inc.	Ownership	100.000	UnitedHealth Group Incorporated		
		00000	83-2599969				Cornell Surgicenter, LLC	OR	NIA	Providence & SCA Off-Campus Holdings, LLC	Ownership	58.344	UnitedHealth Group Incorporated		2
		00000	20-2595593				Corpus Christi Endoscopy Center, L.L.P.	TX	NI A	SCA Pacific Holdings, Inc.	Influence	18.500	UnitedHealth Group Incorporated		5
		00000	20 2000000				Country Scan Ltda.	COL	NIA	Patrimonio Autónomo Nueva Clínica - PANC.	Ownership	51.800	UnitedHealth Group Incorporated		2
		00000	26-0080565				Cypress Care, Inc.	DE	NI A	Healthcare Solutions, Inc.	Ownership.	100.000	UnitedHealth Group Incorporated		
		00000	63-1263704				Danbury Surgical Center, L.P.	GA	NIA	SCA Danbury Surgical Center, LLC	Ownership	50.419	UnitedHealth Group Incorporated		2
		00000	81-5101448				David Moen, M.D. P.C.	NY	NI A	Physician(s) owned	Influence.	0.000	UnitedHealth Group Incorporated		4
		00000	45-2380022				David R. Ferrell, M.D., P.C.	NV	NI A	Physician(s) owned	Influence	0.000	UnitedHealth Group Incorporated		4
		00000	95-2974864				DaVita Magan Management, Inc.	CA	NI A	OptumCare Management, LLC	Ownership	100.000	UnitedHealth Group Incorporated		
		00000	11-2811353				Day-OP Center Of Long Island Inc.	NY	NIA	Physician(s) owned	Influence	0.000	UnitedHealth Group Incorporated		4
		00000	75-2790863				Day-Op Surgery Consulting Company, LLC	DE	NIA	ProHEALTH Medical Management, LLC	Ownership	100.000	UnitedHealth Group Incorporated		
		00000	52-1811176				DBP Services of New York IPA, Inc.	NY	NI A	Dental Benefit Providers, Inc.	Ownership	100.000	UnitedHealth Group Incorporated		
							Dental Benefit Providers of California, Inc.		1						
		00000	52-1452809	-				CA	IA	Dental Benefit Providers, Inc.	Ownership	100.000	UnitedHealth Group Incorporated		ļ
0707	UnitedHealth Group Incorporated	52053	36-4008355				Dental Benefit Providers of Illinois, Inc	IL	IA	Dental Benefit Providers, Inc.	Ownership	100.000	UnitedHealth Group Incorporated		
		00000	41-2014834				Dental Benefit Providers, Inc.	DE	NI A	United HealthCare Services, Inc.	Ownership	100.000	UnitedHealth Group Incorporated		
		00000	47 0000550				Denton Endoscopy Surgery Center, LLC	TX	NIA	THR-SCA Holdings, LLC	Influence	0.000	UnitedHealth Group Incorporated		5
		00000	47-0926556	-			Denton Surgery Center, LLC	TX	NI A	THR-SCA Holdings, LLC	Influence	0.000	UnitedHealth Group Incorporated		5
		00000	82-1436601				Derry Surgical Center, LLC	NH	NIA	SCA-Derry, LLC	Ownership	71.000	UnitedHealth Group Incorporated		2
		00000	98-1460401				Diagnóstico Ecotomográfico Centromed Ltda	CHL	NIA	Administradora Médica Centromed S.A.	Ownership	50.000	UnitedHealth Group Incorporated		2
		00000	98-1460347				Diasnóstico por Imágenes Centromed Ltda	CHL	NIA	Administradora Médica Centromed S.A.	Ownership	93.340	UnitedHealth Group Incorporated		
		00000	98-1460347	-			Diasnóstico por Imágenes Centromed Ltda	CHL	NI A	Centromed Quilpué S.A Esho — Empresa de Serviços Hospitalares	Ownership	6.660	UnitedHealth Group Incorporated		
		00000	98-1285762				Dilab Medicina Nuclear Ltda	BRA	NIA	ESTO — Empresa de Serviços Mospitatares	Ownership	95.000	United Health Group Incorporated		2
		00000 00000	27-4022876	-			Diplomat Blocker, Inc.	DE DE	NIA	Diplomat Pharmacy, Inc.	Ownership	100.000	UnitedHealth Group Incorporated UnitedHealth Group Incorporated		4
		00000	20-8334423				Diplomat Clinical Services, LLC	MI	NIA	Diplomat Pharmacy, Inc.	Ownership	100.000	UnitedHealth Group Incorporated		
		00000	38-3453193				Diplomat Corporate Properties, LLC	MI	NIA	Diplomat Pharmacy, Inc.	Ownership	100.000	UnitedHealth Group Incorporated		
		00000	45-5566673				Diplomat Pharmacy Holdings, Inc.	DE	NIA	Diplomat Pharmacy, Inc.	Ownership	100.000	UnitedHealth Group Incorporated		
		00000	+U-UUUUU1U				preformat inalinacy nordings, inc.	. VE	+	pripromat i marmacy, mic.	. I omingi siti b	100.000	John touricattii uruup Tiicurpurateu		

				PA		A - DE I A	L OF INSURANC	, C I	JOLL	ING COMPANT	SISIEIVI				
1	2	3	4	5	6	7	8	9	10	11	12	13	14	15	16
											Type	If			'
											of Control	Control			'
											(Ownership,	is		ls an	'
						Name of Securities			Relation-		Board,	Owner-		SCA	'
						Exchange		Domi-	ship		Management,	ship		Filing	
		NAIC					Namos of								'
Craun		NAIC	ID	Fadaral		if Publicly Traded	Names of	ciliary	to	Directly Controlled by	Attorney-in-Fact,	Provide	Liltimata Cantrallina	Re-	'
Group	O No	Company		Federal	Olle	(U.S. or	Parent, Subsidiaries	Loca-	Reporting	Directly Controlled by	Influence,	Percen-	Ultimate Controlling	quired?	. '
Code	Group Name	Code	Number	RSSD	CIK	International)	Or Affiliates	tion	Entity	(Name of Entity/Person)	Other)	tage	Entity(ies)/Person(s)	(Y/N)	
		00000	38-2063100				Diplomat Pharmacy, Inc.	MI	NI A	OptumRx Holdings, LLC	Ownership	100.000	UnitedHealth Group Incorporated		!
		00000	00 0570700				Diplomat Specialty Pharmacy Great Lakes	MI	NIA	D: 1 + D: 1	0 1:	400 000			'
		00000	20-8576702				Distribution Center, LLC	MI	NI A	Diplomat Pharmacy, Inc.	Ownership	100.000	UnitedHealth Group Incorporated		
		00000	46-1891272				Diplomat Specialty Pharmacy of Boothwyn, LLC	PA	NIA	Diplomat Specialty Pharmacy of Philadelphia, LLC	Ownership	100.000	UnitedHealth Group Incorporated		'
		00000	20-3855530				Diplomat Specialty Pharmacy of Chicago, LLC .	MI	NIA	Diplomat Pharmacy, Inc.	Ownership.	100.000	UnitedHealth Group Incorporated		
			20-2372657				Diplomat Specialty Pharmacy of Flint, LLC	MI	NIA	Diplomat Pharmacy, Inc.	Ownership	100.000	UnitedHealth Group Incorporated		
		90000	20-2012001				Diplomat Specialty Pharmacy of Ft.	M1		Dipromat i narmacy, inc.	Owner strip	100.000	Jointeurearth Group moorporated		
		00000	26-0146551				Lauderdale, LLC	MI	NI A	Diplomat Pharmacy, Inc.	Ownership	100.000	UnitedHealth Group Incorporated		'
							Diplomat Specialty Pharmacy of Grand Rapids,								
		00000	20-2372751				LLC	MI	NIA	Diplomat Pharmacy, Inc.	Ownership	100.000	UnitedHealth Group Incorporated		1 '
							Diplomat Specialty Pharmacy of Los Angeles								
l		00000	94-3459971	l		l	County, LLC	CA	NI A	Diplomat Pharmacy, Inc.	Ownership	100.000	UnitedHealth Group Incorporated	.	.l'
							Diplomat Specialty Pharmacy of Philadelphia,			,			The state of the s		
		00000	23-3102454				LLC	PA	NI A	Diplomat Pharmacy, Inc.	Ownership	100.000	UnitedHealth Group Incorporated		'
		00000	83-1252892				Diplomat Specialty Pharmacy of Phoenix, LLC.	MI	NI A	Diplomat Pharmacy, Inc.	Ownership	100.000	UnitedHealth Group Incorporated		
							Diplomat Specialty Pharmacy of Southern						·		'
		00000	27-1148085				California, LLC	MI	NI A	Diplomat Pharmacy, Inc.	Ownership	100.000	_UnitedHealth Group Incorporated		
		00000	30-0238641				Distance Learning Network, Inc.	DE	NI A	OptumHealth Holdings, LLC	Ownership	100.000	_ UnitedHealth Group Incorporated	.	'
							-			Pacífico S.A. Entidad Prestadora de Salud					'
		00000					Doctor + S.A.C.	PER	NI A	EPS	Ownership	100.000	UnitedHealth Group Incorporated		!
		00000	82-5264853				Dry Creek Surgery Center, LLC	CO	NI A	SCA-DRY CREEK, LLC	Ownership	55.000	UnitedHealth Group Incorporated		2
		00000	27-2176462				DSP Flint Real Estate, LLC	MI	NI A	Diplomat Pharmacy, Inc.	Ownership	100.000	UnitedHealth Group Incorporated		- '
		00000	27-2499399				DSP-Building C, LLC	MI	NI A	Diplomat Pharmacy, Inc.	Ownership	100.000	_UnitedHealth Group Incorporated		
		00000	82-5181311				DTC Surgery Center, LLC	CO	NI A	SCA-Denver Physicians Holdings, LLC	Ownership	55.000	UnitedHealth Group Incorporated		2
			27-2103713				Dublin Surgery Center, LLC	OH	NI A	SCA-Dublin, LLC	Ownership	58.800	UnitedHealth Group Incorporated		2
		00000					Duncan Printing Services, LLC	SC	NI A	UnitedHealthcare Insurance Company	Ownership	100.000	UnitedHealth Group Incorporated		·'
		00000	04-3106404				Durable Medical Equipment, Inc.	MA	NIA	Reliant Medical Group, Inc.	Influence	100.000	UnitedHealth Group Incorporated		4
		00000	. 59-3625966				DWIC of Tampa Bay, Inc.	FL	NIA	MedExpress Development, LLC	Ownership	100.000	UnitedHealth Group Incorporated		
		00000	59-3705426				E Street Endoscopy, LLC	FL	NIA	West Coast Endoscopy Holdings, LLC	Ownership	51.000	UnitedHealth Group Incorporated		2
		00000	95-4660712 02-0593133				Ear Professionals International Corporation	DE	NI A NI A	Specialty Benefits, LLC	Ownership	100.000 51.000	UnitedHealth Group Incorporated		
		00000	71-0923682				East Brunswick Surgery Center, LLCeCode Solutions. LLC	NJ DE	NIA	ASC Holdings of New Jersey, LLC Surgical Care Affiliates, LLC	Ownership	100.000	UnitedHealth Group Incorporated _UnitedHealth Group Incorporated		2
		00000	84-1162764				Electronic Network Systems, Inc.	DE	NI A	Optum360 Solutions, LLC	Ownership	100.000	UnitedHealth Group Incorporated		
			04-1102/04				LIGGROUNG WELHOLK SYSTEMS, INC.	UC		Amil Assistência Médica Internacional S.A.	owner arriv		on toureatth droup incorporated		
		00000	98-1339173				Elual Participações S.A.	BRA	NIA	ASSISTANCIA MOUTOR TITTOTTIACTURAL S.A.	Ownership	60.000	UnitedHealth Group Incorporated		1 '
								١٦٠ امو		Esho — Empresa de Serviços Hospitalares	551 6111 P				ļ
		00000	98-1339173				Elual Participações S.A.	BRA	NIA	S.A	Ownership	40.000	UnitedHealth Group Incorporated		1 '
			1000110							North American Medical Management			on townsaith droup moorporated		ļ
		00000	26-2195068				Empire Physician Management Company, LLC	CA	NIA	California. Inc.	Ownership	100.000	UnitedHealth Group Incorporated		'
		00000	33-0181426				Empire Physicians' Medical Group, Inc.	CA	NI A	Physician(s) owned	Influence	0.000	UnitedHealth Group Incorporated		4
		00000	26-4682368				Employers' Health Choice PPO, Inc.	AR	NI A	HealthScope Benefits, Inc.	Ownership	50.000	UnitedHealth Group Incorporated		2
		00000					Empremédica S. A.	PER	NI A	Banmédica S.A.	Ownership	100.000	UnitedHealth Group Incorporated		
		00000	77-0317478				Endoscopy Center Affiliates, Inc.	DE	NI A	National Surgery Centers, LLC	Ownership	100.000	UnitedHealth Group Incorporated		
0707	UnitedHealth Group Incorporated	89087	75-1617708				Enterprise Life Insurance Company	TX	IA	Freedom Life Insurance Company of America	Ownership	100.000	UnitedHealth Group Incorporated		
		00000	45-2301399				Envoy Health Management, LLC	MI	NI A	Diplomat Pharmacy, Inc.	Ownership	100.000	. UnitedHealth Group Incorporated		
		00000	35-2607738				EP Campus I, LLC	DE	NI A	UnitedHealthcare Insurance Company	Ownership	100.000	UnitedHealth Group Incorporated		
		00000	81-0732646				Equian Parent Corp	DE	NI A	OptumInsight, Inc.	Ownership	100.000	UnitedHealth Group Incorporated		'
		00000	27-0083277				Equian, LLC	IN	NI A	Equian Parent Corp.	Ownership	100.000	UnitedHealth Group Incorporated		¹
							Esho — Empresa de Serviços Hospitalares S.A.			Amil Assistência Médica Internacional S.A.					l '
		00000						BRA	NI A		Ownership	99.694	UnitedHealth Group Incorporated		2
							Etho — Empresa de Tecnologia Hospitalar Ltda.			Amil Assistência Médica Internacional S.A.					1 . '
			98-1122399					BRA	NI A		Ownership		UnitedHealth Group Incorporated		2'
		00000	86-0964571				Evercare Collaborative Solutions, Inc.	DE	NI A	Ovations, Inc.	Ownership		UnitedHealth Group Incorporated	.	1 '

				PA		A - DE I AI	L OF INSURANCE	J⊑ I	JOLL	HING COMPANT	SISIEIVI				
1	2	3	4	5	6	7	8	9	10	11	12	13	14	15	16
		-	-		-		_	_			Type	If		'-	
											of Control	Control			
											(Ownership,	is		ls an	
						Name of Securities			Relation-		Board,	Owner-		SCA	
						Exchange		Domi-	ship		Management,	ship		Filing	
		NAIC					Names of								
		NAIC	ID.			if Publicly Traded	Names of	ciliary	to	D: # 0 + # 11	Attorney-in-Fact,	Provide	1.11.1 1 0 1 11.	Re-	
Group		Company	, ID	Federal	0114	(U.S. or	Parent, Subsidiaries	Loca-	Reporting	Directly Controlled by	Influence,	Percen-	Ultimate Controlling	quired?	
Code	Group Name	Code	Number	RSSD	CIK	International)	Or Affiliates	tion	Entity	(Name of Entity/Person)	Other)	tage	Entity(ies)/Person(s)	(Y/N)	
		00000	81-1070402				Everett MSO, Inc.	WA	NI A	OptumCare Holdings, LLC	Ownership	100.000	UnitedHealth Group Incorporated		
		00000	81-1625636				Everett Physicians, Inc. P.S.	WA	NI A	Physician(s) owned	Influence	0.000	UnitedHealth Group Incorporated		4
			00 1111000					201		Esho — Empresa de Serviços Hospitalares		400.000	l		
		00000	98-1111239				Excellion Serviços Biomédicos Ltda	BRA	NIA	S.A	Ownership	100.000	UnitedHealth Group Incorporated		
		00000	98-1111239				Finallian Commission Disaddines 14de		NIA	Cemed Care — Empresa de Atendimento Clínico Geral Ltda.		0.000	Ille: A call to 1 Alb. Occurred to a constant		
		00000	20-0087132				Excellion Serviços Biomédicos Ltda Excelsior Insurance Brokerage, Inc		NIA	HealthMarkets Insurance Agency, Inc.	Ownership	100.000	UnitedHealth Group Incorporated UnitedHealth Group Incorporated		
		00000	11-3669765				Executive Health Resources, Inc.	PA	NIA	Optum360 Solutions, LLC	Ownership	100.000	UnitedHealth Group Incorporated		1
		00000	30-0701899				Executive Surgery Center, LLC	TX	NIA	SCA-Houston Executive, LLC	Ownership	53.850	UnitedHealth Group Incorporated		2
			66010109				LACOULTYC Guigery Center, LLC		VIV	UnitedHealthcare Global Medical (UK)	οπιοι σπιρ		om teurearth droup meorporated		
		00000	98-1259260	1			Exploration for Mine Clearance LLC	IRQ	NIA	Limited	Ownership	100.000	UnitedHealth Group Incorporated	1	
		00000	88-0223385	1			Family Health Care Services	NV NV	NIA	Sierra Health Services, Inc.	Ownership	100.000	UnitedHealth Group Incorporated		1
		00000	88-0257036				Family Home Hospice, Inc.	NV	NIA	Sierra Health Services, Inc.	Ownership	100.000	UnitedHealth Group Incorporated		
		00000	47-2066485				First Hill Surgery Center, LLC	WA	NIA	Physician(s) owned	Influence	0.000	UnitedHealth Group Incorporated		4
		00000	62-1551098				Florence Surgery Center, L.P.	TN	NIA	SCA-Florence, LLC	Influence	20.000	UnitedHealth Group Incorporated		5
		00000	32-0432993				Florida MedTrans Network LLC	FL	NI A	Florida MedTrans Network MSO LLC	Ownership.	100.000	UnitedHealth Group Incorporated		
			. 02 0.02000				TOTAL MODIFICATION TO CONTRACT LEGISLATION TO CONTRACT			Metropolitan Medical Transportation IPA,			om tou our til di oup most por atou		
		00000	36-4778512				Florida MedTrans Network MSO LLC	FL	NI A	LLC ,	Ownership.	100.000	UnitedHealth Group Incorporated	ļ	
		00000	35-2456267				FMG Holdings, LLC	DE	NI A	UnitedHealth Group Incorporated	Ownership	98.704	UnitedHealth Group Incorporated		
		00000	35-2456267				FMG Holdings, LLC	DE	NI A	Hygeia Corporation	Ownership	1.296	UnitedHealth Group Incorporated		
		00000	11-2142060				Focus Rx Inc.	NY	NI A	Diplomat Pharmacy, Inc.	Ownership	100.000	UnitedHealth Group Incorporated		
		00000	46-3275933				Focus Rx Pharmacy Services Inc.	NY	NI A	Diplomat Pharmacy, Inc.	Ownership	100.000	UnitedHealth Group Incorporated		
		00000	86-0908902				For Health of Arizona, Inc.	AZ	NI A	For Health, Inc.	Ownership	100.000	UnitedHealth Group Incorporated		
		00000	33-0766617				For Health, Inc.	DE	NI A	Inspiris, Inc.	Ownership	100.000	UnitedHealth Group Incorporated		
		00000	77-0368346				Fort Worth Endoscopy Centers, LLC	TX	NI A	THR-SCA Holdings, LLC	Influence	0.000	UnitedHealth Group Incorporated		5
		00000	86-0901608				Fortified Provider Network, Inc.	AZ	NI A	Equian Parent Corp	Ownership	100.000	UnitedHealth Group Incorporated		
		00000					Fortify Technologies Asia, LLC	PHL	NI A	Savvysherpa, LLC	Ownership	99.990	UnitedHealth Group Incorporated		2
		00000	27-0695411				Fortify Technologies, LLC	MN	NI A	Savvysherpa, LLC	Ownership	100.000	UnitedHealth Group Incorporated		
		00000	75-2193766				Foundation Financial Services, Inc	NV	NI A	USHEALTH Group, Inc.	Ownership	100.000	UnitedHealth Group Incorporated		
		00000	20-3412606				Franklin Surgical Center, LLC	NJ	NI A	SCA-Franklin, LLC	Ownership	52.640	UnitedHealth Group Incorporated		2
9707	UnitedHealth Group Incorporated	62324	. 61-1096685				Freedom Life Insurance Company of America	TX	IA	USHEALTH Group, Inc.	Ownership	100.000	UnitedHealth Group Incorporated		
		00000	82-3453993				Freeway Surgicenter of Houston, LLC	TX	NI A	SCA-Freeway Holdings, LLC	Ownership	59.320	UnitedHealth Group Incorporated		2
			00 4470700							UnitedHealthcare Global Medical (UK)		00.000	l		
		00000	98-1172769	-			Frontier Medex Tanzania Limited	TZA	NIA	Limited	Ownership	99.000	UnitedHealth Group Incorporated		2
		00000	68-0679514				FrontierMEDEX (RMS), Inc.	DE	NIA	FMG Holdings, LLC	Ownership	100.000	UnitedHealth Group Incorporated		
		00000	45-5339512				FrontierMEDEX Government Services, LLC	DE	NIA	FMG Holdings, LLC	Ownership	100.000	UnitedHealth Group Incorporated		·
		00000	00 1147100	1			FrontionMEDEV Konyo Limited	VEN	NIA	UnitedHealthcare Global Medical (UK)	O-marahi-	99.900	United to Cross Incorporated	1	
		00000	. 98-1147103 . 98-1147103				FrontierMEDEX Kenya LimitedFrontierMEDEX Kenya Limited	KEN	NIA	UnitedHealthcare International I B.V.	Ownership	99.900	UnitedHealth Group Incorporated UnitedHealth Group Incorporated		·
			1 30-114/103				FIGURE TELEVISION RETURNS THE LITTLE CONTROL OF THE PROPERTY O	KEN	NI A	UnitedHealthcare Global Medical (UK)	Owner strip	J. 100	on teunearth Group incorporated		4
		00000	98-1101521	1			FrontierMEDEX Limited	IRQ	NIA	Limited	Ownership.	_100.000	UnitedHealth Group Incorporated	1	
		00000	33-1219808				FrontierMEDEX US. Inc.		NIA	UnitedHealth Group Incorporated	Ownership		UnitedHealth Group Incorporated UnitedHealth Group Incorporated		
		0000	33-1219808	1			FrontierMEDEX US, Inc.	DE	NIA	FMG Holdings, LLC	Ownership	24.613	UnitedHealth Group Incorporated		1
		00000	52-2230470				FrontierMEDEX US, Inc.		NIA	FrontierMEDEX US. Inc.	Ownership	100.000	UnitedHealth Group Incorporated		1
		00000	02-2200410				Fundación Banmédica	CHL	NIA	Banmédica S.A.	Ownership	100.000	UnitedHealth Group Incorporated		
		00000	63-0833765				Gadsden Surgery Center, LLC	DE	NIA	SC Affiliates, LLC	Ownership	100.000	UnitedHealth Group Incorporated		
		00000	62-1488653				Gadsden Surgery Center, Ltd.	AL	NIA	Gadsden Surgery Center, LLC	Ownership	58.500	UnitedHealth Group Incorporated		2
		00000	27-0556097				Genoa Healthcare LLC	PA	NIA	Specialized Pharmaceuticals, Inc.	Ownership	100.000	UnitedHealth Group Incorporated		
		00000	47-3851949				Genoa Healthcare, Inc.	DE	NI A	OptumRx Holdings, LLC	Ownership	100.000	UnitedHealth Group Incorporated		
		00000	20-5009764]			Genoa of Arkansas, LLC	AR	NI A	Genoa Healthcare LLC	Ownership	100.000	UnitedHealth Group Incorporated		
		00000	47-3851949				Genoa Technology (Canada) Inc.	CAN	NI A	Genoa Technology, Inc.	Ownership	100.000	UnitedHealth Group Incorporated		
		00000	38-4034308				Genoa Technology, Inc.	DE	NI A	Genoa Healthcare LLC	Ownership.	100.000	UnitedHealth Group Incorporated		
		00000	45-3010132				Genoa Telepsychiatry, Inc.	DE	NIA	Genoa Healthcare LLC	Ownership	100.000	UnitedHealth Group Incorporated		
		00000	81-4703295				Genoa, QoL Wholesale, LLC	DE	NI A	Genoa Healthcare LLC	Ownership	100.000	UnitedHealth Group Incorporated		

				FA		A - DE I AI	L OF INSURANC	, – [JOLL	HING COMPAINT	SISIEIVI				
1	2	3	4	5	6	7	8	9	10	11	12	13	14	15	16
											Type	If			
											of Control	Control			
											(Ownership,	is		ls an	
						Name of Securities			Relation-		Board,	Owner-		SCA	
						Exchange		Domi-	ship		Management,	ship		Filina	
		NAIC					Names of							5	
0		NAIC	ID	F11		if Publicly Traded	Names of	ciliary	to	Dina atta Camballa di ba	Attorney-in-Fact,	Provide	L IIti	Re-	
Group	O N	Company		Federal	Olle	(U.S. or	Parent, Subsidiaries	Loca-	Reporting	Directly Controlled by	Influence,	Percen-	Ultimate Controlling	quired?	
Code	Group Name	Code	Number	RSSD	CIK	International)	Or Affiliates	tion	Entity	(Name of Entity/Person)	Other)	tage	Entity(ies)/Person(s)	(Y/N)	^
		00000	37-0920164				gethealthinsurance.com Agency Inc.	IN	NI A	Golden Rule Financial Corporation	Ownership	100.000	UnitedHealth Group Incorporated		
		00000	65-1025514				Gladiolus Surgery Center, LLC	FL	NIA	SCA-Gladiolus, LLC	Influence	46.000	UnitedHealth Group Incorporated		5
		00000	47-3495605 33-0595220				GLBESC, LLC	DE	NIA	Beach Surgical Holdings LLC	Ownership	51.282 56.730	UnitedHealth Group Incorporated		2
		00000	62-1601450				Glenwood-SC, Inc.	CA	NIA	SC Affiliates. LLC	Ownership	100.000	UnitedHealth Group Incorporated		2
		00000	20-3420886				Golden Outlook, Inc.	CA	NIA	Golden Rule Financial Corporation	Ownership	100.000	UnitedHealth Group Incorporated UnitedHealth Group Incorporated		
		00000	37-0855360				Golden Rule Financial Corporation	DE	NIA	UnitedHealth Group Incorporated	Ownership	100.000	UnitedHealth Group Incorporated		
0707	UnitedHealth Group Incorporated	62286	37-6028756	3057283			Golden Rule Insurance Company	IN	IA	Golden Rule Financial Corporation	Ownership	100.000	UnitedHealth Group Incorporated		
1010	on tournatin droup moorporated	00000	33-0529450				Golden Triangle Surgicenter, L.P.	CA	NIA	Surgery Centers-West Holdings, LLC	Ownership	72.000	UnitedHealth Group Incorporated		2
		00000	52-1597483	1			Grandview Surgery Center, LTD.	PA	NIA	Camp Hill Ambulatory Centers	Ownership.	41.993	UnitedHealth Group Incorporated		2
		00000	93-1237063				GRANTS PASS SURGERY CENTER, LLC	OR	NIA	SCA-GRANTS PASS. LLC	Ownership	51.000	UnitedHealth Group Incorporated		2
		00000	I	1			Grapevine Finance LLC	DE	NI A	HealthMarkets. LLC	Ownership	100.000	UnitedHealth Group Incorporated		
		00000	27-2337725				Greater Phoenix Collaborative Care, P.C.	AZ	NI A	Physician(s) owned	Influence	0.000	UnitedHealth Group Incorporated		4
		00000	36-4053840				Greensboro Specialty Surgery Center, LLC	NC	NI A	NSC Greensboro West, LLC	Influence	50.100	UnitedHealth Group Incorporated		5
		00000	74-2411643				Greenville Surgery Center, LLC	TX	NI A	THR-SCA Holdings, LLC	Ownership	0.000	UnitedHealth Group Incorporated		2
		00000	33-0749339				Grossmont Surgery Center, L.P.	CA	NI A	Medical Surgical Centers of America, Inc	Influence	33.645	UnitedHealth Group Incorporated		5
		00000	33-0749339				Grossmont Surgery Center, L.P.	CA	NI A	SunSurgery, LLC	Influence	1.000	UnitedHealth Group Incorporated		5
		00000	01-0619096				Grove Place Surgery Center, L.L.C.	FL	NI A	SCA-Grove Place, LLC	Ownership	70.710	UnitedHealth Group Incorporated		2
		00000	98-0213198				H&W Indemnity (SPC), Ltd.	CYM	NI A	UnitedHealth Group Incorporated	Ownership	100.000	UnitedHealth Group Incorporated		
		00000	26-1227494				H.I. Investments Holding Company, LLC	DE	NI A	Health Inventures, LLC	Ownership	100.000	UnitedHealth Group Incorporated		
0707	UnitedHealth Group Incorporated	79480	35-1279304				Harken Health Insurance Company	WI	IA	UnitedHealthcare, Inc	Ownership	100.000	UnitedHealth Group Incorporated		
							Hawthorn Place Outpatient Surgery Center,								
		00000	. 58-2065044				L.P	GA	NI A	SHC Hawthorn, Inc.	Ownership	38.000	UnitedHealth Group Incorporated		2
		00000	27-4579547				Hays Surgery Center, LLC	TX	NI A	SCA Hays Holdings, LLC	Ownership	99.000	UnitedHealth Group Incorporated		2
		00000					HCentive Technology India Private Limited	IND	NI A	hCentive, Inc.	Ownership	9.999	UnitedHealth Group Incorporated		2
		00000					HCentive Technology India Private Limited	IND	NI A	UnitedHealth International, Inc.	Ownership	0.001	UnitedHealth Group Incorporated		2
		00000	27-0549481				hCentive, Inc.	DE	NI A	Optum Government Solutions, Inc.	Ownership	100.000	UnitedHealth Group Incorporated		
		00000	45-3007213				HCP ACO California, LLC	CA	NI A	OptumCare ACO Holdings, LLC	Ownership	100.000	UnitedHealth Group Incorporated		
		00000	45-3007484				HCP ACO Nevada, LLC	NV	NI A	OptumCare ACO Holdings, LLC	Ownership	100.000	UnitedHealth Group Incorporated		
		00000	33-0673883				Health Care-ONE Insurance Agency, Inc.	CA	NIA	USHEALTH Career Agency, Inc.	Ownership	50.000	UnitedHealth Group Incorporated		2
		00000	20-5944768				Health Inventures Employment Solutions, LLC . Health Inventures, LLC	DE	NIA	Health Inventures, LLC	Ownership	100.000	UnitedHealth Group Incorporated		
0707	Ib it all to take Annual to an analysis	96342	04-3723090 88-0201035				Health Plan of Nevada. Inc.	DE	NIA	SC Affiliates, LLC	Ownership	100.000	UnitedHealth Group Incorporated		
0707	UnitedHealth Group Incorporated							DE	NIA		Ownership	100.000	UnitedHealth Group Incorporated		
		00000	95-4763349				HealthAllies, Inc	DE	NIA	OptumHealth Holdings, LLC	Ownership	100.000	UnitedHealth Group Incorporated		
		00000	95-4526112				mearthoare raithers will hates wedical Group	CA	NIA	Physician(s) owned	Influence	0.000	UnitedHealth Group Incorporated		4
		00000	26-4247365	1			HealthCare Partners ASC-HB, LLC	CA	NIA	Physician(s) owned	Influence	0.000	UnitedHealth Group Incorporated		4
		0000	. 20 727/303				noar moare rai mers noo-in, LLO	vn		HealthCare Partners Associates Medical	III I GOILOG.		om touriour til droup illedipolated		
		00000	95-4628842				HealthCare Partners ASC-LB, LLC	CA	NIA	Group	Influence	0.000	UnitedHealth Group Incorporated		4
						***************************************	HealthCare Partners Associates Medical Group,	on		a oup	THI TUSTION.		om tourcal the droup moorporated		
		00000	45-5273760				P.C.	CA	NI A	Physician(s) owned	Influence	0.000	UnitedHealth Group Incorporated		4
			1.0 02,0,00				HealthCare Partners Management Services			,			The state of the s		
I		00000	47-5274363				California. LLC	DE	NI A	OptumCare Management, LLC	Ownership.	100.000	UnitedHealth Group Incorporated		
		00000	95-4340584]			HealthCare Partners Medical Group, P.C.	CA	NI A	Physician(s) owned	Influence	0.000	UnitedHealth Group Incorporated		4
		00000	46-5349193				Healthcare Partners Plan of Nevada, Inc.	NV	NI A	OptumCare Holdings, LLC	Ownership	100.000	UnitedHealth Group Incorporated		
		00000	81-1080535				HealthCare Partners RE, LLC	DE	NI A	OptumCare Holdings, LLC	Ownership	100.000	UnitedHealth Group Incorporated		
		00000	77-0693060				Healthcare Solutions, Inc.	DE	NIA	OptumRx Administrative Services, LLC	Ownership	100.000	UnitedHealth Group Incorporated		
		00000	20-3349887				HealthEast Surgery Center-Maplewood, LLC	MN	NI A	H.I. Investments Holding Company, LLC	Influence	24.313	UnitedHealth Group Incorporated		5
		00000					HealthFirst IPA, Inc.	CO	NIA	New West Physicians, Inc.	Ownership	100.000	UnitedHealth Group Incorporated		
		00000	47-2570595				HealthMarkets Group, Inc.	DE	NI A	HealthMarkets, LLC	Ownership	100.000	UnitedHealth Group Incorporated		
		00000	27-0277771				HealthMarkets Insurance Agency, Inc.	DE	NIA	HealthMarkets Group, Inc.	Ownership	100.000	UnitedHealth Group Incorporated		
		00000	81-3774112				HealthMarkets NewCo, Inc.	DE	NI A	HealthMarkets, Inc.	Ownership	100.000	UnitedHealth Group Incorporated		
		00000	46-1131431				HealthMarkets Services, Inc.	DE	NIA	HealthMarkets Group, Inc.	Ownership	100.000	UnitedHealth Group Incorporated		
		00000	75-2044750	4346649			HealthMarkets, Inc.	DE	NI A	Golden Rule Financial Corporation	Ownership	100.000	UnitedHealth Group Incorporated		

				PA	KI 1	A - DE I AI	L OF INSURAN	CE I	JULL	ING COMPANT	SISIEW				
1	2	3	4	5	6	7	8	9	10	11	12	13	14	15	16
·	-	· ·			ŭ	·					Type	If			
											of Control	Control			
														lo on	
									5		(Ownership,	is		ls an	
						Name of Securities			Relation-		Board,	Owner-		SCA	
						Exchange		Domi-	ship		Management,	ship		Filing	
		NAIC				if Publicly Traded	Names of	ciliary	to		Attorney-in-Fact,	Provide		Re-	
Group		Company	ID	Federal		(U.Š. or	Parent, Subsidiaries	Loca-	Reporting	Directly Controlled by	Influence,	Percen-	Ultimate Controlling	quired?	
Code	Group Name	Code	Number	RSSD	CIK	International)	Or Affiliates	tion	Entity	(Name of Entity/Person)	Other)	tage	Entity(ies)/Person(s)	(Y/N)	*
0000	0.046.14	00000			0	terriational,	HealthMarkets, LLC	DE	NIA	HealthMarkets, Inc.	Ownership	100.000	UnitedHealth Group Incorporated	(1711)	
		00000	71-0847266				HealthScope Benefits, Inc.	DE	NIA	HealthSCOPE Holdings. Inc.	Ownership	100.000	UnitedHealth Group Incorporated		
		00000	47-1409110				HealthSCOPE Holdings, Inc.	DE	NIA	UMR. Inc.	Ownership	100.000	UnitedHealth Group Incorporated		
		00000	83-2722254				Heartland Heart and Vascular, LLC	DE	NIA	SCA Heartland Holdings, LLC	Ownership	80.000	UnitedHealth Group Incorporated		2
		00000	98-1443161				Help S.A.	CHL	NIA	Banmédica S.A.	Ownership	100.000	UnitedHealth Group Incorporated		
		00000	98-1443161				Help S.A.		NIA	Saden S.A.	Ownership	0.000	UnitedHealth Group Incorporated		
		00000	. 30-1443101				Help Service S.A.	CHL	NIA	Banmédica S.A.	Ownership	100.000	UnitedHealth Group Incorporated		
		00000					Help Service S.A.		NIA	Saden S.A.	Ownership.	0.000	UnitedHealth Group Incorporated		
		00000					neip dervice d.n.		NI /	Esho — Empresa de Serviços Hospitalares	Owner Sirrp	0.000			
		00000					Hemonefro — Hemodiálise e Nefrologia Ltda	BRA	NI A	S.A.	Influence	28.500			5
		00000	46-5291602				HFHS-SCA Holdings, LLC	MI	NIA	SC Affiliates, LLC	Influence	49.000	UnitedHealth Group Incorporated		5
		00000	84-1472832				Highlands Ranch Healthcare, LLC		NIA	Urgent Care MSO, LLC	Ownership	100.000	UnitedHealth Group Incorporated		د
		00000	. 04-14/2032				HMI NewCo. LLC	DE	NIA	HealthMarkets NewCo, Inc.	Ownership	100.000			
		00000	98-1452260				Home Medical S.A.		NIA	Help S.A.	Ownership	99.998	UnitedHealth Group Incorporated		
							Home Medical S.A.		NIA	Saden S.A.	Ownership				
		00000	98-1452260				Homecare Dimensions of Florida, Inc.	CHL	NIA			0.002	UnitedHealth Group Incorporated	-	
		00000						TX		Physician(s) owned	Influence	0.000	UnitedHealth Group Incorporated		4
		00000	20-8910978				Homecare Dimensions, Inc.		NI A NI A	Physician(s) owned	Ownership	0.000			4
		00000	20-8910978				Hospice Inspiris Holdings, Inc.	TN	NI A		Ownersnip	100.000	UnitedHealth Group Incorporated		
		00000	00 4000000					DD4		Esho — Empresa de Serviços Hospitalares	0 1:	400 000			
		00000	98-1286038				Hospitais Associados de Pernambuco Ltda	BRA	NIA	S.A	Ownership	100.000	UnitedHealth Group Incorporated		
		00000	98-1286038				Hospitais Associados de Pernambuco Ltda	BRA	NI A	Hospital Alvorada de Taguatinga Ltda	Ownership	0.000	UnitedHealth Group Incorporated		
										Amil Assistência Médica Internacional S.A.					
		00000					Hospital Alvorada de Taguatinga Ltda	BRA	NI A		Ownership	83.877	UnitedHealth Group Incorporated		
		00000					Hospital Alvorada de Taguatinga Ltda	BRA	NI A	Bosque Medical Center Ltda.	Ownership	8.624	UnitedHealth Group Incorporated		
										Esho — Empresa de Serviços Hospitalares					
		00000					Hospital Alvorada de Taguatinga Ltda	BRA	NI A	S.A	Ownership	7.499	UnitedHealth Group Incorporated		
		00000	98-1389272				Hospital Ana Costa S.A.	BRA	NI A	Plano de Saúde Ana Costa Ltda	Ownership	99.779	UnitedHealth Group Incorporated		2
										Esho — Empresa de Serviços Hospitalares					
		00000	98-1310065				Hospital de Clínicas de Jacarepaguá Ltda	BRA	NI A	S.A	Ownership	100.000	. UnitedHealth Group Incorporated		
										Cemed Care — Empresa de Atendimento Clínico					
		00000	98-1310065				Hospital de Clínicas de Jacarepaguá Ltda	BRA	NI A	Geral Ltda.	Ownership	0.000	UnitedHealth Group Incorporated		
		00000	98-1332673				Hospital Santa Helena S.A.	BRA	NI A	Elual Participações S.A.	Ownership	65.210	UnitedHealth Group Incorporated		2
										Esho — Empresa de Serviços Hospitalares				1	
		00000	98-1332673				Hospital Santa Helena S.A.	BRA	NI A	S.A	Ownership	33.600	UnitedHealth Group Incorporated	.	2
		00000	26-2912304				Humedica, Inc.	DE	NI A	United HealthCare Services, Inc	Ownership	100.000	. UnitedHealth Group Incorporated		
		00000	36-4331825				Hygeia Corporation	DE	NI A	UnitedHealth International, Inc.	Ownership	100.000	UnitedHealth Group Incorporated	.	ļ
		00000	98-1106075				Hygeia Corporation (Ontario)	CAN	NI A	FrontierMEDEX US, Inc.	Ownership	100.000	. UnitedHealth Group Incorporated		ļ
		00000	82-1341098				Illinois Independent Care Network	DE	NI A	Surgical Care Affiliates, LLC	Ownership	100.000	UnitedHealth Group Incorporated	.	
							Imed Star — Serviços de Desempenho			Optum Health & Technology Serviços do				1	1
		00000	98-1122694				Organizacional Ltda	BRA	NI A	Brasil Ltda.	Ownership	100.000	UnitedHealth Group Incorporated	.	ļ
							Imed Star — Serviços de Desempenho							1	1
		00000	98-1122694				Organizacional Ltda.	BRA	NI A	UHG Brasil Participações S.A	Ownership	0.000	UnitedHealth Group Incorporated		
		00000	20-4351923				Impel Consulting Experts, L.L.C.	TX	NI A	Impel Management Services, L.L.C.	Ownership	100.000	UnitedHealth Group Incorporated		
		00000	75-2574317				Impel Management Services, L.L.C.	TX	NI A	USMD Holdings, Inc.	Ownership	100.000	UnitedHealth Group Incorporated	.	<u> </u>
		00000	27-3296953				IN Style OPTICAL, LLC	MA	NIA	Physician(s) owned	Influence	0.000	UnitedHealth Group Incorporated		4
		00000	45-4132005				Indiana Care Organization, LLC	IN	NI A	AHN Target Holdings, LLC	Ownership	100.000	UnitedHealth Group Incorporated	.	
		00000	62-1641102				Ingram & Associates, LLC	TN	NI A	Optum360, LLC	Ownership	100.000	UnitedHealth Group Incorporated		
[]		00000	33-0618077	.]			Inland Faculty Medical Group, Inc.	CA	NI A	Physician(s) owned	Influence	0.000	UnitedHealth Group Incorporated	.	4
		00000	33-0018673				Inland Surgery Center, L.P.	CA	NI A	Redlands Ambulatory Surgery Center	Ownership	51.000	UnitedHealth Group Incorporated		2
		00000	l				Inmobiliaria Apoquindo 3001 S.A.	CHL	NIA	Inmobiliaria Apoquindo S.A.	Ownership	99.999	UnitedHealth Group Incorporated	.	1
		00000					Inmobiliaria Apoquindo 3001 S.A.	CHL	NIA	Vida Tres Internacional S.A.	Ownership	0.001	UnitedHealth Group Incorporated		1
		00000	98-1458683				Inmobiliaria Apoquindo 3600 Ltda.		NIA	Banmédica S.A.	Ownership	99.700	UnitedHealth Group Incorporated		1
		00000	98-1458683				Inmobiliaria Apoquindo 3600 Ltda.	CHL	NIA	Inmobiliaria Apoquindo 3001 S.A.	Ownership	0.300	UnitedHealth Group Incorporated		
			98-1443174				Inmobiliaria Apoquindo S.A.	CHL	NIA	Banmédica S.A.	Ownership	100.000	UnitedHealth Group Incorporated		T
			400 IIIOIIT				oba.iu npoquiiluo o.n				v v 1 V		- con toa oartii di dup illodi poi attu		

				PA	$\mathbf{K} \mathbf{I} 1$	A - DE I AI	L OF INSURANCE	ノヒド	JULL	ING COMPANY	2121EM				
1	2	3	4	5	6	7	8	9	10	11	12	13	14	15	16
											Type	If			
											of Control	Control			
											(Ownership,	is		ls an	
						Name of Securities			Relation-		Board,			SCA	
								D:				Owner-			
						Exchange		Domi-	ship		Management,	ship		Filing	
		NAIC				if Publicly Traded	Names of	ciliary	to		Attorney-in-Fact,	Provide		Re-	
Group		Company	ID	Federal		(U.S. or	Parent, Subsidiaries	Loca-	Reporting	Directly Controlled by	Influence,	Percen-	Ultimate Controlling	quired?	
Code	Group Name	Code	Number	RSSD	CIK	International)	Or Affiliates	tion	Entity	(Name of Entity/Person)	Other)	tage	Entity(ies)/Person(s)	(Y/N)	*
		00000	98-1443174				Inmobiliaria Apoquindo S.A	CHL	NI A	Saden S.A.	Ownership	0.000	UnitedHealth Group Incorporated		
		00000	98-1458682				Inmobiliaria Clínica Santa María S.A	CHL	NI A	Banmédica S.A.	Ownership	99.433	UnitedHealth Group Incorporated		2
		00000	98-1454653				Inmobiliaria e Inversiones Alameda S.A	CHL	NI A	Banmédica S.A.	Ownership	99.980	UnitedHealth Group Incorporated		
		00000	98-1454653				Inmobiliaria e Inversiones Alameda S.A	CHL	NI A	Saden S.A.	Ownership	0.020	UnitedHealth Group Incorporated		
		00000	98-1460922				Inmobiliaria Viñamed Ltda.	CHL	NI A	Administradora Médica Centromed S.A	Ownership	99.900	_UnitedHealth Group Incorporated		2
		00000	47-5640889				INOV8 Surgical at Memorial City, LLC	TX	NI A	Memorial City Partners, LLC	Ownership	100.000	UnitedHealth Group Incorporated		
		00000	88-0482274				inPharmative, Inc.	NV	NI A	OptumRx Health Solutions, LLC	Ownership	100.000	UnitedHealth Group Incorporated		
							Inspiris Medical Services of New Jersey, P.C								
		00000	45-2563134					NJ	NI A	Physician(s) owned	Influence	0.000	UnitedHealth Group Incorporated		4
		00000	27-1561674				INSPIRIS of Michigan Medical Services, P.C.	MI	NI A	Physician(s) owned	Influence	0.000	UnitedHealth Group Incorporated		4
		00000	13-4138665				INSPIRIS of New York Management, Inc.	NY	NI A	Inspiris, Inc.	Ownership	100.000	UnitedHealth Group Incorporated		
		00000	. 13-4168739				INSPIRIS of New York Medical Services, P.C.	NY	NI A	Physician(s) owned	Influence	0.000	UnitedHealth Group Incorporated		4
							INSPIRIS of Pennsylvania Medical Services,								
		00000	26-2895670				P.C	PA	NI A	Physician(s) owned	Influence	0.000	UnitedHealth Group Incorporated		4
		00000	26-2885572				INSPIRIS of Texas Physician Group	TX	NI A	Optum Care Services Company	Ownership	100.000	UnitedHealth Group Incorporated		
		00000	33-0766366				Inspiris, Inc.	DE	NI A	Collaborative Care Holdings, LLC	Ownership	100.000	UnitedHealth Group Incorporated		
										COI — Clínicas Oncológicas Integradas S.A.					
		00000					Instituto do Radium de Cammpinas Ltda	BRA	NI A		Ownership	100.000	UnitedHealth Group Incorporated		
										Esho — Empresa de Serviços Hospitalares					
		00000					Instituto do Radium de Cammpinas Ltda	BRA	NI A	S.A	Ownership	0.000	UnitedHealth Group Incorporated		
		00000	46-2215497				InTouch Pharmacy LLC	GA	NI A	Diplomat Pharmacy, Inc.	Ownership	100.000	UnitedHealth Group Incorporated		
		00000	98-1452273				Inversiones Clínicas Santa María S.A	CHL	NI A	Banmédica S.A.	Ownership	100.000	UnitedHealth Group Incorporated		
		00000	98-1452273				Inversiones Clínicas Santa María S.A	CHL	NI A	Clínica Dávila y Servicios Médicos S.A	Ownership	0.000	UnitedHealth Group Incorporated		
		00000	98-1448096				Isapre Banmédica S.A.	CHL	IA	Banmédica S.A.	Ownership	100.000	UnitedHealth Group Incorporated		
		00000	. 98-1448096				Isapre Banmédica S.A.	CHL	IA	. Clínica Dávila y Servicios Médicos S.A	Ownership	0.000	UnitedHealth Group Incorporated		
		00000					Isapre Vida Tres S.A.	CHL	IA	Banmédica S.A.	Ownership	100.000	UnitedHealth Group Incorporated		
		00000					Isapre Vida Tres S.A	CHL	IA	. Clínica Dávila y Servicios Médicos S.A	Ownership	0.000	UnitedHealth Group Incorporated		
		00000	74-2544709				Joliet Surgery Center Limited Partnership	IL	NI A	Surgicare of Joliet, Inc.	Ownership	55.030	_UnitedHealth Group Incorporated		2
										Pacífico S.A. Entidad Prestadora de Salud					
		00000	98-1456202				Laboratorio ROE S.A.	PER	NI A	EPS	Ownership	100.000	UnitedHealth Group Incorporated		
		00000					Laboratorios Médicos Amed Quilpué S.A	CHL	NI A	Centromed Quilpué S.A.	Ownership	99.900	UnitedHealth Group Incorporated		1
		00000	81-3732334				LDI Holding Company, LLC	DE	NI A	Diplomat Pharmacy, Inc.	Ownership	55.100	UnitedHealth Group Incorporated		
		00000	81-3732334				LDI Holding Company, LLC	DE	NI A	Oak HC/FT LDI Blocker, LLC	Ownership	17.900	UnitedHealth Group Incorporated		
		00000	81-3732334				LDI Holding Company, LLC	DE	NI A	LDI Nautic VII Blocker, LLC	Ownership	17.600	UnitedHealth Group Incorporated		
		00000	81-3732334				LDI Holding Company, LLCLDI Management Services, LLC	DE	NI A	LDI Nautic VIII-A Blocker, LLC	Ownership	9.400	UnitedHealth Group Incorporated	.	
		00000	38-4062192				LDI Management Services, LLC	DE	NI A	LDI Holding Company, LLC	Ownership	100.000	UnitedHealth Group Incorporated	.	
		00000	81-4123171				LDI Nautic VII Blocker, LLC	DE	NI A	Diplomat Pharmacy, Inc.	Ownership	100.000	UnitedHealth Group Incorporated		
		00000	81-4246034				LDI Nautic VIII-A Blocker, LLC	DE	NI A	Diplomat Pharmacy, Inc.	Ownership	100.000	UnitedHealth Group Incorporated	.	
		00000	81-3741657				Leehar Distributors, LLC	DE	NI A	LDI Holding Company, LLC	Ownership	100.000	UnitedHealth Group Incorporated		
		00000	61-1028180				Lexington Surgery Center, Ltd.	KY	NI A	Surgery Center of Lexington, LLC	Influence	73.000	.UnitedHealth Group Incorporated	-	5
		00000	36-3468942				LGH-A/GOLF ASTC, L.L.C.	IL	NI A	Advocate-SCA Partners, LLC	Influence	49.000	.UnitedHealth Group Incorporated		5
		00000	81-4465348				Liberty Anesthesia Services, LLC	IL	NI A	SCA-Winchester, LLC	Influence	25.000	.UnitedHealth Group Incorporated		5
		1					Lifeprint Accountable Care Organization, LLC	1	l			I		1	
		00000	32-0409538					DE	NI A	Collaborative Care Holdings, LLC	Ownership	100.000	UnitedHealth Group Incorporated	.	
		00000	45-3143218				Lifeprint East, Inc.	DE	NI A	Collaborative Care Holdings, LLC	Ownership	100.000	UnitedHealth Group Incorporated		
		00000	27-2309024				LifePrint Health, Inc.	DE	NI A	Collaborative Care Holdings, LLC	Ownership	100.000	UnitedHealth Group Incorporated	.	
		00000	75-2225187				LifeStyles Marketing Group, Inc.	DE	NI A	USHEALTH Career Agency, Inc.	Ownership	100.000	UnitedHealth Group Incorporated		
		00000	. 58-2305878				LifeWell, Ltd. Co	GA	NI A	HealthScope Benefits, Inc.	Ownership	100.000	UnitedHealth Group Incorporated	·	
		00000	. 39-1974851				Logistics Health, Inc.	WI	NI A	OptumHealth Holdings, LLC	Ownership	100.000	_UnitedHealth Group Incorporated		
							Lotten-Eyes Oftalmologia Clinica e Cirurgica			l	L				
		00000	98-1337963				Ltda.	BRA	NI A	Hospital Alvorada de Taguatinga Ltda	Ownership	100.000	UnitedHealth Group Incorporated		
		1					Lotten-Eyes Oftalmologia Clinica e Cirurgica			Esho — Empresa de Serviços Hospitalares	L			1	
		00000	98-1337963				Ltda.	BRA	NI A	S.A	Ownership	0.000	UnitedHealth Group Incorporated	.	
		00000	. 62-1179566				Louisville S.C., Ltd.	KY	NI A	Surgery Center of Louisville, LLC	Ownership	59.400	UnitedHealth Group Incorporated	.	2

				PA		4 - DE I AI	L OF INSURANC	, – [HOLL	ING COMPANT	SISIEIVI				
1	2	3	4	5	6	7	8	9	10	11	12	13	14	15	16
-	_	-	-		-			-			Type	If			' '
											of Control	Control			
											(Ownership,	is		ls an	,
						Name of Securities			Relation-		Board,	Owner-		SCA	
						Exchange		Domi-	ship		Management,	ship		Filina	
		NAIC					Names of							5	
Craum		NAIC	ID	Fadaral		if Publicly Traded	Names of	ciliary	to	Directly Controlled by	Attorney-in-Fact,	Provide Percen-	Liltimata Cantrollina	Re-	
Group Code		Company		Federal RSSD	Olle	(U.S. or International)	Parent, Subsidiaries Or Affiliates	Loca- tion	Reporting	Directly Controlled by	Influence, Other)		Ultimate Controlling	quired? (Y/N)	. !
Code	Group Name	Code	Number	KSSD	CIK	international)	_		Entity	(Name of Entity/Person)	- /	tage	Entity(ies)/Person(s)	(Y/N)	
		00000	62-1179538				Louisville-SC Properties, Inc.	KY	NI A	SC Affiliates, LLC	Ownership	100.000	UnitedHealth Group Incorporated		
		00000	36-4119519				Loyola Ambulatory Surgery Center at Oakbrook, Inc.		NIA	ACC Nationals III C	Ownership	100.000	United to the Curry Incompany		,
		90000	30-4119319				Loyola Ambulatory Surgery Center at Oakbrook,	1	NIA	ASC Network, LLC Loyola Ambulatory Surgery Center at	Owner Sirrp	100.000	UnitedHealth Group Incorporated		ļI
		00000	36-4119522				Loyota Amburatory Surgery Center at Oakbrook,	IL	NIA	Oakbrook. Inc.	Influence	45.000	UnitedHealth Group Incorporated		5
		00000	98-1137620				Lusíadas - Parcerias Cascais, S.A.	PRT	NIA	Lusíadas, SGPS, S.A.	Ownership.	100.000	UnitedHealth Group Incorporated		
		00000	98-1139095				Lusíadas A.C.E.	PRT	NIA	Lusíadas, S.A.	Ownership	20.000	UnitedHealth Group Incorporated		2
	-	00000	98-1139089				Lusíadas, S.A.	PRT	NIA	Lusíadas, SGPS, S.A.	Ownership	100.000	UnitedHealth Group Incorporated		2
		00000	98-1138570				Lusíadas, SGPS, S.A.	PRT	NI A	AMIL International S.á.r.I.	Ownership	100.000	UnitedHealth Group Incorporated		
0707	UnitedHealth Group Incorporated	60321	52-1803283				MAMSI Life and Health Insurance Company	MD	IA	United HealthCare Services, Inc.	Ownership	100.000	UnitedHealth Group Incorporated		
	, , , , , , , , , , , , , , , , , , , ,	00000	14-1782475				Managed Physical Network, Inc.	NY	NIA	OptumHealth Care Solutions, LLC	Ownership	100.000	UnitedHealth Group Incorporated		ļ ¹
		00000	20-2880404				March Holdings, Inc.	CA	NI A	Specialty Benefits, LLC	Influence	7.353	UnitedHealth Group Incorporated		5
		00000	95-4874334				March Vision Care Group, Incorporated	CA	NI A	Physician(s) owned	Influence	0.000	UnitedHealth Group Incorporated		4
		00000	27-3115058				March Vision Care IPA, Inc.	NY	NI A	March Vision Care Group, Incorporated	. Influence	0.000	UnitedHealth Group Incorporated		4
		00000	20-3042852				March Vision Care, Inc.	CA	NI A	Physician(s) owned	Influence	0.000	.UnitedHealth Group Incorporated		4
		00000	94–3377073				Marin Health Ventures, LLC	CA	NI A	Marin Specialty Surgery Center, LLC	Ownership	100.000	UnitedHealth Group Incorporated		
		00000	26-2637247				Marin Specialty Surgery Center, LLC	CA	NI A	MGH/SCA, LLC	Ownership	51.000	UnitedHealth Group Incorporated		2
		00000	26-2601943				Marin Surgery Holdings, Inc.	DE	NI A	SC Affiliates, LLC	Ownership	100.000	UnitedHealth Group Incorporated		
		00000	52-1456812				Maryland Ambulatory Centers	MD	NI A	Maryland-SCA Centers, LLC	. Ownership	50.000	UnitedHealth Group Incorporated		2
		00000	52–1401791				Maryland-SCA Centers, LLC	DE	NI A	SC Affiliates, LLC	Ownership	100.000	UnitedHealth Group Incorporated		ļ
		00000	20-0815305				Massachusetts Assurance Company, Ltd. PIC Massachusetts Avenue Surgery Center, LLC	CYM	NI A	H&W Indemnity (SPC), LtdSCA-Bethesda. LLC	Ownership	56.690	UnitedHealth Group Incorporated		
		00000	43-1967820				MAT-RX DEVELOPMENT, L.L.C.	TX	NIA	Physician(s) owned	Influence	0.000	UnitedHealth Group Incorporated UnitedHealth Group Incorporated		2 4
		00000	62-1600267				McKenzie Surgery Center, L.P.	TN	NI A	SCA-Eugene. Inc.	Influence	27.000	UnitedHealth Group Incorporated		
		00000	02-1000207				michenizie durgery center, L.i.	1110	NI 7	North American Medical Management	IIII I delice	27.000	John teurearth droup moorporated		
		00000	42-1741594				MD Ops. Inc.	CA	NIA	California, Inc.	Ownership	100.000	UnitedHealth Group Incorporated		
0707	UnitedHealth Group Incorporated	96310	52-1169135				MD-Individual Practice Association, Inc.	MD	IA	United HealthCare Services, Inc.	Ownership	100.000	UnitedHealth Group Incorporated		
		00000	83-1183650				ME AHS UC LLC	DE	NI A	Urgent Care MSO, LLC	Ownership	70.000	UnitedHealth Group Incorporated		2
		00000	81-0936574				ME Urgent Care Nebraska, Inc.	NE	NI A	Physician(s) owned	Influence	0.000	UnitedHealth Group Incorporated		4
										Optum Health & Technology Serviços do					
		00000	98-1286220				Medalliance Net Ltda.	BRA	NI A	Brasil Ltda.	Ownership	100.000	UnitedHealth Group Incorporated		. '
		00000	98-1286220				Medalliance Net Ltda.	BRA	NI A	UHG Brasil Participações S.A	Ownership	0.000	UnitedHealth Group Incorporated		. !
		00000	52–2178531				MEDEX Insurance Services, Inc.	MD	NI A	FrontierMEDEX, Inc.	Ownership	100.000	UnitedHealth Group Incorporated		,l
		00000	20-3824377				MedExpress Development, LLC	FL	NI A	Urgent Care MSO, LLC	Ownership.	100.000	UnitedHealth Group Incorporated		ļ
		00000	81-1265129				MedExpress Employed Services, Inc.	DE	NI A	Physician(s) owned	Influence	0.000	UnitedHealth Group Incorporated		4
		00000	81-4550969				MedExpress Primary Care Arizona, P.C.	AZ	NI A	Physician(s) owned	Influence	0.000	UnitedHealth Group Incorporated		4
		00000	81-4605885				MedExpress Primary Care Kansas, P.A.	KS	NI A	Physician(s) owned	Influence	0.000	UnitedHealth Group Incorporated		4
		00000	82-3384324 82-1096099				MedExpress Primary Care Maryland, P.C MedExpress Primary Care Massachusetts, P.C	MD	NI A NI A	Physician(s) owned Physician(s) owned	Influence	0.000	UnitedHealth Group Incorporated UnitedHealth Group Incorporated		4
		00000	81-4396738				MedExpress Primary Care Massachusetts, P.C	MA	NIA	Physician(s) owned	Influence	0.000	UnitedHealth Group Incorporated		4
		00000	83-1077265				MedExpress Primary Care Oklahoma, P.C.	OK	NIA	Physician(s) owned	Influence	0.000	UnitedHealth Group Incorporated		4
							MedExpress Primary Care South Carolina, P.C.			injororan(o) omnou	TITT AUGITOC.		John tourbarth droup incorporated		
		00000	83-0764858				modely out of the outer out of the transfer of the outer outer out of the outer out of the	SC	NI A	Physician(s) owned	Influence	0.000	UnitedHealth Group Incorporated		4
		00000	84-2500750				MedExpress Primary Care Texas, P.A.	TX	NI A	Physician(s) owned	Influence	0.000	UnitedHealth Group Incorporated		4
		00000	82-3395792				MedExpress Primary Care Virginia, P.C.	VA	NIA	Physician(s) owned	Influence	0.000	UnitedHealth Group Incorporated		4
		00000	82-4401181				MedExpress Primary Care West Virginia, Inc.	WV	NI A	Physician(s) owned	Influence	0.000	UnitedHealth Group Incorporated		4
		00000	81-4563448				MedExpress Primary Care Wisconsin, S.C.	WI	NIA	Physician(s) owned	Influence	0.000	UnitedHealth Group Incorporated		4
		00000	45-5388778				MedExpress Urgent Care - New Jersey, P.C	NJ	NI A	Physician(s) owned	Influence	0.000	UnitedHealth Group Incorporated		4
							MedExpress Urgent Care - Northern New Jersey								'
		00000	83–2089623				PC	NJ		Physician(s) owned	Influence	0.000	UnitedHealth Group Incorporated		4
		00000	32-0533926				MedExpress Urgent Care Alabama, LLC	AL	NI A	Urgent Care Holdings, Inc.	Ownership	100.000	UnitedHealth Group Incorporated		.
		00000	81-4030280				MedExpress Urgent Care Arizona, P.C	AZ	NI A	Physician(s) owned	Influence	0.000	.UnitedHealth Group Incorporated		4
		00000	46-4348120				MedExpress Urgent Care Arkansas, P.A.	AZ	NI A	Physician(s) owned	Influence	0.000	UnitedHealth Group Incorporated		4
		00000	82-0930142				MedExpress Urgent Care California, P.C	CA	NI A	Physician(s) owned	Influence	0.000	UnitedHealth Group Incorporated		4

				PA	KI 1	A - DE I AI	L OF INSURANC		JOLL	ING COMPANT	SISIEW				
1	2	3	4	5	6	7	8	9	10	11	12	13	14	15	16
·	_			_	-		_				Type	If		' '	'
											of Control	Control		,] ,
											(Ownership,	is		ls an] ,
						Name of Securities			Relation-		Board,	Owner-		SCA] ,
						Exchange		Domi-	ship		Management,	ship		Filina] ,
		NAIC				if Publicly Traded	Names of	ciliary	to		Attorney-in-Fact,	Provide		Re-] ,
Croup			ID	Federal		(U.S. or	Parent, Subsidiaries		Reporting	Directly Controlled by	Influence,	Percen-	Ultimate Controlling	quired?] ,
Group Code	Group Name	Company Code	Number	RSSD	CIK	International)	Or Affiliates	Loca- tion	Entity	Directly Controlled by (Name of Entity/Person)	Other)			(Y/N)	*
Code	Group Name	00000	81-1956812	ROOD	CIK	international)	MedExpress Urgent Care Connecticut, P.C		NIA		Influence	tage 0.000	Entity(ies)/Person(s)	(1/N)	
		00000	82-1135336				MedExpress Orgent Care Connecticut, P.C	CT	NIA	Physician(s) owned	Influence	0.000	UnitedHealth Group Incorporated UnitedHealth Group Incorporated		44
		00000	47-4308614				MedExpress Orgent Care Illinois, P.C.	IL	NIA	Physician(s) owned	Influence	0.000	UnitedHealth Group Incorporated		4
		00000	81-5353472				MedExpress Urgent Care Towa, P.C.	IA	NIA	Physician(s) owned	Influence	0.000	UnitedHealth Group Incorporated		4
		00000	47-1919283				MedExpress Orgent Care Kansas, P.A.	KS	NIA	Physician(s) owned	Influence	0.000	UnitedHealth Group Incorporated		4
		00000	82-1719888				MedExpress Urgent Care Maine, Inc.	ME	NI A	Urgent Care Holdings, Inc.	Ownership	100.000	UnitedHealth Group Incorporated		
		00000	81-1125396				MedExpress Urgent Care Minnesota P.C.	MN	NIA	Physician(s) owned	Influence	0.000	UnitedHealth Group Incorporated		4
		00000	47-3132625				MedExpress Urgent Care Missouri P.C.	MO	NI A	Physician(s) owned	Influence	0.000	UnitedHealth Group Incorporated		4
		00000	82-0631738	.			MedExpress Urgent Care New Hampshire, Inc.	NH	NI A	Urgent Care Holdings, Inc.	Ownership	100.000	UnitedHealth Group Incorporated		ļ
		00000	. 81-5138747				MedExpress Urgent Care North Carolina, P.C.	NC	NI A	Physician(s) owned	Influence	0.000	UnitedHealth Group Incorporated		4
1							MedExpress Urgent Care of Boynton Beach, LLC								
		00000	. 20-2545363					FL	NI A	MedExpress Development, LLC	Ownership	100.000	UnitedHealth Group Incorporated		ļl
		00000	82-1919436				MedExpress Urgent Care Oregon, P.C.	OR	NI A	Physician(s) owned	Influence	0.000	UnitedHealth Group Incorporated		4
		00000	81–5362765				MedExpress Urgent Care Rhode Island, P.C	RI	NI A	Physician(s) owned	Influence	0.000	UnitedHealth Group Incorporated		4
		00000	81-5380706				MedExpress Urgent Care South Carolina, P.C.	SC	NI A	Physician(s) owned	Influence	0.000	UnitedHealth Group Incorporated		4
		00000	47–5147441				MedExpress Urgent Care Texas, P.A.	TX	NI A	Physician(s) owned	Influence	0.000	UnitedHealth Group Incorporated		4
		00000	82-2443118				MedExpress Urgent Care Washington, P.C.	WA	NI A	Physician(s) owned	Influence	0.000	UnitedHealth Group Incorporated		4
		00000	81-4281678				MedExpress Urgent Care Wisconsin, S.C.	WI	NI A	Physician(s) owned	Influence	0.000	UnitedHealth Group Incorporated		4
		00000					MedExpress Urgent Care, Inc Ohio MedExpress Urgent Care, Inc West Virginia	0H	NI A	Urgent Care Holdings, Inc.	Ownership	100.000	UnitedHealth Group Incorporated		·
		00000	26-4546400				MedExpress Orgent Care, Inc. — West Virginia	WV	NI A	Physician(s) owned	Influence	0.000	UnitedHealth Group Incorporated		1 , 1
		00000	47-1804667				MedExpress Urgent Care, P.C. — Georgia	GA	NIA	Physician(s) owned	Influence	0.000	UnitedHealth Group Incorporated		1
		00000	90-0929572				MedExpress Urgent Care, P.C. — Indiana	IN	NIA	Physician(s) owned	Influence	0.000	UnitedHealth Group Incorporated		4
		00000	45-3461101				MedExpress Orgent Care, P.C. — Maryland	MD	NIA	Physician(s) owned	Influence	0.000	UnitedHealth Group Incorporated		4
			10 0101101				MedExpress Urgent Care, P.C. — Massachusetts			Thyororan(o) owned	THI TUCHOO		om tourcum aroup moorporated		
		00000	47-1857908				mode.npr. coo or gont our o, 1.10. macoustidotto	MA	NIA	Physician(s) owned	Influence	0.000	UnitedHealth Group Incorporated	!	4
		00000	46-4793937				MedExpress Urgent Care, P.C. — Michigan	MI	NI A	Physician(s) owned	Influence	0.000	UnitedHealth Group Incorporated		4
		00000	47-1824365				MedExpress Urgent Care, P.C. — Oklahoma	OK	NI A	Physician(s) owned	Influence	0.000	UnitedHealth Group Incorporated		4
		00000	26-3750502				MedExpress Urgent Care, P.C Pennsylvania .	PA	NI A	Physician(s) owned	Influence	0.000	UnitedHealth Group Incorporated		4
		00000	. 45-4973138				MedExpress Urgent Care, P.C Tennessee	TN	NI A	Physician(s) owned	Influence	0.000	UnitedHealth Group Incorporated		4
		00000	. 45-3123110				MedExpress Urgent Care, P.C Virginia	VA	NI A	Physician(s) owned	Influence	0.000	UnitedHealth Group Incorporated		4
		00000	83-1565124				MedExpress Urgent Care, P.S.C Kentucky	KY	NI A	Physician(s) owned	Influence	0.000	UnitedHealth Group Incorporated		4
		00000	. 45-5436856				MedExpress, Inc. — Delaware	DE	NI A	Physician(s) owned	Influence	0.000	UnitedHealth Group Incorporated		4
	UnitedHealth Group Incorporated	12756	20-3391186				Medica Health Plans of Florida, Inc.	FL	IA	United HealthCare Services, Inc.	Ownership	100.000	UnitedHealth Group Incorporated		·
0707	UnitedHealth Group Incorporated	12155	01-0788576				Medica HealthCare Plans, Inc.	FL	IA	United HealthCare Services, Inc.	Ownership	100.000	UnitedHealth Group Incorporated		·
			75-2566987	-			Medical Clinic of North Texas PLLC	TX	NIA	USMD Affiliated Services	Ownership	100.000	UnitedHealth Group Incorporated		·
		00000					Medical Hilfe S.A	CHL	NIA NIA	Saden S.A.	Ownership.	0.000	UnitedHealth Group Incorporated UnitedHealth Group Incorporated		
		00000	95-4708497				Medical Support Los Angeles, Inc.	CA	NI A	MSLA Management LLC	Ownership	100.000	UnitedHealth Group Incorporated		
		00000	26-0636717				Medical Surgical Centers of America, Inc.	DE	NIA	ASC Network, LLC	Ownership	100.000	UnitedHealth Group Incorporated		1
		00000	32-0037402	1			Medical Transportation Services, LLC	FL	NIA	United HealthCare Services, Inc.	Ownership.	100.000	UnitedHealth Group Incorporated		
		00000	20-4635837				Medication Management Systems, Inc.	MN	NI A	Genoa Healthcare LLC	Ownership	100.000	UnitedHealth Group Incorporated		
		00000	02-0651651				MedPro Rx, Inc.	NC	NI A.	Diplomat Pharmacy, Inc.	Ownership	100.000	UnitedHealth Group Incorporated		
		00000	75-2515691				MedSynergies, LLC	DE	NI A	Mustang Razorback Holdings, Inc.	Ownership	100.000	UnitedHealth Group Incorporated		[
		00000	58-2101921				Melbourne Surgery Center, LLC	GA	NI A	Surgical Care Partners of Melbourne, LLC	Ownership	100.000	UnitedHealth Group Incorporated		
		00000	82-4964787	.			Memorial City Holdings, LLC	DE	NI A	SCA-Memorial City, LLC	Ownership	51.000	UnitedHealth Group Incorporated		2
		00000	82-3689933				Memorial City Partners, LLC	DE	NI A	Memorial City Holdings, LLC	Ownership	51.000	UnitedHealth Group Incorporated		2
		00000	. 95-4688463				Memorial Healthcare IPA, GP	CA	NI A	Physician(s) owned	Influence	0.000	UnitedHealth Group Incorporated		4
1							MemorialCare Surgical Center at Saddleback,								
		00000	20-3678259				LLC	CA	NI A	Beach Surgical Holdings LLC	Ownership	53.157	UnitedHealth Group Incorporated		2
		00000	52-2303928				Metropolitan Medical Partners, LLC	MD	NI A	SCA-Chevy Chase, LLC	Ownership	61.720	UnitedHealth Group Incorporated		2
1		00000	00.00000				Metropolitan Medical Transportation IPA, LLC	1 P.	No. 4	T :W 1 110		400 000		1	1
		00000	20-8998927				MOLIONA II.O	NY	NI A	TriMed, LLC	Ownership		UnitedHealth Group Incorporated		·····
		00000	38-3861395				MGH/SCA, LLC	CA	NI A	Marin Surgery Holdings, Inc	Ownership	99.000	UnitedHealth Group Incorporated		2

				PA		A - DE I AI	L OF INSURANCE		TOLL	ING COMPAIN	SISIEIVI				
1	2	3	4	5	6	7	8	9	10	11	12	13	14	15	16
											Type	lf			
											of Control	Control			
											(Ownership,	is		ls an	
						Name of Securities			Relation-		Board,	Owner-		SCA	
						Exchange		Domi-	ship		Management,	ship		Filina	
		NAIC				if Publicly Traded	Names of	ciliary	to		Attorney-in-Fact,	Provide		Re-	
Group		Company	ID	Federal		(U.S. or	Parent, Subsidiaries	Loca-	Reporting	Directly Controlled by	Influence.	Percen-	Ultimate Controlling	auired?	
Code	Group Name	Code	Number	RSSD	CIK	International)	Or Affiliates	tion	Entity	(Name of Entity/Person)	Other)	tage	Entity(ies)/Person(s)	(Y/N)	*
0000	0.0apa	00000	27-2252446		- U.I.		MHC Real Estate Holdings. LLC	CA	NIA	Monarch Management Services, Inc.	Ownership	100.000	UnitedHealth Group Incorporated	(1,111)	+
		00000	80-0507474				MHCH. Inc.	CA	NI A	Physician(s) owned	Influence	0.000	UnitedHealth Group Incorporated		4
		00000	36-4600281				MIAMI SURGERY CENTER, LLC	DE	NI A	SCA-Doral, LLC	Ownership	50.180	UnitedHealth Group Incorporated		2
		00000	20-3345412				Midlands Orthopaedics Surgery Center, LLC	SC	NI A	SCA-Midlands, LLC	Influence	49.000	UnitedHealth Group Incorporated		5
		00000	20-8103522				Midwest Center for Day Surgery, LLC	IL	NIA	Advocate-SCA Partners, LLC	Ownership	53.880	UnitedHealth Group Incorporated		2
							Mid-West National Life Insurance Company of								
0707	UnitedHealth Group Incorporated	66087	62-0724538				Tennessee	TX	IA	HealthMarkets, LLC	Ownership	100.000	UnitedHealth Group Incorporated		<u>-</u>
		00000	83-0543458				Mile High SurgiCenter, LLC	CO	NI A	SCA-Denver Physicians Holdings, LLC	Ownership	55.000	UnitedHealth Group Incorporated		2
		00000	30-0445773 63-0883553				Mobile Medical Services, P.C.	NY	NIA	Physician(s) ownedSCA-Mobile. LLC	Influence	0.000	UnitedHealth Group Incorporated	l	4
		00000	31-1191553				Mobile-SC, LTD	AL	NIA	Healthcare Solutions. Inc.	Ownership	100.000	UnitedHealth Group Incorporated UnitedHealth Group Incorporated		5
		00000	22-3935634				Monarch Health Plan, Inc.		NIA	Physician(s) owned	Influence	0.000	UnitedHealth Group Incorporated		4
		00000	33-0587660				Monarch HealthCare. A Medical Group. Inc.	CA	NIA	Physician(s) owned	Influence	0.000	UnitedHealth Group Incorporated		4
		00000	30-0606451				Monarch Hospice, LLC	CA	NIA	Physician(s) owned	Influence	0.000	UnitedHealth Group Incorporated		4
		00000	45-3142852				Monarch Management Services, Inc.	DE	NI A	Collaborative Care Holdings, LLC	Ownership	100.000	UnitedHealth Group Incorporated		
i			1				Montgomery Surgery Center Limited Partnershi								
		00000	52-1401868					MD	NI A	Maryland Ambulatory Centers	Ownership		UnitedHealth Group Incorporated		22
		00000	20-5892451				Mosaic Management Services, Inc.	CA	NI A	Physician(s) owned	Influence	0.000	UnitedHealth Group Incorporated		4
		00000	35-2566612				Mountain View Medical Group, LLC	CO	NI A	OptumCare Holdings Colorado, LLC	Ownership	100.000	UnitedHealth Group Incorporated		
		00000	81–1633765				MSLA Management LLC	DE	NI A	Logistics Health, Inc.	Ownership	100.000	UnitedHealth Group Incorporated		
		00000	62–1506649				Mt. Pleasant Surgery Center, L.P	TN	NI A	SCA-Mt. Pleasant, LLC	Ownership	99.000	UnitedHealth Group Incorporated		2
		00000	00 4005400				W. L	DDA	NII A	Esho — Empresa de Serviços Hospitalares		00.000			
		00000	98-1285432				Multiangio Ltda	BRA OK	NIA	S.A	Ownership	93.000	UnitedHealth Group Incorporated UnitedHealth Group Incorporated		2
		00000	47-1935798				Mustang Razorback Holdings, Inc.	DE	NIA	Surgery Center of Muskogee, LLC Optum360 Solutions, LLC	Ownership	100.000	UnitedHealth Group Incorporated		
		00000	26-2564744				My Wellness Solutions, LLC	. DE	NIA	OptumHealth Care Solutions, LLC	Ownership	100.000	UnitedHealth Group Incorporated		
		00000	20-3236839				NAMM Holdings, Inc.	DE	NIA	Aveta Inc.	Ownership.	100.000	UnitedHealth Group Incorporated		
		00000	56-2627070				NAMM Medical Group Holdings, Inc.	CA	NIA	Physician(s) owned	Influence	0.000	UnitedHealth Group Incorporated		4
		00000	61-1627269				NAMM MGH, Inc.	CA	NI A	Physician(s) owned	Influence	0.000	UnitedHealth Group Incorporated		4
0707	UnitedHealth Group Incorporated	98205	73-1187572				National Foundation Life Insurance Company	TX	IA	Enterprise Life Insurance Company	Ownership	100.000	UnitedHealth Group Incorporated		
		00000	47-2336925				National MedTrans, LLC	NY	NI A	Specialty Benefits, LLC	Ownership	100.000	UnitedHealth Group Incorporated		
9707	UnitedHealth Group Incorporated	95251	76-0196559				National Pacific Dental, Inc.	TX	IA	Dental Benefit Providers, Inc.	Ownership	100.000	UnitedHealth Group Incorporated		
		00000	36-3549627				National Surgery Centers, LLC	DE	NI A	Surgical Care Affiliates, LLC	Ownership	100.000	UnitedHealth Group Incorporated		
		00000	45-5542014				Navigator Health Services, LLC	MI	NI A	Diplomat Pharmacy, Inc.	Ownership	100.000	UnitedHealth Group Incorporated	ļ	
0707	UnitedHealth Group Incorporated	00000 95123	84-2283691 65-0996107				Naviguard, Inc.	DE	NI A	UnitedHealth Group Ventures, LLC UnitedHealthcare, Inc.	Ownership	100.000 100.000	UnitedHealth Group Incorporated		
0707	oniteumeaith Group Incorporated	95123	20-4755277				Neighborhood Health Partnership, Inc Netwerkes, LLC	FL	NIA	Optum360 Solutions, LLC	Ownership	100.000	UnitedHealth Group Incorporated UnitedHealth Group Incorporated		·
0707	UnitedHealth Group Incorporated	95758	20-4755277 88-0228572				Nevada Pacific Dental	NV	NIA	Dental Benefit Providers, Inc.	Ownership	100.000	UnitedHealth Group Incorporated		
וטוע	om teurearth droup meorporated						New Orleans Regional Physician Hospital	INV	IM	Dental Deletit Floviders, IIIC.	- Owner 9111 P	100.000	on teurearth droup meorporated		
		00000	72-1267232				Organization, L.L.C.	LA	NI A	UnitedHealthcare, Inc.	Ownership	100.000	UnitedHealth Group Incorporated		
		00000	84-1250135				New West Physicians, Inc.	CO	NIA	Newton Holdings, LLC	Ownership.	100.000	UnitedHealth Group Incorporated		
		00000	30-1080342				Newton Holdings, LLC	DE	NI A	Collaborative Care Holdings, LLC	Ownership	80.100	UnitedHealth Group Incorporated		2
		00000	26-2995765				Nifty After Fifty/Monarch, LLC	CA	NI A	Physician(s) owned	Influence	0.000	UnitedHealth Group Incorporated		4
		1					North American Medical Management California	,					1		
		00000	33-0673955				Inc	TN	NI A	NAMM Holdings, Inc.	Ownership	100.000	UnitedHealth Group Incorporated		
		00000	27–2248103				North Dallas Surgical Center, LLC	DE	NI A	THR-SCA Holdings, LLC	Influence	0.000	.UnitedHealth Group Incorporated		5
							North Puget Sound Oncology Equipment Leasing	147.7			l	40	L		
		00000	20-2564137				Company, LLC	WA	NI A	Everett MSO, Inc.	Ownership	100.000	UnitedHealth Group Incorporated		
		00000	88-0245121				Northern Nevada Health Network, Inc.	NV	NI A	Sierra Health Services, Inc.	Ownership	100.000	UnitedHealth Group Incorporated		· · · · · · · · · · · · · · · · · · ·
		00000 00000	63-1240726 81-0399251				Northern Rockies Surgery Center, L.P Northern Rockies Surgicenter, Inc	TN	NI A NI A	Northern Rockies Surgicenter, Inc National Surgery Centers, LLC	Influence	40.000	UnitedHealth Group Incorporated UnitedHealth Group Incorporated		5
		00000	95-4748023				Northern Hockies Surgicenter, Inc.	. M1 . CA	NIA	Physician(s) owned	Influence	0.000	UnitedHealth Group Incorporated		4
		00000	37-1007387				Northwest Surgicare, LLC	DE	NIA	Surgery Center Holding, LLC	Ownership	100.000	UnitedHealth Group Incorporated		
		00000	75-2494046				Northwest Surgicare, Ltd.	IL	NIA	Northwest Surgicare, LLC	Ownership.	62.000	UnitedHealth Group Incorporated		2
		0000	040404	1			procedures congresses, Ltd		+tv1/\	Inot things out ground, LLO	viiiivi viiii p		- on tour location of our Hillout Put a tea		

				FA		A - DE I AI	L OF INSURANC		TOLL	ING COMPANT	SISIEIVI				
1	2	3	4	5	6	7	8	9	10	11	12	13	14	15	16
											Type	If			
											of Control	Control			
											(Ownership,	is		ls an	
						Name of Securities			Relation-		Board,	Owner-		SCA	
						Exchange		Domi-	ship		Management,	ship		Filina	
		NAIC				if Publicly Traded	Names of	ciliary	to		Attorney-in-Fact,	Provide		Re-	
Group		Company	ID	Federal		(U.S. or	Parent, Subsidiaries	Loca-	Reporting	Directly Controlled by	Influence,	Percen-	Ultimate Controlling	quired?	
Code	Group Name	Code	Number	RSSD	CIK	International)	Or Affiliates	tion	Entity	(Name of Entity/Person)	Other)	tage	Entity(ies)/Person(s)	(Y/N)	*
0000	0.04p . ta	00000	61-1855159	11002	0	international)	NPN IPA Washington, PLLC	WA	NIA	Physician(s) owned	Influence	0.000	UnitedHealth Group Incorporated	(1711)	4
		00000	56-1963226				NSC Greensboro West, LLC	DE	NI A	National Surgery Centers, LLC	Influence	49.000	UnitedHealth Group Incorporated		5
		00000	56-1775016				NSC Greensboro, LLC	DE	NI A	National Surgery Centers, LLC	Ownership	100.000	UnitedHealth Group Incorporated		
		00000	36-4210296				NSC Lancaster, LLC	DE	NI A	National Surgery Centers, LLC	Ownership	100.000	UnitedHealth Group Incorporated		
		00000	91-1553479				NSC Seattle, Inc.	WA	NI A	National Surgery Centers, LLC	Ownership	100.000	UnitedHealth Group Incorporated		
		00000	33-0812824				NSC Upland, LLC	DE	NI A	National Surgery Centers, LLC	Ownership	100.000	. UnitedHealth Group Incorporated		
		00000	81-3764590				Oak HC/FT LDI Blocker, LLC	DE	NI A	Diplomat Pharmacy, Inc.	Ownership	100.000	UnitedHealth Group Incorporated		
		00000	83-4364718				OC Cardiology Practice Partners, LLC	DE	NI A	SC Affiliates, LLC	Ownership	100.000	UnitedHealth Group Incorporated		
		00000	98-1454609	-			Omesa SpA	CHL	NI A	Vida Integra S.A.	Ownership	99.996	UnitedHealth Group Incorporated		ļ
		00000	98-1454609 27-0062838				Omesa SpA	CHL DE	NIA	Saden S.A.	Ownership	0.004	UnitedHealth Group Incorporated UnitedHealth Group Incorporated		
		00000	UUUZUUU				VIIIITIOTATIII, LLU	ut	NI A	Pacífico S.A. Entidad Prestadora de Salud	owner strip	100.000	Jointeanearth Group Incorporated		l
		00000	98-1456252		I		Oncocare S.A.C.	PER	NIA	EPQ	Ownership	80.000	UnitedHealth Group Incorporated		2
		00000	26-1914835				OPHTHALMOLOGY SURGERY CENTER OF DALLAS, LLC	TX	NIA	THR-SCA Holdings, LLC	Influence	0.000	UnitedHealth Group Incorporated		5
0707	UnitedHealth Group Incorporated	96940	52-1518174				Optimum Choice. Inc.	MD	IA	United HealthCare Services, Inc.	Ownership	100.000	UnitedHealth Group Incorporated		
	offication of our moorporator	00000	47-0858534	3202702			Optum Bank, Inc.	UT	NIA	OptumHealth Financial Services, Inc.	Ownership.	100.000	UnitedHealth Group Incorporated		
		00000	36-3437660				Optum Biometrics, Inc.	IL	NI A	OptumHealth Care Solutions, LLC	Ownership	100.000	UnitedHealth Group Incorporated		
		00000	26-0683057				Optum Care Services Company	TN	NI A	Inspiris, Inc.	Ownership	100.000	UnitedHealth Group Incorporated		
		00000	83-1959511				Optum Care, Inc.	DE	NI A	Collaborative Care Services, Inc.	Ownership	100.000	UnitedHealth Group Incorporated		
		00000	75-2778455				Optum Clinic, P.A.	TX	NI A	Physician(s) owned	Influence	0.000	UnitedHealth Group Incorporated		4
		00000	37-1782217				Optum Clinics Holdings, Inc	DE	NI A	Collaborative Care Holdings, LLC	Ownership	100.000	UnitedHealth Group Incorporated		
		00000	38-3969193				Optum Clinics Intermediate Holdings, Inc	DE	NI A	Optum Clinics Holdings, Inc.	Ownership	100.000	UnitedHealth Group Incorporated		
		00000					Optum Digital Health Holdings, LLC	DE	NI A	Consumer Wellness Solutions, Inc.	Ownership	100.000	UnitedHealth Group Incorporated		
		00000	00 4005400				0.4 5: (1.1 0.111: 14.10	I DI	NII 4	UnitedHealthcare International VIII S.à	0 1:	400.000			
		00000	. 98–1325466				Optum Finance (Ireland) Unlimited Company Optum Global Solutions (India) Private	IRL	NI A	r.I	Ownership	100.000	UnitedHealth Group Incorporated		
		00000	98-1103015				Limited	IND	NIA	Optum Global Solutions International B.V.	Ownership	99.999	UnitedHealth Group Incorporated		
		00000	196-1103015				Optum Global Solutions (India) Private	IND	NI A	optum Grobal Solutions International B.V.	. Owner Ship	99.999	Unitednearth Group Incorporated		
		00000	98-1103015				Limited	IND	NI A	UnitedHealth International, Inc.	Ownership	0.001	.UnitedHealth Group Incorporated		
		00000	98-1097776				Optum Global Solutions (Philippines), Inc.	PHL	NIA	Optum Global Solutions International B.V.	Ownership	99.991	UnitedHealth Group Incorporated		2
		00000	98-1201187				Optum Global Solutions International B.V	NLD	NI A	Optum Technology, LLC	Ownership.	97.480	UnitedHealth Group Incorporated		
		00000	98-1201187				Optum Global Solutions International B.V.	NLD	NI A	OptumHealth International B.V.	Ownership	2.520	UnitedHealth Group Incorporated		
		00000	04-3574101				Optum Government Solutions, Inc.	DE	NI A	OptumInsight, Inc.	Ownership	100.000	UnitedHealth Group Incorporated		
							Optum Health & Technology (Hong Kong) Limite								
		00000						CHN	NI A	OptumHealth International B.V	Ownership	100.000	. UnitedHealth Group Incorporated		
							Optum Health & Technology (India) Private								
		00000	. 98–1095799				Limited	IND	NI A	OptumHealth International B.V.	Ownership	99.999	UnitedHealth Group Incorporated		
		00000	00 4005700		1		Optum Health & Technology (India) Private	IND	NII A	Indianal Balanciana I Harlin	0	0.001	Haidadha Idh Carra Iarra and I		
		00000	. 98–1095799				Limited	IND	NI A	United Behavioral Health	Ownership	0.001	UnitedHealth Group Incorporated		
		00000	98-1097886		I		Optum Health & Technology (Singapore) Pte.	SGP	NIA	OptumHealth International B.V.	Ownership.	100.000	UnitedHealth Group Incorporated		
		00000	20-2149493				Optum Health & Technology (US), LLC		NIA	OptumHealth Holdings, LLC	Ownership	100.000	UnitedHealth Group Incorporated		
			20 2140400				Optum Health & Technology Holdings (US), Inc			optumicartir norumgs, LLO	owner strip		om tearearth aroup meorporated		
		00000	43-1747235	.]	l	l		MO	NI A	Optum, Inc	Ownership	100.000	UnitedHealth Group Incorporated	l	L
							Optum Health & Technology Serviços do Brasil						1		
		00000	98-1184561	.			Ltda.	BRA	NI A	Optum Global Solutions International B.V.	Ownership	99.998	UnitedHealth Group Incorporated	 	<u> </u>
							Optum Health & Technology Serviços do Brasil								
		00000	98-1184561	.			Ltda.	BRA	NI A	OptumInsight, Inc.	Ownership	0.002	UnitedHealth Group Incorporated		
		00000	98-1276517				Optum Health and Technology FZ-LLC	ARE	NIA	Optum Global Solutions International B.V.	Ownership	100.000	UnitedHealth Group Incorporated		
		00000	46-2385459	-			Optum Health Plan of California	DE	NI A	OptumCare Holdings, LLC	Ownership	100.000	UnitedHealth Group Incorporated		ļ
		0	00 100====		I					Optum Health & Technology Holdings (US),	l		l		
		00000	98-1097921				Optum Health Services (Canada) Ltd.	CAN	NI A	Inc.	Ownership	100.000	UnitedHealth Group Incorporated		
		00000	98-1406274	-			Optum Health Solutions (Australia) Pty Ltd	AUS	NI A	Optum UK Solutions Group Limited	Ownership	100.000	UnitedHealth Group Incorporated		
		00000	. 98-1147355				Optum Health Solutions (UK) Limited	GBR	NI A	Optum UK Solutions Group Limited	Ownership	100.000	UnitedHealth Group Incorporated		

						~ - DL IAI	L OF INSURAINC	<i>,</i>	IOLD		OIOILIN				
1	2	3	4	5	6	7	8	a	10	11	12	13	14	15	16
' '	2		7	J	U	·	· ·		10	'''	Type	If	17	10	10
											of Control	Control			
											(Ownership,	is		ls an	
						Name of Securities			Relation-		Board,	Owner-		SCA	
						Exchange		Domi-	ship		Management,	ship		Filing	
		NAIC				if Publicly Traded	Names of	ciliary	to		Attorney-in-Fact,	Provide		Re-	
Group		Company	ID	Federal		(U.Ś. or	Parent, Subsidiaries	Loca-	Reporting	Directly Controlled by	Influence.	Percen-	Ultimate Controlling	auired?	
Code	Group Name	Code	Number	RSSD	CIK	International)	Or Affiliates	tion	Entity	(Name of Entity/Person)	Other)	tage	Entity(ies)/Person(s)	(Y/N)	*
Occo	Croup Hamo	00000	58-2068880	TROOD	Unit	momatorial	Optum Healthcare of Illinois, Inc.	GA	NIA	Optum Women's and Children's Health, LLC	Ownership	100.000	UnitedHealth Group Incorporated	(1/11)	
		00000	20-0212381				Optum Hospice Pharmacy Services, LLC	DE	NIA	OptumRx Health Solutions, LLC	Ownership	100.000	UnitedHealth Group Incorporated		
		00000	11-2997132				Optum Infusion Services 100, Inc.	NY	NIA	Optum Infusion Services 500, Inc.	Ownership	100.000	UnitedHealth Group Incorporated		
		00000	11-3485985				Optum Infusion Services 100, Inc.	NY	NIA	Optum Infusion Services 100, Inc.	Ownership	100.000	UnitedHealth Group Incorporated		
		00000	27-1533840				Optum Infusion Services 103, LLC	DE	NIA	Serguinox Holdings LLC	Ownership	100.000	UnitedHealth Group Incorporated		
		00000	55-0802777				Optum Infusion Services 201, Inc.	FL	NIA	Ambient Healthcare, Inc.	Ownership	100.000	UnitedHealth Group Incorporated		
		00000	20-4881413				Optum Infusion Services 201, Inc.	FL	NIA	Ambient Healthcare, Inc.	Ownership	100.000	UnitedHealth Group Incorporated		
		00000	33-1012700				Optum Infusion Services 203, Inc.	FL	NIA	Ambient Healthcare, Inc.	Ownership	100.000	UnitedHealth Group Incorporated		
		00000	26-3738273				Optum Infusion Services 205, Inc.	FL	NIA	Ambient Healthcare, Inc.	Ownership	100.000	UnitedHealth Group Incorporated		
		00000	63-1284325				Optum Infusion Services 206, Inc.	AL	NIA	Ambient Healthcare, Inc.	Ownership.	100.000	UnitedHealth Group Incorporated		
		00000	63-0964525				Optum Infusion Services 207, Inc.	AL	NIA	Optum Infusion Services 206, Inc.	Ownership	100.000	UnitedHealth Group Incorporated		
		00000	20-4963945				Optum Infusion Services 208, Inc.	NC	NIA	Ambient Healthcare, Inc.	Ownership.	100.000	UnitedHealth Group Incorporated		
		00000	75-2196224				Optum Infusion Services 301, LP	OK	NIA	Optum Infusion Services 500. Inc.	Ownership	99.950	UnitedHealth Group Incorporated		
		00000	75-2196224				Optum Infusion Services 301, LP	0K	NIA	Optum Infusion Services 305, LLC	Ownership.	0.050	UnitedHealth Group Incorporated		
		00000	27-0668812				Optum Infusion Services 301, LLC	NE	NIA	Optum Infusion Services 500, Inc.	Ownership	100.000	UnitedHealth Group Incorporated		
		00000	26-2565032				Optum Infusion Services 305, LLC	DE	NIA	Optum Infusion Services 500, Inc.	Ownership	100.000	UnitedHealth Group Incorporated		
		00000	20-2303032				Optum Infusion Services 308, LLC	AZ	NIA	SCP Specialty Infusion, LLC	Ownership	100.000	UnitedHealth Group Incorporated		
		00000	02-0653265				Optum Infusion Services 401, LLC	CA	NIA	SCP Specialty Infusion, LLC	Ownership	100.000	UnitedHealth Group Incorporated		
		00000	26-4312858				Optum Infusion Services 401, LLC	CA	NIA	SCP Specialty Infusion, LLC	Ownership	100.000	UnitedHealth Group Incorporated		
		00000	47-0941801				Optum Infusion Services 402, LLC	CA	NIA	SCP Specialty Infusion, LLC	Ownership	100.000	UnitedHealth Group Incorporated		
		00000	93-1103256				Optum Infusion Services 403, LLC	OR	NIA	SCP Specialty Infusion, LLC	Ownership	100.000	UnitedHealth Group Incorporated		
		00000	27-3918706				Optum Infusion Services 404, LLC	DE	NIA	AxelaCare, LLC	Ownership	100.000	UnitedHealth Group Incorporated		
		00000	84-2822134				Optum Infusion Services 500, Inc.	DE	NIA	Optum Infusion Services 500, Inc.	Ownership	100.000	UnitedHealth Group Incorporated		
0707	UnitedHealth Group Incorporated	69647	31-0628424				Optum Insurance of Ohio, Inc.	OH	IA	OptumRx PBM of Maryland, LLC	Ownership	100.000	UnitedHealth Group Incorporated		
10101	officernealth droup incorporated	00000	46-4734521				Optum Labs Dimensions, Inc.	DE	NIA	Optum Labs. Inc.	Ownership	100.000	UnitedHealth Group Incorporated		
		00000	98-1249178				Optum Labs International (UK) Ltd.	GBR	NIA	Optum. Inc.	Ownership	100.000	UnitedHealth Group Incorporated		
		00000	46-1615964				Optum Labs Inc.	DE	NIA	Optum, Inc.	Ownership	100.000	UnitedHealth Group Incorporated		
		00000	98-1209730				Optum Life Sciences (Canada) Inc.	CAN	NIA	OptumInsight Life Sciences, Inc.	Ownership	100.000	UnitedHealth Group Incorporated		
		00000	30-1203730				Optum Management Consulting (Shanghai) Co.,	Unit	NI //	Optum Health & Technology Holdings (US),	owner strip		on teulearth droup monporated		
		00000	98-1098190				Ltd.	CHN	NIA	Inc.	Ownership	100.000	UnitedHealth Group Incorporated		
		00000	30-0826311				Optum Medical Services of California, P.C	CA	NIA	Physician(s) owned	Influence	0.000	UnitedHealth Group Incorporated		1
		00000	45-5424191				Optum Medical Services of Colorado, P.C.	CO	NIA	Physician(s) owned	Influence	0.000	UnitedHealth Group Incorporated		4
		00000	45-3866363				Optum Medical Services, P.C.	NC	NIA	Physician(s) owned	Influence	0.000	UnitedHealth Group Incorporated		1
0707	UnitedHealth Group Incorporated	11068	30-0029448				Optum Networks of New Jersey, Inc.	DE	IA	OrthoNet Holdings, Inc.	Ownership	100.000	UnitedHealth Group Incorporated		
	on tourcarti aroup moorporatou	00000	58-1873062				Optum of New York, Inc.	NY	NI A	Optum Women's and Children's Health, LLC	Ownership	100.000	UnitedHealth Group Incorporated		
		90000	30 10/0002				Optum Operations (Ireland) Unlimited Company			UnitedHealthcare International VII S.à r.I.	owner sirrp.		on tearestin aroup meorporates		
		00000	98-1097761				optum operations (Trefand) offilmited company	IRL	NI A	omteureartheare memational vii o.a i.i.	Ownership.	100.000	UnitedHealth Group Incorporated		
		90000	30 1037701				Optum Palliative and Hospice Care of				owner sirrp.		on tearestin aroup meorporates		
		00000	20-8911466				Pennsylvania, Inc.	TN	NI A	Hospice Inspiris Holdings, Inc.	Ownership	100.000	UnitedHealth Group Incorporated		
			20 0011100				Optum Palliative and Hospice Care of Texas,			Thospico moprific notaringo, mo.	omior on p		on tourcartin droup monporatou		
		00000	20-8911303				Inc.	TN	NI A	Hospice Inspiris Holdings, Inc.	Ownership	100.000	UnitedHealth Group Incorporated		
		00000	30-0226127				Optum Palliative and Hospice Care, Inc.	DE	NIA	Collaborative Care Holdings, LLC	Ownership	100.000	UnitedHealth Group Incorporated		
		00000	45-3629080				Optum Perks LLC	DE	NIA	OptumRx PBM of Illinois. Inc.	Ownership	58.000	UnitedHealth Group Incorporated		
		00000	45-3629080				Optum Perks LLC	DE	NIA	OptumRx Health Solutions, LLC	Ownership	42.000	UnitedHealth Group Incorporated		
		00000	84-2827343				Optum Pharmacy 701, LLC	DE	NIA	OptumRx Administrative Services, LLC	Ownership	100.000	UnitedHealth Group Incorporated		
		00000	46-2731176				Optum Pharmacy 702, LLC	IN	NIA	OptumRx PBM of Illinois. Inc.	Ownership	100.000	UnitedHealth Group Incorporated		
		00000	45-2532834				Optum Pharmacy 703, LLC	NV	NIA	OptumRx PBM of Illinois, Inc.	Ownership	100.000	UnitedHealth Group Incorporated		
		00000	20-2719823				Optum Pharmacy 704, Inc.	TX	NIA	BriovaRx of Florida, Inc.	Ownership	100.000	UnitedHealth Group Incorporated		
		00000	55-0824381				Optum Pharmacy 705, LLC	AL	NIA	BriovaRx of Maine, Inc.	Ownership	100.000	UnitedHealth Group Incorporated		
		00000	20-4515146				Optum Pharmacy 707, Inc.	CA	NIA	Salveo Specialty Pharmacy, Inc.	Ownership	100.000	UnitedHealth Group Incorporated		
		00000	20-4581265				Optum Public Sector Solutions, Inc.	DE	NIA	OptumInsight. Inc.	Ownership	100.000	UnitedHealth Group Incorporated		
		00000	46-3328009				Optum Rocket, Inc.	DE	NI A	OptumInsight, Inc.	Ownership	100.000	UnitedHealth Group Incorporated		
			26-0543382				Optum Senior Services, LLC	AL	NIA	Optum Hospice Pharmacy Services, LLC	Ownership	100.000	UnitedHealth Group Incorporated		
							1 - 1		F	1 -1 1					

				PA	KI 17	A - DE I AI	L OF INSURANC	J⊏ I	JOLL	NING COMPANT	SISIEI VI				
1	2	3	4	5	6	7	8	9	10	11	12	13	14	15	16
											Type	If		,	
											of Control	Control		,	
											(Ownership,	is		ls an	
						Name of Securities			Relation-		Board,	Owner-		SCA	
						Exchange		Domi-	ship		Management,	ship		Filing	
		NIAIO					Name of							5	
		NAIC	ın			if Publicly Traded	Names of	ciliary	to	D: # 0 + # 11	Attorney-in-Fact,	Provide	1.1112	Re-	
Group		Company	. ID	Federal	0114	(U.S. or	Parent, Subsidiaries	Loca-	Reporting	Directly Controlled by	Influence,	Percen-	Ultimate Controlling	quired?	_
Code	Group Name	Code	Number	RSSD	CIK	International)	Or Affiliates	tion	Entity	(Name of Entity/Person)	Other)	tage	Entity(ies)/Person(s)	(Y/N)	
										Optum Operations (Ireland) Unlimited				,	
		00000	98-1307821				Optum Services (Ireland) Limited	IRL	NI A	Company	Ownership	100.000	UnitedHealth Group Incorporated		
		00000	66-0870003				Optum Services (Puerto Rico) LLC	PR	NI A	UnitedHealthcare International III B.V	Ownership	100.000	UnitedHealth Group Incorporated		
		00000	45-4683454				Optum Services, Inc.	DE	NI A	Optum, Inc.	Ownership	100.000	UnitedHealth Group Incorporated		
		00000	00 4004000				Optum Solutions do Brasil — Tecnologia e	DD4		Amil Assistência Médica Internacional S.A.	0 1:	400.000		,	
		00000	98-1284698				Serviços de Suporte Ltda.	BRA	NIA	0	Ownership	100.000	UnitedHealth Group Incorporated		
		00000	00 1001000				Optum Solutions do Brasil — Tecnologia e	DDA	NIA	Cemed Care — Empresa de Atendimento Clínico Geral Ltda.	0	0.000	Heidelle Ide Occur Income and	,	
		00000	98-1284698				Serviços de Suporte Ltda.	BRA	NI A		Ownership	0.000	UnitedHealth Group Incorporated		
		00000	98-0644599				Ontum Colutions IIV Holdings Limited	CDD	NIA	Optum Health & Technology Holdings (US),	Ownership	100.000	United Health Group Incompared	1	
		00000	46-5713629				Optum Solutions UK Holdings Limited	GBR DE	NIA	Inc. OptumInsight, Inc.	Ownership	100.000	UnitedHealth Group Incorporated UnitedHealth Group Incorporated		
		00000						UE	NIA		Ownership				·
		00000	98-1097769 58-2205984				Optum UK Solutions Group Limited Optum Women's and Children's Health, LLC		NIA	Optum Solutions UK Holdings Limited My Wellness Solutions, LLC	Ownership	100.000	UnitedHealth Group Incorporated UnitedHealth Group Incorporated		4
		00000	30-0580620	3119994			Optum Women's and Children's Health, LLC	DE	NIA	United HealthCare Services, Inc.	Ownership	100.000	UnitedHealth Group Incorporated		
		00000	46-3983926	. 3113334			Optum360 Services, Inc.	DE	NIA	Optum Rocket Inc.	Ownership	69.000	UnitedHealth Group Incorporated		2
		00000	82-3446942				Optum360 Solutions, LLC	DE	NIA	OptumInsight, Inc.	Ownership	100.000	UnitedHealth Group Incorporated		2
		00000	46-3328307				Optum360, LLC	DE	NIA	Optum Rocket, Inc.	Ownership	69.000	UnitedHealth Group Incorporated		2
		00000	45-3007684				OptumCare ACO Florida, LLC	. FL	NIA	OptumCare ACO Holdings, LLC	Ownership	100.000	UnitedHealth Group Incorporated		2
		00000	45-3006976				OptumCare ACO Holdings, LLC	CA	NIA	OptumCare Management, LLC	Ownership	100.000	UnitedHealth Group Incorporated		
		00000	30-0940296				OptumCare ACO New Mexico, LLC	DE	NI A	OptumCare New Mexico, LLC	Ownership.	100.000	UnitedHealth Group Incorporated		
		00000	47-1422097				OptumCare Clinical Trials, LLC	DE	NIA	OptumCare Holdings, LLC	Ownership	100.000	UnitedHealth Group Incorporated		
		00000	35-2597463				OptumCare Colorado ASC, LLC	CO	NI A	OptumCare Colorado, LLC	Ownership	100.000	UnitedHealth Group Incorporated		
		00000	47-2218380				OptumCare Colorado Springs, LLC	CO	NIA	OptumCare Holdings Colorado, LLC	Ownership	100.000	UnitedHealth Group Incorporated		
		00000	47-2196783				OptumCare Colorado, LLC	CO	NI A	OptumCare Management, LLC	Ownership.	100.000	UnitedHealth Group Incorporated	.	
		00000	26-1508741				OptumCare Endoscopy Center New Mexico, LLC	NM	NI A	OptumCare New Mexico, LLC	Ownership	100.000	UnitedHealth Group Incorporated	. !	
		00000	82-2227280				OptumCare Florida CI, LLC	DE	NI A	OptumCare Florida, LLC	Ownership	100.000	UnitedHealth Group Incorporated	.	
		0000Ω	87-0408859				OptumCare Florida, LLC	DE	NI A	OptumCare Management, LLC	Ownership	100.000	UnitedHealth Group Incorporated	.	
		00000	30-0999065				OptumCare Holdings Colorado, LLC	CO	NI A	OptumCare Colorado, LLC	Ownership	85.000	UnitedHealth Group Incorporated	.	2
		00000	20-8571405				OptumCare Holdings New Mexico, LLC	NM	NI A	OptumCare Management, LLC	Ownership	100.000	UnitedHealth Group Incorporated	.	
		00000	56-2592163				OptumCare Holdings, LLC	CA	NI A	Collaborative Care Holdings, LLC	Ownership	100.000	UnitedHealth Group Incorporated	.	
		00000	95-4509662				OptumCare Management, LLC	CA	NI A	OptumCare Holdings, LLC	Ownership	100.000	UnitedHealth Group Incorporated	.	
		00000	20-4043287				OptumCare New Mexico, LLC	DE	NI A	OptumCare Holdings New Mexico, LLC	Ownership	100.000	UnitedHealth Group Incorporated	.	
		00000	13-4138668				OptumCare New York IPA, Inc.	NY	NI A	Inspiris, Inc.	Ownership	100.000	UnitedHealth Group Incorporated		
		00000	45-3462809	-			OptumCare South Florida, LLC	FL	NI A	OptumCare Management, LLC	Ownership	100.000	UnitedHealth Group Incorporated	.	
		00000	. 41-1591944				OptumHealth Care Solutions, LLC	DE	NI A	OptumInsight, Inc.	Ownership	100.000	UnitedHealth Group Incorporated		
		00000	47-0858530				OptumHealth Financial Services, Inc.	DE	NI A	OptumHealth Holdings, LLC	Ownership	100.000	UnitedHealth Group Incorporated	.	-
		00000	. 47-1192395				OptumHealth Holdings, LLC	DE	NI A	Optum, Inc.	Ownership	100.000	UnitedHealth Group Incorporated		
		00000	98-1106868				OptumHealth International B.V.	NLD	NI A	Catamaran S.á.r.I.	Ownership	100.000	UnitedHealth Group Incorporated		
		00000					OptumInsight Holdings, LLC	DE	NI A	Optum, Inc.	Ownership	100.000	UnitedHealth Group Incorporated		
		00000	98-1401978				OptumInsight India Private Limited	IND	NIA	ABCO International Holdings, LLC	Ownership	99.065	UnitedHealth Group Incorporated		
		00000	98-1401978				OptumInsight India Private Limited	IND	NIA	The Advisory Board Company	Ownership	0.935	UnitedHealth Group Incorporated		
		00000	04-3383745	-			OptumInsight Life Sciences, Inc.	DE	NIA	OptumInsight, Inc.	Ownership	100.000	UnitedHealth Group Incorporated		
		00000	41-1858498				OptumInsight, Inc.	DE	NIA	OptumInsight Holdings, LLC	Ownership	100.000	UnitedHealth Group Incorporated		
		00000	75-2578509				OptumRx Administrative Services, LLC	TX	NIA	OptumRx Holdings I, LLC OptumRx PBM of Illinois. Inc.	Ownership	100.000	UnitedHealth Group Incorporated		·
		00000	.31-1728846 47-4734235				OptumRx Discount Card Services, LLC	DE	NIA	OptumRx PBM of Illinois, Inc	Ownership	100.000	UnitedHealth Group Incorporated		
		00000					OptumRx Group Holdings, Inc.	. DE	NIA		Ownership		UnitedHealth Group Incorporated		
		00000	46-0666840 80-0870454				OptumRx Health Solutions, LLC	DE	NIA	OptumRx Administrative Services, LLC OptumRx Group Holdings, Inc	Ownership	100.000	UnitedHealth Group Incorporated		
		00000	00-00/0404	-			OptumRx Holdings I, LLC OptumRx Holdings, LLC	. DE	NIA	Optum. Inc.	Ownership	100.000	UnitedHealth Group Incorporated UnitedHealth Group Incorporated		1
		00000	34-1472211				OptumRx Home Delivery of Ohio, LLC	UE OH	NIA	OptumRx Health Solutions, LLC	Ownership	100.000	UnitedHealth Group Incorporated		
		00000	20-0218027	-			OptumRx IPA III, Inc.	NY	NIA	OptumRx PBM of Maryland, LLC	Ownership	100.000	UnitedHealth Group Incorporated		
		00000	20-0218027				OptumRx NY IPA. Inc.	NY	NIA	OptumRx. Inc.	Ownership	100.000	UnitedHealth Group Incorporated		·
		00000	27-3419292	-			OptumRx of Pennsylvania, LLC	DE	NIA	OptumRx Health Solutions, LLC	Owner ship	100.000	UnitedHealth Group Incorporated		
			11-2581812				OptumRx PBM of Illinois, Inc.	DE	NIA	OptumRx Administrative Services, LLC	Ownership	100.000	UnitedHealth Group Incorporated		1
		00000	11-2001012				Topiumin i Dim of Titinolo, Ilic.	. UE	+	TOP LUMBIA AUBITHO STIALINE SELVICES, LLC	Umilion 3111 P		- por intermediation of our filled political		

				PA		A - DE I AI	L OF INSURANC	, – [JOLL	HING COMPANT	SISIEIVI				
1	2	3	4	5	6	7	8	9	10	11	12	13	14	15	16
											Type	If			
											of Control	Control			
											(Ownership,	is		ls an	
						Name of Constition			Dalation						
						Name of Securities			Relation-		Board,	Owner-		SCA	
						Exchange		Domi-	ship		Management,	ship		Filing	
		NAIC				if Publicly Traded	Names of	ciliary	to		Attorney-in-Fact,	Provide		Re-	
Group		Company	ID	Federal		(U.S. or	Parent, Subsidiaries	Loca-	Reporting	Directly Controlled by	Influence,	Percen-	Ultimate Controlling	quired?	
Code	Group Name	Code	Number	RSSD	CIK	International)	Or Affiliates	tion	Entity	(Name of Entity/Person)	Other)	tage	Entity(ies)/Person(s)	(Y/N)	*
		00000	. 88-0361447				OptumRx PBM of Maryland, LLC	NV	NI A	OptumRx Health Solutions, LLC	Ownership	100.000	UnitedHealth Group Incorporated		
		00000	. 03-0592263				OptumRx PBM of Pennsylvania, LLC	PA	NI A	OptumRx of Pennsylvania, LLC	Ownership	100.000	UnitedHealth Group Incorporated		
		00000	26-1424534				OptumRx PBM of Puerto Rico, LLC	NV	NI A	OptumRx PBM of Maryland, LLC	Ownership	100.000	UnitedHealth Group Incorporated		
		00000	. 38-3693753				OptumRx PBM of Wisconsin, LLC	W1	NI A	OptumRx PBM of Illinois, Inc.	Ownership	100.000	UnitedHealth Group Incorporated		
		00000	. 16-1767416				OptumRx PD of Pennsylvania, LLC	PA	NI A	OptumRx of Pennsylvania, LLC	Ownership	100.000	UnitedHealth Group Incorporated		
		00000	. 88-0373347				OptumRx Pharmacy of Nevada, Inc.	NV	NI A	OptumRx Health Solutions, LLC	Ownership	100.000	UnitedHealth Group Incorporated		
		00000	47-3146510				OptumRx Pharmacy, Inc.	DE	NI A	OptumRx, Inc.	Ownership	100.000	UnitedHealth Group Incorporated		
		00000	. 33-0441200				OptumRx, Inc.	CA	NI A	OptumRx Holdings, LLC	Ownership	100.000	UnitedHealth Group Incorporated		
		00000	. 52-2016292	-			OptumServe Technology Services, Inc.	MD	NI A	OptumInsight, Inc.	Ownership	100.000	UnitedHealth Group Incorporated		·····
		00000	. 22-3883387				OREGON OUTPATIENT SURGERY CENTER, LLC	OR	NI A	Providence & SCA Off-Campus Holdings, LLC	Influence	51.180	UnitedHealth Group Incorporated		5
		00000	. 59-3125869	-			Orlando Center for Outpatient Surgery, L.P.	GA	NIA	Surgical Health of Orlando, LLC	Ownership	51.000	UnitedHealth Group Incorporated		2
		00000	. 46-2881462				Orthology Mid-Atlantic, Inc.	DE	NI A	Orthology, Inc.	Ownership	100.000	UnitedHealth Group Incorporated		· · · · · · · · · · · · · · · · · · ·
		00000	46-2742615 13-3960641	-			Orthology, Inc.	DE	NI A	UnitedHealth Group Ventures, LLC OptumHealth Care Solutions, LLC	Ownership	100.000	UnitedHealth Group Incorporated		·
		00000					OrthoNet Holdings, Inc.	DE	NIA		Ownership	100.000	UnitedHealth Group Incorporated		
		00000	. 13-3818652				OrthoNet LLC	NY	NI A	OrthoNet Holdings, Inc.	Ownership	100.000	UnitedHealth Group Incorporated		
		00000	13-4025898 26-2884306				OrthoNet New York IPA, Inc.		NI A NI A	OrthoNet Holdings, Inc.	Ownership	100.000	UnitedHealth Group Incorporated		
		00000	46-1581769				OrthoNet Services. Inc.	DE	NIA NIA	OrthoNet Holdings, Inc.	Ownership	100.000	UnitedHealth Group Incorporated UnitedHealth Group Incorporated		
		00000	. 20-0221966				OrthoNet West, Inc.	DE	NIA	OrthoNet Holdings, Inc.	Ownership	100.000			
			20-022 1900				OSB — Tecnologia e Serviços de Suporte Ltda.	UE	NI A	Amil Assistência Médica Internacional S.A.	owner snrp	100.000	UnitedHealth Group Incorporated		
		00000					OSB — Techlorogia e Serviços de Suporte Lida.	BRA	NIA	AMITI ASSISTENCIA MEGICA IIITENIACIONAL S.A.	Ownership	100.000	UnitedHealth Group Incorporated		
							OSB — Tecnologia e Serviços de Suporte Ltda.	DnA	NI A	Cemed Care — Empresa de Atendimento Clínico		100.000	on teunearth droup incorporated		
		00000					OOD - rechlorogra e derviços de duporte Etda.	BRA	NIA	Geral Ltda.	Ownership	0.000	UnitedHealth Group Incorporated		
		00000	41-1921007				Ovations. Inc.	DE	NIA	United HealthCare Services, Inc.	Ownership	100.000	UnitedHealth Group Incorporated		
		00000	06-1587795				Oxford Benefit Management, Inc.	CT	NI A	Oxford Health Plans LLC	Ownership	100.000	UnitedHealth Group Incorporated		
0707	UnitedHealth Group Incorporated	78026	22-2797560				Oxford Health Insurance, Inc.	NY	IA	UnitedHealthcare Insurance Company	Ownership	100.000	UnitedHealth Group Incorporated		
0707	UnitedHealth Group Incorporated	96798	06-1181201				Oxford Health Plans (CT), Inc.	CT	IA	Oxford Health Plans LLC	Ownership	100.000	UnitedHealth Group Incorporated		
0707	UnitedHealth Group Incorporated	95506	22-2745725				Oxford Health Plans (NJ), Inc.	NJ	IA	Oxford Health Plans LLC	Ownership	100.000	UnitedHealth Group Incorporated		
0707	UnitedHealth Group Incorporated	95479	06-1181200				Oxford Health Plans (NY), Inc.	NY	IA	Oxford Health Plans LLC	Ownership	100.000	UnitedHealth Group Incorporated		
		00000	52-2443751				Oxford Health Plans LLC	DE	NI A.	UnitedHealth Group Incorporated	Ownership	100.000	UnitedHealth Group Incorporated		
		00000	27-0008097				P2P Link, LLC	DE	NI A	SRPS, LLC	Ownership	100.000	UnitedHealth Group Incorporated		
		00000	75-2857077				Pacific Casualty Company, Inc.	HI	IA	USHEALTH Group, Inc.	Ownership	100.000	UnitedHealth Group Incorporated		
							PacifiCare Life and Health Insurance Company				·				
0707	UnitedHealth Group Incorporated	70785	35-1137395					IN	IA	United HealthCare Services, Inc.	Ownership	100.000	UnitedHealth Group Incorporated		
0707	UnitedHealth Group Incorporated	84506	95-2829463	.			PacifiCare Life Assurance Company	CO	IA	United HealthCare Services, Inc	Ownership	100.000	UnitedHealth Group Incorporated		
0707	UnitedHealth Group Incorporated	95617	94-3267522	.			PacifiCare of Arizona, Inc.	AZ	IA	United HealthCare Services, Inc.	Ownership	100.000	UnitedHealth Group Incorporated		
9707	_UnitedHealth Group Incorporated	95434	. 84–1011378				PacifiCare of Colorado, Inc.	CO	IA	United HealthCare Services, Inc	Ownership	100.000	UnitedHealth Group Incorporated		
0707	UnitedHealth Group Incorporated	95685	86-0875231	.			PacifiCare of Nevada, Inc.	NV		United HealthCare Services, Inc.	Ownership	100.000	UnitedHealth Group Incorporated		
		I		1			Pacífico S.A. Entidad Prestadora de Salud EPS							1	
		00000	. 98–1444613	.				PER	NI A	Empremédica S. A	Ownership	50.000	UnitedHealth Group Incorporated		2
		00000	. 48-1255983				Panama City Surgery Center, LLC	FL	NI A	SCA-Panama City Holdings, LLC	Ownership	53 . 120	UnitedHealth Group Incorporated		2
		00000	62-1595402	-			Paoli Ambulatory Surgery Center	PA	NI A	SCA-Paoli, LLC	Ownership	51.000	UnitedHealth Group Incorporated		2
		00000	. 62-1547618				Paoli Surgery Center, L.P.	TN	NI A	Paoli Ambulatory Surgery Center	Ownership	64.250	UnitedHealth Group Incorporated		2
ļ		00000	45–1484375	-			Park Hill Surgery Center, LLC	TX	NI A	THR-SCA Holdings, LLC	Influence	0.000	UnitedHealth Group Incorporated		5
		00000	. 20-4127100				Parkway Surgery Center, LLC	DE	NI A	SCA-Hagerstown, LLC	Ownership	73.690	UnitedHealth Group Incorporated		2
		00000	. 63-1271644	-			Pasteur Plaza Surgery Center GP, Inc.	DE	NI A	ASC Network, LLC	Ownership	100.000	UnitedHealth Group Incorporated		
		00000	. 20-2310011				PatientsLikeMe LLC	DE	NIA	United HealthCare Services, Inc.	Ownership	100.000	UnitedHealth Group Incorporated		
		00000	+				Patrimonio Autónomo Nueva Clínica - PANC	COL	NIA	Clínica del Country S.A.	Ownership	65.180	UnitedHealth Group Incorporated		2
		00000					Patrimonio Autónomo Nueva Clínica - PANC.	COL	NIA	Banmédica Internacional SpA	Ownership	9.670	UnitedHealth Group Incorporated		2
		00000 00000	60 1451147				Patrimonio Autónomo Nueva Clínica - PANC	COL TN	NIA	Promotora Country S.A	Ownership	0.230	UnitedHealth Group Incorporated		2
		00000	62-1451147 75-3265056				Payment Resolution Services, LLC	IN	NI A NI A	PrimeCare Medical Network, Inc.	Ownership	100.000	UnitedHealth Group Incorporated UnitedHealth Group Incorporated		
			10-320000				FUULV, IIIG.	UA	NI A	New Orleans Regional Physician Hospital	Owner Sill P	100.000	on teunearth Group incorporated		
0707	UnitedHealth Group Incorporated	13607	20-5662149	I			Peoples Health, Inc.	LA	IA	Organization, L.L.C.	Ownership	100 000	UnitedHealth Group Incorporated	1	
וטוע	Jointeurearth Group incorporated		., 20-0002 149				TI COPICO HEGITII, IIIC.	LM	.p	VI Yaiii Za Li VII, L.L.V	OMITCE 9111b**********************************	100.000	John teurearth droup meorporated		

				ГA	ri i	A - DE I AI	L OF INSURANCE	J⊑ [JOLL	HING CONIPAINT	3 I S I E IVI				
1	2	3	4	5	6	7	8	9	10	11	12	13	14	15	16
		-							-		Type	If			
											of Control	Control			
														1	
											(Ownership,	is		ls an	
						Name of Securities			Relation-		Board,	Owner-		SCA	
						Exchange		Domi-	ship		Management,	ship		Filing	
		NAIC				if Publicly Traded	Names of	ciliary	to		Attorney-in-Fact,	Provide		Re-	
Group		Company	ID	Federal		(U.Ś. or	Parent, Subsidiaries	Loca-	Reporting	Directly Controlled by	Influence,	Percen-	Ultimate Controlling	quired?	
Code	Group Name	Code	Number	RSSD	CIK	International)	Or Affiliates	tion	Entity	(Name of Entity/Person)	Other)	tage	Entity(ies)/Person(s)	(Y/N)	*
Oodc	Group Harrie	00000	20-5608977	ROOD	Oiix	international)	Perham Physical Therapy, LTD	MN	NIA	Physician(s) owned	Influence	0.000	UnitedHealth Group Incorporated	(1/14)	4
		90000	20-3000977				Perimeter Center for Outpatient Surgery, L.F	MIX	NI A	rnysician(s) owned	IIII Tuelice				
		00000	58-1978405				refilleter center for outpatrent surgery, L.F	GA	NIA	SHC Atlanta, LLC	Ownership	26.643	UnitedHealth Group Incorporated		2
		00000	1970403				Pharmaceutical Technologies Independent	UA	NI A	One Atlanta, LLC	owner strip	20.043		-	4
		00000	47-5449645					NY	NIA	Discourse Address I Taskers I and I am	Ownership	100.000	UnitedHealth Group Incorporated		
							Practice Association, LLC			Pharmaceutical Technologies, Inc.					
		00000	47-0764793				Pharmaceutical Technologies, Inc.	NE		Diplomat Pharmacy, Inc.	Ownership	100.000	UnitedHealth Group Incorporated		
		00000	23-2171049				Pharmacy Software Holdco, Inc.	PA	NI A	OptumRx Administrative Services, LLC	Ownership	100.000	UnitedHealth Group Incorporated	-	
										Diplomat Specialty Pharmacy of					
		00000	23-3012454				PharmTrack, LLC	NV	NI A	Philadelphia, LLC	Ownership	100.000	UnitedHealth Group Incorporated	-	
		00000	35-2288416				PHC Subsidiary Holdings, LLC	TX	NI A	United HealthCare Services, Inc.	Ownership	100.000	UnitedHealth Group Incorporated		
		00000	81-2902954	.			Physician Alliance of the Rockies, LLC	CO	NI A	New West Physicians, Inc.	Ownership	100.000	UnitedHealth Group Incorporated		
l							Physician Associates of the Greater San								
		00000					Gabriel Valley, a Medical Group	CA	NI A	Physician(s) owned	Influence	0.000	UnitedHealth Group Incorporated		4
		00000	30-0516435				Physician Partners Medical Group, Inc	CA	NI A	Physician(s) owned	Influence	0.000	UnitedHealth Group Incorporated		44
		00000	91-1822767				Physicians Care Network, L.L.C.	WA	NI A	Physician(s) owned	Influence	0.000	UnitedHealth Group Incorporated	_	4
		00000	59-3438026				PHYSICIANS DAY SURGERY CENTER, LLC	FL	NI A	SCA-Naples, LLC	Ownership	51.000	UnitedHealth Group Incorporated		2
0707	UnitedHealth Group Incorporated	11494	04-3677255				Physicians Health Choice of Texas, LLC	TX	I.A.	PHC Subsidiary Holdings, LLC	Ownership	100.000	UnitedHealth Group Incorporated		
			52-1162824				Physicians Health Plan of Maryland, Inc	MD	NI A	United HealthCare Services, Inc.	Ownership	100.000	UnitedHealth Group Incorporated		
			. 020202				injerorano nearti rian or maryrana, mor			Amil Assistência Médica Internacional S.A.				-	
		00000	98-1388873				Plano de Saúde Ana Costa Ltda.	BRA	14	7 Mari 7 Moord Corlora Moorda Tired Macronal C.A.	Ownership.	74.859	UnitedHealth Group Incorporated		2
		00000	98-1388873				Plano de Saúde Ana Costa Ltda.	BRA	IIA	Santos Administração e Participações S.A.	Influence	25.141	UnitedHealth Group Incorporated		5
							Plus One Health Management Puerto Rico, Inc.	DI I/C		odittos Adiititistração e rai trerpações o.A.	TITT TUCITOC.	20. 171		-	
		00000	66-0742844				Trus one hearth management ruerto mico, mc.	PR	NIA	Plus One Holdings, Inc.	Ownership	100.000	UnitedHealth Group Incorporated		
		00000	13-3613705				Plus One Holdings, Inc.	DE	NIA	OptumHealth Care Solutions, LLC	Ownership	100.000	UnitedHealth Group Incorporated		
		00000	80-0670247				PMI Acquisition, LLC	. DE	NIA		Ownership	100.000	UnitedHealth Group Incorporated		
			26-3148744				PMSI Holdings, LLC	DE	NIA	Progressive Enterprises Holdings, Inc.		100.000	UnitedHealth Group Incorporated		
		00000						. VE . FL		Progressive Enterprises Holdings, Inc.	Ownership				
		00000	59-3166848				PMSI Settlement Solutions, LLCPMSI. LLC		NI A	PMSI Holdings, LLC	Ownership	100.000	UnitedHealth Group Incorporated		
		00000	56-2422696					FL	NIA	PMSI Holdings, LLC	Ownership	100.000	UnitedHealth Group Incorporated		
							Polar II Fundo de Investimento em	201		UnitedHealthcare International IV S.á r.l.		400 000	l		
		00000	98-1083164				Participações Multiestrategia	BRA	NI A		Ownership	100.000	UnitedHealth Group Incorporated		
		00000	47-5563848				Polo Holdco, LLC	DE	NI A	Collaborative Care Holdings, LLC	Ownership	80 . 100	UnitedHealth Group Incorporated		2
		00000	46-0508606				Polyclinic Management Services Company, LLC	WA	NI A	Physician(s) owned	Influence	0.000	UnitedHealth Group Incorporated	-	4
		00000	46-5415205				POMCO Network, Inc.	NY	NI A	POMCO, Inc.	Ownership	100.000	UnitedHealth Group Incorporated		
		00000	15-0581348				POMCO, Inc.	NY	NI A	UMR, Inc	Ownership	100.000	UnitedHealth Group Incorporated		
		00000	33-0261822				Pomerado Outpatient Surgical Center, Inc	CA	NI A	ASC Network, LLC	Ownership	100.000	UnitedHealth Group Incorporated		
		00000	33-0752699	.			Pomerado Outpatient Surgical Center, L.P	CA	NI A	Pomerado Outpatient Surgical Center, Inc.	Ownership	57.500	UnitedHealth Group Incorporated		2
		00000	27-1454121				PPH Holdings, LLC	DE	NI A	Practice Partners in Healthcare, Inc	Ownership	100.000	UnitedHealth Group Incorporated		
		00000	75-2225186	.			Precision Dialing Services, Inc.	DE	NI A	USHEALTH Career Agency, Inc.	Ownership	100.000	UnitedHealth Group Incorporated	.	1
		00000	65-0683927				Preferred Care Partners Holding, Corp.	FL	NI A	United HealthCare Services, Inc.	Ownership	100.000	UnitedHealth Group Incorporated		
		00000	26-1845018				Preferred Care Partners Medical Group, Inc.	FL	NI A	Preferred Care Partners Holding, Corp.	Ownership	100.000	UnitedHealth Group Incorporated		
0707	UnitedHealth Group Incorporated	11176	65-0885893				Preferred Care Partners, Inc.	FL	IA	Preferred Care Partners Holding, Corp	Ownership	100.000	UnitedHealth Group Incorporated		
		00000	75-3265059				Premier Choice ACO. Inc.	CA		PrimeCare Medical Network, Inc.	Ownership	100.000	UnitedHealth Group Incorporated		
							The state of the s			SCA Premier Surgery Center of Louisville,			on touriour in or out moor por a tou		
l		00000	72-1378216				Premier Surgery Center of Louisville, L.P	TN	NIA	LLC	Ownership	51.000	UnitedHealth Group Incorporated		2
		00000	33-0527335	-			Primary Care Associated Medical Group, Inc.	CA	NIA	Physician(s) owned	Influence	0.000	UnitedHealth Group Incorporated	-	4
		00000	30-0516440				Prime Community Care, Inc.		NIA	Physician(s) owned	Influence	0.000			4
		00000	88-0253112	-			Prime Health, Inc.	NV	NIA	Sierra Health Services, Inc.	Ownership.	100.000	UnitedHealth Group Incorporated	-	
		00000	33-0607478				Prime Health, Inc.		NIA	NAMM Holdings. Inc.	Ownership	100.000			
			87-0757397				PrimeCare of Cityus Valley Inc.	CA					UnitedHealth Group Incorporated	-	2
		00000					PrimeCare of Citrus Valley, Inc.			PrimeCare Medical Network, Inc.	Ownership	80.000	UnitedHealth Group Incorporated		· · · · · · · · · · · · · · · · · · ·
		00000	33-0674407				PrimeCare of Corona, Inc.	CA	NI A	PrimeCare Medical Network, Inc.	Ownership	100.000	UnitedHealth Group Incorporated		
		00000	33-0674401				PrimeCare of Hemet Valley, Inc.	CA		PrimeCare Medical Network, Inc.	Ownership	100.000	UnitedHealth Group Incorporated		
		00000	33-0674408				PrimeCare of Inland Valley, Inc.	CA	NI A	PrimeCare Medical Network, Inc.	Ownership	100.000	UnitedHealth Group Incorporated		
		00000	33-0674402				PrimeCare of Moreno Valley, Inc.	CA	NI A	PrimeCare Medical Network, Inc.	Ownership	100.000	UnitedHealth Group Incorporated		
		00000	33-0674400				PrimeCare of Redlands, Inc.	CA	NI A	PrimeCare Medical Network, Inc	Ownership	100.000	UnitedHealth Group Incorporated	.	

				ГА		A - DL I AI	L OF INSURANC	/L I	IOLL	ING COMPANT	SISILIVI				
1	2	3	4	5	6	7	8	9	10	11	12	13	14	15	16
											Type	lf			
											of Control	Control			
											(Ownership,	is		ls an	
						Name of Securities			Relation-		Board,	Owner-		SCA	
						Exchange		Domi-	ship		Management,	ship		Filing	
		NAIC				if Publicly Traded	Names of	ciliary	to		Attorney-in-Fact,	Provide		Re-	
Group		Company	ID	Federal		(U.Ś. or	Parent, Subsidiaries	Loca-	Reporting	Directly Controlled by	Influence.	Percen-	Ultimate Controlling	auired?	
Code	Group Name	Code	Number	RSSD	CIK	International)	Or Affiliates	tion	Entity	(Name of Entity/Person)	Other)	tage	Entity(ies)/Person(s)	(Y/N)	*
		00000	33-0674404				PrimeCare of Riverside, Inc.	CA	NIA	PrimeCare Medical Network, Inc.	Ownership	100.000	UnitedHealth Group Incorporated		
		00000	14-1915328				PrimeCare of San Bernardino, Inc.	CA	NI A	PrimeCare Medical Network, Inc.	Ownership	100.000	UnitedHealth Group Incorporated		
		00000	33-0698439				PrimeCare of Sun City, Inc.	CA	NI A	PrimeCare Medical Network, Inc.	Ownership	100.000	UnitedHealth Group Incorporated		
		00000	33-0674409				PrimeCare of Temecula, Inc.	CA	NI A	PrimeCare Medical Network, Inc	Ownership	100.000	UnitedHealth Group Incorporated		
		00000	14-1873402				Procura Management, Inc.	DE	NI A	Healthcare Solutions, Inc.	Ownership	100.000	UnitedHealth Group Incorporated		
		00000	27-4371197				Progressive Enterprises Holdings, Inc.	DE	NI A	OptumRx, Inc.	Ownership	100.000	UnitedHealth Group Incorporated		
		00000	31-1192384				Progressive Medical, LLC	0H	NI A	PMI Acquisition, LLC	Ownership	100.000	UnitedHealth Group Incorporated		
		00000	45-4469117				ProHEALTH Accountable Care Medical Group, PLLC	NY	NIA	Physician(s) owned	Influence	0.000	United to Cross Incorporated		4
		00000	11-3447394				ProHEALTH Ambulatory Surgery Center, Inc	NY	NIA	Physician(s) owned	Influence.	0.000	UnitedHealth Group Incorporated UnitedHealth Group Incorporated		44
		00000	47-5656253				ProHEALTH Care Associates of New Jersey LLP	NJ	NIA	Physician(s) owned	Influence	0.000	UnitedHealth Group Incorporated		4
		00000	11-3355604				ProHEALTH Care Associates, L.L.P.	NY	NIA	Physician(s) owned	Influence.	0.000	UnitedHealth Group Incorporated		4
		00000	32-0229091				ProHEALTH Fitness of Lake Success, LLC	NY	NIA	ProHEALTH Medical Management, LLC	Ownership	82.620	UnitedHealth Group Incorporated		2
		00000	47-1049961				ProHEALTH Medical Management, LLC	DE	NI A	Collaborative Care Holdings, LLC	Ownership.	100.000	UnitedHealth Group Incorporated		
		00000	45-5470737				ProHealth Physicians ACO, LLC	CT	NI A	Physician(s) owned	Influence	0.000	UnitedHealth Group Incorporated		4
		00000	06-1446075				ProHealth Physicians, Inc.	CT	NI A	Polo Holdco, LLC	Ownership	100.000	UnitedHealth Group Incorporated		
		00000	06-1469068				ProHealth Physicians, P.C.	CT	NI A	Physician(s) owned	Influence	0.000	UnitedHealth Group Incorporated		4
		00000	32-0455430				ProHealth Proton Center Management, LLC	DE	NI A	ProHEALTH Medical Management, LLC	Ownership	100.000	UnitedHealth Group Incorporated		
							ProHEALTH Urgent Care Medicine of New Jersey								
		00000	47-5661535				LLP	NJ	NIA	Physician(s) owned	Influence	0.000	UnitedHealth Group Incorporated		4
		00000	46-1883579				ProHEALTH Urgent Care Medicine, PLLC	NY	NI A	Physician(s) owned	Influence	0.000	UnitedHealth Group Incorporated		4
		00000	85-0496329				Project Titan, LLC	DE	NI A	Triple Aim Partners, LLC	Ownership	96.000	UnitedHealth Group Incorporated		2
		00000	22-3493126				Promotora Country S.A	DE	NI A	Banmédica S.A. My Wellness Solutions, LLC	Ownership	50.000	UnitedHealth Group Incorporated		3
		00000	22-3493120				Pronounced hearth Solutions, Inc.	VE	NIA	Pacífico S.A. Entidad Prestadora de Salud	owner strip	100.000	UnitedHealth Group Incorporated		
		00000	98-1444638				Prosemedic S.A.C.	PER	NIA	EPS	Ownership	80.000	UnitedHealth Group Incorporated		1
		00000	82-2400620				Prospero Health Partners New York, P.C.	NY	NIA	Physician(s) owned	Influence	0.000	UnitedHealth Group Incorporated		4
		00000	84-3234753				Prospero Health Partners, P.C.	MN	NIA	Physician(s) owned	Influence	0.000	UnitedHealth Group Incorporated		4
		00000	83-4217561				Prospero Management Services, LLC	DE	NI A	Triple Aim Partners, LLC	Ownership.	100.000	UnitedHealth Group Incorporated		
		00000	82-3765555				Providence & SCA Off-Campus Holdings, LLC	DE	NIA	SCA-Portland, LLC	Influence	40.000	UnitedHealth Group Incorporated		5
		00000	82-3270499				Providence & SCA On-Campus Holdings, LLC	DE	NI A	SCA-Portland, LLC	Influence	20.000	UnitedHealth Group Incorporated		5
							Providence & SCA Outreach Markets Holdings,								
		00000	83-1591205				LLC	DE	NI A	SCA-Portland, LLC	Influence	49.000	UnitedHealth Group Incorporated		5
		00000	90-0876656				PS Center, LLC	CA	NIA	Beach Surgical Holdings II, LLC	Influence	100.000	UnitedHealth Group Incorporated		5
		00000	46-1061132 46-1371723				PSC Bellevue, LLC	NE NE	NI A	Pharmaceutical Technologies, Inc.	Ownership	100.000	UnitedHealth Group Incorporated		
		00000	46-13/1/23				PSC Coventry, LLC PSC Properties, LLC	NE	NIA NIA	Pharmaceutical Technologies, Inc.	Ownership	100.000	UnitedHealth Group Incorporated		
		00000	40-130/098				Pulse Platform, LLC	NE	NIA NIA	Rally Health. Inc.	Ownership	100.000	UnitedHealth Group Incorporated UnitedHealth Group Incorporated		
		00000	46-3901920				QoL Acquisition Holdings Corp.	DE	NIA	Genoa Healthcare, Inc.	Ownership	100.000	UnitedHealth Group Incorporated		
		00000	35-2493256				Rally Health, Inc.	DE	NIA	Optum Digital Health Holdings, LLC	Ownership	100.000	UnitedHealth Group Incorporated		
		00000	80-0947972				Real Appeal, Inc.	DE	NIA	Rally Health, Inc.	Ownership.	100.000	UnitedHealth Group Incorporated		
		00000					Recaudación y Cobranzas Honodav Ltda.	CHL	NIA	Clínica Dávila y Servicios Médicos S.A	Ownership	99.000	UnitedHealth Group Incorporated		
		00000					Recaudación y Cobranzas Honodav Ltda.	CHL	NIA	Servicios Integrados de Salud Ltda.	Ownership	1.000	UnitedHealth Group Incorporated		
		00000	94-3115625				Redlands Ambulatory Surgery Center	CA	NI A	Redlands-SCA Surgery Centers, Inc	Ownership	54.000	UnitedHealth Group Incorporated		2
							Redlands Family Practice Medical Group, Inc.								
		00000	56-2627067					CA	NI A	Physician(s) owned	Influence	0.000	UnitedHealth Group Incorporated		4
		00000	94-3115627				Redlands-SCA Surgery Centers, Inc.	CA	NI A	SC Affiliates, LLC	Ownership	100.000	UnitedHealth Group Incorporated		
		00000	00 5054000				Reliant Medical Group The Endoscopy Center,		AU. A	Dhuaisian/a) annad	Influence	0.000	Illa da all la clab Const.		١,
		00000	20-5251393				LLC	MA	NI A	Physician(s) owned	Influence	0.000	UnitedHealth Group Incorporated		4
		00000	04-2472266 82-3745100				Reliant Medical Group, Inc	MA DE	NI A NI A	Physician(s) owned	Ownership	0.000	UnitedHealth Group Incorporated UnitedHealth Group Incorporated		4
		00000	32-0543788				Renai Health Holdings, Inc.	DE	NIA	UnitedHealth Group Ventures, LLC	Ownership	100.000	UnitedHealth Group Incorporated		2
		00000	82-3161933				Renai Health IPA, LLC	DE	NIA	Renai Health Holdings, Inc.	Ownership	100.000	UnitedHealth Group Incorporated		2
			82-3130872				Renai Health Management, LLC	DE	NIA	Renai Health Holdings, Inc.	Ownership.	100.000	UnitedHealth Group Incorporated		2
							Thomas courter managements, ELO		,		v v i v i i i p		1 on tour out the droup thousput atou		

				FAI	N 1 1 1 1 1 1 1 1 1 1 1 1 1 1 1 1 1 1 1	A - DE I AI	L OF INSURANC		IOLL	TING COMPAINT	SISILIVI				
1	2	3	4	5	6	7	8	9	10	11	12	13	14	15	16
											Type	If			
											of Control	Control			
											(Ownership,	is		Is an	
						Name of Constitution			Dalation						
						Name of Securities			Relation-		Board,	Owner-		SCA	
						Exchange		Domi-	ship		Management,	ship		Filing	
		NAIC				if Publicly Traded	Names of	ciliary	to		Attorney-in-Fact,	Provide		Re-	
Group		Company	ID	Federal		(U.S. or	Parent, Subsidiaries	Loca-	Reporting	Directly Controlled by	Influence,	Percen-	Ultimate Controlling	quired?	!
Code	Group Name	Code	Number	RSSD	CIK	International)	Or Affiliates	tion	Entity	(Name of Entity/Person)	Other)	tage	Entity(ies)/Person(s)	(Y/N)	*
		00000	45-0558032				Research Surgical Center, LLC	CO	NIA	PPH Holdings, LLC	Ownership	51.000	UnitedHealth Group Incorporated		2
		00000	46-0758315				River Valley ASC, LLC	CT	NI A	SCA-River Valley, LLC	Ownership	55.360	UnitedHealth Group Incorporated		2
							Riverside Community Healthplan Medical Group,								
		00000	33-0055097				Inc	CA	NI A	Physician(s) owned	Influence	0.000	UnitedHealth Group Incorporated		4
							Riverside Electronic Healthcare Resources,								
		00000	20-3420379				Inc	CA	NI A	Physician(s) owned	Influence	0.000	UnitedHealth Group Incorporated		4
		00000	32-0500242				Riverside Medical Management, LLC	DE	NI A	ProHEALTH Medical Management, LLC	Ownership	100.000	UnitedHealth Group Incorporated		
		00000	22-3624559				Riverside Pediatric Group, P.C.	NJ	NI A	Physician(s) owned	Influence	0.000	UnitedHealth Group Incorporated		4
							Riverside Surgical Center of Meadowlands, LLC	;					1		
		00000	83-2735771				-	NJ	NI A	SCA-Riverside Partners, LLC	Ownership	100.000	UnitedHealth Group Incorporated		
		00000	83-2722082				Riverside Surgical Center of Newark, LLC	NJ	NI A	SCA-Riverside Partners, LLC	Ownership	90.000	UnitedHealth Group Incorporated		2
		00000	86-0857176				Robert B. McBeath, M.D. II, P.C.	NV	NI A	Physician(s) owned	Influence	0.000	UnitedHealth Group Incorporated		4
		00000	46-2662506				Robert B. McBeath, M.D. III, P.C.	NV	NI A	Physician(s) owned	Influence	0.000	UnitedHealth Group Incorporated		4
							Robert B. McBeath, M.D., Professional						1		
		00000	88-0310956				Corporation	NV	NI A	Physician(s) owned	Influence	0.000	UnitedHealth Group Incorporated		4
							Rocky Mountain Health Maintenance								
0707 Uni	itedHealth Group Incorporated	95482	84-0614905				Organization, Incorporated	CO	IA	United HealthCare Services, Inc	Ownership	100.000	UnitedHealth Group Incorporated		
										Rocky Mountain Health Maintenance					
		00000	84-1224718				Rocky Mountain HealthCare Options, Inc	CO	NI A	Organization, Incorporated	Ownership	100.000	UnitedHealth Group Incorporated		
		00000	83-0521940				Sacred Heart ASC, LLC	FL	NI A	SCA-Sacred Heart Holdings, LLC	Ownership	100.000	UnitedHealth Group Incorporated		
		00000					Saden S.A.	CHL	NI A	Banmédica S.A.	Ownership	99.923	UnitedHealth Group Incorporated		
		00000					Saden S.A.	CHL	NI A	Clínica Dávila y Servicios Médicos S.A	Ownership	0.077	UnitedHealth Group Incorporated		
		00000	74-2462470				Salem Surgery Center, LLC	0R	NI A	Surgicare of Salem, LLC	Ownership	70.000	UnitedHealth Group Incorporated		2
		00000	45-2219585				Salveo Specialty Pharmacy, Inc.	DE	NI A	OptumRx Administrative Services, LLC	Ownership	100.000	UnitedHealth Group Incorporated		
		00000	77-0322251				San Diego Endoscopy Center	CA	NI A	Endoscopy Center Affiliates, Inc	Ownership	37.000	UnitedHealth Group Incorporated		2
							San Luis Obispo Surgery Center, a California								
		00000	77-0109991				Limited Partnership	CA	NI A	ASC Operators-San Luis Obispo, LLC	Ownership	58.324	UnitedHealth Group Incorporated		2
		00000	27-3787593				Sand Lake SurgiCenter, LLC	FL	NI A	SCA-Sand Lake, LLC	Ownership	51.450	UnitedHealth Group Incorporated		2
		00000	91-2127820				Santa Cruz Endoscopy Center, LLC	CA	NI A	SCA Pacific Holdings, Inc.	Ownership	50.000	.UnitedHealth Group Incorporated		2
										Amil Assistência Médica Internacional S.A.					
		00000					Santa Helena Assistência Médica S.A	BRA	NI A		Ownership	77.301	.UnitedHealth Group Incorporated		2
		00000					Santa Helena Assistência Médica S.A.	BRA	NI A	Elual Participações S.A.	Ownership	22.292	UnitedHealth Group Incorporated		2
										Amil Assistência Médica Internacional S.A.					
		00000					Santos Administração e Participações S.A	BRA	NI A		Ownership	100.000	UnitedHealth Group Incorporated		
		00000	04 0450000				Sanvello Behavioral Health Services of Texas,	T1/	No. o	D	L	0.000			1 .
		00000	84-3152209				r.a	TX	NI A	Physician(s) owned	Influence	0.000	UnitedHealth Group Incorporated		4
		00000	84-1754732				Sanvello Behavioral Health Services, P.A	DE	NI A	Physician(s) owned	Influence.	0.000	UnitedHealth Group Incorporated		4
		00000	83-3057919				Sanvello Health Holdings, LLC	DE	NI A	UnitedHealth Group Ventures, LLC	Ownership	85.790	UnitedHealth Group Incorporated		2
		00000	47-1920345				Sanvello Health Inc.	DE	NI A	Sanvello Health Holdings, LLC	Ownership	100.000	UnitedHealth Group Incorporated		2
		00000	44 4004000				Savvysherpa Asia, Inc.	PHL	NI A	Savvysherpa, LLC	Ownership	99.986	UnitedHealth Group Incorporated		2
		00000	41-1934238				Savvysherpa, LLC	DE	NI A	United HealthCare Services, Inc.	Ownership	100.000	UnitedHealth Group Incorporated		
		00000	62-1149229				SC Affiliates, LLC	DE	NI A	Surgical Care Affiliates, LLC	Ownership	100.000	UnitedHealth Group Incorporated		
		00000	92-0080881				SCA Alaska Surgery Center, Inc.	AK	NI A	SC Affiliates, LLC	Ownership	100.000	UnitedHealth Group Incorporated		
		00000	47-5537316				SCA Athens, LLC	DE	NI A	SC Affiliates, LLC	Ownership	100.000	UnitedHealth Group Incorporated	1	
		00000	47-5014406				SCA Austin Holdings, LLC	DE	NI A	SC Affiliates, LLC	Ownership	100.000	UnitedHealth Group Incorporated		
		00000	45-4230864				SCA BOSC Holdings, LLC	DE	NI A	National Surgery Centers, LLC	Ownership	25.000	UnitedHealth Group Incorporated		
		00000	45-4230864				SCA BOSC Holdings, LLC	DE	NI A	SC Affiliates, LLC	Ownership	25.000	UnitedHealth Group Incorporated		
		00000	45-4230864 45-4230864				SCA BOSC Holdings, LLCSCA BOSC Holdings, LLC	DE	NI A NI A	SunSurgery, LLC	Ownership	25.000 25.000	UnitedHealth Group Incorporated UnitedHealth Group Incorporated		
										Surgery Center Holding, LLC					
		00000	47-5030792				SCA Cedar Park Holdings, LLC	DE	NI A NI A	SCA Austin Holdings, LLCSC Affiliates, LLC	Ownership	100.000	UnitedHealth Group Incorporated		
			84-4338108				SCA Clifton, LLC		NIA			63.010	UnitedHealth Group Incorporated		
		00000	04-3170801				SCA David David Center, LLC	DE		SunSurgery, LLC	Ownership		UnitedHealth Group Incorporated		2
		00000	62-1535981				SCA Development, LLC	IND	NI A	SC Affiliates, LLC	Ownership	100.000	UnitedHealth Group Incorporated UnitedHealth Group Incorporated		
		00000	98-1372069	l		I	TOUR ELOUE SOTUTIONS Private Limited	1 I NU	NI A	eCode Solutions, LLC	Ownership	1 100.000	TUTILLEUMENTIN GLOUD INCOLDOLATED	1	1

				FA		4 - DETAI	L OF INSURANCE		JOLL	ING COMPANT	SISIEIVI				
1	2	3	4	5	6	7	8	9	10	11	12	13	14	15	16
											Type	If			
											of Control	Control		1	
											(Ownership,	is		ls an	
						Name of Securities			Relation-		Board,	Owner-		SCA	
						Exchange		Domi-	ship		Management,	ship		Filina	
		NAIG					NI 6								
		NAIC				if Publicly Traded	Names of	ciliary	to	5: " 6 . "	Attorney-in-Fact,	Provide		Re-	
Group		Company	ID.	Federal		(U.S. or	Parent, Subsidiaries	Loca-	Reporting	Directly Controlled by	Influence,	Percen-	Ultimate Controlling	quired?	1
Code	Group Name	Code	Number	RSSD	CIK	International)	Or Affiliates	tion	Entity	(Name of Entity/Person)	Other)	tage	Entity(ies)/Person(s)	(Y/N)	*
		00000	47-5064834				SCA Hays Holdings, LLC	DE	NIA	SCA Austin Holdings, LLC	Ownership	100.000	UnitedHealth Group Incorporated		
		00000	83-2735871				SCA Heartland Holdings, LLC	DE	NI A	SC Affiliates, LLC	Ownership	100.000	UnitedHealth Group Incorporated		
		00000	36-4869243				SCA HoldCo, Inc.	DE	NI A	Collaborative Care Holdings, LLC	Ownership	100.000	UnitedHealth Group Incorporated		
		00000	27-1664837				SCA Holding Company, Inc.	DE	NI A	SCA Surgery Holdings, LLC	Ownership	100.000	UnitedHealth Group Incorporated		
		00000	47-1256943				SCA Holdings, Inc.	CA	NI A	National Surgery Centers, LLC	Ownership	100.000	UnitedHealth Group Incorporated		
		00000	45-4240475				SCA IEC Holdings, LLC	DE	NI A	National Surgery Centers, LLC	Ownership	25.000	UnitedHealth Group Incorporated		
		00000	45-4240475				SCA IEC Holdings, LLC	DE	NI A	SC Affiliates, LLC	Ownership	25.000	UnitedHealth Group Incorporated		
		00000	45-4240475 45-4240475				SCA IEC Holdings, LLC	DE	NI A	SunSurgery, LLC	Ownership	25.000	UnitedHealth Group Incorporated		
		00000	45-4240475				SCA IEC Holdings, LLCSCA Indiana Holdings, LLC		NIA	Surgery Center Holding, LLC	Ownership	25.000	UnitedHealth Group Incorporated		·
		00000	45-2684108				SCA Indiana Holdings, LLC	DE	NI A NI A	National Surgery Centers, LLC SC Affiliates, LLC	Ownership	25.000 25.000	UnitedHealth Group Incorporated UnitedHealth Group Incorporated		
		00000	45-2684108					DE	NIA		Ownership	25.000			·
		00000	45-2684108				SCA Indiana Holdings, LLCSCA Indiana Holdings, LLC	DE	NIA NIA	SunSurgery, LLC	Ownership	25.000	UnitedHealth Group Incorporated UnitedHealth Group Incorporated		4
		00000	62-1505276				SCA indiana Holdings, LLC	UE TN	NIA	Surgical Health, LLC	Ownership		UnitedHealth Group Incorporated		1
		00000	27-1707364				SCA Pacific Holdings, Inc.	CA	NIA	SC Affiliates, LLC	Owner ship	100.000	UnitedHealth Group Incorporated		4
		00000	46-1686425				SCA Pennsylvania Holdings, LLC	DE	NIA	Surgery Center Holding, LLC	Ownership	100.000	UnitedHealth Group Incorporated		
		00000	. 40-1000425				SCA Premier Surgery Center of Louisville, LI			Surgery center norunng, LLC	owner strip	100.000	on real earth of out most por a rea		
		00000	72-1386840				down runner durgery denter of Eduravirre, El	DE	NIA	SC Affiliates, LLC	Ownership.	100.000	UnitedHealth Group Incorporated	1	
		00000	81-5211225				SCA Rockledge JV, LLC	DE	NIA	SCA-Merritt. LLC	Ownership	97.000	UnitedHealth Group Incorporated		2
		00000	45-4252645				SCA ROCS Holdings, LLC	DE	NIA	National Surgery Centers, LLC	Ownership	25.000	UnitedHealth Group Incorporated		1
		00000	45-4252645				SCA ROCS Holdings, LLC	DE	NIA	SC Affiliates, LLC	Ownership	25.000	UnitedHealth Group Incorporated		
		00000	45-4252645				SCA ROCS Holdings, LLC	DE	NIA	SunSurgery, LLC	Ownership	25.000	UnitedHealth Group Incorporated		
		00000	45-4252645				SCA ROCS Holdings, LLC	DE	NI A	Surgery Center Holding, LLC	Ownership	25.000	UnitedHealth Group Incorporated		
		00000	84-3689385				SCA Sage Medical MSO, LLC	DE	NI A	SCA Sage Medical, LLC	Influence	26.000	UnitedHealth Group Incorporated		5
		00000	84-3673924				SCA Sage Medical, LLC	DE	NI A	SC Affiliates, LLC	Ownership	100.000	UnitedHealth Group Incorporated		
		00000	47-4928368				SCA Southwestern PA, LLC	DE	NI A	SC Affiliates, LLC	Ownership	100.000	UnitedHealth Group Incorporated		
		0000Q	47-3165040				SCA Specialists of Florida, LLC	DE	NI A	SCA Surgery Holdings, LLC	Ownership	100.000	UnitedHealth Group Incorporated		
		00000	45-4266502				SCA SSSC Holdings, LLC	DE	NI A	National Surgery Centers, LLC	Ownership	25.000	UnitedHealth Group Incorporated		
		00000	45-4266502				SCA SSSC Holdings, LLC	DE	NI A	SC Affiliates, LLC	Ownership	25.000	UnitedHealth Group Incorporated		
		00000	45-4266502				SCA SSSC Holdings, LLC	DE	NI A	SunSurgery, LLC	Ownership	25.000	UnitedHealth Group Incorporated		
		0000Ω	45-4266502				SCA SSSC Holdings, LLC	DE	NI A	Surgery Center Holding, LLC	Ownership	25.000	UnitedHealth Group Incorporated		
		00000	47-5038680				SCA Stonegate Holdings, LLC	DE	NI A	SCA Austin Holdings, LLC	Ownership	100.000	UnitedHealth Group Incorporated		
		00000	26-2602268				SCA Surgery Holdings, LLC	DE	NI A	Surgical Care Affiliates, LLC	Ownership	100.000	UnitedHealth Group Incorporated		
		00000	75-2501088	-			SCA Surgicare of Laguna Hills, LLC	DE	NI A	Surgery Center Holding, LLC	Ownership	100.000	UnitedHealth Group Incorporated		
		00000	27-2096767				SCA Teammate Support Network	AL	NI A	Surgical Care Affiliates, LLC	Ownership	100.000	UnitedHealth Group Incorporated		
		00000	74-2555097	-			SCA-Albuquerque Surgery Properties, Inc	NM	NI A	SC Affiliates, LLC	Ownership	100.000	UnitedHealth Group Incorporated		
		00000	47-1807383				SCA-Alliance, LLC	DE	NI A	SCA Surgery Holdings, LLC	Ownership	100.000	UnitedHealth Group Incorporated		
		00000	82-4763869				SCA-Anne Arundel, LLC	DE	NI A	SC Affiliates, LLC	Ownership	100.000	UnitedHealth Group Incorporated		·
		00000	83-2703057				SCA-Applecare Partners, LLC	DE	NIA	SCA-Downey, LLC	Ownership	100.000	UnitedHealth Group Incorporated		
			82-3857984				SCA-Bethesda, LLC	DE	NIA	SC Affiliates, LLC	Ownership	100.000	UnitedHealth Group Incorporated		·
		00000	62-1530120				SCA-Blue Ridge, LLC	DE	NIA NIA	SC Affiliates, LLCSC Affiliates, LLC	Ownership	100.000	UnitedHealth Group Incorporated		
		00000	83-1529292 82-1980137				SCA-Brandon, LLC	DE	NIA	SC Affiliates, LLC	Ownership	100.000	UnitedHealth Group Incorporated		2
		00000	82-1980137				SCA-Castle Rock, LLC	DE	NIA NIA	SC Affiliates, LLC	Ownership		UnitedHealth Group Incorporated		
		00000	47-1535510				SCA-Central Florida, LLC	VE FL	NIA	SC Affiliates, LLC	Ownership	55.360	UnitedHealth Group Incorporated		2
		00000	58-1709758				SCA-Charleston, LLC	FL DE	NIA	SCA Surgery Holdings, LLC	Ownership	100.000	UnitedHealth Group Incorporated UnitedHealth Group Incorporated		· · · · · · · · · · · · · · · · · · ·
		00000	82-4511713				SCA-Chatham, LLC	DE	NIA	SC Affiliates, LLC	Ownership	100.000	UnitedHealth Group Incorporated		1
		00000	81-3301058				SCA-Chevy Chase. LLC	DE	NIA	SC Affiliates, LLC	Owner ship	100.000	UnitedHealth Group Incorporated		1
		0000	62-1516306				SCA-Citrus, Inc.	TN	NIA	SC Affiliates, LLC	Ownership	100.000	UnitedHealth Group Incorporated		
		00000	83-1541326				SCA-Colonial Partners, LLC	DE	NIA	SCA-Ft. Myers, LLC	Ownership	69.698	UnitedHealth Group Incorporated		2
		00000	93-1047471				SCA-Colorado Springs, LLC	DE	NIA	SC Affiliates. LLC	Ownership	100.000	UnitedHealth Group Incorporated		
		00000	83-1585952				SCA-Connecticut Partners, LLC	DE	NIA	SunSurgery, LLC	Ownership	100.000	UnitedHealth Group Incorporated		1
		00000	47-4028383				SCA-Davenport, LLC	DE	NIA	SC Affiliates, LLC	Ownership	100.000	UnitedHealth Group Incorporated		1
		00000	84-2003112				SCA-Denver Physicians Holdings, LLC	DE	NIA	SCA-Denver, LLC	Ownership	54.700	UnitedHealth Group Incorporated		2

1 2 3 4 5 6 7 6 9 10 11 12 13 Type of Country Coun		
Coop Corner Control 15	15 16	
Name of Securible Parent Statement Parent Sta		
Name of Securities		
Name of Securities Sectioning Sectioni	Is an	an
NAC Company D Federal Public Tacked Public Tacked Company D Comp	SCA	
Crough Company Compa	Filing	
Code Code Comp Name Code Co	_	5
Code Group Name Code Number RSSD CIK International Dec Affiliates Unit Commission Com	Re-	
Company Comp		
School		/N) "
December December		
December December		2
December December		
Description Sch-Dalin LC ES MA Staffillates LC Description 100 000 Unit defeat to find a control 100 000 Unit defeat to find a contr		
Description Description	orated	
Description Description		
SOUTH SOUT		
Description Description		
Description Description		
Description		
Section Sect		
December December	orated	
Description Sch-Garden Sc		
December December	orated	
Description Comparable Comparable Comparable Description Des	orated	
SCA-Grove Place LIC DE NIA SC Affiliates LIC Ownership. 100.000 Unitedeal th Group		
December Color C		
SA-Handen, LC		
SA-Hillon Head, LLC DE NIA S Affiliates, LLC Ounership. 100.000 Unit defeal th Group		
Description Description		
SCA-Houston Executive, LLC DE NIA SCA Pacific holdings, Inc Ownership 100,000 United half foruge SCA Holdings, LLC DE NIA SCA Pacific holdings, Inc Ownership 100,000 United half foruge SCA Holdings, LLC DE NIA SCA Surpert Holdings, LLC Ownership 100,000 United half foruge SCA-HII Indis, LLC DE NIA SCA Surpert Holdings, LLC Ownership 100,000 United half half or uge SCA-MII Holdings, LLC DE NIA SCA Surpert Holdings, LLC Ownership 100,000 United half half or uge SCA-MII Holdings, LLC DE NIA SCA Affiliates, LLC Ownership 100,000 United half half or uge SCA-MII Holdings, LLC DE NIA SCA Affiliates, LLC Ownership 100,000 United half half or uge SCA-MII Holdings, LLC DE NIA SCA Affiliates, LLC Ownership 100,000 United half half or uge SCA-MII Holdings, LLC DE NIA SCA Affiliates, LLC Ownership 100,000 United half half or uge SCA-MII Holdings, LLC DE NIA SCA Affiliates, LLC Ownership 100,000 United half half or uge SCA-MII Holdings, LLC DE NIA SCA Affiliates, LLC Ownership 100,000 United half half or uge SCA-MII Holdings, LLC DE NIA SCA Affiliates, LLC Ownership 100,000 United half half or uge SCA-MII Holdings, LLC SCA-MII		
SCA Holdings, LLC DE NIA SCA Holdo, Inc. Ownership. 100 000 UnitedHeal th Group SCA-HIT NIA SCA Holdo, Inc. Ownership. 100 000 UnitedHeal the Group SCA-HIT NIA SCA HIT SCA		
Description Schedule Schilling Sch		
SCA-IF Holdings, LLC DE NIA SC Affiliates, LLC Dunership 100.000 Unitedheal th Group 100.000 100.000 100.00000 100.0000 100.00000 100.00000 100.00000 100.00000 100.00000 100.00000		
SCA_PMI Holdings, LLC		
Decomposition SCA-Kissing Came S Holdings, LLC DECOMPosition DECOMPO		
SCA-Main Street, LLC		
Description		
Decoration Dec		
DE		
Decomposition Decompositio	orated	
DE NIA SC Affiliates, LLC Ownership 100.000 UnitedHealth Group 100.000 UnitedHeal	orated	
Description Description		
DE NIA SC Affiliates, LLC Ownership 100.000 UnitedHealth Group 100.000 UnitedHeal		
DE NIA SC Affiliates, LLC		
D0000 47-196663 D0000 47-196663 D0000 47-196663 D0000		
		2
Description Description		
DE NIA SC Affiliates, LLC Ownership100.000 UnitedHealth Group.		
DE NIA SC Affiliates, LLC Ownership100.000 UnitedHealth Group		

				PA		A - DE I AI	L OF INSURANC		JOLL	ING COMPANT	SISIEIVI				
1	2	3	4	5	6	7	8	9	10	11	12	13	14	15	16
1	_				_		_	-			Type	If			
											of Control	Control			
											(Ownership,	is		ls an	
						Name of Constition			Deletion						
						Name of Securities			Relation-		Board,	Owner-		SCA	
						Exchange		Domi-	ship		Management,	ship		Filing	
		NAIC				if Publicly Traded	Names of	ciliary	to		Attorney-in-Fact,	Provide		Re-	
Group		Company	ID	Federal		(U.S. or	Parent, Subsidiaries	Loca-	Reporting	Directly Controlled by	Influence,	Percen-	Ultimate Controlling	quired?	
Code	Group Name	Code	Number	RSSD	CIK	International)	Or Affiliates	tion	Entity	(Name of Entity/Person)	Other)	tage	Entity(ies)/Person(s)	(Y/N)	*
		00000					SCA-Practice Partners Holdings, LLC	DE	NIA	SC Affiliates, LLC	Ownership	100.000	UnitedHealth Group Incorporated		
		00000	81-4304317				SCA-River Valley, LLC	DE	NI A	SC Affiliates, LLC	Ownership	100.000	UnitedHealth Group Incorporated		
		00000	83-2111732				SCA-Riverside Partners, LLC	DE	NI A	SCA-Riverside, LLC	Ownership	51.000	UnitedHealth Group Incorporated		2
		00000	83-2721919				SCA-Riverside, LLC	DE	NI A	SC Affiliates, LLC	Ownership	100.000	UnitedHealth Group Incorporated		
		00000	47-1647512				SCA-Rockville, LLC	DE	NIA	SC Affiliates, LLC	Ownership	100.000	UnitedHealth Group Incorporated		
		00000					SCA-Sacred Heart Holdings, LLC	DE	NI A	SC Affiliates, LLC	Ownership	100.000	UnitedHealth Group Incorporated		
		00000	81-2963561				SCA-San Diego, Inc.	DE	NI A	Surgical Health, LLC	Ownership	100.000	UnitedHealth Group Incorporated		
		00000	94-3138088				SCA-San Luis Obispo, LLC	DE	NI A	SC Affiliates, LLC	Ownership	100.000	UnitedHealth Group Incorporated		
		00000	47-1685878				SCA-Sand Lake, LLC	FL	NI A	SC Affiliates, LLC	Ownership	83.480	UnitedHealth Group Incorporated		2
		00000	88-0185362				SCA-Santa Rosa, Inc.	NV	NI A	SC Affiliates, LLC	Ownership	100.000	UnitedHealth Group Incorporated		
		00000	81-3300613				SCA-Somerset, LLC	DE	NI A	SCA Surgery Holdings, LLC	Ownership	100.000	UnitedHealth Group Incorporated		
		00000	47-2676325				SCA-Sparta, LLC	DE	NI A	SC Affiliates, LLC	Ownership	100.000	UnitedHealth Group Incorporated		
		00000	82-4499088				SCA-Spartanburg Holdings, LLC	DE	NI A	SC Affiliates, LLC	Ownership	100.000	UnitedHealth Group Incorporated		
		00000	47-4106989				SCA-St. Louis, LLC	DE	NI A	Surgical Health, LLC	Ownership	100.000	UnitedHealth Group Incorporated		
		00000	82-3270591				SCA-St. Lucie, LLC	DE	NI A	SC Affiliates, LLC	Ownership	100.000	UnitedHealth Group Incorporated		
		00000	81-4371453				SCA-SurgiCare, LLC	DE	NI A	SC Affiliates, LLC	Ownership	100.000	UnitedHealth Group Incorporated		
		00000	81-2455241				SCA-Swiftpath, LLC	DE	NI A	SC Affiliates, LLC	Ownership	100.000	UnitedHealth Group Incorporated		
		00000	82-1987225				SCA-VERTA, LLC	DE	NI A	SC Affiliates, LLC	Ownership	100.000	UnitedHealth Group Incorporated		
		00000	82-2294882				SCA-Wake Forest, LLC	DE	NI A	SC Affiliates, LLC	Ownership	100.000	UnitedHealth Group Incorporated		
		00000	82-1449412				SCA-Western Connecticut, LLC	DE	NI A	SC Affiliates, LLC	Ownership	67.000	UnitedHealth Group Incorporated		2
		00000	82-3689825				SCA-Westover Hills, LLC	DE	NI A	SC Affiliates, LLC	Ownership	100.000	UnitedHealth Group Incorporated		
		00000	83-3082789				SCA-Wilmington, LLC	DE	NIA	SC Affiliates, LLC	Ownership	100.000	UnitedHealth Group Incorporated		
		00000	47-2890788 81-1159878				SCA-Wilson, LLCSCA-Winchester, LLC	DE DE	NI A NI A	SCA Surgery Holdings, LLC	Ownership	100.000	UnitedHealth Group Incorporated		
		00000								SC Affiliates, LLC	Ownership	100.000	UnitedHealth Group Incorporated		
		00000	62-1525777 82-3528300				SCA-Winter Park, Inc.	TN DE	NI A NI A	SC Affiliates, LLCSC Affiliates, LLC	Ownership	100.000	UnitedHealth Group Incorporated UnitedHealth Group Incorporated		
		00000	27-2635371				SCA-Woodlands Holdings, LLCSCP Specialty Infusion, LLC	DE	NIA	Optum Infusion Services 500, Inc.	Ownership	100.000	UnitedHealth Group Incorporated		
		00000	21-2033311				SOF Specialty infusion, LLC	VE	NI A	Amil Assistência Médica Internacional S.A.	Owner Strip	100.000	onitednearth Group incorporated		
		00000	98-1202716				Seisa Serviços Integrados de Saúde Ltda	BRA	NI A	AIIIT ASSISTENCIA MEGICA IIITENIACIONAL S.A.	Ownership	100.000	UnitedHealth Group Incorporated		
		00000	. 90-12021 10				Sersa Serviços integrados de Saude Etda	AnA	NI A	Cemed Care — Empresa de Atendimento Clínico	Owner Sirrp		offiteunearth Group incorporated		
		00000	98-1202716				Seisa Serviços Integrados de Saúde Ltda	BRA	NI A	Geral Ltda.	Ownership	0.000	UnitedHealth Group Incorporated		
		00000	86-0739432				Senior Benefits, L.L.C.	AZ	NIA	USHEALTH Career Agency, Inc.	Ownership	100.000	UnitedHealth Group Incorporated		
		00000	27-1533951				Serguinox Holdings LLC	DE	NIA	Optum Infusion Services 500. Inc.	Ownership	100.000	UnitedHealth Group Incorporated		
		90000	27 1000001				Servicios de Entrenamiento en Competencias			optum muston oct vices soo, me.	Owner Sirrp.		officerearth droup meorporated		
		00000					Clínicas Ltda.	CHL	NIA	Clínica Santa María S.A.	Ownership	99.900	UnitedHealth Group Incorporated		
			1				Servicios de Entrenamiento en Competencias			oa canta marra o.n.	55. 5.11 p		om townsaith droup moorporated		
		00000					Clínicas Ltda.	CHL	NIA	Sociedad de Inversiones Santa María SpA	Ownership	0.100	UnitedHealth Group Incorporated		
		00000	1				Servicios Integrados de Salud Ltda.	CHL	NIA	Clínica Dávila y Servicios Médicos S.A	Ownership	99.900	UnitedHealth Group Incorporated		
		00000	I				Servicios Integrados de Salud Ltda.	CHL	NIA	Clínica Santa María S.A.	Ownership	0.100	UnitedHealth Group Incorporated		[
		00000	I				Servicios Médicos Amed Quilpué S.A.	CHL	NIA	Centromed Quilpué S.A.	Ownership	99.900	UnitedHealth Group Incorporated		
		00000					Servicios Médicos Amed Quilpué S.A.	CHL	NI A	Laboratorios Médicos Amed Quilpué S.A.	Ownership	0.100	UnitedHealth Group Incorporated		
		00000					Servicios Médicos Bío Bío Ltda.	CHL	NI A	Clínica Bío Bío S.A.	Ownership	99.000	UnitedHealth Group Incorporated		
		00000					Servicios Médicos Bío Bío Ltda.	CHL	NIA	Saden S.A.	Ownership	1.000	UnitedHealth Group Incorporated		
		00000					Servicios Médicos Ciudad del Mar Ltda.	CHL	NI A	Clínica Ciudad del Mar S.A.	Ownership	99.000	UnitedHealth Group Incorporated		<u> </u>
		00000					Servicios Médicos Ciudad del Mar Ltda.	CHL	NIA	Saden S.A.	Ownership	1.000	UnitedHealth Group Incorporated		
		00000	l				Servicios Médicos Santa María Limitada	CHL	NI A	Sociedad de Inversiones Santa María SpA	Ownership	99.176	UnitedHealth Group Incorporated		<u> </u>
		00000					Servicios Médicos Santa María Limitada	CHL	NIA	Clínica Santa María S.A.	Ownership	0.824	UnitedHealth Group Incorporated		l
		00000	1				Servicios Médicos Vespucio Ltda	CHL	NI A	Clínica Vespucio S.A	Ownership	99.000	UnitedHealth Group Incorporated		
		00000					Servicios Médicos Vespucio Ltda	CHL	NI A	Saden S.A.	Ownership	1.000	UnitedHealth Group Incorporated		
		00000	45-4233576				SharedClarity LLC	DE	NI A	United HealthCare Services, Inc	Ownership	100.000	UnitedHealth Group Incorporated		
		00000	58-1978974				SHC Atlanta, LLC	DE	NI A	Surgical Health, LLC	Ownership	100.000	UnitedHealth Group Incorporated		
		00000	58-2013443				SHC Austin, Inc.	GA	NI A	Surgical Health, LLC	Ownership	100.000	UnitedHealth Group Incorporated		
		00000	58-2062812				SHC Hawthorn, Inc.	GA	NIA	Surgical Health, LLC	Ownership	100.000	UnitedHealth Group Incorporated		
		00000	58-2101924				SHC Melbourne, Inc.	GA	NI A	Surgical Health, LLC	Ownership	100.000	UnitedHealth Group Incorporated		

				PA	KI I	A - DE I AI	L OF INSURANC	J⊏ I	JOLL	ING COMPANT	9191EIVI				
1	2	3	4	5	6	7	8	9	10	11	12	13	14	15	16
											Type	lf			
											of Control	Control			
											(Ownership,	is		ls an	
						Name of Securities			Relation-		Board,	Owner-		SCA	
						Exchange		Domi-	ship		Management,	ship		Filing	
		NAIC				if Publicly Traded	Names of	ciliary	to		Attorney-in-Fact,	Provide		Re-	
Group		Company	ID	Federal		(U.S. or	Parent, Subsidiaries	Loca-	Reporting	Directly Controlled by	Influence,	Percen-	Ultimate Controlling	quired?	
Code	Group Name	Code	Number	RSSD	CIK	International)	Or Affiliates	tion	Entity	(Name of Entity/Person)	Other)	tage	Entity(ies)/Person(s)	(Y/N)	*
		74400	0.4.070.4000				Sierra Health and Life Insurance Company,					400.000			
0707	UnitedHealth Group Incorporated	71420 00000	94-0734860 88-0200415				Inc	NV NV	NIA	Sierra Health Services, Inc	Ownership	100.000	UnitedHealth Group Incorporated UnitedHealth Group Incorporated		
		00000	88-0254322				Sierra Health-Care Options, Inc.	NV	NIA	Sierra Health Services, Inc.	Ownership	100.000	UnitedHealth Group Incorporated		
		00000	88-0385705				Sierra Home Medical Products, Inc.	IVV	NIA	Sierra Health Services, Inc.	Ownership	100.000	UnitedHealth Group Incorporated		
		00000	88-0264562				Sierra Nevada Administrators, Inc.	NV	NIA	Sierra Health Services, Inc.	Ownership	100.000	UnitedHealth Group Incorporated		
							Sistema de Administración Hospitalaria S.A.C.			Pacífico S.A. Entidad Prestadora de Salud					
		00000						PER	NI A	EPS	Ownership	99.870	UnitedHealth Group Incorporated		1
		00000	20-1004228				Small Business Insurance Advisors, Inc.	TX	NI A	USHEALTH Group, Inc.	Ownership	100.000	UnitedHealth Group Incorporated		
		00000					Sobam — Centro Médico Hospitalar S.A	BRA	IA	Santa Helena Assistência Médica S.A.	Ownership	98.088	UnitedHealth Group Incorporated		
		00000					Caham Cantus Mádias Harridadas C.A.	DD4	1.4	CMO — Centro Médico de Oftalmologia S/S	O-manahi -	4 040	United to the Court to the court of		
		00000	98-1453235				Sobam — Centro Médico Hospitalar S.A Sociedad de Inversiones Santa María SpA	BRA	IA NIA	Ltda	Ownership	912	UnitedHealth Group Incorporated UnitedHealth Group Incorporated		
		00000	98-1453235				Sociedad de Inversiones Santa María SpA	CHL	NIA	Clínica Dávila y Servicios Médicos S.A	Ownership.	99.743			
		00000	98-1462570				Sociedad Editorial para la Ciencia Ltda	COL	NIA	Banmédica S.A.	Ownership	76.290	UnitedHealth Group Incorporated		2
		00000	98-1462570				Sociedad Editorial para la Ciencia Ltda.	COL	NIA	Constructora Inmobiliaria Magapog S.A.	Ownership.	0.000	UnitedHealth Group Incorporated		2
		00000	20-8433398				Somerset Outpatient Surgery, L.L.C.	NJ	NI A	SCA-Somerset, LLC	Ownership	59.520	.UnitedHealth Group Incorporated		2
		00000	75-2723958				South Arlington Surgical Providers, LLC	TX	NIA	THR-SCA Holdings, LLC	Influence	0.000	UnitedHealth Group Incorporated		5
							Southern California Medical Practice								
		00000	30-0743767				Concepts, LLC	CA	NI A	Physician(s) owned	Influence	0.000	UnitedHealth Group Incorporated		4
		00000	88-0201420				Southwest Medical Associates, Inc.	NV	NI A	Sierra Health Services, Inc.	Ownership	100.000	UnitedHealth Group Incorporated		
		00000	38-2609888				Southwest Michigan Health Network Inc.	MI	NI A	UnitedHealthcare, Inc.	Ownership	100.000	UnitedHealth Group Incorporated		
		00000					Southwest Surgery Center, LLC	IL FL	NI A NI A	SCA-Mokena, LLCSCA Rockledge JV, LLC	Ownership	54.300 52.190	UnitedHealth Group Incorporated UnitedHealth Group Incorporated		2
		00000	57-0953005				Spartanburg Surgery Center, LLC	SC	NIA	SCA-Spartanburg Holdings, LLC	Influence	10.700	UnitedHealth Group Incorporated		2 5
		00000	55-0790742				Specialists in Urology Surgery Center, LLC	FL	NIA	SCA Specialists of Florida, LLC	Ownership	100.000	UnitedHealth Group Incorporated		
		00000	25-1868213				Specialized Pharmaceuticals, Inc.	PA	NI A	QoL Acquisition Holdings Corp.	Ownership.	100.000	UnitedHealth Group Incorporated		
		00000	41-1921983				Specialty Benefits, LLC	DE	NIA	United HealthCare Services, Inc.	Ownership	100.000	UnitedHealth Group Incorporated		
		00000	20-3412545				Specialty Surgical Center, LLC	NJ	NI A	SCA-Sparta, LLC	. Ownership	51.000	UnitedHealth Group Incorporated		2
		00000	71-0886811				Spectera of New York, IPA, Inc.	NY	NIA	Spectera, Inc.	Ownership	100.000	UnitedHealth Group Incorporated		
		00000	52-1260282				Spectera, Inc.	MD	NI A	Specialty Benefits, LLC	Ownership	100.000	UnitedHealth Group Incorporated		
		00000	20-4615218				Sports and Spinal Physical Therapy, Inc.	DC	NIA	Orthology, Inc.	Ownership	100.000	UnitedHealth Group Incorporated		2
		00000	46-5587702 62-1770924				Spotlite, Inc.	DE	NI A NI A	Rally Health, Inc Progressive Enterprises Holdings, Inc	Ownership	100.000	UnitedHealth Group Incorporated UnitedHealth Group Incorporated		
		00000					St. Cloud Outpatient Surgery, Ltd., a	UE	INIW	inogressive Litterprises noturings, inc	omici sirip	100.000	John touriearth Group Theorporated		
		00000	75-2201400	l			Minnesota Limited Partnership	MN	NI A	St. Cloud Surgical Center, LLC	Influence	18.724	UnitedHealth Group Incorporated		5
		00000	41-1348916				St. Cloud Surgical Center, LLC	DE	NIA	Surgery Center Holding, LLC	Ownership.	100.000	UnitedHealth Group Incorporated		
		00000	20-1211544				Stonegate Surgery Center, L.P.	TX	NI A	SCA Stonegate Holdings, LLC	Ownership	58.670	UnitedHealth Group Incorporated		2
		00000	06-1082848				SunSurgery, LLC	DE	NI A	Surgical Care Affiliates, LLC	Ownership	100.000	UnitedHealth Group Incorporated		
		00000	82-5164277				Surgery Center at Cherry Creek, LLC	CO	NI A	SCA-Denver Physicians Holdings, LLC	Ownership	100.000	UnitedHealth Group Incorporated		
		00000	82-5207693				Surgery Center at Kissing Camels, LLC	CO	NI A	SCA-Kissing Camels Holdings, LLC	Ownership	55.000	UnitedHealth Group Incorporated		2
		00000	81-3129674 62-1739361				Surgery Center Holding LLC	OR DE	NI A NI A	Providence & SCA On-Campus Holdings, LLC Surgical Care Affiliates, LLC	Influence	57.700	UnitedHealth Group Incorporated		5
		00000	62-1/39361				Surgery Center Holding, LLC	FL	NIA NIA	Surgical Care Affiliates, LLC Surgical Health, LLC	Ownership	100.000	UnitedHealth Group Incorporated UnitedHealth Group Incorporated		
		00000	62-1506370				Surgery Center of Boca Raton, Inc.	TN	NIA	Surgical Health, LLC	Ownership.	99.900	UnitedHealth Group Incorporated		22
		00000	63-1214140				Surgery Center of Colorado Springs, LLC	DE	NIA	SC Affiliates, LLC	Ownership	100.000	UnitedHealth Group Incorporated		
		00000	42-1166764				Surgery Center of Des Moines, LLC	DE	NIA	Surgery Center Holding, LLC	Ownership	100.000	UnitedHealth Group Incorporated		
		00000	72-1349752				Surgery Center of Easton, LLC	DE	NI A	SC Affiliates, LLC	Ownership	100.000	UnitedHealth Group Incorporated		
		00000	63-1212213				Surgery Center of Ellicott City, Inc.	DE	NIA	SC Affiliates, LLC	Ownership	100.000	UnitedHealth Group Incorporated		
		00000	20-1733152				Surgery Center of Fairfield County, LLC	DE	NI A	SCA-Connecticut Partners, LLC	Ownership	57.644	UnitedHealth Group Incorporated		2
		00000	62-1179539				Surgery Center of Lexington, LLC	DE	NIA	SC Affiliates, LLC	Influence	49.000	UnitedHealth Group Incorporated		5
		00000	62-1179537				Surgery Center of Louisville, LLC	DE	NI A	SC Affiliates, LLC	Ownership	100.000	UnitedHealth Group Incorporated		
		00000	63-1231944 63-1194204				Surgery Center of Maui, LLC	DE	NIA NIA	SC Affiliates, LLCSC Affiliates, LLC	Ownership	100.000	UnitedHealth Group Incorporated UnitedHealth Group Incorporated		
		טטטטע	402–1194204				Surgery Center of Muskogee, LLC	. UE	NI A	ou miiiiales, LLU	Uwrier sn1p	000.000	. Uniteumeatin Group incorporated		

						A - DL I AI	L OF INSURANC	/L I	IOLL	ING COMPANI	SISILIVI				
1	2	3	4	5	6	7	8	9	10	11	12	13	14	15	16
											Type	If			
											of Control	Control			
											(Ownership,	is		ls an	
						Name of Securities			Relation-		Board.	Owner-		SCA	
						Exchange		Domi-	ship		Management,	ship		Filing	
		NAIC				if Publicly Traded	Names of	ciliary	to		Attorney-in-Fact,	Provide		Re-	
0			ID	F		(U.S. or	Parent. Subsidiaries			Dina athe Cantually at her			I IIIi		
Group	0 11	Company		Federal RSSD	0114		Or Affiliates	Loca-	Reporting	Directly Controlled by	Influence,	Percen-	Ultimate Controlling	quired?	
Code	Group Name	Code	Number	RSSD	CIK	International)		tion	Entity	(Name of Entity/Person)	Other)	tage	Entity(ies)/Person(s)	(Y/N)	
		00000	11-3701564				Surgery Center of Rockville, L.L.C.	MD	NI A	SCA-Rockville, LLC	Ownership	59.000	.UnitedHealth Group Incorporated		2
		00000	63-1212214				Surgery Center of Southern Pines, LLC	DE	NI A	Surgery Center Holding, LLC	. Ownership	100.000	UnitedHealth Group Incorporated		
		00000	82-3448050				Surgery Center of The Woodlands, LLC	TX	NIA	SCA-Woodlands Holdings, LLC	_ Ownership	55.790	UnitedHealth Group Incorporated		2
		00000					Surgery Center of Wilmington Properties, LLC	NC	NII 4	0 0 1 1 1 1 1 1 1 1 1 1 1 1 1 1 1 1 1 1		400.000			
		00000					0		NI A	Surgery Center of Wilmington, LLCSCA-Wilmington, LLC	Ownership	100.000	UnitedHealth Group Incorporated		
		00000					Surgery Center of Wilmington, LLC Surgery Centers of Des Moines, Ltd., an Iowa	NC	NI A	SCA-WIIMINGTON, LLC	_ Uwnersnip	100.000	UnitedHealth Group Incorporated		
		00000	36-3562598				Limited Partnership	IA	NI A	Surgery Center Holding, LLC	Ownership.	67.950	UnitedHealth Group Incorporated		2
			68-0282268				Surgery Centers-West Holdings, LLC	DE	NIA	Surgical Care Affiliates, LLC	Ownership	100.000	UnitedHealth Group Incorporated		2
		00000	00-0202200				Surgical Care Affiliates Political Action	UE	NIA	ourgival vale Alliliates, LLO	omici sitip		John touriearth droup moorporated		
		00000	33-1187498		1		Committee	AL	NIA	Surgical Care Affiliates, LLC	Ownership	100.000	UnitedHealth Group Incorporated		
		00000	20-8922307				Surgical Care Affiliates, LLC	DE	NIA	SCAI Holdings, LLC	Ownership	100.000	UnitedHealth Group Incorporated		ļ
		00000	46-2971080				Surgical Care Partners of Melbourne, LLC	DE	NIA	SHC Melbourne, Inc.	Ownership	72.750	UnitedHealth Group Incorporated		2
		00000	63-1138507				Surgical Center of Tuscaloosa Holdings, LLC	AL	NIA	Surgical Care Affiliates, LLC	Ownership	100.000	UnitedHealth Group Incorporated		
		00000	65-1321064				Surgical Eye Experts, LLC	MA	NIA	Physician(s) owned	Influence	0.000	UnitedHealth Group Incorporated		4
		00000	83-3113263				Surgical Health of Orlando, LLC	FL	NIA	Surgical Health, LLC	Ownership	81.760	UnitedHealth Group Incorporated		2
		00000	58-1941168				Surgical Health, LLC	DE	NIA	Surgical Care Affiliates, LLC	Ownership	100.000	UnitedHealth Group Incorporated		
			27-0168681				Surgical Hospital Holdings of Oklahoma, LLC	DE	NIA	SCA Surgery Holdings, LLC	Ownership	100.000	UnitedHealth Group Incorporated		
		00000	22-2529259				Surgicare of Central Jersey, LLC	NJ	NIA	Virtua-SCA Holdings, LLC	Ownership	55.000	UnitedHealth Group Incorporated		2
		00000	64-0629000				Surgicare of Jackson, LLC	DE	NIA	Surgery Center Holding, LLC	Ownership	100.000	UnitedHealth Group Incorporated		
			01 0020000				Surgicare of Jackson, Ltd., a Mississippi			ourgory contor norumg, EEC	- Carrier Girip		on tourearth droup moorporated		
		00000	75-2162993				Limited Partnership	MS	NIA	Surgicare of Jackson, LLC	Influence	40.000	UnitedHealth Group Incorporated		5
		00000	75-2287141				Surgicare of Joliet, Inc.	IL	NIA	Surgery Center Holding, LLC	Ownership	100.000	UnitedHealth Group Incorporated		
		00000	75–2501191				Surgicare of La Veta, Inc.	CA	NI A.	Surgery Centers-West Holdings, LLC	Ownership	100.000	UnitedHealth Group Incorporated		
							Surgicare of La Veta, Ltd., a California			g ,					
		00000	75-2507129				Limited Partnership	CA	NIA	Beach Surgical Holdings III, LLC	Influence	28.333	UnitedHealth Group Incorporated		5
		00000	41-1437636				Surgicare of Minneapolis, LLC	DE	NI A	Surgery Center Holding, LLC	Ownership	100.000	UnitedHealth Group Incorporated		
							Surgicare of Minneapolis, Ltd., a Minnesota				·				
		00000	41-1624905				Limited Partnership	MN	NI A	Surgicare of Minneapolis, LLC	Influence	20.513	UnitedHealth Group Incorporated		5
		00000	75-2459713				Surgicare of Mobile, LLC	DE	NI A	Surgery Center Holding, LLC	Ownership	100.000	UnitedHealth Group Incorporated		
		00000	75-2459715				Surgicare of Mobile, Ltd	AL	NI A	Surgicare of Mobile, LLC	Influence	20.000	UnitedHealth Group Incorporated		5
		00000	75-2448926				Surgicare of Oceanside, Inc.	CA	NI A	Surgery Center Holding, LLC	Ownership	100.000	UnitedHealth Group Incorporated		
		00000	75-2184730				Surgicare of Owensboro, LLC	DE	NI A	Surgery Center Holding, LLC	Ownership	100.000	UnitedHealth Group Incorporated		
		00000	75-2200171				Surgicare of Salem, LLC	DE	NI A	Surgery Center Holding, LLC	Ownership	100.000	UnitedHealth Group Incorporated		
		00000	35-1975122				Surgicare, LLC	IN	NI A	SCA-SurgiCare, LLC	Ownership	53.680	UnitedHealth Group Incorporated		2
		İ			I		SurgiCenter of San Antonio at Westover Hills,								
		00000	82-3717201				LLC	TX	NI A	SCA-Westover Hills, LLC	Influence	48 . 105	UnitedHealth Group Incorporated		5
		00000	95-3329855				Surgicenters of Southern California, Inc	CA	NI A	Surgery Center Holding, LLC	Ownership	100.000	UnitedHealth Group Incorporated		ļ
		00000	46-1536748				Symphonix Health Holdings, LLC	DE	NI A	United HealthCare Services, Inc.	Ownership	100.000	UnitedHealth Group Incorporated		
Ui	nitedHealth Group Incorporated	84549	38-2044243				Symphonix Health Insurance, Inc.	IL	IA	Symphonix Health Holdings, LLC	Ownership	100.000	UnitedHealth Group Incorporated		ļ
		00000	98-1260384				Taidene Medical Ltd.	CAN	NI A	UnitedHealthcare Global Canada Limited	Influence	49.000	UnitedHealth Group Incorporated		
		00000	93-1172065				Talbert Medical Group, P.C.	CA	NI A	Physician(s) owned	Influence	0.000	.UnitedHealth Group Incorporated		4
		00000	47-4751035				TeamMD Holdings, Inc.	DE	NI A	AmeriChoice Corporation	Ownership	100.000	UnitedHealth Group Incorporated		2
		00000	47-4850893				TeamMD lowa, Inc.	DE	NI A	TeamMD Holdings, Inc.	Ownership	100.000	UnitedHealth Group Incorporated		2
		00000	35-2584893				TeamMD Physicians of Texas, Inc.	TX	NI A	TeamMD Holdings, Inc.	Ownership	100.000	UnitedHealth Group Incorporated		2
		00000	42-1446216				TeamMD Physicians, P.C.	IA	NI A	Physician(s) owned	Influence	0.000	.UnitedHealth Group Incorporated		4
		00000	82-1019055				TeamUP Insurance Services, Inc.	CA	NI A	HealthMarkets Insurance Agency, Inc.	Ownership	100.000	UnitedHealth Group Incorporated		
		00000					Tecnología de Información en Salud S.A	CHL	NI A	Clínica Dávila y Servicios Médicos S.A	. Ownership	50.000	UnitedHealth Group Incorporated		·····
		00000					Tecnología de Información en Salud S.A.	CHL	NI A	Clínica Santa María S.A.	Ownership	50.000	UnitedHealth Group Incorporated		
		00000	00 0007044		1		Texas Health Craig Ranch Surgery Center, LLC	TV	ALL A	TID COA HALdiana III C	Intlume.	0.000	Haddan II alah Oanna I		_
		00000	38-3897811				Towns Health Flores Me. 10 H. P. C	TX	NI A	THR-SCA Holdings, LLC	Influence	0.000	UnitedHealth Group Incorporated		5
		00000	00 0000440		1		Texas Health Flower Mound Orthopedic Surgery	TX	NII A	TUD CCA Haldings II C	Influence	0.000	Haitadhaalth Cuara Jarrania		_
		00000	80-0866449				Center, LLC	I X	NI A	THR-SCA Holdings, LLC	Influence	0.000	UnitedHealth Group Incorporated		ــــ وــــــ

				PAR	IIA	- DE I AI	L OF INSURANCE	J⊑ T	JULL	HING COMPAINT	SISIEW				
1	2	3	4	5	6	7	8	9	10	11	12	13	14	15	16
	-		·		Ŭ	'	· ·		10	'''	Type	If	''		
											of Control	Control			
														1	
											(Ownership,	is		ls an	
					1	Name of Securities			Relation-		Board,	Owner-		SCA	
						Exchange		Domi-	ship		Management,	ship		Filing	
		NAIC				if Publicly Traded	Names of	ciliary	to		Attorney-in-Fact,	Provide		Re-	
Group		Company	ID	Federal		(U.Ś. or	Parent, Subsidiaries	Loca-	Reporting	Directly Controlled by	Influence,	Percen-	Ultimate Controlling	quired?	
Code	Group Name	Code	Number	RSSD (CIK	International)	Or Affiliates	tion	Entity	(Name of Entity/Person)	Other)	tage	Entity(ies)/Person(s)	(Y/N)	*
					-		Texas Health Orthopedic Surgery Center			(* ***********************************	5	9-		(1,11)	
		00000	81-4977249				Alliance, LLC	TX	NIA	THR-SCA Holdings, LLC	Influence	0.000	UnitedHealth Group Incorporated		5
		00000	82-2296081				Texas Health Surgery Center Alliance, LLC	TX	NI A	THR-SCA Holdings, LLC	Influence	0.000	UnitedHealth Group Incorporated		5
		00000	82-1307876				Texas Health Surgery Center Bedford, LLC	TX	NI A	THR-SCA Holdings, LLC	Influence	0.000	UnitedHealth Group Incorporated		5
							Texas Health Surgery Center Las Colinas, LLC			con rorange, 220					
		00000	83-0781259				Tokas ficar in our gory contor Euc commus, EEC	TX	NI A	THR-SCA Holdings, LLC	Influence	0.000	UnitedHealth Group Incorporated		5
							Texas Health Surgery Center Preston Plaza,			The control angle, and			. Sin touriour til aroup moorporatou		
		00000	20-3991622				IIC	TX	NIA	THR-SCA Holdings. LLC	Influence	0.000	UnitedHealth Group Incorporated		5
		00000	47-4425996				Texas Health Surgery Center Rockwall, LLC	TX	NIA	THR-SCA Holdings, LLC	Influence	0.000	UnitedHealth Group Incorporated		5
							Texas Health Surgery Center Southwest Fort								
		00000	84-3814490				Worth, LLC	TX	NIA	THR-SCA Holdings, LLC	Influence	0.000	UnitedHealth Group Incorporated		5
		00000	83-1464243				Texas Health Surgery Center Waxahachie, LLC	TX	NIA	THR-SCA Holdings, LLC	Influence	0.000	UnitedHealth Group Incorporated		5
			00 1707270				Texas Health Surgery Center Waxanachie, LLC			nar oon nordingo, LLO	11111401100		Jointou out in Group moorporated		
		00000					Texas hearth Surgery Center Willow Fark, LLC	TX	NI A	THR-SCA Holdings, LLC	Influence	0.000	UnitedHealth Group Incorporated		5
		00000					The Advisory Board (Chile) SpA	CHL	NIA	The Advisory Board Company	Ownership	100.000	UnitedHealth Group Incorporated		
		00000	52-1468699				The Advisory Board Company	DE	NIA	OptumInsight, Inc.	Owner ship.	100.000	UnitedHealth Group Incorporated		
0707 U	UnitedHealth Group Incorporated	61832	52-0676509				The Chesapeake Life Insurance Company	OK	IA	HealthMarkets Group, Inc.	Owner ship	100.000	UnitedHealth Group Incorporated		
101	on tealearth aroup incorporated	00000	91-0214500				The Everett Clinic, PLLC	WA	NIA	Physician(s) owned	Influence	0.000	UnitedHealth Group Incorporated		4
		90000	. 31-0214300				The Eye Surgery Center of the Carolinas, L.P		NI /	Triysician(s) owned	IIII Tuelice	9.000	Jointeulearth droup moorporated		
		00000	20-5562797				The Eye Surgery Center of the Carofinas, L.F	NC	NIA	Surgery Center of Southern Pines, LLC	Influence	46.000	UnitedHealth Group Incorporated		5
		00000	56-1970224				The Lewin Group, Inc.	NC	NIA	Optum Public Sector Solutions. Inc.	Ownership	100.000	UnitedHealth Group Incorporated		ند
		00000	30-1970224				The Magan Medical Group	CA	NIA	DaVita Magan Management, Inc.	Ownership	50.000	UnitedHealth Group Incorporated		2
		00000					The Outpatient Surgery Center of Hilton Head	UA	NI A	Davita magaii management, inc.	Owner Sirrp		On teunearth Group incorporated		2
		00000	61-1409045				LLC	SC	NIA	SCA-Hilton Head, LLC	Ownership	50.000	UnitedHealth Group Incorporated		2
		00000	83-1192367				The Polyclinic MSO, LLC	DE	NIA	Collaborative Care Holdings, LLC	Ownership		UnitedHealth Group Incorporated		2
		00000	91-0369070				The Polyclinic, PLLC	WA	NIA	Physician(s) owned	Influence	0.000	UnitedHealth Group Incorporated		4
		00000	72-1349755				The Surgery Center of Easton, L.P.	TN	NIA	Surgery Center of Easton, LLC	Ownership.	42.000	UnitedHealth Group Incorporated		2
		00000	06-1552689				The Surgical Center of Connecticut, LLC	CT	NIA	SCA-Main Street, LLC	Ownership	18.959	UnitedHealth Group Incorporated		2
			100-1002009				THE SURGICAL CENTER OF THE TREASURE COAST.		NI A	SCA-Walli Street, LLC	Owner Sirrp	10.939	On teunearth Group incorporated		2
		00000	37-1446353				L.L.C.	FL	NIA	SCA-St. Lucie. LLC	Ownership	51.000	UnitedHealth Group Incorporated		2
		00000	26-1479919				Thomas Johnson Surgery Center, LLC	MD	NIA	SCA-Frederick, LLC	Ownership.	65.000	UnitedHealth Group Incorporated		2
		00000	25-1825549				Three Rivers Holdings, Inc.	DE	NIA	AmeriChoice Corporation	Ownership	100.000	UnitedHealth Group Incorporated		2
		00000	63-1194203				Three Rivers Surgical Care, L.P.	TN	NIA	Muskogee Surgical Investors, LLC	Ownership.	72.530	UnitedHealth Group Incorporated		2
		00000	46-1096461				THR-SCA Holdings, LLC	TX	NIA	Texas Health Resources	Influence	0.000			5
		00000	59-3143128				Tmesys, LLC	FL	NIA	PMSI Holdings, LLC	Ownership.	100.000	UnitedHealth Group Incorporated UnitedHealth Group Incorporated		v
			03-0140120				IIIIGOYO, LLU	FL	NI A	Esho — Empresa de Serviços Hospitalares	Owner strip		on teurearth droup meorporated		
		00000	98-1287904				Topimagem Diagnóstico por Imagem Ltda	BRA	NIA	C V	Ownership.	99.000	UnitedHealth Group Incorporated		2
		00000	83-1528858				Trails Edge Surgery Center, LLC	FL	NIA	SCA-Bonita Springs, LLC	Ownership	59.000	UnitedHealth Group Incorporated		2
		00000	46-5482620				Trauma Surgery Affiliates, LLC	TX	NIA	National Surgery Centers, LLC	Influence.	49.000	UnitedHealth Group Incorporated		5
		00000	52-1431155				Travel Express Incorporated	MD	NIA	FrontierMEDEX, Inc.	Ownership	100.000	UnitedHealth Group Incorporated		v
		00000	. 52-1431155				Travel Express incorporated	MD	NI A	Treasure Valley Hospital Limited	Owner Strip		Oniteumearth Group Incorporated		
		00000	46-2613170				Treasure Valley Emerald Properties, LLC	DE	NIA	Partnership	Ownership	100.000	UnitedHealth Group Incorporated		
		00000	40-2013170				Treasure Valley Hospital Limited Partnership		NI A	Par thership	Owner Strip		Oniteumearth Group Incorporated		
		00000	33-0592165				incasure varies nospital Limited raithership	ID	NI A	Surgical Health, LLC	Ownership	40.375	UnitedHealth Group Incorporated		2
		00000	47-5088596				TriMed. LLC	UT	NIA	National MedTrans. LLC	Ownership.	100.000	UnitedHealth Group Incorporated		
		00000	46-5530255				Trio Motion, LLC	DE	NIA NIA	Savvvsherpa, LLC	Ownership	100.000	UnitedHealth Group Incorporated UnitedHealth Group Incorporated		
		00000	84-3719654				Triple Aim Partners, LLC	DE	NIA	Optum, Inc.	Ownership.	100.000	UnitedHealth Group Incorporated UnitedHealth Group Incorporated		
			1 04-37 19004				III IPIE MIIII PAI LINEIS, LLO	VE	NI A	Surgical Center of Tuscaloosa Holdings, LLC	Owner Strip		. Uniteureatth Group incorporated		
		00000	63-0974161				Tuscaloosa Surgical Center, L.P.	AL	NIA	ourgreat center of fuscatoosa mordings, LLC	Ownership	30.000	UnitedHealth Group Incorporated		2
							U.S. Behavioral Health Plan. California		NIA	United Rehavioral Health	Ownership		UnitedHealth Group Incorporated		4
		00000	94-3077084				U.S. Deliavioral meaith Plan, California	CA	IA	United Behavioral HealthUnitedHealth Group International Finance	Owner Sritp	100.000	. Uniteumeatin Group incorporated		
		00000	98-1388279				INC Finance (Ireland) II-II-II-I C	IDI	NIA		O	100 000	United Health Course Incommended		
		00000					UHC Finance (Ireland) Unlimited Company	IRL DE		(Ireland) Unlimited Company	Ownership	100.000	UnitedHealth Group Incorporated		
		00000	41-1913059				UHC International Services, Inc.	DE	NIA	UnitedHealth Group Incorporated	Ownership	100.000			
		00000	95-2931460	.			UHC of California	. I UA	IA	United HealthCare Services, Inc.	Ownership		UnitedHealth Group Incorporated	I	1

				ГА		A - DE I AI	IL OF INSURANC	, ⊏ [JOLL	HING COMPAIN I	SISIEIVI				
1	2	3	4	5	6	7	8	9	10	11	12	13	14	15	16
1	_		-		_						Type	If			
											of Control	Control			
											(Ownership,	is		ls an	
						Name of Constition			Deletion						
						Name of Securities		.	Relation-		Board,	Owner-		SCA	
						Exchange		Domi-	ship		Management,	ship		Filing	
		NAIC				if Publicly Traded	Names of	ciliary	to		Attorney-in-Fact,	Provide		Re-	
Group		Company	ID	Federal		(U.S. or	Parent, Subsidiaries	Loca-	Reporting	Directly Controlled by	Influence,	Percen-	Ultimate Controlling	quired?	
Code	Group Name	Code	Number	RSSD	CIK	International)	Or Affiliates	tion	Entity	(Name of Entity/Person)	Other)	tage	Entity(ies)/Person(s)	(Y/N)	*
										UnitedHealthcare Global Medical (UK)					
		00000	98-1103713				UHCG — FZE	ARE	NI A	Limited	Ownership	100.000	_ UnitedHealth Group Incorporated		
		00000	98-1372063				UHCG Holdings (Ireland) Limited	IRL	NIA	United HealthCare Services, Inc.	Ownership	100.000	UnitedHealth Group Incorporated		
		00000	98-1372064				UHCG Services (Ireland) Limited	IRL	NI A	UHCG Holdings (Ireland) Limited	Ownership	100.000	UnitedHealth Group Incorporated		
										Polar II Fundo de Investimento em					
		00000	. 98-1122490				UHG Brasil Participações S.A.	BRA	NI A	Participações Multiestrategia	Ownership	100.000	UnitedHealth Group Incorporated		
		00000	41-1921008				UHIC Holdings, Inc.	DE	NI A	United HealthCare Services, Inc.	Ownership	100.000	UnitedHealth Group Incorporated		
		00000	. 75-2922396				UICI Funding Corp. 2	DE	NI A	HealthMarkets, LLC	Ownership	100.000	UnitedHealth Group Incorporated		
		00000	39-1995276	-			UMR, Inc.	DE	NIA	United HealthCare Services, Inc.	Ownership	100.000	UnitedHealth Group Incorporated		·····
		00000	98-1444648				Unidad Médica Diagnóstico S.A.		NI A	Colmedica Medicina Prepagada S.A.	Ownership	92.380	UnitedHealth Group Incorporated		
0707	Illaiteadhlachth Cuair III	00000	98-1444648				Unidad Médica Diagnóstico S.A.	<u>.</u> COL	NIA	Banmédica Internacional SpA	Ownership	7.620	UnitedHealth Group Incorporated		
0707	UnitedHealth Group Incorporated	91529	52-1996029				Unimerica Insurance Company	WI	IA	OptumHealth Holdings, LLC	Ownership	100.000	UnitedHealth Group Incorporated		·
0707	UnitedHealth Group Incorporated	11596	01-0637149				Unimerica Life Insurance Company of New York	NY	1.4	UnitedHealthcare Insurance Company	Ownership.	100.000	UnitedHealth Group Incorporated		
10101	Onitedhearth Group Incorporated	00000	20-5917714				Unison Health Plan of Delaware, Inc.	DE	IA	Three Rivers Holdings, Inc.	Ownership	100.000	UnitedHealth Group Incorporated		
		00000	94-2649097				United Behavioral Health	CA	NIA	OptumHealth Holdings, LLC	Ownership	100.000	UnitedHealth Group Incorporated		·
		00000	. 34-2043037				United Behavioral Health of New York, I.P.A.,	un		optumiearth hordings, LLC	Owner strip	100.000	Jointeurearth Group moorporated		
		00000	41-1868911				Inc.	NY	NIA	United Behavioral Health	Ownership.	100.000	UnitedHealth Group Incorporated		
		00000	75-2583080				United Group Reinsurance, Inc.	TCA	NIA	HealthMarkets. LLC	Ownership	100.000	UnitedHealth Group Incorporated		
		00000	41-1941615				United Health Foundation	MN	NIA	UnitedHealth Group Incorporated	Ownership	100.000	UnitedHealth Group Incorporated		
		00000	41-1289245	3410132			United HealthCare Services, Inc.	MN	UDP	UnitedHealth Group Incorporated	Ownership	100.000	UnitedHealth Group Incorporated		
		00000	75–2601147				United Management Services, Inc.	NY	NI A	HealthMarkets, LLC	Ownership	100.000	UnitedHealth Group Incorporated		
							United Resource Networks IPA of New York,								
		00000	30-0318238				Inc.	NY	NI A	OptumHealth Care Solutions, LLC	Ownership	100.000	UnitedHealth Group Incorporated		l
		00000	01-0538317				UnitedHealth Advisors, LLC	ME	NI A	United HealthCare Services, Inc.	Ownership	100.000	UnitedHealth Group Incorporated		
		00000	84-3188598				UnitedHealth Group Finance Inc.	DE	NI A	Bordeaux (Barbados) Holdings III, SRL	Ownership	100.000	_UnitedHealth Group Incorporated		
		00000	41-1321939	4665014	0000731766		UnitedHealth Group Incorporated	DE	UIP	Self	Ownership	0.000	UnitedHealth Group Incorporated		2
							UnitedHealth Group International Finance								
		00000	98-1422474				(Ireland) Unlimited Company	IRL	NI A	UnitedHealthcare Europe S.á r.l	Ownership	100.000	UnitedHealth Group Incorporated		
		00000	98-1079826				UnitedHealth Group International GP	CYM	NIA	FrontierMEDEX US, Inc.	Ownership	100.000	UnitedHealth Group Incorporated		
		00000	46-3311984				UnitedHealth Group Ventures, LLC	DE	NI A	UnitedHealth Group Incorporated	Ownership	100.000	UnitedHealth Group Incorporated		
		00000	41-1917398				UnitedHealth International, Inc.	DE	NI A	UnitedHealth Group Incorporated	Ownership	100.000	UnitedHealth Group Incorporated		
		00000	00 0574077	1			UnitedHealth Military & Veterans Services,	DE				400.000			
		00000	26-2574977	-			LLC	DE	NIA	United HealthCare Services, Inc.	Ownership	100.000	UnitedHealth Group Incorporated		·
0707	UnitedHealth Group Incorporated	00000 95174	. 98-0559902 . 33-0115163				UnitedHealth UK Limited UnitedHealthcare Benefits of Texas, Inc.	GBR	NIA	Optum Solutions UK Holdings Limited United HealthCare Services, Inc.	Ownership	100.000	UnitedHealth Group Incorporated UnitedHealth Group Incorporated		
0707	oniteumeatti uroup incorporated	\$1/4	50-0115163	1			UnitedHealthcare Benefits of lexas, Inc UnitedHealthcare Benefits Plan of California	IX	IA	onited hearthcare services, inc.	owner strip	100.000	Join Leaneal Lin Group Incorporated	1	·····
		00000	47-3221444				On teunearthicare benefits Fran of California	CA	1.4	United HealthCare Services, Inc	Ownership	100.000	UnitedHealth Group Incorporated		
		00000	41-3221444				UnitedHealthcare Community Plan of	UA	IA	omiteu mearthoare services, inc.	Owner still p	100.000	Join teamearth droup incorporated		
		00000	46-4348775				California, Inc.	CA	14	United HealthCare Services, Inc.	Ownership	100.000	UnitedHealth Group Incorporated		
	•	00000		1			UnitedHealthcare Community Plan of Georgia,	OM	IA	on tou lical tiloal e oci vices, IIIC.	omici sitip		on toureatth droup incorporated		l
0707	UnitedHealth Group Incorporated	13168	26-2688274	1			Inc.	GA	14	AmeriChoice Corporation	Ownership	100.000	UnitedHealth Group Incorporated		
101	on tourout in Group Hilberton ared		2000214				UnitedHealthcare Community Plan of Ohio, Inc.	vn		The state of the s	omioi sirip		on tourbarth droup moorporated		
0707	UnitedHealth Group Incorporated	12323	56-2451429	1				0H	IA	Three Rivers Holdings, Inc.	Ownership	100.000	UnitedHealth Group Incorporated		
			E 10 1720	1			UnitedHealthcare Community Plan of Texas,		· · · · · · · · · · · · · · · · · · ·	55 /ii vi o iivi ainga, iiiv.	оот оттр		San touriour til aroup moorporatou		1
0707	UnitedHealth Group Incorporated	11141	91-2008361				L.L.C.	TX	IA.	Ovations, Inc.	Ownership	100.000	UnitedHealth Group Incorporated		
	UnitedHealth Group Incorporated	95467	38-3204052				UnitedHealthcare Community Plan, Inc.	MI	IA	AmeriChoice Corporation	Ownership	100.000	UnitedHealth Group Incorporated		
							UnitedHealthcare Consulting & Assistance								
		00000	98-1200034				Service (Beijing) Co., Ltd.	CHN	NIA	UnitedHealthcare International I B.V	Ownership	100.000	UnitedHealth Group Incorporated		
		00000	98-1199879				UnitedHealthcare Europe S.á r.l.	LUX	NI A	FrontierMEDEX US, Inc.	Ownership	100.000	UnitedHealth Group Incorporated		
		00000	98-1104429				UnitedHealthcare Global Canada Limited	CAN	NIA	UnitedHealthcare International I B.V.	Ownership	100.000	UnitedHealth Group Incorporated		
1		1		1			UnitedHealthcare Global Medical (UK) Limited]
		00000	98-1029201					GBR	NIA	UnitedHealthcare International I B.V	Ownership	100.000	_ UnitedHealth Group Incorporated		
		00000	98-1099116	.			UnitedHealthcare India Private Limited	IND	NI A	OptumHealth International B.V	Ownership	99.999	UnitedHealth Group Incorporated		l

				PA		A - DE I AI	L OF INSURANCE	J⊏ [JULU	ING COMPANT	3131EW				
1	2	3	4	5	6	7	8	9	10	11	12	13	14	15	16
	_		-					-			Type	If		'	
											of Control	Control			
											(Ownership,	is		ls an	
						Name of Securities			Relation-		Board,	Owner-		SCA	
						Exchange		Domi-	ship		Management,	ship		Filing	
		NAIC				if Publicly Traded	Names of	ciliary	to		Attorney-in-Fact,	Provide		Re-	
Group		Company	ID	Federal		(U.S. or	Parent, Subsidiaries	Loca-	Reporting	Directly Controlled by	Influence,	Percen-	Ultimate Controlling	quired?	
Code	Group Name	Code	Number	RSSD	CIK	International)	Or Affiliates	tion	Entity	(Name of Entity/Person)	Other)		Entity(ies)/Person(s)	(Y/N)	*
Code	Gloup Name	00000	98-1099116	NOOD	CIR	international)	UnitedHealthcare India Private Limited	IND	NIA	UnitedHealth International, Inc.	Ownership	tage 0.001	UnitedHealth Group Incorporated	(1/14)	
0707	UnitedHealth Group Incorporated	79413	36-2739571				UnitedHealthcare Insurance Company	CT	IA	UHIC Holdings. Inc.	Ownership	100.000	UnitedHealth Group Incorporated		
101	on tealearth aroup meorporatea	3410	100 2700071				UnitedHealthcare Insurance Company of	01		and horalings, mc.	owner strip		om tearem aroup meorporated		
0707	UnitedHealth Group Incorporated	60318	36-3800349				Illinois	IL	IA	UnitedHealthcare Insurance Company	Ownership	100.000	UnitedHealth Group Incorporated		
							UnitedHealthcare Insurance Company of New							1	
0707	UnitedHealth Group Incorporated	60093	11-3283886				York	NY	IA	UnitedHealthcare Insurance Company	Ownership	100.000	UnitedHealth Group Incorporated		
							UnitedHealthcare Insurance Company of the								
0707	UnitedHealth Group Incorporated	12231	20-1902768				River Valley	IL	IA	UnitedHealthcare, Inc.	Ownership	100.000	UnitedHealth Group Incorporated		
							UnitedHealthcare Insurance Designated							1	
		00000	98-1372065				Activity Company	IRL	IA	UHCG Holdings (Ireland) Limited	Ownership	100.000	UnitedHealth Group Incorporated		
0707	UnitedHealth Group Incorporated		86-0618309				UnitedHealthcare Integrated Services, Inc.	AZ	IA	Ovations, Inc.	Ownership	100.000	UnitedHealth Group Incorporated	[
		00000	41-1988797				UnitedHealthcare International Asia, LLC	DE	NI A	UnitedHealth Group Incorporated	Ownership	100.000	UnitedHealth Group Incorporated	[
		00000	98-1100512 98-1079459				UnitedHealthcare International I B.V UnitedHealthcare International II S.á r.l	NLD LUX	NI A NI A	FrontierMEDEX US, Inc UnitedHealthcare Europe S.á r.l	Ownership	100.000	UnitedHealth Group Incorporated UnitedHealth Group Incorporated	[·
		00000	98-10/9459				UnitedHealthcare International III B.V	NLD	NIA	UnitedHealthcare Europe S.á r.I UnitedHealthcare Europe S.á r.I	Ownership	100.000	UnitedHealth Group Incorporated		
		00000	98-1077436				UnitedHealthcare International III S.á r.l.,	LUX	NI A	Optum Services (Ireland) Limited	Ownership	100.000	UnitedHealth Group Incorporated		
		90000	1077400				on tealeartheare international iii o.a i.i.	LO/	NIA	UnitedHealthcare International VIII S.à	owner strip		om tearem aroup meorporated		
		00000	98-1080926				UnitedHealthcare International IV S.á r.l	LUX	NIA		Ownership.	100.000	UnitedHealth Group Incorporated		
		00000	98-1372058				UnitedHealthcare International VI S.à r.l	LUX	NI A	FrontierMEDEX US. Inc.	Ownership	100.000	UnitedHealth Group Incorporated		
		00000	98-1372060				UnitedHealthcare International VII S.à r.l.	LUX	NI A	UHC Finance (Ireland) Unlimited Company	Ownership	100.000	UnitedHealth Group Incorporated		
							UnitedHealthcare International VIII S.à r.I.								
		00000	98-1372062					LUX	NI A	UnitedHealthcare International X S.à r.l	Ownership	100.000	UnitedHealth Group Incorporated		
										UnitedHealthcare International III S.á r.I.					
		00000	98-1443728				UnitedHealthcare International X S.à r.l	LUX	NI A		Ownership	100.000	UnitedHealth Group Incorporated		
	UnitedHealth Group Incorporated	97179	86-0207231				UnitedHealthcare Life Insurance Company	WI	IA	Golden Rule Financial Corporation	Ownership	100.000	UnitedHealth Group Incorporated		
	UnitedHealth Group Incorporated	95784	63-0899562				UnitedHealthcare of Alabama, Inc.	AL	IA	UnitedHealthcare, Inc.	Ownership	100.000	UnitedHealth Group Incorporated		
	UnitedHealth Group Incorporated UnitedHealth Group Incorporated	96016 95446	86-0507074 63-1036819				UnitedHealthcare of Arizona, Inc UnitedHealthcare of Arkansas, Inc	AZ AR	IA	UnitedHealthcare, Inc UnitedHealthcare, Inc.	Ownership	100.000	UnitedHealth Group Incorporated		
	UnitedHealth Group Incorporated	95090	84-1004639				UnitedHealthcare of Colorado, Inc.	CO	IA	UnitedHealthcare, Inc.	Ownership	100.000	UnitedHealth Group Incorporated UnitedHealth Group Incorporated		
	UnitedHealth Group Incorporated	95264	59-1293865				UnitedHealthcare of Florida, Inc.	FL	ΙΔ	UnitedHealthcare, Inc.	Ownership	100.000	UnitedHealth Group Incorporated		
0707	UnitedHealth Group Incorporated	95850	58-1653544				UnitedHealthcare of Georgia, Inc.	GA	IA	UnitedHealthcare, Inc.	Ownership	100.000	UnitedHealth Group Incorporated		
	UnitedHealth Group Incorporated	95776	36-3280214				UnitedHealthcare of Illinois, Inc.	IL	IA	UnitedHealthcare, Inc.	Ownership	100.000	UnitedHealth Group Incorporated		
	UnitedHealth Group Incorporated	96644	62-1240316				UnitedHealthcare of Kentucky, Ltd	KY	IA	United HealthCare Services, Inc.	Ownership	94 . 172	UnitedHealth Group Incorporated		
0707	UnitedHealth Group Incorporated	96644	62-1240316				UnitedHealthcare of Kentucky, Ltd	KY	IA	UnitedHealthcare, Inc.	Ownership	5.828	UnitedHealth Group Incorporated		
0707	UnitedHealth Group Incorporated	95833	72-1074008				UnitedHealthcare of Louisiana, Inc	LA	IA	UnitedHealthcare, Inc	Ownership	100.000	UnitedHealth Group Incorporated	[
	UnitedHealth Group Incorporated	95716	63-1036817				UnitedHealthcare of Mississippi, Inc.	MS	IA	UnitedHealthcare, Inc.	Ownership	100.000	UnitedHealth Group Incorporated	[
	UnitedHealth Group Incorporated	95149	05-0413469				UnitedHealthcare of New England, Inc.	RI	RE	United HealthCare Services, Inc.	Ownership	100.000	UnitedHealth Group Incorporated		
	UnitedHealth Group Incorporated	13214	26-2697886				UnitedHealthcare of New Mexico, Inc.	NM	IA	UnitedHealthcare Insurance Company	Ownership	100.000	UnitedHealth Group Incorporated	[
	UnitedHealth Group Incorporated UnitedHealth Group Incorporated	95085 95103	06-1172891 56-1461010				UnitedHealthcare of New York, Inc UnitedHealthcare of North Carolina, Inc	NY	IA	AmeriChoice Corporation UnitedHealthcare, Inc	Ownership	100.000	UnitedHealth Group Incorporated UnitedHealth Group Incorporated		
	UnitedHealth Group Incorporated	95186	31-1142815				UnitedHealthcare of Ohio, Inc.	OH	IA	United HealthCare, Inc	Ownership	100.000	UnitedHealth Group Incorporated		·
	UnitedHealth Group Incorporated	96903	33-0115166				UnitedHealthcare of Oklahoma. Inc.	0K	ΙΔ	United HealthCare Services, Inc	Ownership	100.000	UnitedHealth Group Incorporated		
	UnitedHealth Group Incorporated	95893	93-0938819				UnitedHealthcare of Oregon, Inc.	0R	IA	United HealthCare Services, Inc.	Ownership.	100.000	UnitedHealth Group Incorporated		1
	UnitedHealth Group Incorporated	95220	25-1756858				UnitedHealthcare of Pennsylvania, Inc.	PA	IA	Three Rivers Holdings, Inc.	Ownership	100.000	UnitedHealth Group Incorporated		
	UnitedHealth Group Incorporated		35-2674992				UnitedHealthcare of South Carolina, Inc.	SC	IA	UnitedHealthcare, Inc.	Ownership.	100.000	UnitedHealth Group Incorporated		
0707	UnitedHealth Group Incorporated	95765	95-3939697				UnitedHealthcare of Texas, Inc.	TX	IA	UnitedHealthcare, Inc.	Ownership	100.000	UnitedHealth Group Incorporated		
	UnitedHealth Group Incorporated	95025	52-1130183				UnitedHealthcare of the Mid-Atlantic, Inc	MD	IA	UnitedHealthcare, Inc.	Ownership	100.000	UnitedHealth Group Incorporated		
	UnitedHealth Group Incorporated	95591	47-0676824				UnitedHealthcare of the Midlands, Inc	NE	IA	UnitedHealthcare, Inc	Ownership	100.000	UnitedHealth Group Incorporated		
	UnitedHealth Group Incorporated	96385	43-1361841				UnitedHealthcare of the Midwest, Inc.	MO	IA	UnitedHealthcare, Inc	Ownership	100.000	UnitedHealth Group Incorporated		
	UnitedHealth Group Incorporated	95501	41-1488563				UnitedHealthcare of Utah, Inc.	UT	IA	UnitedHealthcare, Inc.	Ownership	100.000	UnitedHealth Group Incorporated	[
	UnitedHealth Group Incorporated	48038	91-1312551				UnitedHealthcare of Washington, Inc.	WA	IA	United HealthCare Services, Inc.	Ownership	100.000	UnitedHealth Group Incorporated		
0707	UnitedHealth Group Incorporated	95710	39-1555888				UnitedHealthcare of Wisconsin, Inc.	WI	I A	UnitedHealthcare, Inc	Ownership	100.000	UnitedHealth Group Incorporated		
0707	UnitedHealth Group Incompared	95378	36-3379945				UnitedHealthcare Plan of the River Valley,	p	IA	UnitedHealthcare, Inc	Ownership	100.000	United Health Group Incompared	1	
0707	UnitedHealth Group Incorporated		, JU-JJ/3540				Inc	. L		Uniteuneartheare, inc.	Owner Sill b	100.000	UnitedHealth Group Incorporated		

				PA		A - DE I AI	L OF INSURANCE	J⊏ I	JOLL	ING COMPANT	3131EIVI				
1	2	3	4	5	6	7	8	9	10	11	12	13	14	15	16
-		_	-				_	_			Type	If			
											of Control	Control		ı	1
											(Ownership,	is		Is an	1
						Name of Securities			Relation-		Board,	Owner-		SCA	1
						Exchange		Domi-	ship		Management,	ship		Filina	
		NAIC					Namas of								i l
		NAIC	I.D.			if Publicly Traded	Names of	ciliary	to	D: # 0 + # 11	Attorney-in-Fact,	Provide	1.1111	Re-	1
Group	0 11	Company	ID.	Federal	0114	(U.S. or	Parent, Subsidiaries	Loca-	Reporting	Directly Controlled by	Influence,	Percen-	Ultimate Controlling	quired?	1 .
Code	Group Name	Code	Number	RSSD	CIK	International)	Or Affiliates	tion	Entity	(Name of Entity/Person)	Other)	tage	Entity(ies)/Person(s)	(Y/N)	
		00000	47-0854646				UnitedHealthcare Service LLC	DE	NI A	UnitedHealthcare Insurance Company	Ownership	100.000	UnitedHealth Group Incorporated		
		00000	01-0518346				UnitedHealthcare Specialty Benefits, LLC	ME	NIA	Specialty Benefits, LLC	Ownership	100.000	UnitedHealth Group Incorporated	1	
		00000	41-1922511 26-4219191				UnitedHealthcare, IncUpFront Insurance Agency, LLC	DE	NIA NIA	United HealthCare Services, Inc.	Ownership	100.000	UnitedHealth Group Incorporated UnitedHealth Group Incorporated	ı	
		00000	83-4657754				Upland Holdings, LLC	CA	NIA	NSC Upland, LLC	Ownership	58.990	UnitedHealth Group Incorporated	i	2
		00000	33-0812827				Upland Outpatient Surgical Center, L.P.	CA	NIA	NSC Upland, LLC	Ownership	51.000	UnitedHealth Group Incorporated	i	2
		00000	26-0382877				Urgent Care Holdings, Inc.	DE	NIA	Optum Clinics Intermediate Holdings, Inc.	Ownership	100.000	UnitedHealth Group Incorporated		2
		00000	26-3667220				Urgent Care MSO, LLC	. DE	NIA	Urgent Care Holdings, Inc.	Ownership	100.000	UnitedHealth Group Incorporated	i	
		00000	75-2613230				Urology Associates of North Texas, P.L.L.C.	TX	NIA	USMD Affiliated Services	Ownership	100.000	UnitedHealth Group Incorporated	, · · · · · · · · · · · · · · · · · · ·	
		00000	20-3887008				USHEALTH Academy, Inc.	TX	NIA	USHEALTH Group, Inc.	Ownership	100.000	UnitedHealth Group Incorporated		[
		00000	26-4163593				USHEALTH Administrators, LLC	DE	NIA	USHEALTH Group, Inc.	Ownership	100.000	UnitedHealth Group Incorporated		
		00000	26-3887598				USHEALTH Advisors, L.L.C.	TX	NI A	USHEALTH Group, Inc.	Ownership.	100.000	UnitedHealth Group Incorporated		
		00000	75-2192748				USHEALTH Career Agency, Inc.	DE	NI A	USHEALTH Group, Inc.	Ownership	100.000	UnitedHealth Group Incorporated	1	
		00000	75-2225185				USHEALTH Funding, Inc.	DE	NIA	USHEALTH Group, Inc.	Ownership.	100.000	UnitedHealth Group Incorporated	ıI	
		00000	73-1165000				USHEALTH Group, Inc.	DE	NI A	Golden Rule Financial Corporation	Ownership	100.000	UnitedHealth Group Incorporated	1	1
		00000	20-8048861				USMD Administrative Services, L.L.C.	TX	NI A	USMD Inc.	Ownership	100.000	UnitedHealth Group Incorporated		
		00000	27-2956222				USMD Affiliated Services	TX	NI A	USMD Inc	Ownership	100.000	UnitedHealth Group Incorporated	il	ļ
		00000	27-2803133				USMD Diagnostic Services, LLC	TX	NI A	Physician(s) owned	Influence	0.000	UnitedHealth Group Incorporated		4
		00000	27-2866866				USMD Holdings, Inc.	DE	NI A	WellMed Medical Management, Inc	Ownership	100.000	UnitedHealth Group Incorporated	ı	
		00000	20-8050318				USMD Inc.	TX	NI A	USMD Holdings, Inc.	Ownership	100.000	UnitedHealth Group Incorporated		
		00000	73-1662757				USMD of Arlington GP, L.L.C	TX	NI A	Physician(s) owned	Influence	0.000	UnitedHealth Group Incorporated		4
		00000	35-2446102				USMD PPM, LLC	TX	NI A	USMD Inc.	Ownership	100.000	UnitedHealth Group Incorporated		
		00000	87-0757396				Valley Physicians Network, Inc.	CA	NI A	PrimeCare Medical Network, Inc.	Ownership	100.000	UnitedHealth Group Incorporated	ı	
		00000	98-1443076				Vida Integra S.A.	CHL	NI A	Banmédica S.A.	Ownership	100.000	UnitedHealth Group Incorporated		
		00000	98-1443076				Vida Integra S.A.	CHL	NI A	Saden S.A.	Ownership	0.000	UnitedHealth Group Incorporated	ı	
		00000	98-1444067				Vida Tres Internacional S.A.	CHL	NI A	Banmédica S.A.	Ownership	100.000	UnitedHealth Group Incorporated	ı	
		00000	98-1444067				Vida Tres Internacional S.A.	CHL	NIA	Saden S.A	Ownership	0.000	UnitedHealth Group Incorporated	ı	
		00000					Virtual Therapeutics Corporation	DE	NIA		Influence	33.000	UnitedHealth Group Incorporated	ı	د
		00000	27-1348358				Vivify Health Canada, Inc.	CAN DE	NIA	Vivify Health, Inc	Ownership	100.000	UnitedHealth Group Incorporated UnitedHealth Group Incorporated	ı	
		00000	36-4499777				Walnut Hill Surgery Center, LLC	TX	NIA	THR-SCA Holdings, LLC	Influence	0.000	UnitedHealth Group Incorporated	i	5
		00000	36-3469841				Wauwatosa Outpatient Surgery Center, LLC	DE	NIA	Surgery Centers-West Holdings, LLC	Ownership	100.000	UnitedHealth Group Incorporated		
		00000	30-3403041				Wauwatosa Surgery Center, Limited Partnership		NI //	Surgery centers—west norumgs, LLC	owner sirrp		on tealearth droup moorporated	i	·
		00000	36-3469839				madwatosa surgery center, Eninted rai thersing	WI	NIA	Wauwatosa Outpatient Surgery Center, LLC	Ownership	51.000	UnitedHealth Group Incorporated	i l	2
		00000	20-5429310				Wayland Square Surgicare Acquisition, L.P	RI	NIA	Wayland Square Surgicare GP, Inc.	Ownership	99.000	UnitedHealth Group Incorporated		2
		00000	75-2500274				Wayland Square Surgicare GP, Inc.	RI	NIA	Surgery Center Holding, LLC	Ownership	100.000	UnitedHealth Group Incorporated		
		00000	46-2854394				Waypoint Minnesota PC	MN	NI A	Physician(s) owned	Influence	0.000	UnitedHealth Group Incorporated		4
		00000	46-3949765				Waypoint Minnesota Sports PC	MN	NI A	Physician(s) owned	Influence	Ω.000	UnitedHealth Group Incorporated		4
		00000					WebInsure Benefits, LLC	DE	NIA	hCentive, Inc.	Ownership	100.000	UnitedHealth Group Incorporated		
		00000	74-2574229				WellMed Medical Group, P.A.	TX	NIA	Physician(s) owned	Influence	0.000	UnitedHealth Group Incorporated		4
		00000	74-2797745				WellMed Medical Management of Florida, Inc	FL	NIA	WellMed Medical Management, Inc.	Ownership.	100.000	UnitedHealth Group Incorporated	ı	
		00000	74-2786364				WellMed Medical Management, Inc	TX	NI A	Collaborative Care Holdings, LLC	Ownership	85.000	UnitedHealth Group Incorporated	í	2
		00000	35-2314192				WellMed Network of Florida, Inc.	TX	NI A	Physician(s) owned	Influence	0.000	UnitedHealth Group Incorporated	·	4
		00000	41-2250215				WellMed Networks - DFW, Inc.	TX	NI A	Physician(s) owned	Influence	0.000	UnitedHealth Group Incorporated	ıl	4
		00000	74-2889447				WellMed Networks, Inc.	TX	NI A	Physician(s) owned	Influence	0.000	UnitedHealth Group Incorporated		4
		00000	92-0183013				WellMed of Las Cruces, Inc.	TX	NI A	Physician(s) owned	Influence	0.000	UnitedHealth Group Incorporated	₁	4
		00000	27-2809113				West Coast Endoscopy Holdings, LLC	DE	NI A	SCA Surgery Holdings, LLC	Ownership	100.000	UnitedHealth Group Incorporated	i	
]					West Valley Internal Medicine Associates,]					, !	1
		00000	86-0899846				L.L.C.	AZ	NIA	Physician(s) owned	Influence	100.000	UnitedHealth Group Incorporated	ı	4
		00000	86-1029261				West Valley Urgent Care, LLC	AZ	NI A	Physician(s) owned	Influence	100.000	UnitedHealth Group Incorporated	₁	4
		l					Western Connecticut Orthopedic Surgical		l				L	, J	1
		00000	06-1521999				Center, LLC	CT	NI A	SCA-Western Connecticut, LLC	Ownership	61.380	UnitedHealth Group Incorporated	ı	2
		00000	45-0636596				WESTMED Practice Partners LLC	DE	NI A	Collaborative Care Holdings, LLC	Ownership	100.000	UnitedHealth Group Incorporated	ı	
		00000	83-3608739				WillowB Labs LLC	DE	NI A	OptumRx, Inc.	Ownership	100.000	UnitedHealth Group Incorporated		

SCHEDULE Y

1	2	3	4	5	6	7	8	9	10	11	12	13	14	15	16
·	_	ŭ	•		ŭ	•					Type	If			
											of Control	Control			
											(Ownership,	is		ls an	
						Name of Securities			Relation-		Board,	Owner-		SCA	
						Exchange		Domi-	ship		Management,	ship		Filing	
		NAIC					Names of							9	
			ID.			if Publicly Traded	Names of	ciliary	to.	D: " O . " II	Attorney-in-Fact,	Provide	1.11/2 1 0 1 11/2	Re-	
Group		ompany	, ID	Federal	0114	(U.S. or	Parent, Subsidiaries	Loca-	Reporting	Directly Controlled by	Influence,	Percen-	Ultimate Controlling	quired?	
Code		Code	Number	RSSD	CIK	International)	Or Affiliates	tion	Entity	(Name of Entity/Person)	Other)	tage	Entity(ies)/Person(s)	(Y/N)	
		00000					Wilmington ASC, LLC	NC		SCA-Wilmington, LLC	Ownership		UnitedHealth Group Incorporated		
		00000	27-4816583				Wilson Creek Surgical Center, LLC	TX	NI A	THR-SCA Holdings, LLC	Ownership		UnitedHealth Group Incorporated		2
			46-5548304				Winchester Endoscopy, LLC	IL		SCA-Winchester, LLC	Ownership		UnitedHealth Group Incorporated		2
			62-1525776				Winter Park Surgery Center, L.P.	TN		SCA-Winter Park, Inc.	Ownership		UnitedHealth Group Incorporated		2
			62-1587564				Winter Park, LLC	TN		SCA-Winter Park, Inc.	Ownership		UnitedHealth Group Incorporated		2
			45-2158334				WND Medical, PLLC	TX		Physician(s) owned	Influence		UnitedHealth Group Incorporated		4
			45-4281054				XAS Infusion Suites, Inc.	TX	NI A	Diplomat Pharmacy, Inc.	Ownership		UnitedHealth Group Incorporated		
			52-2102846				XLHealth Corporation	MD		United HealthCare Services, Inc	Ownership	100.000	UnitedHealth Group Incorporated		
			98-1107695				XLHealth Corporation India Private Limited			XLHealth Corporation	Ownership	99.998	UnitedHealth Group Incorporated		
			98-1107695				XLHealth Corporation India Private Limited	IND	NI A	UnitedHealth International, Inc	Ownership		UnitedHealth Group Incorporated		
			46-3537245				XLHome Michigan, P.C.	MI		Physician(s) owned	Influence		UnitedHealth Group Incorporated		4
			45-5530241				XLHome Northeast, P.C.	NJ		Physician(s) owned	Influence		UnitedHealth Group Incorporated		4
			46-2931689				XLHome Oklahoma, Inc.	0K		Physician(s) owned	Influence		UnitedHealth Group Incorporated		4
		00000	27-3543997				XLHome, P.C.	MD	NI A	Physician(s) owned	Influence	0.000	UnitedHealth Group Incorporated		4
							Your Health Options Insurance Services, Inc.								
		00000	11-3764012					CA	NI A	PrimeCare Medical Network, Inc.	Ownership	100.000	UnitedHealth Group Incorporated		
															
															
												 			
															
												 			
														1	

Asterisk	Explanation
TBD - Majority and/or Minority or additi	onal shareholder information will be disclosed in a future reporting period.
	ner: 1) non-affiliated entity(ies), 2) external shareholders, 3) outside investors or 4) multiple sources.
	dure
	ned entity, where the entity is deemed to be influenced by the ultimate owner.
Represents a minority-owned entity (with	respect to the ultimate owner), where the ultimate owner is deemed to have influence over the entity.

SUPPLEMENTAL EXHIBITS AND SCHEDULES INTERROGATORIES

The following supplemental reports are required to be filed as part of your statement filing. However, in the event that your company does not transact the type of business for which the special report must be filed, your response of NO to the specific interrogatory will be accepted in lieu of filing a "NONE" report and a bar code will be printed below. If the supplement is required of your company but is not being filed for whatever reason enter SEE EXPLANATION and provide an explanation following the interrogatory questions.

		Response
1.	Will the Medicare Part D Coverage Supplement be filed with the state of domicile and the NAIC with this statement?	N0
	Explanation:	
1.	No business written	
1.	Bar Code: Medicare Part D Coverage Supplement [Document Identifier 365]	

OVERFLOW PAGE FOR WRITE-INS

SCHEDULE A - VERIFICATION

Real Estate

		1	2
			Prior Year Ended
		Year to Date	December 31
1.	Book/adjusted carrying value, December 31 of prior year		
2.	Cost of acquired:		
	2.1 Actual cost at time of acquisition		
	2.2 Additional investment made after acquisition		
3.	Current year change in encumbrances		
4.	Total gain (loss) on disposals		
5.	Deduct amounts received on disposals		
6.	Total foreign exchange change in book/adjusted rying		
7.	Deduct current year's other than temporary impairment recognized		
8.	Deduct current year's depreciation		
9.	Book/adjusted carrying value at the end of current period (Lines 1+2+3+4-5+6-7-8)		
10.	Deduct total nonadmitted amounts		
11.	Statement value at end of current period (Line 9 minus Line 10)		

SCHEDULE B - VERIFICATION

Mortgage Loans

		1	2
			Prior Year Ended
		Year to Date	December 31
1.	Book value/recorded investment excluding accrued interest, December 31 of prior year		
2.	Cost of acquired:		
	2.1 Actual cost at time of acquisition		
	2.2 Additional investment made after acquisition		
3.	Capitalized deferred interest and other		
4.	Accrual of discount		
5.	Unrealized valuation increase (decrease)		
6.	Total gain (loss) on disposals		
7.	Deduct amounts received on disposals		
8.	Deduct amortization of premium and mortgage in est premium and whiting less		
9.	Total foreign exchange change in book value/recessed investment exchange accrued sufferest		
10.	Deduct current year's other than temporary impairment recognized		
11.	Book value/recorded investment excluding accrued interest at end of current period (Lines 1+2+3+4+5+6-7-8+9-10)		
12.	Total valuation allowance		
13.	Subtotal (Line 11 plus Line 12)		
14.	Deduct total nonadmitted amounts		
15.	Statement value at end of current period (Line 13 minus Line 14)		

SCHEDULE BA - VERIFICATION

Other Long-Term Invested Assets

1 Book/adjusted carrying value, December 31 of prior year 2. Cost of acquired: 2.1 Actual cost at time of acquisition 2.2 Additional investment made after acquisition 3. Capitalized deferred interest and other 4. Accrual of discount 5. Unrealized valuation increase (decrease) 6. Total gain (loss) on disposals 7. Deduct amounts received on disposals 8. Deduct amortization of premium and depreciation 9. Total foreign exchange change in book/adjusted carrying value 10. Deduct current year's other than temporary impairment recognized 11. Book/adjusted carrying value at end of current period (Lines 1+2+3+4+5+6-7-8+9-10) 12. Deduct total nonadmitted amounts 13. Statement value at end of current period (Line 11 minus Line 12)		Other Long-Term invested Assets	•	
1. Book/adjusted carrying value, December 31 of prior year 2. Cost of acquired: 2.1 Actual cost at time of acquisition 2.2 Additional investment made after acquisition 3. Capitalized deferred interest and other 4. Accrual of discount 5. Unrealized valuation increase (decrease) 6. Total gain (loss) on disposals 7. Deduct amounts received on disposals 8. Deduct amortization of premium and depreciation 9. Total foreign exchange change in book/adjusted carrying value 10. Deduct current year's other than temporary impairment recognized 11. Book/adjusted carrying value at end of current period (Lines 1+2+3+4+5+6-7-8+9-10) 12. Deduct total nonadmitted amounts			1	2
1. Book/adjusted carrying value, December 31 of prior year 2. Cost of acquired: 2.1 Actual cost at time of acquisition 2.2 Additional investment made after acquisition 3. Capitalized deferred interest and other 4. Accrual of discount 5. Unrealized valuation increase (decrease) 6. Total gain (loss) on disposals 7. Deduct amounts received on disposals 8. Deduct amortization of premium and depreciation 9. Total foreign exchange change in book/adjusted carrying value 10. Deduct current year's other than temporary impairment recognized 11. Book/adjusted carrying value at end of current period (Lines 1+2+3+4+5+6-7-8+9-10) 12. Deduct total nonadmitted amounts				
2. Cost of acquired: 2.1 Actual cost at time of acquisition 2.2 Additional investment made after acquisition 3. Capitalized deferred interest and other 4. Accrual of discount 5. Unrealized valuation increase (decrease) 6. Total gain (loss) on disposals 7. Deduct amounts received on disposals 8. Deduct amortization of premium and depreciation 9. Total foreign exchange change in book/adjusted carrying value 10. Deduct current year's other than temporary impairment recognized 11. Book/adjusted carrying value at end of current period (Lines 1+2+3+4+5+6-7-8+9-10) 12. Deduct total nonadmitted amounts				December 31
2.1 Actual cost at time of acquisition 2.2 Additional investment made after acquisition 3. Capitalized deferred interest and other 4. Accrual of discount 5. Unrealized valuation increase (decrease) 6. Total gain (loss) on disposals 7. Deduct amounts received on disposals 8. Deduct amortization of premium and depreciation 9. Total foreign exchange change in book/adjusted carrying value 10. Deduct current year's other than temporary impairment recognized 11. Book/adjusted carrying value at end of current period (Lines 1+2+3+4+5+6-7-8+9-10) 12. Deduct total nonadmitted amounts	1.	Book/adjusted carrying value, December 31 of prior year		
2.2 Additional investment made after acquisition 3. Capitalized deferred interest and other 4. Accrual of discount 5. Unrealized valuation increase (decrease) 6. Total gain (loss) on disposals 7. Deduct amounts received on disposals 8. Deduct amortization of premium and depreciation 9. Total foreign exchange change in book/adjusted carrying value 10. Deduct current year's other than temporary impairment recognized 11. Book/adjusted carrying value at end of current period (Lines 1+2+3+4+5+6-7-8+9-10) 12. Deduct total nonadmitted amounts	2.	Cost of acquired:		
3. Capitalized deferred interest and other 4. Accrual of discount 5. Unrealized valuation increase (decrease) 6. Total gain (loss) on disposals 7. Deduct amounts received on disposals 8. Deduct amortization of premium and depreciation 9. Total foreign exchange change in book/adjusted carrying value 10. Deduct current year's other than temporary impairment recognized 11. Book/adjusted carrying value at end of current period (Lines 1+2+3+4+5+6-7-8+9-10) 12. Deduct total nonadmitted amounts		2.1 Actual cost at time of acquisition		
4. Accrual of discount 5. Unrealized valuation increase (decrease) 6. Total gain (loss) on disposals 7. Deduct amounts received on disposals 8. Deduct amortization of premium and depreciation 9. Total foreign exchange change in book/adjusted carrying value 10. Deduct current year's other than temporary impairment recognized 11. Book/adjusted carrying value at end of current period (Lines 1+2+3+4+5+6-7-8+9-10) 12. Deduct total nonadmitted amounts		2.2 Additional investment made after acquisition		
5. Unrealized valuation increase (decrease) 6. Total gain (loss) on disposals 7. Deduct amounts received on disposals 8. Deduct amortization of premium and depreciation 9. Total foreign exchange change in book/adjusted carrying value 10. Deduct current year's other than temporary impairment recognized 11. Book/adjusted carrying value at end of current period (Lines 1+2+3+4+5+6-7-8+9-10) 12. Deduct total nonadmitted amounts	3.	Capitalized deferred interest and other		
6. Total gain (loss) on disposals 7. Deduct amounts received on disposals 8. Deduct amortization of premium and depreciation 9. Total foreign exchange change in book/adjusted carrying value 10. Deduct current year's other than temporary impairment recognized 11. Book/adjusted carrying value at end of current period (Lines 1+2+3+4+5+6-7-8+9-10) 12. Deduct total nonadmitted amounts	4.	Accrual of discount		
7. Deduct amounts received on disposals	5.	Unrealized valuation increase (decrease)		
8. Deduct amortization of premium and depreciation 9. Total foreign exchange change in book/adjusted carrying value 10. Deduct current year's other than temporary impairment recognized 11. Book/adjusted carrying value at end of current period (Lines 1+2+3+4+5+6-7-8+9-10) 12. Deduct total nonadmitted amounts	6.	Total gain (loss) on disposals		
9. Total foreign exchange change in book/adjusted carrying value	7.	Deduct amounts received on disposals		
9. Total foreign exchange change in book/adjusted carrying value	8.	Deduct amortization of premium and depreciation		
11. Book/adjusted carrying value at end of current period (Lines 1+2+3+4+5+6-7-8+9-10)	9.			
12. Deduct total nonadmitted amounts	10.	Deduct current year's other than temporary impairment recognized		
	11.	Book/adjusted carrying value at end of current period (Lines 1+2+3+4+5+6-7-8+9-10)		
13. Statement value at end of current period (Line 11 minus Line 12)	12.	Deduct total nonadmitted amounts		
	13.	Statement value at end of current period (Line 11 minus Line 12)		

SCHEDULE D - VERIFICATION

Bonds and Stocks

		1	2
			Prior Year Ended
		Year to Date	December 31
1.	Book/adjusted carrying value of bonds and stocks, December 31 of prior year	250,023,837	226,548,291
2.	Cost of bonds and stocks acquired		
3.	Accrual of discount	20,485	96,981
4.	Unrealized valuation increase (decrease)	10,842	84,721
5.	Total gain (loss) on disposals	682	
6.	Deduct consideration for bonds and stocks disposed of	349,403,030	1,378,976,301
7.	Deduct amortization of premium		1, 102, 376
8.	Total foreign exchange change in book/adjusted carrying value		
9.	Deduct current year's other than temporary impairment recognized		
10.	Total investment income recognized as a result of prepayment penalties and/or acceleration fees	15,365	0
11.	Book/adjusted carrying value at end of current period (Lines 1+2+3+4+5-6-7+8-9+10)	266,246,940	250,023,837
12.	Deduct total nonadmitted amounts		
13.	Statement value at end of current period (Line 11 minus Line 12)	266,246,940	250,023,837

SCHEDULE D - PART 1B

Showing the Acquisitions, Dispositions and Non-Trading Activity
During the Current Quarter for all Bonds and Preferred Stock by NAIC Designation

Dulling to	ne Current Quarter for	2	3	Designation 4	<u></u>	•	7	8
	Book/Adjusted	2	3	4	5 Book/Adjusted	6 Book/Adjusted	/ Book/Adjusted	8 Book/Adjusted
	Carrying Value	Acquisitions	Dispositions	Non-Trading Activity	Carrying Value	Carrying Value	Carrying Value	Carrying Value
	Beginning	During	During	During	End of	End of	End of	December 31
NAIC Designation	of Current Quarter	Current Quarter	Current Quarter	Current Quarter	First Quarter	Second Quarter	Third Quarter	Prior Year
BONDS								
1. NAIC 1 (a)	213,594,967	8,794,667	6, 157, 117	(1,035,183)	215, 197, 334	0	0	213,594,967
2. NAIC 2 (a)	2,642,323	0	684,318	739,612	2,697,617	0	0	2,642,323
3. NAIC 3 (a)	0				0			
4. NAIC 4 (a)	0				0			
5. NAIC 5 (a)	0				0			
6. NAIC 6 (a)	0				0			
7. Total Bonds	216,237,290	8,794,667	6,841,435	(295,571)	217,894,951	0	0	216,237,290
DDEEEDDED CTOOK								
PREFERRED STOCK								
8. NAIC 1	0				0			
9. NAIC 2	0				0			
10. NAIC 3	0			ļ ļ-	0			
11. NAIC 4	0				0			
12. NAIC 5	0				0			
13. NAIC 6	0				0			
14. Total Preferred Stock	. 0	0	0	0	0	0	0	0
15. Total Bonds and Preferred Stock	216,237,290	8,794,667	6,841,435	(295,571)	217,894,951	0	0	216,237,290

a	Book/Adi	usted Carr	vina	Value column	for the e	nd of the	current re	eportina	period	lincludes	the t	following	amount o	of short	t-term a	nd cast	n equiva	lent b	onds b	v NAI	C desi	anation

Schedule DA - Part 1 - Short-Term Investments

NONE

Schedule DA - Verification - Short-Term Investments

NONE

Schedule DB - Part A - Verification - Options, Caps, Floors, Collars, Swaps and Forwards ${f N}$ ${f O}$ ${f N}$ ${f E}$

Schedule DB - Part B - Verification - Futures Contracts

NONE

Schedule DB - Part C - Section 1 - Replication (Synthetic Asset) Transactions (RSATs) Open **NONE**

Schedule DB-Part C-Section 2-Reconciliation of Replication (Synthetic Asset) Transactions Open **NONE**

Schedule DB - Verification - Book/Adjusted Carrying Value, Fair Value and Potential Exposure of Derivatives

NONE

SCHEDULE E - PART 2 - VERIFICATION

(Cash Equivalents)

	(Odoli Equivalento)	1	2
		Year To Date	Prior Year Ended December 31
1.	Book/adjusted carrying value, December 31 of prior year	8,888,204	7,234,801
2.	Cost of cash equivalents acquired		
3.	Accrual of discount		8,718
4.	Unrealized valuation increase (decrease)		
5.	Total gain (loss) on disposals		24
6.	Deduct consideration received on disposals	6,981,693	60,054,673
7.	Deduct amortization of premium		
8.	Total foreign exchange change in book/adjusted carrying value		
9.	Deduct current year's other than temporary impairment recognized		
10.	Book/adjusted carrying value at end of current period (Lines 1+2+3+4+5-6-7+8-9)	9,360,274	8,888,204
11.	Deduct total nonadmitted amounts		
12.	Statement value at end of current period (Line 10 minus Line 11)	9,360,274	8,888,204

Schedule A - Part 2 - Real Estate Acquired and Additions Made **NONE**

Schedule A - Part 3 - Real Estate Disposed **NONE**

Schedule B - Part 2 - Mortgage Loans Acquired and Additions Made **N O N E**

Schedule B - Part 3 - Mortgage Loans Disposed, Transferred or Repaid

NONE

Schedule BA - Part 2 - Other Long-Term Invested Assets Acquired and Additions Made NONE

Schedule BA - Part 3 - Other Long-Term Invested Assets Disposed, Transferred or Repaid NONE

SCHEDULE D - PART 3

Show All Long-Term Bonds and Stock Acquired During the Current Quarter

			SHOW All I	Long-Term Bonds and Stock Acquired Buring the Current Quart	CI				
1	2	3	4	5	6	7	8	9	10
									NAIC
									Designation
									and
					Number of			Paid for Accrued	Admini-
CUSIP			Date		Shares of			Interest and	strative
Identification	Description	Foreign	Acquired	Name of Vendor	Stock	Actual Cost	Par Value	Dividends	Symbol
	Note 2.625% 07/15/21	roroign		Bank New York Mellon	Clock	671.531	650.000	3.375	
0599999. Subtotal - Bon				Suit for form morror		671.531	650,000	3.375	
	F0349 MBS 4.500% 11/01/41		01/13/2020	Pershing		1.031.270	948.021	1.541	
3199999. Subtotal - Bon	ds - U.S. Special Revenues			V		1,031,270	948.021	1.541	XXX
	prp Note Call MW 2.150% 02/01/27		01/22/2020	Merrill Lynch		206,865	207.000	0	1FE
06406R-AM-9 BANK OF NY	MELLO Corp Note Call MW 1.850% 01/27/23		01/21/2020	Morgan Stanley		1,998,600	2,000,000	0	1FE
69371R-Q6-6 PACCAR FINL	CORP Corp Note Non Call 1.800% 02/06/25		01/30/2020	JP Morgan Chase		282,771	283,000	0	1FE
	CORP Corp Note Call MW 3.200% 03/26/30		03/17/2020	Credit Suisse		135,000	135,000	0	1FE
	CRED Corp Note MW 1.800% 02/13/25		02/10/2020	JP Morgan Chase			1,000,000	0	1FE
	OHIO Corp Note Call		01/16/2020	US Bank		1,999,300	2,000,000	0	1FE
86562M-BV-1 SUMITOMO MI	TSUI Corp Note Non Call 2.348% 01/15/25	D	01/06/2020	Pershing	-	770,000	770,000	0	1FE
	D VOYA 2014-2A A1R CLO Prv Plc 2.868% 04/17/30	D	02/18/2020	BNP Paribar Securities Corp		700,000	700,000	3,303	
	ds - Industrial and Miscellaneous (Unaffiliated)					7,091,866	7,095,000	3,303	
8399997. Total - Bonds -						8,794,667	8,693,021	8,219	
8399998. Total - Bonds -	Part 5					XXX	XXX	XXX	XXX
8399999. Total - Bonds						8,794,667	8,693,021	8,219	
8999997. Total - Preferre	ed Stocks - Part 3					0	XXX	0	XXX
8999998. Total - Preferre	ed Stocks - Part 5					XXX	XXX	XXX	XXX
8999999. Total - Preferre	ed Stocks					0	XXX	0	XXX
000000-00-0 UHC Liquidi			03/31/2020	JP Morgan Pool	357,110,990.200	357, 110, 990		0	
9199999. Subtotal - Com	mon Stocks - Industrial and Miscellaneous (Unaffiliated) Othe	r				357,110,990	XXX	0	XXX
9799997. Total - Commo	n Stocks - Part 3					357,110,990	XXX	0	XXX
9799998. Total - Commo	n Stocks - Part 5					XXX	XXX	XXX	XXX
9799999. Total - Commo	n Stocks					357,110,990	XXX	0	XXX
9899999. Total - Preferre	ed and Common Stocks					357,110,990	XXX	0	XXX
9999999 - Totals						365.905.657	XXX	8.219	XXX

SCHEDULE D - PART 4

					Show All Lo	ng-Term Bo	onds and Stoc	k Sold, Red	leemed or C	Otherwise [Disposed of	of During th	he Current	Quarter							
1	2	3	4	5	6	7	8	9	10	Ch	ange In Bo	ok/Adjusted	Carrying Va	alue	16	17	18	19	20	21	22
										11	12	13	14	15							
													Total	Total							
												Current	Change in	Foreign					Bond		NAIC
												Year's	Book/	Exchange	Book/				Interest/		Desig-
									Prior Year		Current	Other Than	Adjusted	Change in	Adjusted	Foreign			Stock	Stated	nation
									Book/	Unrealized	Year's	Temporary	Carrying	Book	Carrying	Exchange	Realized		Dividends	Con-	and
CUSIP		_			Number of				Adjusted	Valuation	(Amor-	Impairment	Value	/Adjusted	Value at	Gain	Gain	Total Gain	Received	tractual	Admini-
Ident-		For-	Disposal	Name	Shares of	Consid-		Actual	Carrying	Increase/	tization)/	Recog-	(11 + 12 -	Carrying	Disposal	(Loss) on	(Loss) on	(Loss) on	During	Maturity	strative
ification	Description	eign		of Purchaser	Stock	eration	Par Value	Cost	Value	(Decrease)	Accretion	nized	13)	Value	Date	Disposal	Disposal	Disposal	Year	Date	Symbol
36179Q-JS-1 3622A2-Z8-8	GNMA Pool MA2073 MBS 3.500% 07/20/44 GNMA Pool 784367 MBS 4.000% 03/15/44		03/01/2020 . 03/01/2020 .	Paydown		63,724 63,428	63,724 63,428	66,601 67,383		٥	(2,791)	0	(2,791)		63,724		٥	0	367 414	07/20/2044 03/15/2044	1
	Subtotal - Bonds - U.S. Governments					127, 152	127, 152	133,984	133,781	0	(6,628)	0			127 , 152	0	0	0	781	XXX	XXX
	FHLMC Pool G11734 MBS 5.000% 05/01/20		03/01/2020 _	Paydown		454	454	455	453	0	1	0	(0,020)	0	454	0	0	0	3	.05/01/2020	1
31283K-6J-2	FHLMC Pool G11773 MBS 5.000% 10/01/20		_03/01/2020	Paydown		927	927	920	924	0	2	0	2	0	927	0	0	0	7	10/01/2020	1
	FHLMC Pool G08597 MBS 3.500% 07/01/44		03/01/2020 .	Paydown		18,342	18,342	18,795	18,766	0	(424)	0	(424)		18,342	0	0	0	104	.07/01/2044	1
	FHLMC Pool G18312 MBS 4.000% 06/01/24 FHLMC Pool B19075 MBS 5.000% 04/01/20		03/01/2020	Paydown		14,425 835	14,425 835	15,408 829	14,944	0	(519)	0	(519)	0	14, 425	0	0		95	06/01/2024	1
312972-NM-0	FHLMC Pool B19396 MBS 5.000% 04/01/20		03/01/2020 _	Paydown	-	1,056	1,056	1,058	1,054	0	2	0	2	0	1,056	0	0	0	g 9	05/01/2020	1
31329N-GA-0	FHLMC Pool ZA4693 MBS 3.500% 07/01/46		03/01/2020 .	Paydown		11,731	11,731	12,348	12,343	0	(612)	0	(612)		11,731	0	0	0	63	.07/01/2046	. 1
313290-50-0	FHLMC Pool ZA7155 MBS 4.000% 06/01/49		03/01/2020 .	Paydown		95, 122	95, 122	99,299	99,294	0	(4, 172)	0	(4, 172)		95, 122	0	0	0	721	.06/01/2049	. 1
31329Q-WE-7 3132H4-CQ-2	FHLMC Pool ZA6945 MBS 4.000% 05/01/49 FHLMC Pool U90979 MBS 3.500% 07/01/42		03/01/2020 _ 03/01/2020 _	Paydown		118,832 74,857	118,832 74,857	124,022 77,658	124,012	0	(5, 180) (2,771)	0	(5, 180) (2,771)	0	118,832 74,857	0	0	0	943 440	05/01/2049	1
3132H4-UU-2 3132H7-DU-5	FHLMC Pool U90979 MBS 3.500% 07/01/42 FHLMC Pool U99114 MBS 3.500% 02/01/44		03/01/2020	Paydown		53.770		55.786	55.767		(2,771)		(1,998)		53.770	0	0	o	305	07/01/2042 02/01/2044	1
3132L8-SW-8	FHLMC Pool V83233 MBS 4.000% 06/01/47		03/01/2020 .	Paydown		16,866	16,866	17,417	17,401	0	(535)	0	(535)		16,866	0	0	0	123	.06/01/2047	1
3132L9-Y8-2	FHLMC Pool V84335 MBS 4.500% 06/01/48		03/01/2020 _	Paydown		74,020	74,020	76,275	76,265	0	(2,246)	0	(2,246)	0	74,020	0	0	0	555	.06/01/2048	. 1
31335A-U5-5	FHLMC Pool G60604 MBS 3.500% 10/01/45		03/01/2020 _	Paydown		17,027	17,027	17,593	17,572	0	(545)	0	(545)		17,027	0	0	0	99	10/01/2045	1
31335A-WU-8 31335B-C9-5	FHLMC Pool G60659 MBS 3.500% 08/01/46 FHLMC Pool G60996 MBS 3.500% 05/01/47		03/01/2020 . 03/01/2020 .	Paydown		14,084 57,995	14,08457,995	14, 174 60, 193	14, 170 60, 127	٥	(87)	0	(87)		14,084	0	Δ	0	78	08/01/2046 05/01/2047	1
31335B-DF-0	FHLMC Pool G61002 MBS 4.000% 05/01/47		03/01/2020 .	Paydown		70,243		74,650	74,545	0	(2, 132)	0	(4, 302)		70,243	0	0	0	415	05/01/2047	1
3136AC-RC-7	FNMA FNR 2013-15 QD RMBS 3.000% 12/25/38		03/01/2020 _	Paydown		15,956	15,956	16,774	16,149	0	(193)	0	(193)		15,956	0	0	0	72	12/25/2038	1
3136AD-EF-2	FNMA FNR 2013-36 AG RMBS 3.000% 12/25/36		03/01/2020 .	Paydown		16,045	16,045	16,919	16,268	0	(224)	0	(224)	0	16,045	0	0	0	77	12/25/2036	1
31371M-CA-3	FNMA Pool 255765 MBS 5.000% 07/01/20		03/01/2020 .	Paydown		479	479	473	477	0	2	0	2	0	479	0	0	0	<u>4</u> 140	.07/01/2020	. 1
3138A5-ZL-9 3138A6-AK-6	FNMA Pool AH4346 MBS 3.500% 02/01/26 FNMA Pool AH4509 MBS 3.500% 01/01/26		03/01/2020 _ 03/01/2020 _	Paydown		25,233 21,322	25,233 21,322	26,440 21,560	25,905 21,436		(672)		(672) (114)		25,233 21,322	0	0		140	_02/01/2026 _01/01/2026	1
3138AW-NM-1	FNMA Pool AJ4895 MBS 4.000% 01/01/20		_03/01/2020	Paydown	-	27,443	27,443	29,049	28,987	0	(1,543)	0	(1,543)		27,443	0	0	0	143	_01/01/2042	1
3138E0-RK-7	FNMA Pool AJ7689 MBS 4.000% 12/01/41		03/01/2020 .	Paydown		34,031	34,031	35,497	35,373	٥	(1,343)	0	(1,343)		34,031	0	0	0	222	12/01/2041	. 1
3138E5-G4-4	FNMA Pool AK1118 MBS 3.500% 02/01/42		03/01/2020 .	Paydown		17,961	17,961	18,890	18,881	0	(919)	0	(919)		17,961	0	0	0	83	.02/01/2042	1
3138EH-BN-1 3138EJ-XZ-6	FNMA Pool AL0944 MBS 3.000% 11/01/26 FNMA Pool AL2495 MBS 4.000% 03/01/42		03/01/2020 _ 03/01/2020 _	Paydown Paydown		33, 143 27, 901	33,143 27,901	34,388 29,705	33,873 29,587		(731)	0	(731)		33,143 27,901	0	0		158 221	11/01/2026 03/01/2042	1
3138EK-2D-6	FNMA Pool AL3471 MBS 4.000% 03/01/42		03/01/2020	Paydown	-	32,311	32,311	34,361	34,233	0	(1,922)	0	(1,922)		32,311	0	0	0	192	12/01/2042	1
3138EQ-FH-0	FNMA Pool AL7367 MBS 4.500% 01/01/42		03/01/2020 .	Paydown		47,323	47,323	51,279	51,027	0	(3,704)	0	(3,704)	0	47,323	0	0	0	260	.01/01/2042	. 1
3138ER-2F-6	FNMA Pool AL9773 MBS 3.000% 01/01/47		03/01/2020 .	Paydown		19,819	19,819	19,929	19,923	0	(104)	0	(104)		19,819	0	0	0	95	.01/01/2047	1
3138ER-NX-4 3138ER-R4-4	FNMA Pool AL9405 MBS 3.500% 06/01/44 FNMA Pool AL9506 MBS 3.000% 11/01/46		03/01/2020 _	Paydown		31,943 12,721	31,943 12,721	33,591 12.590	33,585	0	(1,642)	0	(1,642)	· 0	31,943	0	0		175 63	_06/01/2044 _11/01/2046	1
3138MK-4P-8	FNMA Pool AQ4429 MBS 3.500% 11/01/46		03/01/2020 .	Paydown		7,587		7,978	7,950	0	(362)	0	(362)	0	7,587	0	0	0	57	11/01/2040	1
3138WA-GA-9	FNMA Pool AS1092 MBS 4.000% 11/01/43		03/01/2020 .	Paydown	-	75,067	75,067	79,653	79,607	0	(4,540)	0	(4,540)		75,067	0	0	0	440	_11/01/2043	. 1
3138WH-KJ-0	FNMA Pool AS7496 MBS 3.000% 07/01/46		03/01/2020 _	Paydown	-	17,785	17,785	17,717	17,718	0	67	0	67	0	17 , 785	0	0	0	75	.07/01/2046	. 1
3138WH-LN-0 3138X0-MT-2	FNMA Pool AS7532 MBS 3.000% 07/01/46 FNMA Pool AU1269 MBS 3.000% 07/01/28		03/01/2020 . 03/01/2020 .	Paydown	-	27,545 38,954	27,545 38,954	27,440 40,022	27,442	ļ	103	ļ	(734)	J	27,545	0	0	ļ0	144	07/01/2046 07/01/2028	1
3138XT-AS-4	FNMA Pool AW3616 MBS 4.000% 06/01/44		03/01/2020 .	Paydown		36,954		38,836		0	(734)	n	(734)	0	36,954	n	0	n	225	06/01/2028	1
3138Y1-7A-7	FNMA Pool AX0888 MBS 4.000% 10/01/44		03/01/2020 _	Paydown		30,739	30,739	32,617	32,596	0	(1,857)	0	(1,857)		30,739	0	0	0	203	_10/01/2044	1
3138YV-6F-1	FNMA Pool AZ4469 MBS 3.500% 08/01/45		03/01/2020 .	Paydown		28,969	28,969	30,001	29,943		(974)	0	(974)	0	28,969	0	0	0	171	.08/01/2045	. 1
31407M-P3-3 31407N-FK-4	FNMA Pool 834842 MBS 5.000% 12/01/20 FNMA Pool 835470 MBS 5.000% 09/01/20		03/01/2020	Paydown		1,652	1,652	1,635	1,645	ō	8	0	8 6	0	1,652	0	0	ō	14 11	12/01/2020	1
31407N-FK-4	FNMA Pool 835470 MBS 5.000% 09/01/20 FNMA Pool 849421 MBS 5.000% 11/01/20		03/01/2020 _ 03/01/2020 _	Paydown		1,292 1,252	1,292 1,252	1,273 1,238	1,286 1,246	U	b A	n	b	0 n	1, 292 1, 252	<u>U</u>	0 n	n	10	09/01/2020 11/01/2020	1
3140FB-EF-3	FNMA Pool BD3733 MBS 3.500% 08/01/46		03/01/2020	Paydown		34,445	34,445	36,356	36,277	0	(1,831)	0	(1,831)	0	34,445	0	0		172	.08/01/2046	1
3140FX-GJ-5	FNMA Pool BF0200 MBS 3.500% 11/01/51		03/01/2020 .	Paydown		33,916	33,916	35,504	35,490	0	(1,574)	0	(1,574)	0	33,916	0	0	0	168	. 11/01/2051	. 1
3140FX-L7-5	FNMA Pool BF0349 MBS		03/01/2020	Paydown		48,383	48,383	52,631	0	0	(4, 249)	0	(4,249)	ō	48,383	0	0		292	. 11/01/2041	1FE
3140J6-CK-1 3140J7-6D-2	FNMA Pool BM1873 MBS 3.500% 09/01/47 FNMA Pool BM3567 MBS 4.000% 09/01/47		03/01/2020 _	Paydown		20,217 24,169	20,217 24,169	20,113 24,738	20,114 24,723	0 n	103	0 n	103	,	20,217 24,169	0 n	0 n	n	119 148	_09/01/2047 _09/01/2047	1
3140J8-A7-8	FNMA Pool BM3629 MBS 3.500% 03/01/48		03/01/2020 .	Paydown		31,652	31,652	33,358		0	(1,693)	0	(1,693)		31,652	0	0		199	03/01/2048	1
3140J8-BR-3	FNMA Pool BM3647 MBS 4.500% 02/01/47		03/01/2020 .	Paydown		32,286	32,286	33,916	33,874	0	(1,588)	0	(1,588)	0	32,286	0	0	0	246	.02/01/2047	. 1
3140J9-L6-6	FNMA Pool BM4848 MBS 4.000% 12/01/43		03/01/2020 .	Paydown		34,688	34,688	36,991	36,957	<u>0</u>	(2,269)	0	(2,269)		34,688	0	0	0	259	_12/01/2043	1
	FNMA Pool BM5836 MBS 3.000% 09/01/46 FNMA Pool CA1560 MBS 4.500% 04/01/48		03/01/2020 _ 03/01/2020 _	Paydown	-	70, 172 69, 520	70,172 69,520	71,411 72,920	71,400 72,818	ļ	(1,228)	ļ0	(1,228)		70,172 69,520	0	ļ	ļ	338 545	09/01/2046 04/01/2048	1
	FNMA Pool FM1620 MBS		03/01/2020 .	Paydown	- }			35,527		1	(3,298)	10	(2,366)	1		0	1	1	211	09/01/2046	1

SCHEDULE D - PART 4

			1		Show All Lo	ng-Term Bo	nds and Stoc	-							.		,	•		1	
1	2	3	4	5	6	7	8	9	10			ok/Adjusted			16	17	18	19	20	21	22
										11	12	13	14	15							
												Current	Total	Total					Bond		NAIC
												Current Year's	Change in	Foreign	Book/				Interest/		Desig-
									Prior Year		Current	Other Than	Book/ Adjusted	Exchange in	Adjusted	Foreign			Stock	Stated	nation
									Book/	Unrealized	Year's	Temporary	Carrying	Book	Carrying	Exchange	Realized		Dividends	Con-	and
CUSIP					Number of				Adjusted	Valuation	(Amor-	Impairment	Value	/Adjusted	Value at	Gain	Gain	Total Gain	Received	tractual	Admini-
Ident-		For-	Disposal	Name	Shares of	Consid-		Actual	Carrying	Increase/	tization)/	Recog-	(11 + 12 -	Carrying	Disposal	(Loss) on		(Loss) on	During	Maturity	strative
ification	Description	eian	Date	of Purchaser	Stock	eration	Par Value	Cost	Value	(Decrease)	Accretion	nized	13)	Value	Date	Disposal	Disposal	Disposal	Year	Date	Symbol
31410K-N6-7	FNMA Pool 889713 MBS 5.000% 06/01/21		03/01/2020	Paydown		3,560	3,560	3,556	3,550	0	10	0	10	0	3,560	0	0	0	28	06/01/2021 .	1
	FNMA Pool 890292 MBS 4.500% 01/01/41		03/01/2020	Paydown		9,555	9,555	10,348	10,278	0	(723)	0	(723)	0	9,555	0	0	0	66	01/01/2041 .	1
	FNMA Pool 890856 MBS 3.500% 01/01/47		03/01/2020 03/01/2020	Paydown		17, 196 7, 466	17,196 7,466	18,096 8,151	18,092 8,103	0	(896)	0	(896)	0	17, 196 7, 466	0	0	0	98 54	01/01/2047	
	FNMA Pool AB1469 MBS		03/01/2020	Paydown				31,599	31.465	0	(1.703)	0	(1,703)	0		0	n	n	228	10/01/2040 .	1
31417A-P6-0	FNMA Pool AB4044 MBS 3.500% 12/01/41		03/01/2020	Paydown		72,911				0	(2,961)	0	(2,961)	0	72,911	0	0	0	436	12/01/2041 .	1
	FNMA Pool AB4734 MBS 3.000% 03/01/27		03/01/2020	Paydown		64,976	64,976	67,941	66,791	0	(1,815)	0	(1,815)	0	64,976	0	0	0	292	03/01/2027 .	1
	FNMA Pool AD2341 MBS		03/01/2020 03/01/2020	Paydown		7,931 37,332	7,931 37,332	8,488 39,735	8,437 39,561	ļ0	(506)	0	(506)		7,931 37,332	0		ļ0	56 241	03/01/2040	. 1
	FNMA Pool AE1338 MBS		03/01/2020	Paydown		4,677	4.677	4,721	4,688	n	(2,229)	0	(2,229)	0	4.677	0	0	n	241	11/01/2040 .	1
	FNMA Pool AE2759 MBS 3.500% 08/01/26		03/01/2020	Paydown		2,421	2,421	2,484	2,457	0	(36)	0	(36)	0	2,421	0	0	0	14	08/01/2026 .	1
3199999. S	Subtotal - Bonds - U.S. Special Reven	ues				1,962,055	1,962,055	2,051,238	1,992,140	0	(82,720)	0	(82,720)	0	1,962,055	0	0	0	12,124	XXX	XXX
03065G-AD-2	AmeriCredit Auto AMCAR 2017-2 A3 ABS 1.980% 12/20/21		03/18/2020	Paydown		38, 116	38,116	38,110	38,113	0	3	0	3	0	38 , 116	0	0	0	123	12/20/2021 .	1FE
	AmeriCredit Auto AMCAR 2019-3 A2A ABS			,																	
	2.170% 01/18/23		03/18/2020	Paydown		5, 163	5, 163	5, 162	5, 162	0	0	0	0	0	5, 163	0	0	0	28	01/18/2023 .	1FE
	CFCRE COMMERCIAL CFCRE 2016-C4 AHR CMBS 3.121% 05/10/58		03/01/2020	Paydown		3,504	3,504	3,396	3,435	0	68	0	68	0	3,504	0	0	0	19	05/10/2058 .	1FM
	COMM MORTGAGE TR COMM 2015-CR23 A2 CMBS			T dydoini		J, 004			, 400						,0,004						
	2.852% 05/10/48		03/01/2020	Paydown		172,714	172,714	177,888	174,592	0	(1,878)	0	(1,878)	0	172,714	0	0	0	825	05/10/2048 .	1FM
	CNH Equipment Tr CNH 2017-C A3 ABS 2.080% 02/15/23		03/15/2020	Paydown		34,595	34,595	34,594	34,594		1	0		0	34,595	0		,	105	02/15/2023 .	100
	EXXON MOBIL CORP Corp Note Call MW 1.912%		03/ 13/2020	rayuuwii											4, 090						. IFE
30231G-AG-7	03/06/20		03/06/2020	Maturity		1,000,000	1,000,000	1,000,000	1,000,000	0	0	0	0	0	1,000,000	0	0	0	9,560	03/06/2020 .	1FE
	GM Financial Sec GMCAR 2017-1A A3 ABS Prv Plc 1.780% 10/18/21		_03/16/2020	Paydown		25,361	25,361	25,358	25,360	0	1	0	1	0	25,361	0	0	0	74	. 10/18/2021 .	1FE
	GM Financial Sec GMCAR 2018-1 A3 ABS 2.320%									_	_		_					_			
	07/18/22		03/16/2020	Paydown		65,612	65,612	65,597	65,606	0	5	0	5	0	65,612	0	0	0	251	07/18/2022 .	. 1FE
	11/22/21		03/21/2020	Paydown		49,482	49,482	49,475	49,480	0	2	0	2	0	49,482	0	0	0	167	11/22/2021 .	1FE
	JPMBB COMMERCIAL JPMBB 2015-C32 A2 CMBS							,													
	2.816% 11/15/48		03/01/2020	Paydown		93,475		96,279		0	(170)	0	(170)	0	93,475	0	0	0	260	11/15/2048 .	1FM
	MERCK & CO INC Corp Note MW 10BP 1.850% 02/10/20		02/10/2020	Maturity		690,000	690,000	689,869	689,997	0	3	0	3	0	690,000	0	0	0	6,383	_02/10/2020 _	1FE
	Public Service N PSNH 2018-1 A1 ABS 3.094%							,							,,,,,,,,,,,,,,,,,,,,,,,,,,,,,,,,,,,,,,,				, , 000		
	02/01/26		02/01/2020	Paydown		13,738	13,738	13,737	13,738	0	0	0	0	0	13,738	0	0	0	213	02/01/2026 .	1FE
	SAN DIEGO G & E Corp Note MW Pro-Rata Sink 1.914% 02/01/22		02/01/2020	Paydown		17,857	17,857	17,857	17,857	n	n	n	n	n	17,857	n	n	n	171	_02/01/2022 _	1FF
	Synchrony Credit SYNCT 2015-1 A ABS 2.370%			. 4,40411																	
	03/15/23		03/15/2020	Paydown		270,000	270,000	269,946	269,980	0	20	0	20	0	270,000	0	0	0	1,600	03/15/2023 .	1FE
90000V AD 4	Toyota Auto Rece TAOT 2017-D A3 ABS 1.930%		02/15/2020	Paydawa		06 240	06 040	06 240	06 045	_	,		,	^	06 040		_	_	005	01/10/2022	100
	01/18/22		03/15/2020	Paydown		96,249	96,249	96,240	96,245	l	4	L	l ⁴	0	96,249	0	0	l	305	01/18/2022 _	. IFE
89238M-AD-0	02/16/21		03/15/2020	Paydown		26,080	26,080	26,077	26,079	0	1	0	1	0	26,080	0	0	0	74	02/16/2021 .	1FE
	UNITED TECH CORP Corp Note Call MW 2.300%		00/00/0000	0011 100 0400		700 005	605 000	600 400	604.070	_	49	_		•	004 040	•	000	000	00.054	05/04/0000	OEE.
	05/04/22WF-RBS COMMERCIA WFRBS 2013-C14 ASB CMBS		02/28/2020	Call 102.2430		700,365	685,000	683,486	684,270	l	49	0	<u>4</u> 9	0	684,318	0	682	682	20,354	05/04/2022 .	_ ZFE
	2.977% 06/15/46		03/01/2020	Paydown		27,056	27,056	28,095	27,376	0	(320)	0	(320)	0	27,056	0	0	0	137	06/15/2046 .	1FM
	ROYAL BK CANADA Corp Note Non Call 2.125%	l.								_				_	700			_	,	00 (00 (005	455
	03/02/20 Ares Ltd ARES 2014-1A A1R CLO Prv Plc	A	03/02/2020	Maturity		700,000	700,000	699,496	699,971	l0	29	0	29	0	700,000	0	0	l0	7 , 438	03/02/2020 .	1FE
	3.026% 04/17/26	D	01/17/2020	Paydown		38,908	38,908	38,908	38,908	٥	0	0	0	0	38,908	0	0	0	317	04/17/2026 .	1FE
	VOYA CLO LTD VOYA 2014-2A A1R CLO Prv Plc			,																	
	3.086% 04/17/30	D	03/12/2020	Paydown		700,000	700,000	700,000	700,000	0	0	0	0	0	700,000	0	0	0	9, 118	04/17/2030 .	
	Subtotal - Bonds - Industrial and Misce	ellaned	ous (Unaffilia	ated)		4,768,275	4,752,910	4,759,570	4,754,408	0	(2, 182)	0	(2, 182)	0	4,752,228	0	682	682	57,522	XXX	XXX
8399997. T	otal - Bonds - Part 4					6,857,482	6,842,117	6,944,792	6,880,329	0	(91,530)	0	(91,530)	0	6,841,435	0	682	682	70,427	XXX	XXX

SCHEDULE D - PART 4

Show All Long-Term Bonds and Stock Sold, Redeemed or Otherwise Disposed of During the Current Quarter

1	2	3	4	5	6	7	8	9	10			ok/Adjusted			16	17	18	19	20	21	22
										11	12	13	14	15							
													Total	Total							
												Current	Change in	Foreign					Bond		NAIC
												Year's	Book/	Exchange	Book/				Interest/		Desig-
									Prior Year		Current	Other Than	Adjusted	Change in	Adjusted	Foreign			Stock	Stated	nation
									Book/	Unrealized	Year's	Temporary	Carrying	Book	Carrying	Exchange	Realized		Dividends	Con-	and
CUSIP					Number of				Adjusted	Valuation	(Amor-	Impairment	Value	/Adjusted	Value at	Gain	Gain	Total Gain	Received	tractual	Admini-
ldent-		For-	Disposal	Name	Shares of	Consid-		Actual	Carrying	Increase/	tization)/	Recog-	(11 + 12 -	Carrying	Disposal	(Loss) on	(Loss) on	(Loss) on	During	Maturity	strative
ification	Description	eign	Date	of Purchaser	Stock	eration	Par Value	Cost	Value	(Decrease)	Accretion	nized	13)	Value	Date	Disposal	Disposal	Disposal	Year	Date	Symbol
8399998. Total - Bonds - Part 5							XXX	XXX	XXX	XXX	XXX	XXX	XXX	XXX	XXX	XXX	XXX	XXX	XXX	XXX	XXX
8399999.	Total - Bonds					6,857,482	6,842,117	6,944,792	6,880,329	0	(91,530)	0	(91,530)	0	6,841,435	0	682	682	70,427	XXX	XXX
8999997.	Total - Preferred Stocks - Part 4					0	XXX	0	0	0	0	0	0	0	0	0	0	0	0	XXX	XXX
8999998.	Total - Preferred Stocks - Part 5					XXX	XXX	XXX	XXX	XXX	XXX	XXX	XXX	XXX	XXX	XXX	XXX	XXX	XXX	XXX	XXX
	Total - Preferred Stocks					0	XXX	0	0	0	0	0	0	0	0	0	0	0	0	XXX	XXX
000000-00-0	UHC Liquidity Pool Pro Rata Share Portion		03/31/2020	JP Morgan Pool	.342,545,548.000	342,545,548		342,545,548	33,786,551	0	0	0	0	0	342,545,548	0	0	0	178 , 857		
9199999.	Subtotal - Common Stocks - Industria	I and N	Miscellaneo	us (Unaffiliated) Othe	er	342,545,548	XXX	342,545,548	33,786,551	0	0	0	0	0	342,545,548	0	0	0	178,857	XXX	XXX
9799997.	Total - Common Stocks - Part 4					342,545,548	XXX	342,545,548	33,786,551	0	0	0	0	0	342,545,548	0	0	0	178,857	XXX	XXX
9799998.	9799998. Total - Common Stocks - Part 5						XXX	XXX	XXX	XXX	XXX	XXX	XXX	XXX	XXX	XXX	XXX	XXX	XXX	XXX	XXX
9799999.	Total - Common Stocks		•			342,545,548	XXX	342,545,548	33,786,551	0	0	0	0	0	342,545,548	0	0	0	178,857	XXX	XXX
9899999.	99999. Total - Preferred and Common Stocks						XXX	342,545,548	33,786,551	0	0	0	0	0	342,545,548	0	0	0	178,857	XXX	XXX
9999999 -	Totals		349,403,030	XXX	349,490,340	40,666,880	0	(91,530)	0	(91,530)	0	349,386,983	0	682	682	249,284	XXX	XXX			

Schedule DB - Part A - Section 1 - Options, Caps, Floors, Collars, Swaps and Forwards Open NONE

Schedule DB - Part B - Section 1 - Futures Contracts Open NONE

Schedule DB - Part B - Section 1B - Brokers with whom cash deposits have been made **NONE**

Schedule DB - Part D - Section 1 - Counterparty Exposure for Derivative Instruments Open NONE

Schedule DB - Part D-Section 2 - Collateral for Derivative Instruments Open - Pledged By **N O N E**

Schedule DB - Part D-Section 2 - Collateral for Derivative Instruments Open - Pledged To NONE

Schedule DB - Part E - Derivatives Hedging Variable Annuity Guarantees

NONE

Schedule DL - Part 1 - Reinvested Collateral Assets Owned NONE

Schedule DL - Part 2 - Reinvested Collateral Assets Owned NONE

SCHEDULE E - PART 1 - CASH

Month	Fnd	Denository	/ Balances
IVIOLILI	LIIU	DEDOSITOR	Dalalices

1	2	3	4	5	Book Balance at End of Each Month			
			Amount of	Amazumt of	During Current Quarter			
			Interest Received	Amount of Interest Accrued	6	7	8	
		Rate of		at Current				
Depository	Code	Interest	Quarter	Statement Date	First Month	Second Month	Third Month	*
ID Manage Olares No. West NV					9,866		10,246	XXX.
Bank of America						(2,092,719)		
Bank of NY Mellon New York, NY					553		660	XXX
0199998. Deposits in depositories that do not						, , , , , ,		
exceed the allowable limit in any one depository (See								
instructions) - Open Depositories	XXX	XXX						XXX
0199999. Totals - Open Depositories	XXX	XXX	0	0	(1,269,401)	1,674,463	(1,880,849)	XXX
0299998. Deposits in depositories that do not								
exceed the allowable limit in any one depository (See								
instructions) - Suspended Depositories	XXX	XXX						XXX
0299999. Totals - Suspended Depositories	XXX	XXX	0	0	0	0	0	XXX
0399999. Total Cash on Deposit		XXX	0	0	(1,269,401)	1,674,463	(1,880,849)	XXX
0499999. Cash in Company's Office		XXX	XXX	XXX				XXX
								<u> </u>
0599999. Total - Cash	XXX	XXX	0	0	(1,269,401)	1,674,463	(1,880,849)	XXX

SCHEDULE E - PART 2 - CASH EQUIVALENTS

Show Investments Owned End of Current Quarter

1		3	whed End of Current	5	6	7	0	0
'	2	3	4	5	б	Book/Adjusted	Amount of Interest	Amount Received
CUSIP	Description	Code	D-4- Ai	Rate of Interest	Materials Data	Carrying Value	Due and Accrued	
	Description - U.S. Government Bonds	Code	Date Acquired	Rate of interest	Maturity Date	Carrying value	Due and Accrued	During Year
	- U.S. Government Bonds - All Other Government Bonds					·	0	0
						0		0
	- U.S. States, Territories and Possessions Bonds					0		0
	- U.S. Political Subdivisions Bonds					0		•
	- U.S. Special Revenues Bonds					0		
	- Industrial and Miscellaneous (Unaffiliated) Bonds					0		0
	- Hybrid Securities					0	0	0
	- Parent, Subsidiaries and Affiliates Bonds					0	0	0
	tal - SVO Identified Funds					0	0	0
6599999. Subto	tal - Unaffiliated Bank Loans					0	0	0
	- Issuer Obligations					0	0	0
7799999. Total	- Residential Mortgage-Backed Securities					0	0	0
7899999. Total	- Commercial Mortgage-Backed Securities					0	0	0
	- Other Loan-Backed and Structured Securities					0	0	0
8099999. Total	- SVO Identified Funds					0	0	0
	- Affiliated Bank Loans					0	0	0
	- Unaffiliated Bank Loans					0	0	0
8399999. Total						0	-	0
	Fidelity FIDELITY GOVT MMKT FRGXX		03/02/2020	0.000		7,900	0	81
31846V-56-7	First American Government Obligations Fund Z		03/02/2020	0.000		121,405	0	379
665278-70-1	Northern Inst Govt Select Port		03/31/2020	0.000		9,230,969	0	17 , 173
8699999. Subto	tal - All Other Money Market Mutual Funds					9,360,274	0	17,633
					-			
				·	+	-		-
						-		
						-		
		<u> </u>						
8899999 - Total	Cash Equivalents					9,360,274	0	17,633