

ANNUAL STATEMENT

For the Year Ended December 31, 2017 of the Condition and Affairs of the

Metropolitan General Insurance Company

NAIC Group Code241, 241	NAIC Company Code	39950 Er	nployer's ID Number 22-2342710
(Current Period) (Prior P Organized under the Laws of RI		art of Entry DI	Country of Dominila LIC
Incorporated/Organized June 30, 19	State of Domicile or P	Commenced Business O	Country of Domicile US
Statutory Home Office		commenced business O	Clober 13, 1901
Statutory Florite Office		wn, State, Country and Zip Code)	
Main Administrative Office	700 Quaker Lane Warwich	c RI US 02886-6669	401-827-2400
Mail Address	PO Box 350, 700 Quaker Lane	wn, State, Country and Zip Code) Warwick RI US	
Primary Location of Books and Record	(Street and Number or P. O. Box) S 700 Quaker Lane Warwich	(City or Town, State, Country and Zip RI US 02886-6669	800-638-4208
		wn, State, Country and Zip Code)	(Area Code) (Telephone Number)
Internet Web Site Address	www.metlife.com		
Statutory Statement Contact	Kevin Paul Swift		800-638-4208
	(Name)		(Area Code) (Telephone Number) (Extension)
	kswift@metlife.com (E-Mail Address)		401-827-2315 (Fax Number)
	·	ICERS	(Fax Number)
Name	Title	Name	Title
1. Kishore Ponnavolu	President	Maura Catherine Travers	Assistant General Counsel and
			Secretary
Michael John Bednarick	Vice President and Chief Financial Officer	4. John Dennis McCallion	Treasurer
	ОТ	HER	
Zulfi Shafaat Ahmed #	Senior Vice President and Chief	William Donald Anderson #	Vice President and Assistant
	Information Security Officer		Treasurer
Robert Edward Bean	Vice President	Kevin Chean	Vice President
Marlene Beverly Debel	Executive Vice President	Darla Ann Finchum	Vice President
Barbara Jean Furr	Vice President	Paul Edward Gavin #	Senior Vice President
Lorene Elsie Guardado #	Vice President	Lise Ann Hasegawa	Vice President
James William Koeger # Richard Paul Lonardo	Vice President Vice President	Michelle Lee Kolodziejczak #	Vice President
Robert Francis Nostramo	Vice President and General Counsel	Mick Lloyd Noland	Senior Vice President
Richard Andrew Stevens	Vice President and Controller	Christopher Timothy Rhodes Calvin Tyrone Strong	Vice President Vice President
Thoriaid / Midrow Otovolid	Vice i resident and controller	Calvill Tyrone Strong	vice Flesident
	DIRECTORS	OR TRUSTEES	
Michael John Bednarick	Barbara Jean Furr	Kishore Ponnavolu	
state of Rhode Island county of Kent			
tated above, all of the herein described asse	ets were the absolute property of the sa	id reporting entity, free and clear fror	porting entity, and that on the reporting period many liens or claims thereon, except as
erein stated, and that this statement, togethe	er with related exhibits, schedules and	explanations therein contained, anne	exed or referred to, is a full and true statement
f all the assets and liabilities and of the cond	dition and affairs of the said reporting er	ntity as of the reporting period stated	above, and of its income and deductions
nerefrom for the period ended, and have been applied except to the extent that: (1) state law	en completed in accordance with the NA w may differ; or (2) that state rules or re	AIC Annual Statement Instructions ar	nd Accounting Practices and Procedures rting not related to accounting practices and
rocedures, according to the best of their info	rmation knowledge and belief respect	ively. Furthermore the scope of this	rung not related to accounting practices and
includes the related corresponding electronic	filing with the NAIC, when required, that	at is an exact copy (except for format	ting differences due to electronic filing) of the
nclosed statement. The electronic filing ma	y be requested by various regulators in	lieu of or in addition to the enclosed	statement.
			0 110011
141hore faul	Wee C.	Ch.	Merlal V Balul
Kishore Ponnavołu President		erine Travers	Michael John Bednarick
riesidelit	Assistant General C	counsel and Secretary	Vice President and Chief Financial Officer
Subscribed and sworn to before me		a. Is this an original filing?	Yes [X] No []
This 16th day of February,	2018	b. If no 1. State the amendment	
1 00 100	0	2. Date filed	
Deberat L. Ma	astersa	3. Number of pages attac	ched
eborah L. Masterson		- F-19-19 and	·
otary une 24, 2021	· · · · · · · · · · · · · · · · · · ·	i e	
MING 27, 2021	W	A Santa	
	and All		
	6 V - 1 /	A * A &	

Basic Standard U			Current Year			Prior Year
Security Community Commu			1		Assets	
2. Stocks (Schelure D) 2.1 Proteors datas					,	
2.1 Preferred books	1.		35,791,618	0	35,791,618	35,342,442
2. Abrupas botto or real otate (Schedula B): 3.1 First incs	2.					
1. Mortgage tours on rear estate (Schredute II): 3.1 First less 0.0 3 0.0 0.0 4. Reat states (Schedute A): 4. People to company (less S 0 0.0 0.0 0.0 4. People tour de for the production of income (less S 0 0.0 0.0 0.0 0.0 4. People tour de for the production of income (less S 0 0.0 0.0 0.0 0.0 0.0 4. People tour de for the production of income (less S 0 0.0						
1.1 First Iere.			0	0	0	0
3 2 Other than first limin.	3.	, ,				
4. Preparise sozopied by the company (see S						
4.1 Proposition documents 0			0	0	0	0
A 2 Properties held for the production of income (less S	4.	· ,				
encurbrances		4.1 Properties occupied by the company (less \$0 encumbrances)	0	0	0	0
S. Cash (S 198.035, Schedule E-Part 1), cash equivalents (S 198.035) 3,198.025 6,000 3,198.025 6,000 3,198.025 6,000 3,198.025 6,000 3,198.025 6,000 3,198.025 6,000 3,198.025 6,000 3		encumbrances)				
Schedule S-Part 2) and short-herm investments (8,0, Schedule DA)		4.3 Properties held for sale (less \$0 encumbrances)	0	0	0	0
7. Derinatives (Schedule DB)	5.	Schedule E-Part 2) and short-term investments (\$0, Schedule DA)				
8. Other invested assets (Schedule BA)	6.	Contract loans (including \$0 premium notes)	0	0	0	0
Receivables for securities	7.	,				
10. Securities lending reinvested collateral assets (Schedule DL)	8.	Other invested assets (Schedule BA)	0	0	0	0
11. Aggregate write-rins for invested essets. 0 0 0 0 0 0 0 0 0	9.	Receivables for securities	0	0	0	29,963
12. Subtotals, cash and invested assets (Lines 1 to 11)	10.	Securities lending reinvested collateral assets (Schedule DL)	0	0	0	0
13. Title plants less \$ 0 charged off (for Title insurers only)	11.	Aggregate write-ins for invested assets	0	0	0	0
14. Investment income due and accrued. 370,932 .0 370,932 .343,000 15. Premiums and considerations: 15.1 Uncollected premiums and agents' balances in the course of collection. .465,347 .63,447 .401,900 .241,756 .152 Deferred premiums and agents' balances and installments booked but differed and not yet due (including \$ 0 emred but unbilled premiums). .5,137,705 0 .5,137,705 4,228,636 15.3 Accrued retrospective premiums ()	12.	Subtotals, cash and invested assets (Lines 1 to 11)	36,489,957	0	36,489,957	38,571,330
15. Premiums and considerations: 15.1 Uncollected premiums and agents' belances in the course of collection	13.	Title plants less \$0 charged off (for Title insurers only)	0	0	0	0
15.1 Uncollected premiums and agents' balances in the course of collection. 465,347	14.	Investment income due and accrued	370,932	0	370,932	343,000
15.2 Deferred premiums, agents' bialances and installments booked but deferred and not yet due (including) \$	15.	Premiums and considerations:				
and not yet due (including \$ o earned but unbilled preniums) 5,137,705 0 5,137,705 4,228,636 15.3 Accrued retrospective preniums (\$ 0)		15.1 Uncollected premiums and agents' balances in the course of collection	465,347	63,447	401,900	241,756
15.3 Accrued retrospective premiums (\$0) and contracts subject to redetermination (\$0)						
16. Reinsurance: 16.1 Amounts recoverable from reinsurers		15.3 Accrued retrospective premiums (\$0) and contracts subject to				
16.1 Amounts recoverable from reinsurers	40	,		0	0	0
16.2 Funds held by or deposited with reinsured companies	16.		0	0	0	0
16.3 Other amounts receivable under reinsurance contracts						
17. Amounts receivable relating to uninsured plans. 0 .0 <td></td> <td></td> <td></td> <td></td> <td></td> <td></td>						
18.1 Current federal and foreign income tax recoverable and interest thereon 0<	47					
18.2. Net deferred tax asset .0 .0 .0 .0 .0 .0 .0 .0 .838 20. Electronic data processing equipment and software .0		- · · · · · · · · · · · · · · · · · · ·				
19. Guaranty funds receivable or on deposit.		-				
20. Electronic data processing equipment and software.						
21. Furniture and equipment, including health care delivery assets (\$0)		·				
22. Net adjustment in assets and liabilities due to foreign exchange rates. 0 .0 .0 .0 .0 .0 .0 .0 .0 .0 .0 .0 .0 .5,397 .9 .24. Health care (\$						
23. Receivables from parent, subsidiaries and affiliates						
24. Health care (\$0) and other amounts receivable						
25. Aggregate write-ins for other-than-invested assets.						
26. Total assets excluding Separate Accounts, Segregated Accounts and Protected Cell Accounts (Lines 12 to 25)						
Cell Accounts (Lines 12 to 25)			200	200	0	0
28. TOTAL (Lines 26 and 27)	26.	Cell Accounts (Lines 12 to 25)				
DETAILS OF WRITE-INS						
1101	28.		<u> </u>	63,647	42,400,494	43,390,957
1102 0 0 0 0 0 1103 0 0 0 0 0 1198. Summary of remaining write-ins for Line 11 from overflow page 0 0 0 0 0 1199. Totals (Lines 1101 through 1103 plus 1198) (Line 11 above) 0 0 0 0 0 2501. Deferred expenses 200 200 0 0 0 2502 0 0 0 0 0 2503 0 0 0 0 0 2598. Summary of remaining write-ins for Line 25 from overflow page 0 0 0 0 0	1101			^	۸	0
1103.						
1198. Summary of remaining write-ins for Line 11 from overflow page. 0 0 0 0 1199. Totals (Lines 1101 through 1103 plus 1198) (Line 11 above). 0 0 0 0 2501. Deferred expenses. 200 200 0 0 2502. 0 0 0 0 2503. 0 0 0 0 2598. Summary of remaining write-ins for Line 25 from overflow page. 0 0 0 0						
2501. Deferred expenses. 200 200 0 0 2502. 0 0 0 0 0 2503. 0 0 0 0 0 2598. Summary of remaining write-ins for Line 25 from overflow page. 0 0 0 0 0						
2502.						
2503. 0 <td></td> <td>·</td> <td></td> <td></td> <td></td> <td></td>		·				
2598. Summary of remaining write-ins for Line 25 from overflow page						
					0	0
				200	0	0

LIABILITIES, SURPLUS AND OTHER FUNDS

2.29 Net deferred tax lability			1 Current Year	2 Prior Year
Second commence of the process of Paris A. Line St., Colomn 91.	1.	Losses (Part 2A, Line 35, Column 8)	0	0
. Office reginates (excluding larses, Icenses and feet). Cillare reginates (excluding larses, Icenses and feet). Cillare reginates (excluding larses, Icenses and feet). Cillare reginates (excluding larses) (exceed) and feet). Cillare reginates (excluding ≥ (e)0000 new redisced capital ginite (cessed). Cillare reginates (excluding ≥ (e)0000 new redisced capital ginite (cessed). Cillare reginates (excluding ≥ (e)0000 new redisced capital ginite (cessed). Cillare reginates (excluding ≥ (e)0000 new redisced capital ginite (cessed). Cillare reginates (e)0000 new redisced capital ginite (cessed). Cillare redisced capital ginite (e)0000 new redisced capital ginite (cessed). Cillare redisced capital ginite (e)0000 new redisced capital ginite (cessed). Cillare redisced capital ginite (e)0000 new redi	2.	Reinsurance payable on paid losses and loss adjustment expenses (Schedule F, Part 1, Column 6)	0	0
5 Core consiste (excluding times increase and feature) 0.0.0.0.0.0.0.0.0.0.0.0.0.0.0.0.0.0.0.	3.	Loss adjustment expenses (Part 2A, Line 35, Column 9)	0	0
Teach Teac	4.	Commissions payable, contingent commissions and other similar charges	0	0
1	5.	Other expenses (excluding taxes, licenses and fees)	0	0
1.2 Note dispersion in part 1.2 Note of the color	6.	Taxes, licenses and fees (excluding federal and foreign income taxes)	0	0
8. Sortroad money 3 0 and interest haveon E 0. 9. Userand permitters for coloring in a contract of the coloring interest permitters for coloring in a coloring i	7.1	Current federal and foreign income taxes (including \$(49,008) on realized capital gains (losses))	79,959	25,582
	7.2	•	•	*
8. S. 68/7 329 and including your servery reserves of \$2.0 and accounted accounted accounter and predunds including \$8.0 to formedical loss ontic relate per the Public Health Service Act). 0 0 0 19. Advance premium	8.	·	0	0
11. Disclarida sectained and unpaid: 11. Stockholders 11. Stockholders 12. Cocket reinsurance premitters pepable (net of colling commissions). 12. Cocket reinsurance premitters pepable (net of colling commissions). 13. Funds head by company order reinsurance treatises (Schedule F. Part 3, Column 19). 14. Announts withheld or relationed by company for account of others. 15. Reinstructures and litera net allocated. 16. Provision for ministructure (including S		\$6,607,939 and including warranty reserves of \$0 and accrued accident and health experience rating refunds including \$0 for medical loss ratio rebate per the Public Health Service Act)		
1.11 Stockholders	10.	Advance premium	0	0
11.2 Policyhotrides 12. Ceder interusmos permitures payable (net of ceding commissions). 5.602,147 4.476.302 13. Funds hately company under reinsurance treatest (Schedule F, Part 3, Column 19). 0.0 14. Amounts withheld or relained by company for account of others. 0.0 15. Reinstructures and fibrers on all located. 0.0 16. Povesion for ministructures (Included III.) 0.0 17. Net adjustments in assets and liabilities due to foreign exchange raties. 0.0 18. Povesion for ministructures (Included III.) 0.0 19. Payable to present substicities and affiliates. 0.0 10. Detrivatives.	11.			
Ceder derinsurance premiums payable (net of coding commissions)				
13 Funds held by company under reinsurance treates (Schedule F. Part 3, Column 19)		·		
14. Announts withheid or retained by company for account of others.	12.			
16 Remittances and items not allocated				
16 Provision for reinsurance (including \$ 0 cartified) (Schedule F, Part 8).				
17. Net adjustments in assets and liabilities due to foreign exchange rates. 0 0.0 18. Drifts outstanding. 0 0 0.0 20. Derivatives. 0 0 0.0 21. Payable for securities. 0 0 0.0 22. Payable for securities. 0 0 0.0 24. Capital for securities lending. 0 0 0.0 24. Capital for a mounts held under uninsured plans. 0 0 0 0 25. Aggregate write-ins for idailities. 0 0 0 0 0 26. Total labilities eviduring protected cell liabilities (Lines 1 through 25). 5.689.787 4.785,603 0	15.			
18. Drafts outstanding	16.			
19	17.			
20	18.	•		
21. Payable for securities lending	19.			
22	20.			
23	21.			
24. Capital noties \$0 and interest thereon \$	22.	•		
25. Aggregate write-ins for liabilities.	23.			
26. Total liabilities excluding protected cell liabilities (Lines 1 through 25) 5,889,787 4,795,603 27. Protected cell liabilities 0 0 28. Total liabilities (Lines 26 and 27) 5,889,787 4,795,603 29. Aggregate write-ins for special surplus funds 3,000,000 3,000,000 31. Preferred capital stock 0 0 0 32. Aggregate write-ins for other-than-special surplus funds 0 0 0 33. Surplus notes. 0 0 0 0 34. Gross paid in and contributed surplus. 23,373,499 23,373,499 33,737,499 33,7	24.			
27. Protected cell liabilities 0 0 28. Total liabilities (Lines 26 and 27) 5,689,787 4,795,603 29. Aggregate write-ins for special surplus funds 0 0 30. Common capital stock 3,000,000 3,000,000 31. Preferred capital stock 0 0 0 32. Aggregate write-ins for other-than-special surplus funds 0 0 0 33. Surplus notes 0 0 0 0 34. Gross paid in and contributed surplus 23,373,499 23,373,499 23,373,499 23,373,499 23,373,499 32,373,499	25.			
28. Total liabilities (Lines 26 and 27). 5,689,787 4,795,603 29. Aggregate write-ins for special surplus funds. 0 0.0 30. Common capital stock. 3,000,000 3,000,000 31. Preferred capital stock. 0 0 0 32. Aggregate write-ins for other-than-special surplus funds. 0 0 0 33. Surplus notes. 0 0 0 0 34. Gross paid in and contributed surplus. 223,373,499 233,374,99 233,374,99 233,374,99 353,374,99 353,374,99 353,374,99 353,374,99 353,374,99 365,100,000 10,337,208 12,221,853 12,	26.	Total liabilities excluding protected cell liabilities (Lines 1 through 25)	5,689,787	4,795,603
29. Aggregate write-ins for special surplus funds. 0 0.0 30. Common capital stock. 3,000,000 3,000,000 31. Preferred capital stock. 0 0 32. Aggregate write-ins for other-than-special surplus funds. 0 0 33. Surplus notes. 0 0 0 34. Gross paid in and contributed surplus. 23,373,499 23,373,499 35. Unassigned funds (surplus). 10,337,208 12,221,853 36. Less treasury stock, at cost: 36.1 0.000 shares preferred (value included in Line 30 \$0) 0 <	27.			
30. Common capital stock. 3,000,000 3,000,000 31. Preferred capital stock.	28.			,,
31. Preferred capital stock. 0 0 32. Aggregate write-ins for other-than-special surplus funds. 0 .0 33. Surplus notes. 0 .0 34. Gross paid in and contribituted surplus. 23,373,499 23,373,499 23,373,499 35. Unassigned funds (surplus). 10,337,208 12,221,853 36. Less treasury stock, at cost: 0 0 .0 36.1 0,000 shares common (value included in Line 30 \$0). 0 0 .0 36.2 0,000 shares preferred (value included in Line 31 \$0) 0 .0 .0 37. Surplus as regards policyholders (Lines 29 to 35, less 36) (Page 4, Line 39) 36,710,707 38,595,352 38. TOTAL (Page 2, Line 28, Col. 3). 36,710,707 38,595,352 2501. 0 0 .0 2502. 0 0 .0 2503. 0 0 .0 2509. 10 0 .0 2509. 10 0 .0 2509. 10 0 .0 2509. <td>29.</td> <td></td> <td></td> <td></td>	29.			
32. Aggregate write-ins for other-than-special surplus funds. 0 0 33. Surplus notes. 23,373,499 23,373,499 35. Unassigned funds (surplus). 10,337,208 12,221,853 36. Less treasury stock, at cost: 0 0 36.1 0.0000 shares common (value included in Line 30 \$.0). 0 0 36.2 0.0000 shares preferred (value included in Line 31 \$.0). 0 0 37. Surplus as regards policyholders (Lines 29 to 35, less 36) (Page 4, Line 39). 36,710,707 38,595,352 38. TOTAL (Page 2, Line 28, Col. 3). 42,400,494 43,390,955 2501 0 0 0 2502 0 0 0 2503 0 0 0 2504 0 0 0 2505 0 0 0 2506 0 0 0 2507 0 0 0 2508 3,000 terms in ing write-ins for Line 25 from overflow page. 0 0 2509 1,000 terms in ing write-ins for Line 25 from overflow page. 0 0 2901 0 0 0		·		
33. Surplus notes.				
34. Gross paid in and contributed surplus. 23,373,499 23,373,499 35. Unassigned funds (surplus). 10,337,208 12,221,853 36. Less treasury stock, at cost:				
35. Unassigned funds (surplus) 10,337,208 12,221,853 12,221,85		·		
36. Less treasury stock, at cost: 36.10.000 shares common (value included in Line 30 \$0)				
36.1 0.000 shares common (value included in Line 30 \$0) 0 0 36.2 0.0000 shares preferred (value included in Line 31 \$0) 0 0 37. Surplus as regards policyholders (Lines 29 to 35, less 36) (Page 4, Line 39) 36,710,707 38,595,352 38. TOTAL (Page 2, Line 28, Col. 3) 42,400,494 43,390,955 DETAILS OF WRITE-INS 2501. 0 0 0 2503. 0 0 0 2504. 0 0 0 2505. 0 0 0 2508. Summary of remaining write-ins for Line 25 from overflow page. 0 0 2509. Totals (Lines 2501 through 2503 plus 2598) (Line 25 above). 0 0 2901. 0 0 0 2902. 0 0 0 2903. 0 0 0 2904. 0 0 0 2905. 0 0 0 2906. 0 0 0 2907. 0 0 0 2908. Summary of remaini			10,337,208	12,221,853
36.2	36.			
37. Surplus as regards policyholders (Lines 29 to 35, less 36) (Page 4, Line 39). 36,710,707 38,595,352 38. TOTAL (Page 2, Line 28, Col. 3). 42,400,494 43,390,955 DETAILS OF WRITE-INS 2501. 0 0 0 2502. 0 0 0 2503. 0 0 0 2598. Summary of remaining write-ins for Line 25 from overflow page. 0 0 2599. Totals (Lines 2501 through 2503 plus 2598) (Line 25 above). 0 0 2901. 0 0 0 2902. 0 0 0 2903. 0 0 0 2904. 0 0 0 2905. 0 0 0 2907. 0 0 0 2908. Summary of remaining write-ins for Line 29 from overflow page. 0 0 2909. Totals (Lines 2901 through 2903 plus 2998) (Line 29 above). 0 0 3201. 0 0 0				
TOTAL (Page 2, Line 28, Col. 3). 42,400,494 43,390,955 DETAILS OF WRITE-INS 2501.	דכ			
DETAILS OF WRITE-INS				
2501. 0 0 2502. 0 0 2503. 0 0 2598. Summary of remaining write-ins for Line 25 from overflow page. 0 0 2599. Totals (Lines 2501 through 2503 plus 2598) (Line 25 above). 0 0 2901. 0 0 0 2902. 0 0 0 2903. 0 0 0 2998. Summary of remaining write-ins for Line 29 from overflow page. 0 0 2999. Totals (Lines 2901 through 2903 plus 2998) (Line 29 above). 0 0 3201. 0 0 3202. 0 0 3203. 0 0 3298. Summary of remaining write-ins for Line 32 from overflow page. 0 0	30.	1 2	42,400,494	43,390,955
2502 0 0 0 2503 0 0 0 2598. Summary of remaining write-ins for Line 25 from overflow page. 0 0 0 2599. Totals (Lines 2501 through 2503 plus 2598) (Line 25 above). 0 0 0 2901. 0 0 0 0 2902. 0 0 0 0 2903. 0 0 0 0 2998. Summary of remaining write-ins for Line 29 from overflow page. 0 0 0 3201. 0 0 0 3202. 0 0 0 3203. 0 0 0 3298. Summary of remaining write-ins for Line 32 from overflow page. 0 0 0	2501		n	n
2503				
2599. Totals (Lines 2501 through 2503 plus 2598) (Line 25 above).				
2901.				0
2902.				0
2903.				
2998. Summary of remaining write-ins for Line 29 from overflow page. 0 0 2999. Totals (Lines 2901 through 2903 plus 2998) (Line 29 above). 0 0 3201. 0 0 3202. 0 0 3203. 0 0 3298. Summary of remaining write-ins for Line 32 from overflow page. 0 0				
2999. Totals (Lines 2901 through 2903 plus 2998) (Line 29 above)				
3201.				
3202.				
3203.				
3299. Totals (Lines 3201 through 3203 plus 3298) (Line 32 above)	3298.	Summary of remaining write-ins for Line 32 from overflow page	0	0
	3299.	Totals (Lines 3201 through 3203 plus 3298) (Line 32 above)	0	0

Annual Statement for the year 2017 of the Metropolitan General Insurance Company STATEMENT OF INCOME

		1	2
	UNDERWRITING INCOME	Current Year	Prior Year
1.	Premiums earned (Part 1, Line 35, Column 4)	0	0
2.	DEDUCTIONS: Losses incurred (Part 2, Line 35, Column 7)	0	0
3.	Loss adjustment expenses incurred (Part 3, Line 25, Column 1)		
4.	Other underwriting expenses incurred (Part 3, Line 25, Column 2)		
5.	Aggregate write-ins for underwriting deductions		
6.	Total underwriting deductions (Lines 2 through 5)		
7.	Net income of protected cells		
8.	Net underwriting gain (loss) (Line 1 minus Line 6 plus Line 7)	0	0
9.	Net investment income earned (Exhibit of Net Investment Income, Line 17)	1 1/0 197	1 466 038
9. 10.	Net realized capital gains (losses) less capital gains tax of \$(67,040) (Exhibit of Capital Gains (Losses))		
11.	Net investment gain (loss) (Lines 9 + 10)	i	
	OTHER INCOME	,,,,,,,,,,,,,,,,,,,,,,,,,,,,,,,,,,,,,,,	,,
12.	Net gain (loss) from agents' or premium balances charged off (amount recovered \$0		
	amount charged off \$276,822)	7	
	Finance and service charges not included in premiums		
	Aggregate write-ins for miscellaneous income.		
	Total other income (Lines 12 through 14)	(Z)	0
10.	income taxes (Lines 8 + 11 + 15)	1,014,478	1,500,288
17.	Dividends to policyholders		
18.	Net income, after dividends to policyholders, after capital gains tax and before all other federal and foreign		
	income taxes (Line 16 minus Line 17)		
	Federal and foreign income taxes incurred.		
20.	Net income (Line 18 minus Line 19) (to Line 22)	810,491	1,305,310
	CAPITAL AND SURPLUS ACCOUNT		
	Surplus as regards policyholders, December 31 prior year (Page 4, Line 39, Column 2)		
22. 23.	Net income (from Line 20)		1,305,310
23. 24.	Change in net unrealized capital gains or (losses) less capital gains tax of \$0		
25.	Change in net unrealized capital gains or (losses) less capital gains tax or \$\psi\$. Change in net unrealized foreign exchange capital gain (loss)		
	Change in net deferred income tax		
27.	Change in nonadmitted assets (Exhibit of Nonadmitted Assets, Line 28, Column 3)		
28.	Change in provision for reinsurance (Page 3, Line 16, Column 2 minus Column 1)	0	0
29.	Change in surplus notes		0
30.	Surplus (contributed to) withdrawn from Protected Cells		
	Cumulative effect of changes in accounting principles	0	0
32.	Capital changes:	0	0
	32.1 Paid in		
	32.3 Transferred to surplus.		
33.	Surplus adjustments:		
	33.1 Paid in	0	0
	33.2 Transferred to capital (Stock Dividend)	0	0
	33.3. Transferred from capital	0	0
34.	Net remittances from or (to) Home Office		
35.	Dividends to stockholders	, , ,	
36.	Change in treasury stock (Page 3, Lines 36.1 and 36.2, Column 2 minus Column 1)		
37.	Aggregate write-ins for gains and losses in surplus		
38. 20	Change in surplus as regards policyholders for the year (Lines 22 through 37)		
39.	Surplus as regards policyholders, December 31 current year (Line 21 plus Line 38) (Page 3, Line 37) DETAILS OF WRITE-INS		
0501	DETAILS OF WRITE-INS	0	n
	Summary of remaining write-ins for Line 5 from overflow page		
	Totals (Lines 0501 through 0503 plus 0598) (Line 5 above)		
	Restated quota share - dividends, write-offs, payment fees		
			0
	Summary of remaining write-ins for Line 14 from overflow page		
	Totals (Lines 1401 through 1403 plus 1498) (Line 14 above)		
3701.		0	0
		0	
		_ !	-
3703.	Summary of remaining write-ins for Line 37 from overflow page	-	

CASH FLOW		
	1 Current Year	2 Prior Year
CASH FROM OPERATIONS		
Premiums collected net of reinsurance		(15,190)
Net investment income		1,403,688
3. Miscellaneous income	(2)	0
4. Total (Lines 1 through 3)		1,388,498
5. Benefit and loss related payments		0
6. Net transfers to Separate Accounts, Segregated Accounts and Protected Cell Accounts		0
7. Commissions, expenses paid and aggregate write-ins for deductions	0	587
8. Dividends paid to policyholders		0
9. Federal and foreign income taxes paid (recovered) net of \$14,628 tax on capital gains (losses)		180,763
10. Total (Lines 5 through 9)		181,350
11. Net cash from operations (Line 4 minus Line 10)	1,235,135	1,207,148
CASH FROM INVESTMENTS		
12. Proceeds from investments sold, matured or repaid:		
12.1 Bonds	7,309,664	6,481,291
12.2 Stocks		0
12.3 Mortgage loans		0
12.4 Real estate		
12.5 Other invested assets		0
12.6 Net gains or (losses) on cash, cash equivalents and short-term investments	(401)	(582
12.7 Miscellaneous proceeds		
12.8 Total investment proceeds (Lines 12.1 to 12.7)		
13. Cost of investments acquired (long-term only):		
13.1 Bonds	8.152.629	6.419.412
13.2 Stocks		
13.3 Mortgage loans		
13.4 Real estate		
13.5 Other invested assets		
13.6 Miscellaneous applications		
13.7 Total investments acquired (Lines 13.1 to 13.6)		
14. Net increase (decrease) in contract loans and premium notes		
15. Net cash from investments (Line 12.8 minus Lines 13.7 minus Line 14)		
CASH FROM FINANCING AND MISCELLANEOUS SOURCES	(3.5, .55)	
Cash provided (applied): 16.1 Surplus notes, capital notes	0	0
16.2 Capital and paid in surplus, less treasury stock		
16.5 Dividends to stockholders	, ,	
16.6 Other cash provided (applied)		
17. Net cash from financing and miscellaneous sources (Lines 16.1 to 16.4 minus Line 16.5 plus Line 16.6)		(11,571
RECONCILIATION OF CASH, CASH EQUIVALENTS AND SHORT-TERM INVESTMENTS		
18. Net change in cash, cash equivalents and short-term investments (Line 11, plus Lines 15 and 17)	(2,500,588)	1,262,438
19. Cash, cash equivalents and short-term investments:		
19.1 Beginning of year		
19.2 End of year (Line 18 plus Line 19.1)	698,339	3,198,927
ote: Supplemental disclosures of cash flow information for non-cash transactions:		
20.0001 Ceded reinsurance payable		
20.0002 Security exchanges		0
20.0004 Agents balance in course of collection	154,273	0
20.0005 Guarantee funds receivable	838	

Annual Statement for the year 2017 of the Me	tropolitan General Insurance Company
--	--------------------------------------

Ex. of Premiums Earned NONE

Underwriting and Investment Ex. - Pt. 1A - Recapitulation of All Premiums NONE

Annual Statement for the year 2017 of the Metropolitan General Insurance Company **UNDERWRITING AND INVESTMENT EXHIBIT**

PART 1B - PREMIUMS WRITTEN

	PART 1B - PREMIUMS WRITTEN 1 Reinsurance Assumed Reinsurance Ceded							
		Direct	2	3	4	5	Net Premiums Written	
	Line of Business	Business (a)	From Affiliates	From Non-Affiliates	To Affiliates	To Non-Affiliates	(Cols. 1 + 2 + 3 - 4 - 5)	
1.	Line of Business	` '	Amiliates0	Non-Amiliates	147	(10)	- 7	
			-	-	0		0	
	Allied lines		0	0		0	0	
	Farmowners multiple peril		0	0	0		0	
	Homeowners multiple peril		0	0	0	-		
5.	Commercial multiple peril		0	0	102,810		0	
6.	Mortgage guaranty		0	0	0		0	
8.	Ocean marine		0	0	0	-		
9.	Inland marine		0	0	0		0	
	Financial guaranty		0	0	0		0	
11.1	Medical professional liability - occurrence		0	0	0		0	
11.2	Medical professional liability - claims-made			0	0	0	0	
12.	Earthquake		0	0	0	0	0	
13.	Group accident and health		0	0	0	0	0	
14.	Credit accident and health (group and individual)	0	0	0	0	0	0	
15.	Other accident and health	0	0	0	0	0	0	
16.	Workers' compensation	0	0	0	0	0	0	
17.1	Other liability - occurrence	0	0	0	0	0	0	
17.2	Other liability - claims-made	0	0	0	0	0	0	
17.3	Excess workers' compensation	0	0	0	0	0	0	
18.1	Products liability - occurrence	0	0	0	0	0	0	
18.2	Products liability - claims-made	0	0	0	0	0	0	
19.1, 19.2	Private passenger auto liability	9,962,169	0	0	9,962,169	0	0	
19.3, 19.4	Commercial auto liability	0	0	0	0	0	0	
21.	Auto physical damage	7,959,268	0	0	7,959,268	0	0	
	Aircraft (all perils)	0	0	0	0	0	0	
23.	Fidelity	0	0	0	0	0	0	
24.	Surety		0	0	0		0	
26.	Burglary and theft		0	0	0			
27.	Boiler and machinery		0	0	0		•	
28.			0	0	0		0	
29.	International		0	0	0			
	Warranty				0			
30.			0	0				
31.	Reinsurance - nonproportional assumed property			0	0		0	
32.	Reinsurance - nonproportional assumed liability			0	0		0	
33.	Reinsurance - nonproportional assumed financial lines			0	0		0	
34.	Aggregate write-ins for other lines of business			0		0		
35.	TOTALS		0	0	18,024,394	(10)	0	
			WRITE-INS					
3401.		0	0	0	0	0	0	
3402.		0	0	0	0	0	0	
3403.		0	0	0	0	0	0	
3498.	Summary of remaining write-ins for Line 34 from overflow page $% \label{eq:control_sum}$	0	0	0	0	0	0	
3499.	Totals (Lines 3401 through 3403 plus 3498) (Line 34 above)	0	0	0	0	0	0	

⁽a) Does the company's direct premiums written include premiums recorded on an installment basis? Yes [] No [X]

If yes: 1. The amount of such installment premiums $\$ 0.

^{2.} Amount at which such installment premiums would have been reported had they been recorded on an annualized basis \$.......0.

UNDERWRITING AND INVESTMENT EXHIBIT

PART 2 - LOSSES PAID AND INCURRED

	PART 2 - LUGGES PAID AND INCURRED									
			Losses Paid L	Less Salvage		5	6	7	8	
	Line of Business	Direct Business	2 Reinsurance Assumed	Reinsurance Recovered	A Net Payments (Cols. 1 + 2 - 3)	Net Losses Unpaid Current Year (Part 2A, Col. 8)	Net Losses Unpaid Prior Year	Losses Incurred Current Year (Cols. 4 + 5 - 6)	Percentage of Losses Incurred (Col. 7, Part 2) to Premiums Earned (Col. 4, Part 1)	
1.	Fire	21	0	21	0	0	0	0	0.0	
2.	Allied lines	0	0	0	0	0	0	0	0.0	
3.	Farmowners multiple peril	0	0	0	0	0	0	0	0.0	
4.	Homeowners multiple peril	0	0	0	0	0	0	0	0.0	
5.	Commercial multiple peril	18,090	0	18,090	0	0	0	0	0.0	
6.	Mortgage guaranty	0	0	0	0	0	0	0	0.0	
8.	Ocean marine	0	0	0	0	0	0	0	0.0	
9.	Inland marine	0	0	0	0	0	0	0	0.0	
10.	Financial guaranty	0	0	0	0	0	0	0	0.0	
11.1	Medical professional liability - occurrence	0	0	0	0	0	0	0	0.0	
11.2	Medical professional liability - claims-made	0	0	0	0	0]0	0	0.0	
12.	Earthquake	0	0	0	0	0	0	0	0.0	
13.	Group accident and health	0	0	0	0	0	0	0	0.0	
14.	Credit accident and health (group and individual)	0	0	0	0	0	0	0	0.0	
15.	Other accident and health	0	0	0	0	0]0	0	0.0	
16.	Workers' compensation	0	0	0	0	0	0	0	0.0	
17.1	Other liability - occurrence	0	0	0	0	0	0	0	0.0	
17.2		0	0	0	0	0	0	0	0.0	
17.3		0	0	0	0	0	0	0	0.0	
ا 18.1 د ده	Products liability - occurrence	0	0	0	0	0	0	0	0.0	
10.2	Products liability - claims-made	0	0	0	0	0	0	0	0.0	
19.1, 19	2 Private passenger auto liability	6,077,424	0	6,077,424	0	0	0	0	0.0	
	4 Commercial auto liability	4,475,223	0	U	0	0	0	0		
21.	Auto physical damage	4,475,223	0	4,475,223	0	0	0	0	0.0	
22.	Aircraft (all perils)	0	0	0	0	0	0	0		
23.	Fidelity	0	0	0	0	0	0	0	0.0	
24.	SuretyBurglary and theft	0	0	0	0	U	0	0	0.0	
26. 27.	Boiler and machinery.	0	0	0			0		0.0	
28.	Credit		0			٥			0.0	
29.	International	0	0	0			0		0.0	
		0	0	0			0		0.0	
30. 31.	Warranty Reinsurance - nonproportional assumed property	XXX		U		U	U	U	0.0	
32.	Reinsurance - nonproportional assumed property	XXXXXX	0	0		٠٠	J		0.0	
32.	Reinsurance - nonproportional assumed financial lines	XXXXXX		U	0		U	U	0.0	
33.	Aggregate write-ins for other lines of business			U	0		U	U	0.0	
34. 35.	Aggregate write-ins for other lines of business	10,570,758	U	10,570,758		U	0	U	0.0	
აე.	TUTALO	10,570,758		DETAILS OF WRITE-INS	0	U	U	U		
3401		0	<u>ע</u>	DETAILS OF WRITE-INS	0	0	0	0	0.0	
3401		0	0	0		٠٠	J		0.0	
3402		0	0	0					0.0	
3403	Summany of romaining write inc for Line 24 from everflow need	0		U		U	U	U	XXX	
3498	Summary of remaining write-ins for Line 34 from overflow page		0	U	0]0	U		
3499	Totals (Lines 3401 through 3403 plus 3498) (Line 34 above)	0	0	0	0	0	J	0	0.0	

UNDERWRITING AND INVESTMENT EXHIBIT

PART 2A - UNPAID LOSSES AND LOSS ADJUSTMENT EXPENSES

			Reported Losses Incurred But Not Reported		8	9				
		1	2	3	4	5	6	7		
	Line of Business	Direct	Reinsurance Assumed	Deduct Reinsurance Recoverable	Net Losses Excluding Incurred but not Reported (Cols. 1 + 2 - 3)	Direct	Reinsurance Assumed	Reinsurance Ceded	Net Losses Unpaid (Cols. 4 + 5 + 6 - 7)	Net Unpaid Loss Adjustment Expenses
1.	Fire	10	() 10	0	0	0 .		0	0
2.	Allied lines	0	(00	0	0	0		00	0
3.	Farmowners multiple peril	0	(0	0	0	0 .		00	0
4.	Homeowners multiple peril	0	(00	0	0	0		00	0
5.	Commercial multiple peril	94	()94	0	46,067	0 .	46,067	70	0
6.	Mortgage guaranty	0	(00	0	0	0		00	0
8.	Ocean marine	0	(00	0	0	0		00	0
9.	Inland marine	0	(0	0	0	0 .		00	0
10.	Financial guaranty	0	() 0	0	0	0) 0	0
11.1	Medical professional liability - occurrence	0	(0	0	0	0 .		00	0
11.2	Medical professional liability - claims-made	0	() 0	0	0	0) 0	0
12.	Earthquake	0	(0 0	0	0	0) 0	0
13.	Group accident and health	0	(0	0	0	0) (a)0	0
14.	Credit accident and health (group and individual)	0	() 0	0	0	0		00	0
15.	Other accident and health	0	(00	0	0	0) (a)0	0
16.	Workers' compensation	0	() 0	0	0	0) 0	0
17.1	Other liability - occurrence	0	(00	0	0	0		00	0
	Other liability - claims-made	0) 0	0	0	0		00	0
17.3	Excess workers' compensation	0		0	0	0	0		00	0
	Products liability - occurrence	0		0	0	0		٠) 0	0
	Products liability - claims-made	0 6,784,650) 6,784,650	0		0	889,952) 0	0
	2 Private passenger auto liability	0		0	0	889,952		889,952	2 0	0
	4 Commercial auto liability	490,081)490,081	0	(361,929		(361,929	0	0
21.	Auto physical damage Aircraft (all perils)	490,081		490,081	0	(361,929	' I	(361,928	9) 0	0
22. 23.	Fidelity			J0	0	0		٠٠) 0	0
23. 24.	Surety	0) 0	0	٥	0	٠٠) 0	0
24. 26.	Burglary and theft	0)	0	0	0	٠٠) 0	0
20. 27.	Boiler and machinery	0) 0	0	0	0	٠٠) 0	0
28.	Credit	0)	0	U		٠٠٠٠٠٠٠٠٠٠٠٠٠٠٠٠٠٠٠٠٠٠٠٠٠٠٠٠٠٠٠٠٠٠)	
29.	International	n)				 ۲	,	Λ
30.	Warranty	n)	n		n	 ۲	,	n
31.	Reinsurance - nonproportional assumed property	XXX)	n	XXX	0	······································)	n
32.	Reinsurance - nonproportional assumed property	XXX	()	n	XXX	0)	n
33.	Reinsurance - nonproportional assumed financial lines	XXX)	n	XXX	n	۰۰۰۰۰۰۰۰۰۰۰۰۰۰۰۰۰۰۰۰۰۰۰۰۰۰۰۰۰۰۰۰۰۰۰۰۰۰)	n
34.	Aggregate write-ins for other lines of business	n	()0	n	Λ	n	۲)	n
35.	TOTALS	7,274,835	(,	0	574,091	0	574,091	Λ	0
		,27 1,300		DETAILS OF V	VRITE-INS					
3401.		0)0		0	0		0	0
3402.		0)	0	0	0)	0
3403.		0		0	0	0	0		0	0
	Summary of remaining write-ins for Line 34 from overflow page	0		0	0	0	0		0	0
	Totals (Lines 3401 through 3403 plus 3498) (Line 34 above)	0		0	0	0	0		0	0
	Including \$ 0 for present value of life indemnity claims						1			

(a) Including \$......0 for present value of life indemnity claims.

Annual Statement for the year 2017 of the **Metropolitan General Insurance Company UNDERWRITING AND INVESTMENT EXHIBIT**

PART 3 - EXPENSES

	1743	J - LAI LIIOLO			
		1	2	3	4
		Loss Adjustment	Other Underwriting	Investment	
		Expenses	Expenses	Expenses	Total
1.	Claim adjustment services:	Σ,γροσσσ		2/1000	
	1.1 Direct	301 028	0	0	301,028
	1.2 Reinsurance assumed	,	0		•
	1.3 Reinsurance ceded		0		
	1.4 Net claim adjustment services (1.1 + 1.2 - 1.3)	,,,,,,,,,,,,,,,,,,,,,,,,,,,,,,,,,,,,,,,	0		
2	· · · · · · · · · · · · · · · · · · ·		0	0	0
2.	Commission and brokerage:		4 007 047		4 007 047
	2.1 Direct, excluding contingent				
	2.2 Reinsurance assumed, excluding contingent				
	2.3 Reinsurance ceded, excluding contingent				
	2.4 Contingent - direct			0	*
	2.5 Contingent - reinsurance assumed			0	0
	2.6 Contingent - reinsurance ceded				55,001
	2.7 Policy and membership fees				0
	2.8 Net commission and brokerage (2.1 + 2.2 - 2.3 + 2.4 + 2.5 - 2.6 + 2.7)	0	0	0	0
3.	Allowances to manager and agents	0	0	0	0
4.	Advertising	0	0	0	0
5.	Boards, bureaus and associations	0	0	0	0
6.	Surveys and underwriting reports	0	0	0	0
7.	Audit of assureds' records		0	0	0
8.	Salary and related items:				
	8.1 Salaries		0	0	0
	8.2 Payroll taxes		0		
9.	Employee relations and welfare		-		
10.	Insurance		0		
11.	Directors' fees		0		
			-		
12.	Travel and travel items.				
13.	Rent and rent items				
14.	Equipment		0	0	
15.	Cost or depreciation of EDP equipment and software		0	0	0
16.	Printing and stationery		0	0	
17.	Postage, telephone and telegraph, exchange and express				
18.	Legal and auditing				0
19.	Totals (Lines 3 to 18)	0	0	0	0
20.	Taxes, licenses and fees:				
	20.1 State and local insurance taxes deducting guaranty association credits				
	of \$204				
	20.2 Insurance department licenses and fees				0
	20.3 Gross guaranty association assessments	0	0	0	0
	20.4 All other (excluding federal and foreign income and real estate)	0	0	0	0
	20.5 Total taxes, licenses and fees (20.1 + 20.2 + 20.3 + 20.4)	0	0	0	0
21.	Real estate expenses	0	0	0	0
22.	Real estate taxes				
23.	Reimbursements by uninsured plans				
24.	Aggregate write-ins for miscellaneous expenses				
25.	Total expenses incurred				
26.	Less unpaid expenses - current year				. ,
27.	Add unpaid expenses - prior year				
	And unpaid expenses - prior year				
28.	Amounts receivable relating to uninsured plans, prior year Amounts receivable relating to uninsured plans, current year				
29.					
30.	TOTAL EXPENSES PAID (Lines 25 - 26 + 27 - 28 + 29)		0	38,616	38,616
0404		ILS OF WRITE-INS		00.000	20.000
	Management fees			36,268	*
	Niscellaneous expenses.				· ·
∠→∪∪.			U	U	U

2498. Summary of remaining write-ins for Line 24 from overflow page. 2499. Totals (Lines 2401 through 2403 plus 2498) (Line 24 above)... (a) Includes management fees of \$.....36,268 to affiliates and \$.......0 to non-affiliates.

..0

.0

.....0

.38,616

....0

.38,616

Annual Statement for the year 2017 of the Metropolitan General Insurance Company **EXHIBIT OF NET INVESTMENT INCOME**

		1	2
		Collected	Earned
		During Year	During Year
1.	U.S. government bonds	(a)140,081	136,845
1.1	Bonds exempt from U.S. tax	(a)801,301	760,277
1.2	Other bonds (unaffiliated)	(a)184,328	256,520
1.3	Bonds of affiliates.	(a)0	
2.1	Preferred stocks (unaffiliated)	(b)0	l
2.11	Preferred stocks of affiliates	` '	0
2.2	Common stocks (unaffiliated)	0	0
2.21	,	0	0
3.	Mortgage loans	(c)0	0
4.	Real estate	(d)0	0
5.	Contract loans.	0	0
6.	Cash, cash equivalents and short-term investments.		25,158
7.	Derivative instruments.	' '	0
8.	Other invested assets	* * *	0
9.	Aggregate write-ins for investment income		2
10.	Total gross investment income		1,178,803
11.	Investment expenses.		(g)38,616
12.	Investment expenses.		(g)0
13.	Interest expense.		(0)
14.	Depreciation on real estate and other invested assets.		(i)0
15.	Aggregate write-ins for deductions from investment income.		17
16.	Total deductions (Lines 11 through 15)		
17.	Net investment income (Line 10 minus Line 16)		
17.	DETAILS OF WRITE-INS		1,140,107
0004			2
	Miscellaneous		2
		0	0
			0
	Summary of remaining write-ins for Line 9 from overflow page		0
	Totals (Lines 0901 through 0903 plus 0998) (Line 9 above)		2
			0
			0
	Summary of remaining write-ins for Line 15 from overflow page		0
	Totals (Lines 1501 through 1503 plus 1598) (Line 15 above)		0
(a)	Includes \$35,649 accrual of discount less \$237,089 amortization of premium and less \$69,641 paid for accrued	•	
(b)	Includes \$0 accrual of discount less \$0 amortization of premium and less \$0 paid for accrued dividence		
(c)	Includes \$0 accrual of discount less \$0 amortization of premium and less \$0 paid for accrued interest	on purchases.	
(d)	Includes \$0 for company's occupancy of its own buildings; and excludes \$0 interest on encumbrances.		
(e)	Includes \$25,158 accrual of discount less \$0 amortization of premium and less \$0 paid for accrued interest and less \$	st on purchases.	
(f)	Includes \$0 accrual of discount less \$0 amortization of premium.		
(g)	Includes \$0 investment expenses and \$0 investment taxes, licenses and fees, excluding federal income taxes	es, attributable to segregated and S	eparate Accounts.
(h)	Includes \$0 interest on surplus notes and \$0 interest on capital notes.		
(i)	Includes \$0 depreciation on real estate and \$0 depreciation on other invested assets.		

EXHIBIT OF CAPITAL GAINS (LOSSES)

EXHIBIT OF CALITAL GAINS (EGGGLG)										
		1	2	3	4	5				
		Realized				Change in				
		Gain (Loss)	Other	Total Realized	Change in	Unrealized				
		on Sales	Realized	Capital Gain (Loss)	Unrealized	Foreign Exchange				
		or Maturity	Adjustments	(Columns 1 + 2)	Capital Gain (Loss)	Capital Gain (Loss)				
1.	U.S. government bonds	(2,205)	0	(2,205)	0	0				
1.1	Bonds exempt from U.S. tax	(190,141)	0	(190,141)	0	0				
1.2	Other bonds (unaffiliated)	0	0	0	0	0				
1.3	Bonds of affiliates	0	0	0	0	0				
2.1	Preferred stocks (unaffiliated)	0	0	0	0	0				
2.11	Preferred stocks of affiliates	0	0	0	0	0				
2.2	Common stocks (unaffiliated)	0	0	0	0	0				
2.21	Common stocks of affiliates	0	0	0	0	0				
3.	Mortgage loans	0	0	0	0	0				
4.	Real estate	0	0	0	0	0				
5.	Contract loans	0	0	0	0	0				
6.	Cash, cash equivalents and short-term investments	(401)	0	(401)	0	0				
7.	Derivative instruments	0	0	0	0	0				
8.	Other invested assets	0	0	0	0	0				
9.	Aggregate write-ins for capital gains (losses)	0	0	0	0	0				
10.	Total capital gains (losses)			(192,747)	0	0				
		DETAILS C	F WRITE-INS							
0901		0	0	0	0	0				
0902		0	0	0	0	0				
0903		0	0	0	0	0				
0998	Summary of remaining write-ins for Line 9 from overflow page	0	0	0	0	0				
	Totals (Lines 0901 through 0903 plus 0998) (Line 9 above)	0	0	0	0	0				
		•	•		-	- 1				

Annual Statement for the year 2017 of the Metropolitan General Insurance Company EXHIBIT OF NONADMITTED ASSETS

		1 Current Year Total Nonadmitted Assets	2 Prior Year Total Nonadmitted Assets	3 Change in Total Nonadmitted Assets (Col. 2 - Col. 1)
1.	Bonds (Schedule D)	0	0	0
2.	Stocks (Schedule D):			
:	2.1 Preferred stocks	0	0	0
:	2.2 Common stocks	0	0	0
3. I	Mortgage loans on real estate (Schedule B):			
:	3.1 First liens	0	0	0
;	3.2 Other than first liens	0	0	0
4. I	Real estate (Schedule A):			
4	4.1 Properties occupied by the company		0	
4	4.2 Properties held for the production of income			
	4.3 Properties held for sale	0	0	0
	Cash (Schedule E-Part 1), cash equivalents (Schedule E-Part 2)			
	and short-term investments (Schedule DA)		0	
	Contract loans	0	0	
	,		0	
	Other invested assets (Schedule BA)			
	Receivables for securities	0	0	
	,			
	Aggregate write-ins for invested assets			
	Subtotals, cash and invested assets (Lines 1 to 11)		0	
	Investment income due and accrued	0	4,013	4,013
	Premiums and considerations:	C2 447	00 240	F 074
	15.1 Uncollected premiums and agents' balances in the course of collection	53,447	69,318	5,871
	15.2 Deferred premiums, agents' balances and installments booked but deferred and not yet due	0	0	0
	15.3 Accrued retrospective premiums and contracts subject to redetermination			
	Reinsurance:			
	16.1 Amounts recoverable from reinsurers	0	0	0
	16.2 Funds held by or deposited with reinsured companies		0	0
	16.3 Other amounts receivable under reinsurance contracts			
	Amounts receivable relating to uninsured plans			
	Current federal and foreign income tax recoverable and interest thereon			
	Net deferred tax asset		123,473	
	Guaranty funds receivable or on deposit		0	
	Electronic data processing equipment and software			
	Furniture and equipment, including health care delivery assets			0
	Net adjustment in assets and liabilities due to foreign exchange rates			
	Receivables from parent, subsidiaries and affiliates			
24.	Health care and other amounts receivable	0	0	0
25.	Aggregate write-ins for other-than-invested assets	200	0	(200)
	Total assets excluding Separate Accounts, Segregated Accounts and Protected			, 33/
	Cell Accounts (Lines 12 through 25)	63,647	196,804	133,157
27.	From Separate Accounts, Segregated Accounts and Protected Cell Accounts	0	0	0
28.	TOTALS (Lines 26 and 27)	63,647	196,804	133,157
	DETAILS OF W	RITE-INS		
1101.		0	0	0
1102.		0	0	0
1103.		0	0	0
1198.	Summary of remaining write-ins for Line 11 from overflow page	0	0	0
	Totals (Lines 1101 through 1103 plus 1198) (Line 11 above)			0
2501.	Deferred expenses	200	0	(200)
2502.		0	0	0
2503.		0	0	0
0500	Summary of remaining write-ins for Line 25 from overflow page			0
2598 .	outside your conducting that are not been proportionally and the second page.			

1. Summary of Significant Accounting Policies and Going Concern

A. Accounting Practices

Metropolitan General Insurance Company (the "Company") presents the accompanying financial statements on the basis of accounting practices prescribed or permitted ("RI SAP") by the State of Rhode Island ("RI") Department of Business Regulation, Insurance Division (the "Department" or "RIDBR").

The Department recognizes only the statutory accounting practices prescribed or permitted by Rhode Island in determining and reporting the financial condition and results of operations of an insurance company, in determining its solvency under the Rhode Island Insurance Law. In 2001, the National Association of Insurance Commissioners ("NAIC") *Accounting Practices and Procedures Manual* ("NAIC SAP") was adopted as the basis of RI SAP.

Rhode Island has not adopted any prescribed accounting practices that differ from those found in NAIC SAP. A reconciliation of the Company's net income and capital and surplus between RI SAP and NAIC SAP is as follows (in whole dollars):

	SSAP Number (1)	Financial Statement Page	Financial Statement Line Number		ne Year Ended mber 31, 2017		the Year Ended ember 31, 2016
Net income, RI SAP				\$	810,491	\$	1,305,310
State prescribed practices: NONE					_		_
State permitted practices: NONE					_		_
Net income, NAIC SAP				\$	810,491	\$	1,305,310
				Decei	mber 31, 2017	Dece	ember 31, 2016
Statutory capital and surplus, RI SAP				\$	36,710,707	\$	38,595,352
State prescribed practices: NONE					_		_
State permitted practices: NONE					_		
Statutory capital and surplus, NAIC SAP				\$	36,710,707	\$	38,595,352
(1) Statement of Statutory Accounting Principles ("SSAP")							

The Company's risk-based capital ("RBC") would not have triggered a regulatory event without the use of the state prescribed practices.

B. Use of Estimates in the Preparation of the Financial Statements

The preparation of financial statements in conformity with statutory accounting principles requires management to make estimates and assumptions that affect the reported amounts of assets and liabilities. It also requires disclosure of contingent assets and liabilities at the date of the financial statements and the reported amounts of revenue and expenses during the reporting period. Actual results could differ from those estimates.

All references to realized and unrealized net capital gains (losses), including other than temporary impairments ("OTTI") and impairments, are pre-tax unless otherwise noted.

C. Accounting Policy

Premiums are generally recognized as revenue on a pro rata basis over the policy term. The portion of the premiums written applicable to the unexpired terms of the policies is recorded as unearned premiums.

In addition, the Company uses the following accounting policies:

- (1) Short-term investments are stated in the same manner as comparable longer-term investments described below.
- (2) Bonds not backed by other loans are generally stated at amortized cost unless they have a NAIC rating designation of 3, 4, 5 or 6, which are stated at the lower of amortized cost or fair value. Bonds not backed by other loans are amortized using the scientific method.
- (3) Common stocks of nonaffiliates are stated at fair value.
- (4) Redeemable preferred stocks are generally stated at cost or amortized cost unless they have a NAIC rating designation of 3, 4, 5 or 6, in which case such stocks are stated at the lower of cost, amortized cost or fair value. Perpetual preferred stocks are generally stated at fair value unless they have a NAIC rating designation of 3, 4, 5 or 6, in which case such stocks are stated at the lower of cost or fair value.
- (5) Mortgage loans on real estate are principally stated at amortized cost, net of valuation allowances.
- (6) Mortgage-backed bonds, included in bonds, are generally stated at amortized cost using the scientific method unless they have a NAIC rating designation of 3, 4, 5, or 6, which are stated at the lower of amortized cost or fair value. Amortization of the discount or premium from the purchase of these securities considers the estimated timing and amount of prepayments of the underlying mortgage loans. Actual prepayment experience is periodically reviewed and effective yields are recalculated when differences arise between the prepayments originally anticipated and the

actual prepayments received and currently anticipated. For credit-sensitive mortgage-backed and asset-backed bonds and certain prepayment-sensitive bonds (e.g., interest-only securities), the effective yield is recalculated on a prospective basis. For all other mortgage-backed and asset-backed bonds, the effective yield is recalculated on a retrospective basis.

For certain residential mortgage-backed securities ("RMBS") and commercial mortgage-backed securities ("CMBS"), both an initial and final NAIC designation is determined on a security-by-security basis based on a range of values published by the NAIC. The initial designation is used to determine the carrying value of the RMBS or CMBS. RMBS and CMBS with initial designations of 1 or 2 are stated at amortized cost, while RMBS and CMBS with initial designations of 3, 4, 5 or 6 are stated at the lower of amortized cost or fair value. The final designation calculation compares this carrying value with a range of values, resulting in a final NAIC designation reported herein, which is used for all other accounting and reporting purposes.

For loan-backed securities, including asset-backed securities ("ABS"), which are not modeled, the NAIC relies on the second lowest NAIC Credit Rating Provider ("CRP") rating to determine the initial NAIC designation. The second lowest CRP rating is used to determine the carrying value of the security, which is based on the NAIC's estimate of expected losses, using an NAIC published formula. The carrying value of the security determines its final NAIC designation, which is used for reporting in the Annual Statement and in RBC calculations. This revised methodology does not apply to NAIC 1 and NAIC 6 securities which are rated at the second lowest CRP designation.

- (7) The Company accounts for investments in subsidiary, controlled and affiliated ("SCA") companies using the statutory equity of the investee if the entity is an insurance company. All noninsurance entities are valued at the U.S. Generally Accepted Accounting Principles ("GAAP") equity of the investee.
- (8) Investments in joint ventures, partnerships and limited liability companies ("LLC") are carried at the underlying audited GAAP equity (or audited International Financial Reporting Standards ("IFRS") equity for certain partnership interests) of the respective entity's financial statements. Undistributed earnings of these entities are recognized in unrealized gains and losses. Such investments are nonadmitted if they do not have financial statement audits.
- (9) The Company did not utilize derivative instruments.
- (10) The Company considers anticipated investment income as a factor in the premium deficiency calculation.
- (11) The liability for unpaid reported losses is based on a case by case estimate (case reserves) for all lines and coverages within line of business, except for the non-injury automobile claims. For the non-injury automobile coverages, unpaid losses are based on average "statistical" reserves. There is an additional overall estimate (supplemental reserves for several specific coverages within lines of business) based on the Company's past experience; this is also known as an additional reserve on known claims. A provision is also made for losses incurred but not reported on the basis of estimates and past experience modified for current trends and estimates of expenses for investigating and settling claims, reduced for anticipated salvage and subrogation. The liability for unpaid losses on business assumed is based in part on reports received from ceding companies.

Management believes that the liability for unpaid losses and loss adjustment expenses is adequate to cover ultimate unpaid losses and loss adjustment expenses incurred. However, such liability is necessarily based on estimates, and the ultimate liability may vary significantly from such estimates. In accordance with industry practice, the Company regularly reviews its estimated liability, and any adjustments are reflected in the period in which they become known. In accordance with guidelines established by the NAIC, the liability for unpaid losses at December 31, 2017 is reported net of estimated salvage and subrogation recoverable.

- (12) The Company did not modify its capitalization policy from the prior period.
- (13) The Company does not have pharmaceutical rebate receivables.
- (14) The Company does not own any electronic data processing equipment, operating system software, furniture and fixtures, leasehold improvements, or non-operating system computer software.

D. Going Concern

Management does not have any substantial doubt about the Company's ability to continue as a going concern.

2. Accounting Changes and Corrections of Errors

Accounting Pronouncements

In February 2018, the NAIC adopted INT 18-01, *Updated Tax Estimates under the Tax Cuts and Jobs Act*, to modify the guidance of SSAP No. 101, *Income Taxes* ("SSAP 101"), to require additional disclosure. The Company has provided all required disclosures in Note 9C.

In April 2017, the NAIC adopted changes to SSAP No. 55, *Unpaid Claims, Losses and Loss Adjustment Expenses* ("SSAP 55"), requiring disclosure of any significant modifications in methodologies and assumptions used in calculating the liability for unpaid claims and claim adjustment expenses, including the reasons for the change and the effects on the financial statements. The Company has provided all required disclosures.

In April 2017, the NAIC adopted changes to SAP No. 65, *Property and Casualty Contracts* ("SSAP 65"), requiring disclosure and line item classification for the amount of interest accretion recognized for the period related to discounted claim and claim

adjustment expense liabilities. These changes incorporate additional disclosures from ASU 2015-09, *Short Duration Contract Disclosures*, not previously captured in statutory accounting guidance. The Company has provided all required disclosures.

In October 2017, the NAIC adopted an interpretation of SSAP No. 6, *Uncollected Premium Balances, Bills Receivable for Premiums, and Amounts Due From Agents and Brokers* ("SSAP 6"), to allow for an optional 60-day extension of the normal 90-day rule in SSAP 6 for policies affected by Hurricane and Tropical Storm Harvey, Hurricane and Tropical Storm Irma, Hurricane and Tropical Storm Maria, and related flooding. The interpretation was automatically nullified on February 16, 2018. The adoption of these changes did not have an impact on the Company's financial statements.

Future Accounting Pronouncements

In November 2017, the NAIC adopted changes to SSAP No. 97, *Investment in Subsidiary, Controlled and Affiliated Entities*, amending Exhibit A to incorporate a 90-day time period to file an initial filing ("Sub 1") after an initial acquisition or formation of an SCA entity, and an August 31 deadline for an annual update ("Sub 2") filings, with provisions to allow a company a one-month deadline after the audit date for an SCA entity that regularly receives its audit report after August 31. These changes are effective January 1, 2018 and the Company will comply with all required disclosures.

In November 2017, the NAIC adopted changes to SSAP No. 100, *Fair Value* ("SSAP 100"), to allow NAV per share as a practical expedient to fair value either when specifically named in an SSAP or when specific conditions exist. These changes are effective January 1, 2018 and the Company does not expect a material impact to its financial statements from the adoption of this guidance.

In June 2017, the NAIC adopted updates to SSAP No. 69, *Statement of Cash Flow* ("SSAP 69"), to conform with ASU 2016-18, *Statement of Cash Flow - Restricted Cash*. The adoption clarifies that the flow of restricted cash and cash equivalents shall not be reported as operating, investing or financing activities, but shall be reported with cash and cash equivalents when reconciling beginning and ending amounts on the cash flow statement. The action also incorporated a change to SSAP No. 1, *Accounting Policies, Risk & Uncertainties and Other Disclosures* ("SSAP 1"), to ensure information on restricted cash, cash equivalents and short-term investments is reported in the restricted asset disclosure. The changes are effective December 31, 2019 and the Company will comply with all required disclosures.

3. Business Combinations and Goodwill

A. Statutory Purchase Method

The Company had no transactions that were accounted for as a statutory purchase during 2017 and 2016.

B. Statutory Merger

The Company had no statutory mergers during 2017 and 2016.

C. Impairment Loss

The Company had no recognized impairment losses during 2017 and 2016.

4. Discontinued Operations

The Company had no discontinued operations during 2017 and 2016.

5. Investments

A. Mortgage Loans, including Mezzanine Real Estate Loans

The Company did not have any mortgage loans, including Mezzanine real estate loans, in 2017 and 2016.

B. Debt Restructuring

The Company did not have any restructured debt in which the Company was a creditor in 2017 and 2016.

C. Reverse Mortgages

The Company did not have any reverse mortgages in 2017 and 2016.

- D. Loan-backed Securities
 - (1) Prepayment assumptions were obtained from published broker dealer values and internal estimates.
 - (2-5) The Company did not have any loan-backed securities with impairments in 2017 and 2016.
- E. Dollar Repurchase Agreements and/or Securities Lending Transactions

The Company did not have any dollar repurchase agreements or securities lending transactions in 2017 and 2016.

F. Repurchase Agreements Transactions Accounted for as Secured Borrowing

The Company did not have any repurchase agreements transactions accounted for as secured borrowing in 2017 and 2016.

G. Reverse Repurchase Agreements Transactions Accounted for as Secured Borrowing

The Company did not have any reverse repurchase agreements transactions accounted for as secured borrowing in 2017 and 2016.

H. Repurchase Agreements Transactions Accounted for as a Sale

The Company did not have any repurchase agreements transactions accounted for as a sale in 2017 and 2016.

I. Reverse Repurchase Agreements Transactions Accounted for as a Sale

The Company did not have any reverse repurchase agreements transactions accounted for as a sale in 2017 and 2016.

J. Real Estate

The Company did not have real estate investments or real estate held for sale in 2017 and 2016.

K. Investments in Low-Income Housing Tax Credits ("LIHTC")

The Company did not have investments in LIHTC in 2017 and 2016.

L. Restricted Assets

(1) Restricted Assets (Including Pledged)

Information on the Company's investment in restricted assets as of December 31, was as follows:

		G		d and Nonadmit	ted) Restricted					Perce	ntage
		(2)	2017	(4)	(F)	(6)	(7)	(9)	(0)	(10)	(11)
Restricted Asset Category	(1) Total General Account	General Account Supporting Separate Account Activity (a)	Total Separate Account Restricted Assets	Separate Account Assets Supporting General Account Activity (b)	(5) 2017 Total (1 plus 3)	(6) 2016 Total	(7) Increase/ (Decrease) (5 minus 6)	(8) Total Non Admitted Restricted	Total Admitted Restricted (5 minus 8)	(10) Gross (Admitted and Non Admitted) Restricted to Total Assets	Admitted Restricted to Total Admitted Assets
a. Subject to contractual obligation for which liability is not shown	\$ —	s —	\$ —	\$ —	s —	\$ —	s —	\$ —	\$ —	0.00%	0.00%
b. Collateral held under security lending agreements	_	_	_	_	_	_	_	_	_	0.00	0.00
c. Subject to repurchase agreements	_	_	_	_	_	_	_	_	_	0.00	0.00
d. Subject to reverse repurchase agreements	_	_	_	_	_	_	_	_	_	0.00	0.00
e. Subject to dollar repurchase agreements	_	_	_	_	_	_	_	_	_	0.00	0.00
f. Subject to dollar reverse repurchase agreements	_	_	_	_	_	_	_	_	_	0.00	0.00
g. Placed under option contracts	_	_	_	_	_	_	_	_	_	0.00	0.00
h. Letter stock or securities restricted as to sale - excluding Federal Home Loan Bank ("FHLB") capital stock	_	_	_	_	_	_	_	_	-	0.00	0.00
i. FHLB capital stock	_	_	_	_	_	_	_	_	_	0.00	0.00
j. On deposit with states	3,086,030	_	_	_	3,086,030	3,107,265	(21,235)	_	3,086,030	7.27	7.28
 k. On deposit with other regulatory bodies 	_	_	_	_	_	_	_	_	_	0.00	0.00
Pledged as collateral to FHLB (including assets backing funding agreements)	_	_	_	-	_	_	_	_	_	0.00	0.00
m. Pledged as collateral not captured in other categories	_	_	_	_	_	_	_	-	_	0.00	0.00
n. Other restricted assets					_					0.00	0.00
o. Total restricted assets	\$3,086,030	s –	\$ —	\$ —	\$3,086,030	\$ 3,107,265	\$ (21,235)	s –	\$3,086,030	7.27%	7.28%

⁽a) Subset of column 1.

- (2-3) The Company did not have any assets pledged as collateral, not captured in other categories, or any other restricted assets in 2017 and 2016.
 - (4) The Company did not have any collateral received and reported as assets in 2017 and 2016.
- M. Working Capital Finance Investments

The Company had no working capital finance investments in 2017 and 2016.

N. Offsetting and Netting of Assets and Liabilities

The Company had no assets and liabilities which are offset and reported net in accordance with a valid right to offset.

O. Structured Notes

As of December 31, 2017, the Company did not own any structured notes.

⁽b) Subset of column 3.

P. 5* Securities

The Company did not hold any investments with a 5* NAIC designation in 2017 and 2016.

Q. Short Sales

- (1) The Company did not have any unsettled short sale transactions outstanding as of December 31, 2017.
- (2) The Company did not have any settled short sale transactions during the year ended December 31, 2017.

R. Prepayment Penalty and Acceleration Fees

The Company did not have any securities sold, redeemed or otherwise disposed of as a result of a callable feature, during the year ended December 31, 2017.

6. Joint Ventures, Partnerships and Limited Liability Companies

The Company had no investments in any joint venture, partnership or LLC.

7. Investment Income

A. Due and accrued income is excluded from surplus on the following bases:

All investment income due and accrued with amounts over 90 days past due are nonadmitted with the exception of mortgage loan investment income which is nonadmitted after 180 days, or if the underlying loan is in the process of foreclosure.

B. The total amount excluded was \$0 for the year ended December 31, 2017 and \$4,013 for the year ended December 31, 2016.

8. Derivative Instruments

The Company did not utilize derivative instruments in 2017 and 2016.

9. Income Taxes

A. The components of net deferred tax assets ("DTA") and deferred tax liabilities ("DTL") consisted of the following:

	December 31, 2017					
	-	Ordinary		Capital		Total
Gross DTA	\$	240,478	\$		\$	240,478
Statutory valuation allowance adjustments		_		_		_
Adjusted gross DTA	-	240,478				240,478
DTA nonadmitted		_		_		_
Subtotal net admitted DTA		240,478				240,478
DTL		(50,595)		(194,332)		(244,927)
Net admitted DTA/(Net DTL)	\$	189,883	\$	(194,332)	\$	(4,449)

	December 31, 2016					
		Ordinary		Capital		Total
Gross DTA	\$	230,879	\$		\$	230,879
Statutory valuation allowance adjustments		_		_		_
Adjusted gross DTA		230,879				230,879
DTA nonadmitted		(123,473)		_		(123,473)
Subtotal net admitted DTA		107,406				107,406
DTL		(83,148)		(323,887)		(407,035)
Net admitted DTA/(Net DTL)	\$	24,258	\$	(323,887)	\$	(299,629)

	Change					
	Ordinary		Capital		Total	
Gross DTA	\$	9,599	\$	_	\$	9,599
Statutory valuation allowance adjustments				<u> </u>		<u> </u>
Adjusted gross DTA		9,599		_		9,599
DTA nonadmitted		123,473				123,473
Subtotal net admitted DTA		133,072		_		133,072
DTL		32,553		129,555		162,108
Net admitted DTA/(Net DTL)	\$	165,625	\$	129,555	\$	295,180

Admission calculation components - Income Taxes, ("SSAP 101"):

		December 31, 2017	
	Ordinary	Capital	Total
Federal income taxes paid in prior years recoverable through loss carrybacks	\$ 6,033	\$ —	\$ 6,033
Adjusted gross DTA expected to be realized (excluding the amount of DTA from above) after application of the threshold limitation (the lesser of 1 and 2 below)	183,850	_	183,850
Adjusted gross DTA expected to be realized following the balance sheet date	183,850	_	183,850
2. Adjusted gross DTA allowed per limitation threshold	XXX	XXX	5,507,273
Adjusted gross DTA (excluding the amount of DTA from above) offset by gross DTL	50,595	_	50,595
DTA admitted as the result of application of SSAP 101 total	\$ 240,478	\$	\$ 240,478
		December 31, 2016	
	Ordinary	Capital	Total
Federal income taxes paid in prior years recoverable through loss carrybacks	\$ 14,299	\$ —	\$ 14,299
Adjusted gross DTA expected to be realized (excluding the amount of DTA from above) after application of the threshold limitation (the lesser of 1 and 2 below)	9,959	_	9,959
Adjusted gross DTA expected to be realized following the balance sheet date	9,959	_	9,959
2. Adjusted gross DTA allowed per limitation threshold	XXX	XXX	5,834,849
Adjusted gross DTA (excluding the amount of DTA from above) offset by gross DTL	83,148		83,148
DTA admitted as the result of application of SSAP 101 total	\$ 107,406	<u> </u>	\$ 107,406
		Change	
	Ordinary	Capital	 Total
Federal income taxes paid in prior years recoverable through loss carrybacks	\$ (8,266)	·	\$ (8,266)
Adjusted gross DTA expected to be realized (excluding the amount of DTA from above) after application of the threshold limitation (the lesser of 1 and 2 below)	173,891	_	173,891
Adjusted gross DTA expected to be realized following the balance sheet date	173,891	_	173,891
2. Adjusted gross DTA allowed per limitation threshold	XXX	XXX	(327,576)
Adjusted gross DTA (excluding the amount of DTA from above) offset by gross DTL	(32,553)	_	(32,553)
DTA admitted as the result of application of SSAP 101 total	\$ 133,072	<u> </u>	\$ 133,072
		2017	2016
RBC percentage used to determine recovery period and thre amount	shold limitation	14,804%	19,414%
Amount of total adjusted capital used to determine recovery limitation	period and threshold	\$ 39,673,574	\$ 38,894,981

The Company is in a net DTL position so no tax planning strategies are needed to utilize the DTA in the future.

Do the Company's tax planning strategies include the use of reinsurance? No

B. All DTL were recognized as of December 31, 2017 and 2016.

C. Current income taxes incurred consisted of the following major components:

	December 31, 2017		December 31, 2016		Change	
Current Income Tax:						
Federal	\$	203,987	\$	194,978	\$	9,009
Foreign		_		_		_
Subtotal		203,987		194,978		9,009
Federal income tax on net capital gains (losses)		(67,040)		18,032		(85,072)
Utilization of capital loss carryforwards		_		_		_
Other		_		_		_
Federal and foreign income taxes incurred	\$	136,947	\$	213,010	\$	(76,063)

The changes in the main components of deferred income tax amounts were as follows:

DTA:	December 31, 2017	December 31, 2016	Change
Ordinary:			
Discounting of unpaid losses	\$ —	\$ —	\$ —
Unearned premium reserve	_	_	_
Policyholder reserves	_	_	_
Investments	_	_	_
Deferred acquisition costs	_	_	_
Policyholder dividends accrual	_	_	_
Fixed assets	_	_	_
Compensation and benefits accrual	_	_	_
Pension accrual	_	_	_
Receivables - nonadmitted	_	_	_
Net operating loss carryforward	_	_	_
Tax credit carryforwards	223,403	200,436	22,967
Other (including items <5% of total ordinary tax assets)	3,709	6,182	(2,473)
Nonadmitted assets	13,366	24,261	(10,895)
Subtotal	240,478	230,879	9,599
Statutory valuation allowance adjustment	_	_	_
Nonadmitted	_	(123,473)	123,473
Admitted ordinary DTA	240,478	107,406	133,072
Capital:			
Investments	_	_	_
Net capital loss carryforward	_	_	_
Real estate	_	_	_
Other (including items <5% of total capital tax assets)	_	_	_
Subtotal	_		
Statutory valuation allowance adjustment	_	_	_
Nonadmitted	_	_	_
Admitted capital DTA	_		
Admitted DTA	\$ 240,478	\$ 107,406	\$ 133,072

	Decei	nber 31, 2017	December 31, 2016	Change
DTL:				
Ordinary:				
Investments	\$	(19,625)	\$ (31,532)	\$ 11,907
Fixed assets		_	_	_
Deferred and uncollected premiums		_	_	_
Policyholder reserves		(30,970)	(51,616)	20,646
Other (including items <5% of total ordinary t liabilities)	ax	_	_	_
Subtotal		(50,595)	(83,148)	32,553
Capital:				
Investments		(194,332)	(323,887)	129,555
Real estate		_	_	_
Other (including items <5% of total capital tax liabilities)		_	_	_
Subtotal		(194,332)	(323,887)	 129,555
DTL	\$	(244,927)	\$ (407,035)	\$ 162,108
Net DTA/(DTL)	\$	(4,449)	\$ (299,629)	\$ 295,180
		Chang	e in nonadmitted DTA	(123,473)
			Change in net DTA	\$ 171,707

On December 22, 2017, the Tax Cuts and Jobs Act ("U.S. Tax Reform") was signed into law, resulting in several corporate tax changes, with a number of provisions specifically impacting the insurance industry. U.S. Tax Reform includes numerous changes in tax law, including a permanent reduction in the Federal corporate income tax rate from 35% to 21%, which took effect for taxable years beginning on or after January 1, 2018.

The Company has recorded provisional amounts in 2017 for certain items for which the income tax accounting is not complete. The following items are considered provisional estimates due to complexities and ambiguities in the U.S. Tax Reform which resulted in incomplete accounting for the tax effects of these provisions. Further guidance, either legislative or interpretive, availability of certain financial information and analysis will be required to complete the accounting for these items:

Alternative Minimum Tax Credits - U.S. Tax Reform eliminates the corporate alternative minimum tax and allows for minimum tax credit carryforwards to be used to offset future regular tax or to be refunded over the next few years. However, pursuant to the requirements of the Balanced Budget and Emergency Deficit Control Act of 1985, as amended, refund payments issued for corporations claiming refundable prior year alternative minimum tax liability credits are subject to a sequestration rate of 6.9% for transactions processed on or after January 1, 2017 and on or before September 30, 2017. The application of this fee to alternative minimum tax credit refunds in future years is subject to further guidance. Further, the sequestration reduction rate in effect at the time is subject to uncertainty. The Company has recorded a \$7,983 reduction to DTA for this item.

With the signing of the U.S. Tax Reform, a 21% Federal tax rate was enacted for tax years after 2017. While the tax rate change impacts "current" tax calculations after year-end 2017, the tax rate change, along with certain other tax reform items, will impact year-end 2017 "deferred" tax calculations. As such, amounts recognized as DTA and DTL for year-end 2017 shall be calculated using the enacted Federal tax rate.

The tax rate change resulted in the following impact on the Company's DTA and DTL reported in statutory financial statements:

Change in net deferred income taxes	2	143,919
Change in non-admitted deferred tax assets	\$	_
Change in net unrealized capital gains (losses) less capital gains tax	\$	_

Net estimated tax reform impact on surplus from net admitted DTA is an increase of \$143,919.

D. The provision for Federal and foreign income taxes incurred is different from that which would be obtained by applying the statutory Federal income tax rate to net gain (loss) from operations after dividends to policyholders and before Federal income tax. The significant items causing the difference were as follows:

	Decer	nber 31, 2017
Net gain (loss) from operations after dividends to policyholders and before Federal income tax $@35\%$	\$	399,065
Net realized capital gains (losses) @ 35%		(67,461)
Tax effect of:		
Change in nonadmitted assets	\$	10,895
Nondeductible expenses		1,750
Impact of tax reform		(152,826)
Tax exempt income		(226,183)
Total statutory income taxes (benefit)	\$	(34,760)
Federal and foreign income taxes incurred including tax on realized capital gains	\$	136,947
Change in net DTA		(171,707)
Total statutory income taxes (benefit)	\$	(34,760)

E. (1) As of December 31, 2017, the Company had no net operating loss or net capital loss carryforwards.

The Company had tax credit carryforwards which will expire as follows:

Year of expiration	Tax credit carryforwards
Indefinite	\$ 223,403

(2) As of December 31, 2017, the Company has Federal income taxes available for recoupment in the event of future net losses:

 ordinary		Capital
\$ 4,000	\$	_
\$ 2,033		230
\$ 6,033	\$	230
\$ \$	\$ 2,033	\$ 4,000 \$ \$ 2,033

- (3) The Company had no deposits under Section 6603 of the Internal Revenue Code of 1986, as amended ("IRC") during 2017.
- F. (1) The Company joins with MetLife, Inc. ("MetLife"), its ultimate parent, and MetLife's includable affiliates in filing a consolidated Federal life/nonlife tax return.

The Company's Federal income tax return is consolidated with the following entities:

23rd Street Investments, Inc.MetLife Holdings, Inc.334 Madison Euro Investments, Inc.MetLife Home Loans, LLCAlpha Properties, Inc.MetLife Insurance Brokerage, Inc.

American Life Insurance Company

MetLife Investment Management Holdings, LLC

Beta Properties, Inc.

MetLife Investors Distribution Company

Borderland Investments, Ltd.

MetLife Reinsurance Company of Charleston

Brighthouse Assignment Company*

MetLife Reinsurance Company of Delaware*

Brighthouse Financial, Inc. ("Brighthouse")*

MetLife Reinsurance Company of South Carolina*

MetLife Reinsurance Company of Vermont

Brighthouse Holdings, LLC* MetLife Reinsurance Company of Vermont
Brighthouse Life Insurance Company* MetLife Services and Solutions, LLC ("MLSS")
Brighthouse Life Insurance Company of NY* MetLife Tower Resources Group, Inc.

Brighthouse Reinsurance Company of Delaware*

MetLife, Inc.

Brighthouse Services, LLC* Metropolitan Casualty Insurance Company ("MCAS")

Cova Life Management Company Metropolitan Direct Property and Casualty Insurance Company ("MDIR")

Delaware American Life Insurance Company Metropolitan Group Property and Casualty Insurance Company ("MGPC")

Delta Properties Japan, Inc.

Metropolitan Life Insurance Company ("MLIC")

Economy Fire & Casualty Company ("EFAC")

Metropolitan Lloyds Insurance Company of Texas ("MLICT")

Economy Preferred Insurance Company ("EPIC")

Metropolitan Lloyds, Inc.

Economy Premier Assurance Company ("EPAC") Metropolitan Property & Casualty Insurance Company ("MPC")

Enterprise General Insurance Agency, Inc.

Metropolitan Tower Life Insurance Company
Epsilon Properties Japan, Inc.

Metropolitan Tower Realty Company, Inc.

General American Life Insurance Company Missouri Reinsurance, Inc.

Hyatt Legal Plans of Florida, Inc.

New England Life Insurance Company*

Hyatt Legal Plans, Inc.

Newbury Insurance Company Limited

International Technical and Advisors Services Ltd.

One Financial Place Correction*

International Technical and Advisory Services, Ltd.

One Financial Place Corporation*

Iris Properties, Inc. Park Tower REIT, Inc.

Kappa Properties Japan, Inc.

MetLife Assignment Company, Inc.

MetLife Auto & Home Insurance Agency, Inc.

MetLife Consumer Services, Inc.

MetLife Credit Corp.

MetLife Funding. Inc.

SafeGuard Health Plans, Inc. (FL)

SafeGuard Health Plans, Inc. (NV)

SafeGuard Health Plans, Inc. (TX)

SafeGuard Health Plans, Inc. (TX)

MetLife Global Benefits, Ltd.

The Prospect Company*

MetLife Health Plans, Inc.

is not consolidated with the Brighthouse entities.

MetLife Global, Inc.

Transmountain Land & Livestock Company

MetLife Group, Inc. ("MLG") White Oak Royalty Company

* Following August 4, 2017, the separation of Brighthouse from MetLife, the Company's Federal income tax return

- (2) The consolidating companies join with MetLife and its includable subsidiaries in filing a consolidated U.S. life and non-life Federal income tax return in accordance with the provisions of the IRC. Current taxes (and the benefits of tax attributes such as losses) are allocated to MetLife and its subsidiaries under the consolidated tax return regulations and a tax sharing agreement. Under the consolidated tax return regulations, MetLife has elected the "percentage method" (and 100% under such method) of reimbursing companies for tax attributes, e.g., net operating losses. As a result, 100% of tax attributes are reimbursed by MetLife to the extent that consolidated Federal income tax of the consolidated Federal tax return group is reduced in a year by tax attributes. On an annual basis, each of the profitable subsidiaries pays to MetLife the Federal income tax which it would have paid based upon that year's taxable income. If MetLife or the subsidiary has current or prior deductions and credits (including but not limited to losses) which reduce the consolidated tax liability of the consolidated Federal tax return group, the deductions and credits are characterized as realized (or realizable) by MetLife and its subsidiaries when those tax attributes are realized (or realizable) by the consolidated Federal tax return group, even if MetLife or the subsidiary would not have realized the attributes on a stand-alone basis under a "wait and see" method.
- G. As of December 31, 2017, the Company had no liability for unrecognized tax benefits.

10. Information Concerning Parents, Subsidiaries, Affiliates and Other Related Parties

A-C. The Company paid an ordinary dividend to MPC, its parent, of \$3,000,000 in the form of cash on December 18, 2017. The Company did not pay a dividend during 2016.

There were no capital contributions or distributions in 2017 and 2016.

- D. The Company did not have any receivables and \$3,232 payable with affiliates as of December 31, 2017. The Company had \$5,397 receivable and did not have any payables with affiliates as of December 31, 2016. Amounts receivable and payable are expected to be settled within 90 days.
- E. Except as disclosed in Note 14 below, the Company did not have guarantees or undertakings for the benefit of an affiliate that would result in a material contingent exposure of the Company's or any affiliate's assets or liabilities.

F. The Company is a party to service agreements with its affiliates, MLIC, MLSS, MetLife International Holdings, LLC and MLG, which provide for personnel, facilities, and equipment to be made available and for a broad range of services to be rendered. Personnel facilities, equipment and services are requested by the Company as deemed necessary for its business and investment operations. These agreements involve cost allocation arrangements, under which the Company pays for all expenses, direct and indirect, reasonably and equitably determined to be attributable to the services provided.

The Company is also a party to various other service agreements with affiliates.

- G. All outstanding shares of the Company are owned by MPC. Allocated operating expenses are not necessarily indicative of the total cost that would be incurred if the Company operated on a stand alone basis.
- H. The Company did not own shares of another upstream or intermediate parent, either directly or indirectly, via a downstream SCA company.
- I. The Company had no investment in any applicable SCA company that exceeds 10% of the Company's admitted assets.
- The Company did not recognize impairment write-downs on any investments in SCA companies.
- K. The Company did not have investments in a foreign insurance subsidiary.
- L. The Company did not hold investments in a downstream noninsurance holding company.
- M. The Company did not have any SCA investments, as of December 31, 2017.
- N. The Company did not report any investments in an insurance SCA for which the statutory capital and surplus reflects a departure from the NAIC statutory accounting practices and procedures during the year ended December 31, 2017.

11. Debt

- A. The Company did not have any debt, including capital notes, outstanding as of December 31, 2017.
- B. The Company has not issued any debt to the FHLB.

12. Retirement Plans, Deferred Compensation, Postemployment Benefits and Compensated Absences and Other Postretirement Benefit Plans

As of December 31, 2017, the Company did not sponsor any retirement plans, deferred compensation, postemployment benefits and compensated absences and other postretirement plans.

13. Capital and Surplus, Shareholder's Dividend Restrictions and Quasi Reorganizations

- (1) The Company's capital is comprised of 1,000 shares of common stock authorized, of which 1,000 shares are issued and outstanding, at \$3,000 per share par value.
- (2) The Company has no preferred stock.
- (3) Under Rhode Island State Insurance Law, the Company is permitted, without prior insurance regulatory clearance, to pay a stockholder dividend to MPC as long as the aggregate amount of all such dividends in any twelve-month period does not exceed the lesser of (i) 10% of its surplus to policyholders as of the immediately preceding calendar year; or (ii) the next preceding two year net income reduced by capital gains and dividends paid to shareholders. The Company will be permitted to pay a stockholder dividend to MPC in excess of the lesser of such two amounts only if it files notice of its intention to declare such a dividend and the amount thereof with the Rhode Island Superintendent of Insurance ("Superintendent") and the Superintendent does not disapprove the distribution within 30 days of its filing. Under Rhode Island State Insurance Law, the Superintendent has broad discretion in determining whether the financial condition of a stock property and casualty insurance company would support the payment of such dividends to its shareholders. The maximum amount of the dividend which the Company may pay to MPC in 2018 without prior regulatory approval is \$150,178 for dividends with a scheduled date of payment subsequent to December 18, 2018. Any common or preferred stock dividend payment prior to December 18, 2018 will require prior regulatory clearance.
- (4) The Company paid an ordinary dividend to MPC of \$3,000,000 in the form of cash on December 18, 2017. The Company did not pay a dividend during 2016.
- (5) Within the limitation of (3) above, there are no restrictions placed on the portion of the Company profits that may be paid as ordinary dividends to stockholders.
- (6) There were no restrictions on unassigned funds (surplus).
- (7) There were no advances on surplus.
- (8) The Company did not hold any of its own stock or SCA companies for special purposes.
- (9) There were no changes in the balance of special surplus funds from the prior year.
- (10) The Company had no portion of unassigned funds (surplus) represented by cumulative unrealized gains (losses) at December 31, 2017.

- (11) The Company did not issue any surplus debentures or similar obligations.
- (12) There were no restatements due to prior quasi reorganizations.
- (13) There have been no quasi reorganizations in the prior 10 years.

14. Liabilities, Contingencies and Assessments

A. Contingent Commitments

- (1) At December 31, 2017, the Company did not have any contingent commitments.
- (2) At December 31, 2017, the Company was obligor under the following guarantees, indemnities and support obligations:

<u>(1)</u>	(2)	(3)	<u>(4)</u>	<u>(5)</u>
Nature and circumstances of guarantee and key attributes, including date and duration of agreement	Liability recognition of guarantee. (Include amount recognized at inception. If no initial recognition, document exception allowed under SSAP 5R.)(1)	Ultimate financial statement impact if action under the guarantee is required.	Maximum potential amount of future payments (undiscounted) the guarantor could be required to make under the guarantee. If unable to develop an estimate, this should be specifically noted.	Current status of payment or performance risk of guarantee. Also provide additional discussion as warranted.
The Company is obligated to indemnify non-employee directors and officers as provided in its by-laws.	No liability has been established as the indemnification is for future events for which neither a probability of occurrence nor a reasonable estimate can be established at this time.	Expense	Since this obligation is not subject to limitations, the Company does not believe that it is possible to determine the maximum potential amount that could become due under these indemnities in the future.	The Company has made no payments on the indemnity.
Total	\$		-	

⁽¹⁾ SSAP No. 5R, Liabilities, Contingencies and Impairments of Assets ("SSAP 5R")

(3) At December 31, 2017, the Company's aggregate compilation of guarantee obligations was \$0.

B. Assessments

The Company had no assessments that would materially impact its financial condition during 2017 and 2016.

C. Gain Contingencies

The Company did not recognize any gain contingencies during 2017 and 2016.

D. Claims Related Extra Contractual Obligations and Bad Faith Losses Stemming From Lawsuits

The Company's exposure to extra contractual obligations and bad faith losses is immaterial.

E. Product Warranties

The Company did not issue any product warranties.

F. Joint and Several Liability Arrangements

The Company did not have any joint and several liability arrangements accounted for under SSAP 5R.

G. All Other Contingencies

All of the information in this footnote is being reported on combined basis for the Company and its subsidiaries and affiliates.

In *Chen v Rasoilo*, MGPC anticipates a bad faith suit arising from a \$4,150,000 judgment against a policyholder insured by MGPC. The insured is likely to claim that his personal exposure of \$3,900,000 was due to MGPC's failure to settle the claim within the \$250,000 policy limit. At the trial in July, 2016 the jury awarded Chen approximately \$3,350,000 in damages, plus interest and fees. A preliminary opinion from appellate counsel on chances for a successful appeal of the verdict against our policyholder is not encouraging.

In *Beck v MPC*, an Oregon jury determined that MPC breached the homeowner policy by failing to fully compensate the insured for a property damage claim. As part of the compensation to the insured, the court awarded attorney fees of \$1,200,000. MPC is appealing the award.

In *Martin v Miner*, MGPC anticipates a bad faith claim arising from MGPC's alleged failure to timely offer the policy limits to the plaintiff in order to settle his claim against MGPC's insured. MGPC will vigorously defend the underlying claim against its insured and any subsequent bad faith claim.

In *Palmer v Black*, MPC anticipates a bad faith suit arising from the alleged failure to respond to a "time demand" that provided an opportunity to settle the claim against the insured for his policy limits. MPC will vigorously defend the underlying claim against its insured and any subsequent bad faith claim.

In *Tontodonato v MPC*, the plaintiff filed suit for spoliation of evidence, claiming MPC failed to preserve the insured's vehicle in which, as a passenger, he suffered serious injuries due to its alleged defective design. MPC is vigorously defending the suit.

In *McNabb v MPC*, a Washington state court jury award the insureds \$9,200,000 for breach of contract and bad faith because MPC failed to timely and properly adjust their homeowner property damage claim. MPC has filed an appeal.

In *Elkins v MCAS*, the plaintiff alleges MCAS committed bad faith by failing to timely and properly respond to their settlement demand. MCAS will vigorously defend the underlying claim against MCAS's insured and any subsequent bad faith claim

Various litigation claims, and assessments against the Company, in addition to those discussed above and those otherwise provided for in the Company's financial statements, have arisen in the course of the Company's business, including but not limited to, in connection with its activities as an insurer, employer and taxpayer. Further, state insurance regulatory authorities and other federal and state authorities regularly make inquiries and conduct investigations concerning the Company's compliance with applicable insurance and other laws and regulations.

It is not feasible to predict or determine the ultimate outcome of all pending investigations and legal proceedings or provide reasonable ranges of potential losses, except as noted above in connection with specific matters. In some of the matters referred to above, very large and/or indeterminate amounts, including punitive and treble damages, are sought. Although in light of these considerations it is possible that an adverse outcome in certain cases could have a material adverse effect upon the Company's financial position, based on information currently known by the Company's management, in its opinion, the outcomes of such pending investigations and legal proceedings are not likely to have such an effect. However, given the large and/or indeterminate amounts sought in certain of these matters and the inherent unpredictability of litigation, it is possible that an adverse outcome in certain matters could, from time to time, have a material adverse effect on the Company's financial statements.

15. Leases

The Company did not participate in leasing arrangements during 2017 and 2016.

16. Information about Financial Instruments with Off-Balance Sheet Risk and Financial Instruments with Concentrations of Credit Risk

As of December 31, 2017 and 2016, the Company had no financial instruments with off-balance sheet risk or any financial instruments with concentrations of credit risk.

17. Sale, Transfer and Servicing of Financial Assets and Extinguishments of Liabilities

A. Transfers of Receivables Reported as Sales

The Company did not have any transfer of receivables reported as sales during 2017 and 2016.

B. Transfer and Servicing of Financial Assets

The Company did not participate in the transfer or servicing of financial assets during 2017 and 2016.

- C. Wash Sales
 - (1) In the course of the Company's asset management, securities are not sold and reacquired within 30 days of the sale date to enhance the Company's yield on its investment portfolio. There may be occasional isolated incidents where wash sales occur.
 - (2) The Company had no wash sales with an NAIC designation 3 or below or unrated securities during the year ended December 31, 2017.

18. Gain or Loss to the Reporting Entity from Uninsured Plans and the Uninsured Portion of Partially Insured Plans

The Company does not serve as an Administrative Services Only or Administrative Service Contract administrator for any uninsured accident and health plan or uninsured portions of a partially insured plan.

19. Direct Premium Written/Produced by Managing General Agents/Third Party Administrators

Direct premiums written/produced by managing general agents or third party administrators for the year ended December 31, 2017 were \$615,455.

20. Fair Value Measurement

A. At December 31, 2017, the Company's Statutory Statements of Assets, Liabilities, Surplus and Other Funds had no financial assets and liabilities measured and reported at estimated fair value.

- B. The Company provides no other fair value information.
- C. Estimated Fair Value of All Financial Instruments

Information related to the aggregate fair value of financial instruments is shown below at:

	_				Decemb	er 3	31, 2017		
		Aggregate Fair Value	Admitted Value		Level 1		Level 2	Level 3	acticable ng Value)
Assets									
Bonds	\$	36,921,029	\$ 35,791,618	\$	5,352,516	\$	31,568,513	\$ _	\$ _
Cash, cash equivalents and short-term investments		698,339	698,339		698,339		_	_	_
Investment income due and accrued		370,932	370,932		_		370,932	_	_
Total assets	\$	37,990,300	\$ 36,860,889	\$	6,050,855	\$	31,939,445	\$ 	\$
				_					

_					Decemb	er 3	31, 2016			
			Admitted Value		Level 1		Level 2		Level 3	Not Practicable (Carrying Value)
\$	35,774,281	\$	35,342,440	\$	6,141,147	\$	29,633,134	\$	_	\$
	3,198,925		3,198,925		3,198,925		_		_	_
	343,000		343,000		_		343,000		_	_
\$	39,316,206	\$	38,884,365	\$	9,340,072	\$	29,976,134	\$		s —
		3,198,925	\$ 35,774,281 \$ 3,198,925 \$ 343,000	Fair Value Value \$ 35,774,281 \$ 35,342,440 \$ 3,198,925 3,198,925 343,000 343,000	Fair Value Value \$ 35,774,281 \$ 35,342,440 \$ 3,198,925 343,000 343,000	Aggregate Fair Value Admitted Value Level 1 \$ 35,774,281 \$ 35,342,440 \$ 6,141,147 \$ 3,198,925 3,198,925 3,198,925 343,000 343,000 —	Aggregate Fair Value Admitted Value Level 1 \$ 35,774,281 \$ 35,342,440 \$ 6,141,147 \$ 3,198,925 3 3,198,925 3,198,925 3,198,925 3 43,000 343,000 —	Fair Value Value Level 1 Level 2 \$ 35,774,281 \$ 35,342,440 \$ 6,141,147 \$ 29,633,134 \$ 3,198,925 3,198,925 3,198,925 — 343,000 343,000 — 343,000	Aggregate Fair Value Admitted Value Level 1 Level 2 \$ 35,774,281 \$ 35,342,440 \$ 6,141,147 \$ 29,633,134 \$ 3,198,925 \$ 3,198,925 3,198,925 3,198,925 — 343,000 \$ 343,000 343,000 — 343,000	Aggregate Fair Value Admitted Value Level 1 Level 2 Level 3 \$ 35,774,281 \$ 35,342,440 \$ 6,141,147 \$ 29,633,134 \$ — 3 3,198,925 3,198,925 — — 343,000 343,000 — 343,000 —

Assets and Liabilities

The methods and significant assumptions used to estimate the fair value of all financial instruments are presented below.

The Company defines fair value as the price that would be received to sell an asset or paid to transfer a liability (an exit price) in the principal or most advantageous market for the asset or liability in an orderly transaction between market participants on the measurement date. In most cases, the exit price and the transaction (or entry) price will be the same at initial recognition.

When developing estimated fair values, the Company considers two broad valuation techniques: (i) the market approach and (ii) the income approach. The Company determines the most appropriate valuation technique to use, given what is being measured and the availability of sufficient inputs, giving priority to observable inputs.

The Company categorizes its financial assets and liabilities into a three-level hierarchy, based on the significant input with the lowest level in their valuation. The input levels are as follows. Level 1 - Unadjusted quoted prices in active markets for identical assets or liabilities. The Company defines active markets based on average trading volume for common stock. The size of the bid/ask spread is used as an indicator of market activity for bonds. Level 2 - Quoted prices in markets that are not active or inputs that are observable either directly or indirectly. These inputs can include quoted prices for similar but not identical assets or liabilities other than quoted prices in Level 1, quoted prices in markets that are not active, or other significant inputs that are observable or can be derived principally from or corroborated by observable market data for substantially the full term of the assets or liabilities. Level 3 - Unobservable inputs that are supported by little or no market activity and are significant to the determination of estimated fair value of the assets and liabilities. Unobservable inputs reflect the reporting entity's own assumptions about the assumptions that market participants would use in pricing the asset or liability.

In general, investments classified within Level 3 use many of the same valuation techniques and inputs as described in the Level 2 discussions below. However, if key inputs are unobservable, or if the investments are less liquid and there is very limited trading activity, the investments are generally classified as Level 3. The use of independent non-binding broker quotations to value investments generally indicates there is a lack of liquidity or the general lack of transparency in the process to develop the valuation estimates generally causing these investments to be classified in Level 3.

Bonds, Cash, Cash Equivalents and Short-term Investments

When available, the estimated fair value for bonds, including loan-backed securities, cash equivalents and short-term investments, are based on quoted prices in active markets that are readily and regularly obtainable. Generally, these investments are classified in Level 1, are the most liquid of the Company's securities holdings and valuation of these securities does not involve management's judgment.

When quoted prices in active markets are not available, the determination of estimated fair value is based on market standard valuation methodologies, giving priority to observable inputs. The significant inputs to the market standard valuation methodologies for certain types of securities with reasonable levels of price transparency are inputs that are observable in the market or can be derived principally from or corroborated by observable market data. Generally, these investments are classified in Level 2.

When observable inputs are not available, the market standard valuation methodologies rely on inputs that are significant to the estimated fair value that are not observable in the market or cannot be derived principally from or corroborated by observable market data. These unobservable inputs can be based in large part on management's judgment or estimation, and cannot be supported by reference to market activity. Even though these inputs are unobservable, management believes they are consistent with what other market participants would use when pricing such securities and are considered appropriate given the circumstances. Generally, these investments are classified in Level 3.

The estimated fair value for cash approximates carrying value and is classified as Level 1 given the nature of cash.

The use of different methodologies, assumptions and inputs may have a material effect on the estimated fair values of the Company's securities holdings.

Investment Income Due and Accrued

Due to the short-term nature of investment income due and accrued, the Company believes there is minimal risk of material changes in interest rates or the credit of the issuer such that estimated fair value approximates carrying value. These amounts are generally classified as Level 2.

D. At December 31, 2017, the Company had no investments where it was not practicable to estimate fair value.

21. Other Items

A. Unusual or Infrequent Items

The Company did not have any unusual or infrequent items during 2017 and 2016.

B. Troubled Debt Restructuring

The Company did not have troubled debt restructuring during 2017 and 2016.

C. Other Disclosures

(1) Rounding and Truncating - Truncating has generally been used in the investment schedules and rounding (including forced rounding to add to relevant totals) has been used elsewhere in this statement.

The amounts in this statement pertain to the entire Company's business.

- (2) The Company contributed \$5,000 to the political action committee MetLife Political Participation Fund B as of December 31, 2017.
- (3) Supplement to Interrogatory No. 18: As part of a MetLife enterprise-wide Code of Conduct Certification, the Chief Compliance Officer is designated with the responsibility to oversee such disclosures. Following that review, a summary report is sent to the Chairman of the Board of Directors of MetLife.
- D. Business Interruption Insurance Recoveries

The Company did not have any business interruption insurance recoveries during 2017 and 2016.

E. State Transferable and Non-transferable Tax Credits

The Company did not have any state transferable and non-transferable tax credits during 2017 and 2016.

F. Subprime Mortgage Related Risk Exposure

The Company had no direct exposure through investments in subprime loans during 2017 and 2016.

G. Insurance-Linked Securities Contracts

The Company did not engage in any transactions involving insurance-linked securities during 2017 and 2016.

22. Events Subsequent

The Company has evaluated events subsequent to December 31, 2017 through February 23, 2018, which is the date these financial statements were available to be issued, and has determined there are no material subsequent events requiring adjustment to or disclosure in the financial statements.

The Company is not subject to the annual fee imposed under section 9010 of the Affordable Care Act.

23. Reinsurance

A. Unsecured Reinsurance Recoverables

The Company cedes 100% of its business to its parent, MPC (NAIC # 26298, Federal I.D. #13-2725441), as part of the 100% Restated Quota Share Reinsurance Agreement. Due to this agreement, the Company has unsecured aggregate recoverable losses, paid and unpaid including IBNR, loss adjustment expenses, unearned premiums and contingent commissions in the amount of \$15,299,036.

B. Reinsurance Recoverable in Dispute

The Company has no reinsurance recoverable in dispute during 2017 and 2016.

C. Reinsurance Assumed and Ceded

(1)	Assumed Ro			nce	Ceded Reinsurance				Net				
		mium serve		mission Juity		Premium Reserve		mission quity		Premium Reserve		mmission Equity	
		(1)		(2)		(3)		(4)		(5)		(6)	
a. Affiliates	\$	_	\$	_	\$	6,607,939	\$	_	\$	(6,607,939)	\$	_	
b. All Other		_		_		_		_		_		_	
c. Total	\$		\$		\$	6,607,939	\$		\$	(6,607,939)	\$		
d. Direct Une	arned Prem	ium Reser	ves:		\$	6,607,939							

(2) The additional or return commission, predicted on loss experience or on any other form of profit sharing arrangements in this annual statement as a result of existing contractual arrangements are accrued as follows:

		D	virect	Assı	umed	 Ceded	 Net
a.	Contingent Commission	\$	57,325	\$	_	\$ 57,325	\$ _
b.	Sliding Scale Adjustments		_		_	_	_
c.	Other Profit Commission Arrangements		_		_	_	_
d.	Total	\$	57,325	\$		\$ 57,325	\$

D. Uncollectible Reinsurance

The Company did not write off any uncollectible reinsurance during 2017 and 2016.

E. Commutation of Ceded Reinsurance

The Company did not commute any ceded reinsurance during 2017 and 2016.

F. Retroactive Reinsurance

The Company did not have any retroactive reinsurance during 2017 and 2016.

G. Reinsurance Accounted for as a Deposit

The Company did not have any reinsurance accounted for as a deposit during 2017 and 2016.

H. Transfer of Property and Casualty Run-off Agreements

The Company did not transfer any property and casualty run-off agreements during 2017 and 2016.

I. Certified Reinsurer Rating Downgraded or Status Subject to Revocation

The Company did not have any certified reinsurer's rating downgraded or status subject to revocation during 2017.

J. Reinsurance Agreements Qualifying for Reinsurer Aggregation

The Company did not have any reinsurance agreements qualifying for reinsurer aggregation during 2017.

24. Retrospectively Rated Contracts & Contracts Subject to Redetermination

The Company had no retrospectively rated contracts nor contracts subject to redetermination as of December 31, 2017. In addition, the Company has no paid or payable medical loss ratio rebates and is not subject to the risk sharing provision of the ACA.

25. Change in Incurred Losses and Loss Adjustment Expenses

- A. The Company had no change in incurred losses and no loss adjustment expenses in 2017 and 2016.
- B. In 2017, the Company had no significant change in methodologies or assumptions when the Company calculated the liability for unpaid losses and loss adjustment expenses.

26. Intercompany Pooling Arrangements

The Company did not participate in any intercompany pooling arrangements during 2017 and 2016.

Restated Quota Share Reinsurance Treaty

Effective January 1, 2001, MPC entered into a 100% Restated Quota Share Reinsurance Agreement with its subsidiary companies, MCAS, NAIC #40169, the Company, NAIC #39950, MDIR, NAIC #25321, MGPC, NAIC #34339, MLICT, NAIC #13938, and EFAC, NAIC #22926.

The Restated Quota Share Reinsurance Treaty provides that the subsidiary companies obligate themselves to cede, and MPC obligates itself to accept, a 100% interest in each of the subsidiaries' gross net liabilities and its premiums, losses, expenses, payment fees, dividends and direct agents balance.

In addition, the Restated Quota Share Reinsurance Agreement provides that EFAC's subsidiary companies, EPIC, NAIC #38067 and EPAC, NAIC #40649 are obligated to cede, and EFAC obligates itself to accept, a 100% interest in each of the subsidiaries' gross net liabilities and its premiums, losses, expenses, payment fees, dividends and direct agents balance.

All lines of business are subject to the reinsurance, except for the run-off of a book of reinsurance business transacted through the arrangement between TIG Insurance Company ("TIG"), successor by merger to Clearwater Insurance Company, formerly known as Odyssey Reinsurance Corporation and Skandia America Reinsurance Corporation) and MGPC.

The lead company, MPC, makes cessions to non-affiliated reinsurers subsequent to the cession of business from the affiliated members to the lead company, except for business transacted through the arrangement between TIG and MGPC.

Cessions to non-affiliated reinsurers of business subject to the reinsurance agreement are as follows:

Property Catastrophe Excess of Loss All Property Business including but not limited to Homeowners, Dwelling Fire,

Inland Marine, Small Commercial Property, and Personal and Small Commercial Automobile Physical Damage

Casualty Excess of Loss Personal Liability including Automobile, Homeowners and Personal Umbrella

Liability; Small Commercial Liability including Automobile and Business

Owners Liability

Property Per Risk Business classified by the Company as Personal Property and Small

Commercial Property

Mandatory Pools Business transacted through Massachusetts, New Hampshire, North Carolina

and South Carolina Automobile Facilities, various Mine Subsidence programs, Michigan Catastrophic Claims Association and Florida Hurricane Catastrophe

All members are party to reinsurance agreements with non-affiliated reinsurers covering business subject to the restated quota share reinsurance agreement. All members have a contractual right of direct recovery from the non-affiliated reinsurer.

There are no discrepancies between entries regarding reinsurance business on the assumed and ceded reinsurance schedules of the lead company and corresponding entries on the assumed and ceded reinsurance schedules of other quota share participants.

The lead company, MPC, discloses all reinsurance related to non-affiliated companies of reinsurance business and therefore, discloses the entire Provision for Reinsurance, Schedule F Part 5.

27. Structured Settlements

- A. The Company had no loss reserves eliminated by annuities, nor was the Company contingently liable for such amounts.
- The aggregate value of annuities due from any life insurer for which the Company has not obtained a release of liability from the claimant as a result of the purchase of an annuity does not equal or exceed 1% of policyholders' surplus.

The Company had no health care receivables during the years 2017, 2016 and 2015.

29. Participating Policies

The Company had no participating policies as of December 31, 2017 and 2016.

30. Premium Deficiency Reserves

As of December 31, 2017, the Company did not have any property/casualty contracts that would require premium deficiency reserves.

31. High Deductibles

The Company has recorded no reserve credit for high deductibles on unpaid claims, and has no amounts that have been billed and are recoverable.

32. Discounting of Liabilities for Unpaid Losses or Unpaid Loss Adjustment Expenses

The Company does not discount liabilities for unpaid losses or unpaid loss adjustment expenses.

33. Asbestos/Environmental Reserves

The Company is not exposed to asbestos and/or environmental claims.

34. Subscriber Savings Accounts

The Company is not a reciprocal insurance company.

35. Multiple Peril Crop Insurance

As of December 31, 2017, the Company did not have any multiple peril crop contracts.

36. Financial Guaranty Insurance

As of December 31, 2017, the Company did not have any financial guaranty contracts.

GENERAL INTERROGATORIES

PART 1 - COMMON INTERROGATORIES

GENERAL

1.1		orting entity a member of an Insurance Holding Company System consisting of tw	o or more af	filiated persons, one or more of which is an insure	er?	,	Yes [X	.] No[]
1.2	If yes, did official of similar to System R	the reporting entity register and file with its domiciliary State Insurance Commissi the state of domicile of the principal insurer in the Holding Company System, a register standards adopted by the National Association of Insurance Commissioners (egulatory Act and model regulations pertaining thereto, or is the reporting entity sally similar to those required by such Act and regulations?	gistration sta NAIC) in its I	tement providing disclosure substantially Model Insurance Holding Company	Yes [[X]	No [] N/A []
1.3	State reg	-						
2.1	reporting	•	es of incorpo	ration, or deed of settlement of the		,	Yes[]] No [X]
2.2	•	e of change:	hadaa aa da		_		0/04/0	040
3.1 3.2		of what date the latest financial examination of the reporting entity was made or is as of date that the latest financial examination report became available from eithe	Ū		_	1	2/31/20	016
O. <u>L</u>		should be the date of the examined balance sheet and not the date the report wa		1 0 7	_	1	2/31/20	016
3.3	the report	of what date the latest financial examination report became available to other state ing entity. This is the release date or completion date of the examination report a			_	0	1/11/20	018
3.4		lepartment or departments? and Insurance Division/Department of Business Regulation						
3.5	Have all f	inancial statement adjustments within the latest financial examination report been	accounted f	or in a subsequent financial				
2.0		t filed with departments?	٥ ملئني اد		Yes [-	No[]	
3.6 4.1		of the recommendations within the latest financial examination report been complie to period covered by this statement, did any agent, broker, sales representative, no		sales/service organization or any combination	Yes [.]	No[]	N/A [X]
+. 1	thereof ur	nder common control (other than salaried employees of the reporting entity) receives no 20 percent of any major line of business measured on direct premiums) of:						
	4.11	sales of new business?				,	Yes[]] No [X]
	4.12	renewals?				,	Yes[] No [X]
4.2		e period covered by this statement, did any sales/service organization owned in w redit or commissions for or control a substantial part (more than 20 percent of any						
	4.21	sales of new business?					Yes[
	4.22	renewals?		_			Yes[]	
5.1		eporting entity been a party to a merger or consolidation during the period covered	-		•		Yes[] No [X]
5.2		vide the name of entity, NAIC company code, and state of domicile (use two letter he merger or consolidation.	r state abbre	viation) for any entity that has ceased to exist as	a			
		1				2		3
						NAI Comp		State of
		Name of Entity				Cod		Domicile
	Not App					0		
.1 .2	by any go If yes, giv	eporting entity had any Certificates of Authority, licenses or registrations (including evernmental entity during the reporting period? e full information:	corporate re	egistration, if applicable) suspended or revoked			Yes[]] No [X]
	Not Appli		• • •					
'.1 '.2		foreign (non-United States) person or entity directly or indirectly control 10% or m	ore of the re	porting entity?			Yes[] No [X]
.2	If yes, 7.21	State the percentage of foreign control						0.0%
	7.22	State the nationality(s) of the foreign person(s) or entity(s); or if the entity is a mu	itual or recip	rocal, the nationality of its manager or				0.070
		attorney-in-fact and identify the type of entity(s) (e.g., individual, corporation, gov		anager or attorney-in-fact).				
		1 Nationality		2 Type of Entity				
		,		7. 7				
i.1 i.2		npany a subsidiary of a bank holding company regulated with the Federal Reserve se to 8.1 is yes, please identify the name of the bank holding company.	e Board?			,	Yes[] No[X]
,. _	птооронс	to to the you, proceed actuary the frame of the bank holding company.						
3.3		npany affiliated with one or more banks, thrifts or securities firms?				,	Yes [X] No[]
3.4	regulatory	conse to 8.3 is yes, please provide below the names and locations (city and state or services agency [i.e. the Federal Reserve Board (FRB), the Office of the Comptron (FDIC) and the Securities Exchange Commission (SEC)] and identify the affilia	oller of the C	currency (OCC), the Federal Deposit Insurance	cial			
	Jorporall	1	ilo o pinnary		3	4	5	6
		Affiliate Name				OCC	FDI	
	Brightho	puse Investment Advisers, LLC	Boston, M.					YES
	MetLife	Investment Advisors, LLC	Wilmington					YES
		Investors Distribution Company	New York,					YES
		buse Securities, LLC	Charlotte,					YES
		Investment Securities, LLC	Whippany Philadelph					YES YES
9.		Circle Partners, L. P. ne name and address of the independent certified public accountant or accounting					<u> </u>	ILO
10.1	Deloitte 8 Has the in	Touche, LLP 30 Rockefeller Plaza, New York, NY 10112-0015 Insurer been granted any exemptions to the prohibited non-audit services provided	by the certif	ied independent public accountant requirements				
10.2	as allowe	d in Section 7H of the Annual Financial Reporting Model Regulation (Model Audit conse to 10.1 is yes, provide information related to this exemption:				,	Yes[]] No[X]
10.3		nsurer been granted any exemptions related to other requirements of the Annual F tion 18A of the Model Regulation, or substantially similar state law or regulation?	Financial Re	porting Model Regulation as allowed		,	Yes[]] No[X]

GENERAL INTERROGATORIES

PART 1 - COMMON INTERROGATORIES

10.4	If the resp	ponse to 10.3 is yes, provide inform	nation related to this exemption:				
10.5	Has the r	eporting entity established an Aud	it Committee in compliance with the domiciliary state insu	urance laws?	Yes[X]	No []	N/A []
10.6	If the resp	conse to 10.5 is no or n/a, please					
	Not Appli						
11.	of the ind	ne name, address and affiliation (o ividual providing the statement of egawa, Vice President, 700 Quake		ant associated with an actuarial consulting firm)			
12.1		•	s of a real estate holding company or otherwise hold real	estate indirectly?		Yes[]	No [X]
	12.11	Name of real estate holding com	npany				
	12.12	Number of parcels involved					0
	12.13	Total book/adjusted carrying val	ue		\$		0
12.2	If yes, pro	ovide explanation					
13.	FOR UNI	TED STATES BRANCHES OF A	LIEN REPORTING ENTITIES ONLY:				
13.1	What cha	inges have been made during the	year in the United States manager or the United States to	rustees of the reporting entity?			
13.2	Does this	statement contain all husiness tra	insacted for the reporting entity through its United States	Branch on risks wherever located?		Yes[]	No[]
13.3			of the trust indentures during the year?	Dianon on risks wherever located:		Yes[]	No[]
13.4		, , ,	y or entry state approved the changes?		Yes[]	No []	N/A []
14.1			officer, principal financial officer, principal accounting offic	er or controller, or persons performing similar			
			a code of ethics, which includes the following standards?	, , ,		Yes [X]	No []
	` '		ding the ethical handling of actual or apparent conflicts of	·	s;		
	` '	•	erstandable disclosure in the periodic reports required to	be filed by the reporting entity;			
	` '		nmental laws, rules and regulations;	the eads; and			
	` '	Accountability for adherence to the	olations to an appropriate person or persons identified in	the code, and			
14.11	` '	ponse to 14.1 is no, please explain					
		onio to Tittiono, piodos oxpidin					
14.2	Has the o	code of ethics for senior managers	been amended?			Yes[]	No [X]
14.21	If the resp	oonse to 14.2 is yes, provide inforr	nation related to amendment(s).				
112	Have on	r provinciona of the eads of athios h	can unived for any of the analytical officers?			Van I 1	Na I V 1
14.3 14.31	,	provisions of the code of ethics by conse to 14.3 is yes, provide the n	een waived for any of the specified officers?			Yes[]	No [X]
14.31	ii tile resp	onise to 14.5 is yes, provide the h	ature or any warver(s).				
15.1	Is the rep	orting entity the beneficiary of a Le	etter of Credit that is unrelated to reinsurance where the is	ssuing or confirming bank is not on the SVO			
	Bank List					Yes[]	No [X]
15.2			American Bankers Association (ABA) Routing Number an stances in which the Letter of Credit is triggered.	d the name of the issuing or confirming bank of			
	the Letter	1	2	3		4	
	Ameri	can Bankers Association (ABA)		Circumstances That Can Trigger		·	
		Routing Number	Issuing or Confirming Bank Name	the Letter of Credit		Amount	
	0				\$		0
			BOARD OF DIRECTO	ORS			
16.	Is the pur	chase or sale of all investments of	the reporting entity passed upon either by the Board of I	Directors or a subordinator committee thereof?		Yes[X]	No []
17.	Does the	reporting entity keep a complete p	permanent record of the proceedings of its Board of Direct	ctors and all subordinate committees thereof?		Yes[X]	No []
18.			cedure for disclosure to its Board of Directors or trustees				
	of any of	its officers, directors, trustees or re	esponsible employees that is in conflict or is likely to confl	ict with the official duties of such person?		Yes[]	No [X]
			FINANCIAL				
19.	Has this s	statement been prepared using a b	pasis of accounting other than Statutory Accounting Princ	siples (e.g., Generally Accepted Accounting Principles)?		Yes []	No [X]
20.1	Total amo	ount loaned during the year (inclus	sive of Separate Accounts, exclusive of policy loans):				
	20.11	To directors or other officers			\$		0
	20.12	To stockholders not officers			\$		0
	20.13	Trustees, supreme or grand (Fra	aternal only)		\$		0
20.2			nd of year (inclusive of Separate Accounts, exclusive of po	olicy loans):			
	20.21	To directors or other officers			\$		0
	20.22	To stockholders not officers			\$		0
	20.23	Trustees, supreme or grand (Fra	**		\$		0
21.1		assets reported in this statement orting in the statement?	subject to a contractual obligation to transfer to another p	party without the liability for such obligation		Yes[]	No [X]
21.2	• .	ite the amount thereof at December	er 31 of the current year:			100[]	No [X]
	21.21	Rented from others	or or are current years		\$		0
	21.22	Borrowed from others			\$		0
	21.23	Leased from others			\$		0
	21.24	Other			\$	-	0
22.1			ssessments as described in the Annual Statement Instru	ctions other than quaranty fund or	·		
-		association assessments?	Section 2010	Green W. Errener		Yes[]	No [X]
22.2	If answer	is yes:					
	22.21	Amount paid as losses or risk ac	djustment		\$		0
	22.22	Amount paid as expenses			\$		0
	22.23	Other amounts paid			\$		0

GENERAL INTERROGATORIES

PART 1 - COMMON INTERROGATORIES

23.1	Does the	e reporting entity report any amounts due from paren	t, subsidiarie	es or affiliates on Page 2 of this stat	tement?			Yes[]	No [X]
23.2	If yes, in	dicate any amounts receivable from parent included	in the Page	2 amount:			\$		0
				INVESTMENT					
24.01		the stocks, bonds and other securities owned Decer ctual possession of the reporting entity on said date (o		urrent year, over which the reportin		sive control,		Yes[X]	No[]
24.02		re full and complete information, relating thereto:			,				
24.03	collatera	urity lending programs, provide a description of the pr Il is carried on or off-balance sheet (an alternative is t mpany does not have a security lending program.				ties, and whether			
24.04	Does the	e company's security lending program meet the requi	rements for	a conforming program as outlined i	in the Risk-Based	Capital Instructions	? Yes[]	No []	N/A [X]
24.05	If answe	er to 24.04 is yes, report amount of collateral for conf	orming prog	rams.			\$		0
24.06	If answe	er to 24.04 is no, report amount of collateral for other	programs				\$		0
24.07	Does yo	ur securities lending program require 102% (domesti	c securities)	and 105% (foreign securities) from	the counterparty	at the outset	Yes[]	No.1	N/A [X]
24.08		e reporting entity non-admit when the collateral receiv	ed from the	counternarty falls helow 100%?			Yes[]	No[] No[]	N/A [X]
24.09.	Does the	e reporting entity non-admit when the contact at recent e reporting entity or the reporting entity's securities le securities lending?		· •	ng Agreement (MS	SLA) to	Yes[]		N/A[X]
24.10	For the r	reporting entity's security lending program, state the a	amount of the	e following as of December 31 of the	ne current year:				
		Total fair value of reinvested collateral assets reporte					\$		0
		Total book adjusted/carrying value of reinvested coll			and 2:		\$		0
		Total payable for securities lending reported on the I					\$		0
25.1	of the re	by of the stocks, bonds or other assets of the reporting porting entity or has the reporting entity sold or transing s subject to Interrogatory 21.1 and 24.03.)						Yes[X]	No[]
25.2		ate the amount thereof at December 31 of the curren	t year:						
	25.21	Subject to repurchase agreements					\$		0
	25.22	Subject to reverse repurchase agreements					\$		0
	25.23	Subject to dollar repurchase agreements					\$		0
	25.24	Subject to reverse dollar repurchase agreements					\$		0
	25.25	Placed under option agreements					\$		0
	25.26	Letter stock or securities restricted as sale – excluding	ng FHLB Ca	apital Stock			\$		0
	25.27	FHLB Capital Stock					\$		0
	25.28	On deposit with states					\$	3,08	36,030
	25.29	On deposit with other regulatory bodies					\$		0
	25.30	Pledged as collateral – excluding collateral pledged	to an FHLB	,			\$		0
	25.31	Pledged as collateral to FHLB – including assets ba	icking fundir	ng agreements			\$		0
	25.32	Other					\$		0
25.3	For cate	gory (25.26) provide the following:							
		1 Nature of Restriction		Door	2 cription			3 Amount	
		Nature of Restriction		Desi	сприоп		\$	Amount	0
26.1	Does the	e reporting entity have any hedging transactions repo	rted on Sch	adula DR2			ĮΨ	Yes[]	No [X]
26.2	If yes, ha	as a comprehensive description of the hedging progra ach a description with this statement.			e?		Yes[]	No[]	N/A[X]
27.1	convertib	by preferred stocks or bonds owned as of December 3 ole into equity?		rent year mandatorily convertible ir	nto equity, or, at th	e option of the issue		Yes[]	No [X]
27.2	•	rate the amount thereof at December 31 of the current	,		h		<u>\$</u>		0
28.	offices, v	g items in Schedule E-Part 3-Special Deposits, real of yaults or safety deposit boxes, were all stocks, bonds I agreement with a qualified bank or trust company in al Functions, Custodial or Safekeeping Agreements of	and other so	ecurities, owned throughout the cur with Section 1, III - General Exam	rrent year held pur iination Considera	rsuant to a	g	Yes [X]	No []
	28.01	For agreements that comply with the requirements of	of the NAIC	Financial Condition Examiners Har	ndbook, complete	the following:	2		
		Name of Cus	todian(s)			Custodia	n's Address		
		JP Morgan Chase & Co			4 New York Plaz	a - 12th Floor, New	York, NY, 10004		
	28.02	For all agreements that do not comply with the required location and a complete explanation	irements of t	he NAIC Financial Condition Exam	niners Handbook,	provide the name,			
		1 Name(s)		2 Location(s)		Complete E	3 Explanation(s)		
	28.03 28.04	Have there been any changes, including name char If yes, give full and complete information relating the	•	custodian(s) identified in 28.01 duri	ing the current yea	ar?		Yes[]	No [X]
		1 Old Custodian		2 New Custodian		3 Date of Change	_	4 ason	

GENERAL INTERROGATORIES

PART 1 - COMMON INTERROGATORIES

Investment management – Identify all investment advisors, investment managers, broker/dealers, including individuals that have the authority 28.05 to make investment decisions on behalf of the reporting entity. For assets that are managed internally by employees of the reporting entity, note as such. ["...that have access to the investment accounts", "... handle securities"].

1 Name of Firm or Individual	2 Affiliation
Metropolitan Life Insurance Company	A

28.0597 For those firms/individuals listed in the table for Question 28.05, do any firms/individuals unaffiliated with the reporting entity (i.e. designated with a "U") manage more than 10% of the reporting entity's assets?

Yes[] No[X]

28.0598 For firms/individuals unaffiliated with the reporting entity (i.e. designated with a "U") listed in the table for Question 28.05, does the total assets under management aggregate to more than 50% of the reporting entity's assets?

Yes[] No[X]

For those firms or individuals listed in the table for 28.05 with an affiliation code of "A" (affiliated) or "U" (unaffiliated), provide the information 28.06

for the table below.

1	2	3	4	5
				Investment Management
Central Registration Depository Number	Name of Firm or Individual	Legal Entity Identifier (LEI)	Registered With	Agreement (IMA) Filed
4095	Metropolitan Life Insurance Company	549300H7EXFMRS487544	Not registered	DS

Does the reporting entity have any diversified mutual funds reported in Schedule D-Part 2 (diversified according to the Securities and 29 1 Exchange Commission (SEC) in the Investment Company Act of 1940 [Section 5 (b) (1)])?

Yes[] No[X]

29.2 If yes, complete the following schedule:

29.3

30.

31.2

1 CUSIP	2 Name of Mutual Fund	Book/Adju	3 usted Carrying Value
		\$	0
29.2999 TOTAL		\$	0

For each mutual fund listed in the table above, complete the following schedule:

1	2	3	4
		Amount of Mutual Fund's	
		Book/Adjusted Carrying	
Name of Mutual Fund	Name of Significant Holding	Value Attributable to the	
(from above table)	of the Mutual Fund	Holding	Date of Valuation
		\$ 0	

Provide the following information for all short-term and long-term bonds and all preferred stocks. Do not substitute amortized value or statement value for fair value

		1 Statement (Admitted) Value	2 Fair Value	3 ccess of Statement over Fair /alue (-), or Fair Value over Statement (+)
30.1	Bonds	\$ 36,291,598	\$ 37,421,015	\$ 1,129,417
30.2	Preferred Stocks	\$ 0	\$ 0	\$ 0
30.3	Totals	\$ 36,291,598	\$ 37,421,015	\$ 1,129,417

30.4 Describe the sources or methods utilized in determining the fair values:

Per Part 5, Section 1 of the Purposes and Procedures Manual of the NAIC Investment Analysis Office, Insurance companies can elect to not use prices provided by the NAIC. They can select any of 5 price sources, as defined in this section, and identify them in their appropriate schedule. MetLife and its affiliate insurance companies have chosen to not use market prices obtained from the NAIC. First an external quoted price is sought. In cases where an external quoted price is not available, the fair value is internally estimated using present value or valuation techniques. Factors considered in estimating fair value include: coupon rate, maturity, estimated duration, call provisions, sinking fund requirements, credit rating, industry sector and issuer curves, as well as quoted market prices of comparable securities.

31.1 Was the rate used to calculate fair value determined by a broker or custodian for any of the securities in Schedule D?

Yes[] No[X]

If the answer to 31.1 is yes, does the reporting entity have a copy of the broker's or custodian's pricing policy (hard copy or electronic copy) for all brokers or custodians used as a pricing source?

Yes [] No []

31.3 If the answer to 31.2 is no, describe the reporting entity's process for determining a reliable pricing source for purposes of

disclosure of fair value for Schedule D:

32.1 Have all the filing requirements of the Purposes and Procedures Manual of the NAIC Investment Analysis Office been followed? Yes [X] No []

32.2 If no, list exceptions:

33. By self-designating 5*GI securities, the reporting entity is certifying the following elements for each self-designation 5*GI security:

Documentation necessary to permit a full credit analysis of the security does not exist.

b. Issuer or obligor is current on all contracted interest and principal payments.

The insurer has an actual expectation of ultimate payment of all contracted interest and principal.

Has the reporting entity self-designated 5*GI securities? Yes[] No[X]

Annual Statement for the year 2017 of the Metropolitan General Insurance Company **GENERAL INTERROGATORIES**

PART 1 - COMMON INTERROGATORIES

OTHER

34.1	Amount of payments to trade associations, service organizations and statistical or rating bureaus, if any?	\$	0
34.2	List the name of the organization and the amount paid if any such payment represented 25% or more of the total payments to trade associations, service organizations and statistical or rating bureaus during the period covered by this statement.		
	1 Name	Amou	2 nt Paid
		\$	0
35.1	Amount of payments for legal expenses, if any?	\$	0
35.2	List the name of the firm and the amount paid if any such payment represented 25% or more of the total payments for legal expenses during the period covered by this statement.		
	1 Name	Amou	2 nt Paid
		\$	0
36.1	Amount of payments for expenditures in connection with matters before legislative bodies, officers or departments of government, if any?	<u>\$</u>	<u>0</u>
36.2	List the name of the firm and the amount paid if any such payment represented 25% or more of the total payment expenditures in connection with matters before legislative bodies, officers or departments of government during the period covered by this statement.		
	1 Name	Amou	2 nt Paid
		\$	0

GENERAL INTERROGATORIES

PART 2 - PROPERTY & CASUALTY INTERROGATORIES

1.1	Does t	he reporting entity have any direct Medicar	e Supplement Insurance in force?					Yes[]	No [X]
1.2	If yes,	indicate premium earned on U.S. business	only.				\$		0
1.3	What p	portion of Item (1.2) is not reported on the M	Medicare Supplement Insurance Ex	perience Exhibit?			\$		0
	1.31	Reason for excluding:					·		
1.4	Indicat	e amount of earned premium attributable to	Canadian and/or Other Alien not	included in Item (1.2	2) above.		\$		0
1.5	Indicat	e total incurred claims on all Medicare Sup	plement insurance.				\$		0
1.6	Individ	ual policies:							
	Most c	urrent three years:							
	1.61	Total premium earned					\$		0
	1.62	Total incurred claims					\$		0
	1.63	Number of covered lives					*		0
							-		
	-	rs prior to most current three years:					•		
	1.64	Total premium earned					\$		0
	1.65	Total incurred claims					\$		0
	1.66	Number of covered lives							0
1.7	Group	policies:							
	Most c	urrent three years:							
	1.71	Total premium earned					\$		0
	1.72	Total incurred claims					\$		0
	1.73	Number of covered lives					Ψ	-	0
							-		
	-	rs prior to most current three years:					•		
	1.74	Total premium earned					\$		0
	1.75	Total incurred claims					\$		0
	1.76	Number of covered lives							0
2.	Health	Test:							
			1		2				
			Current Yea	ar	Prior Yea	•			
	2.1	Premium Numerator	\$	0	\$	0			
	2.2	Premium Denominator	\$	0	\$	0			
	2.3	Premium Ratio (2.1/2.2)		0.0%		0.0%			
	2.4	Reserve Numerator	<u>c</u>	0	\$	0			
			Ψ		· ·				
	2.5	Reserve Denominator	\$	0	\$	0			
	2.6	Reserve Ratio (2.4/2.5)		0.0%		0.0%			
3.1		he reporting entity issue both participating a						Yes[]	No [X]
3.2	If yes,	state the amount of calendar year premium	s written on:						
	3.21	Participating policies					\$		0
	3.22	Non-participating policies					\$		0
4.	FOR M	MUTUAL REPORTING ENTITIES AND REC	CIPROCAL EXCHANGES ONLY:						
	4.1	Does the reporting entity issue assessab	ple policies?					Yes[]	No[]
	4.2	Does the reporting entity issue non-asse						Yes[]	No[]
	4.3	If assessable policies are issued, what is	•	y of the policyholde	re?			.00[]	0.0%
	4.4	•					<u> </u>		
_		Total amount of assessments paid or ord	dered to be paid during the year on	deposit notes of co	onungent premiums.		\$		0
5.		RECIPROCAL EXCHANGES ONLY:							
	5.1	Does the exchange appoint local agents	?					Yes[]	No[]
	5.2	If yes, is the commission paid:							
		5.21 Out of Attorney's-in-fact compe	nsation				Yes[]	No []	N/A []
		5.22 As a direct expense of the exch	nange				Yes[]	No []	N/A []
	5.3	What expenses of the exchange are not	paid out of the compensation of th	e Attorney-in-fact?					
	5.4	Has any Attorney-in-fact compensation,	contingent on fulfillment of certain of	conditions, been de	ferred?			Yes []	No []
	5.5	If yes, give full information:							
6.1		provision has this reporting entity made to p	rotect itself from an excessive loss	in the event of a ca	itastrophe under a workers	compensation			
		ct issued without limit of loss?							
		·	and a Color and the ball and the second		err de construent				
6.2		be the method used to estimate this reporti obable maximum loss, the locations of con-							
		re models), if any, used in the estimation pr		the external resour	roco (odori do constituing in	mo or computer			
	The C	ompany's evaluation of the hurricane peril	(property business only) is based						
		nce Research (AIR) computer models. Th							
	and RI States	MS computer models. The Company's large	gest Prodable Maximum Loss wou	iio result from a hui	rricane in the Northeast re	gion of the United			
62			oh ac aatactronhia raineuranaa ===	aram) to protect it	of from an avasacina lace	ricing from the time-			
6.3		provision has this reporting entity made (suc incentrations of insured exposures compris			en nom an excessive loss a	nsing from the types			
		ompany is protected from this loss through			reinsurance treaties.				
6.4		he reporting entity carry catastrophe reinsu	· · · · · ·			s estimated			
		ble maximum loss attributable to a single los		., <u></u>				Yes[X]	No []
6.5		lescribe any arrangements or mechanisms	employed by the reporting entity to	supplement its cat	astrophe reinsurance prog	ram or to hedge its			
	exposi	ure to unreinsured catastrophic loss:							

GENERAL INTERROGATORIES

PART 2 - PROPERTY & CASUALTY INTERROGATORIES

7.1	limit the	reporting entity reinsured any risk with any other entity under a quota share reinsurance contract that includes a provision that would reinsurer's losses below the stated quota share percentage (e.g., a deductible, a loss ratio corridor, a loss cap, an aggregate limit or illar provisions)?		Yes[]	No [X]
7.2	If yes, ir	ndicate the number of reinsurance contracts containing such provisions.			0
7.3	If yes, d	loes the amount of reinsurance credit taken reflect the reduction in quota share coverage caused by any applicable limiting provision(s)?		Yes[]	No []
8.1		s reporting entity reinsured any risk with any other entity and agreed to release such entity from liability, in whole or in part, from any loss y occur on this risk, or portion thereof, reinsured?		Yes[]	No [X]
8.2	If yes, g	give full information			
9.1	which d surplus than 5%	reporting entity ceded any risk under any reinsurance contract (or under multiple contracts with the same reinsurer or its affiliates) for uring the period covered by the statement: (i) it recorded a positive or negative underwriting result greater than 5% of prior year-end as regards policyholders or it reported calendar year written premium ceded or year-end loss and loss expense reserves ceded greater to of prior year-end surplus as regards policyholders; (ii) it accounted for that contract as reinsurance and not as a deposit; and (iii) the t(s) contain one or more of the following features or other features that would have similar results:			
	(a)	A contract term longer than two years and the contract is noncancellable by the reporting entity during the contract term;			
	(b)	A limited or conditional cancellation provision under which cancellation triggers an obligation by the reporting entity, or an affiliate of the reporting entity, to enter into a new reinsurance contract with the reinsurer, or an affiliate of the reinsurer;			
	(c) (d)	Aggregate stop loss reinsurance coverage; A unilateral right by either party (or both parties) to commute the reinsurance contract, whether conditional or not, except for such			
	(e)	provisions which are only triggered by a decline in the credit status of the other party; A provision permitting reporting of losses, or payment of losses, less frequently than on a quarterly basis (unless there is no activity			
	(f)	during the period); or Payment schedule, accumulating retentions from multiple years or any features inherently designed to delay timing of the reimbursement to the ceding entity?		Vac I 1	No IVI
9.2	with the result g and lose arrange more ur	reporting entity during the period covered by the statement ceded any risk under any reinsurance contract (or under multiple contracts as same reinsurer or its affiliates), for which, during the period covered by the statement, it recorded a positive or negative underwriting reater than 5% of prior year-end surplus as regards policyholders or it reported calendar year written premium ceded or year-end loss is expense reserves ceded greater than 5% of prior year-end surplus as regards policyholders; excluding cessions to approved pooling rements or to captive insurance companies that are directly or indirectly controlling, controlled by, or under common control with (i) one or naffiliated policyholders of the reporting entity, or (ii) an association of which one or more unaffiliated policyholders of the reporting entity mber where:		Yes []	No [X]
	(a)	The written premium ceded to the reinsurer by the reporting entity or its affiliates represents fifty percent (50%) or more of the entire direct and assumed premium written by the reinsurer based on its most recently available financial statement; or			
	(b)	Twenty-five percent (25%) or more of the written premium ceded to the reinsurer has been retroceded back to the reporting entity or its affiliates in a separate reinsurance contract.		Yes[]	No [X]
9.3	If yes to	9.1 or 9.2, please provide the following information in the Reinsurance Summary Supplemental Filing for General Interrogatory 9:			
	(a)	The aggregate financial statement impact gross of all such ceded reinsurance contracts on the balance sheet and statement of income;			
	(b)	A summary of the reinsurance contract terms and indicate whether it applies to the contracts meeting the criteria in 9.1 or 9.2; and			
9.4	ceded a	A brief discussion of management's principle objectives in entering into the reinsurance contract including the economic purpose to be achieve for transactions meeting the requirements of paragraph 31 of SSAP No. 62R, Property and Casualty Reinsurance, has the reporting entity any risk under any reinsurance contract (or multiple contracts with the same reinsurer or its affiliates) during the period covered by the all statement, and either:	d.		
	(a)	Accounted for that contract as reinsurance (either prospective or retroactive) under statutory accounting principles ("SAP") and as a deposit under generally accepted accounting principles ("GAAP"); or			
	(b)	Accounted for that contract as reinsurance under GAAP and as a deposit under SAP?		Yes[]	No [X]
9.5		9.4, explain in the Reinsurance Summary Supplemental Filing for General Interrogatory 9 (Section D) why the contract(s) is treated tly for GAAP and SAP.			
9.6	The rep (a)	orting entity is exempt from the Reinsurance Attestation Supplement under one or more of the following criteria: The entity does not utilize reinsurance; or,		Yes[]	No [X]
	(b)	The entity only engages in a 100% quota share contract with an affiliate and the affiliated or lead company has filed an attestation supplement; or		Yes[]	No [X]
	(c)	The entity has no external cessions and only participates in an intercompany pool and the affiliated or lead company has filed an attestation supplement.		Yes[]	No [X]
10.		porting entity has assumed risks from another entity, there should be charged on account of such reinsurances a reserve equal to that ne original entity would have been required to charge had it retained the risks. Has this been done?	Yes[]	No []	N/A [X]
11.1 11.2		reporting entity guaranteed policies issued by any other entity and now in force? give full information		Yes[]	No [X]
12.1	If the re	porting entity recorded accrued retrospective premiums on insurance contracts on Line 15.3 of the assets schedule, Page 2, state the of corresponding liabilities recorded for:			
	12.11	Unpaid losses	\$		0
	12.12	Unpaid underwriting expenses (including loss adjustment expenses)	\$		0
12.2	Of the a	amount on Line 15.3, Page 2, state the amount that is secured by letters of credit, collateral and other funds?	\$		0
12.3		porting entity underwrites commercial insurance risks, such as workers' compensation, are premium notes or promissory notes ed from its insureds covering unpaid premiums and/or unpaid losses?	Yes[]	No [X]	N/A []
12.4	If yes, p	provide the range of interest rates charged under such notes during the period covered by this statement:			
	12.41	From			0.0%
	12.42	То			0.0%
12.5	promiss	ers of credit or collateral and other funds received from insureds being utilized by the reporting entity to secure premium notes or sory notes taken by a reporting entity, or to secure any of the reporting entity's reported direct unpaid loss reserves, including losses under loss deductible features of commercial policies?		Yes[]	No [X]
12.6		tate the amount thereof at December 31 of current year:			
	12.61	Letters of Credit	\$		0
	12.62	Collateral and other funds	\$		0
13.1	Largest	net aggregate amount insured in any one risk (excluding workers' compensation):	\$	<u></u>	0

GENERAL INTERROGATORIES

PART 2 - PROPERTY & CASUALTY INTERROGATORIES

13.2		y reinsurance contract consider ement provision?	red in the calcula	ation of th	nis amoui	nt include an ago	greg	ate limit of recove	ry w	ithout also including	а		Yes[]	No [X]
13.3		e number of reinsurance contract or facultative obligatory contract					s, bu	t including facultat	tive p	orograms, automatic				2
14.1	Is the re	porting entity a cedant in a multi	iple cedant reins	surance o	contract?								Yes[]	No [X]
14.2	If yes, pl	ease describe the method of all	locating and rec	cording re	insuranc	e among the ced	dant	S:						
44.0	I£ 41			: :t 4	40							-2	V [1	No. 1
14.3 14.4		swer to 14.1 is yes, are the metl swer to 14.3 is no, are all the me				•			cea	ant reinsurance con	itracts	6?	Yes[]	No []
14.4		swer to 14.3 is no, are all the mi swer to 14.4 is no, please expla		u III 14.2	enurery (contained in wiit	uen a	agreements?					Yes[]	No[]
14.5	ii tile aii	swel to 14.4 is 110, please expla	III I.											
15.1	Has the	reporting entity guaranteed any	financed premi	ium acco	unts?								Yes[]	No [X]
15.2	If yes, gi	ive full information												
16.1	Does the	e reporting entity write any warra	anty husiness?										Yes []	No [X]
10.1		sclose the following information		following	types of	warranty covera	age.						103[]	NO[X]
	, 555, 4	50.000 a.o. 10.00gg	1		,,poo o.	2	.90.	3		4		5		
			Direct L Incur		Direct	Losses Unpaid		Direct Written Premium		Direct Premium Unearned		Direct Premium Earned		
	16.11	Home	\$	0	\$	0	\$	0	\$	0	\$	0		
	16.12	Products	\$	0	\$	0	\$	0	\$	0	\$	0		
	16.13	Automobile	\$	0	\$	0	\$	0	\$	0	\$	0		
	16.14	Other*	\$	0	\$	0	\$	0	\$	0	\$	0		
	* Disclo	ose type of coverage:												
17.1														
17.1	Does the	e reporting entity include amoun	its recoverable	on unauth	norized re	einsurance in Sc	hed	ule F-Part 3 that it	t exc	ludes from Schedule	e F-P	art 5.	Yes[]	No [X]
17.1	Incurred	e reporting entity include amoun but not reported losses on cont dule F-Part 5. Provide the follow	tracts in force pr	rior to Jul	y 1, 1984	, and not subsec					e F-P	art 5.	Yes[]	No [X]
17.1	Incurred	but not reported losses on cont	tracts in force pri ring information	rior to July for this ex	y 1, 1984 xemption	, and not subsect	quer	ntly renewed are e			e F-P	art 5. <u>\$</u>	Yes[]	No [X]
17.1	Incurred in Sched	but not reported losses on cont dule F-Part 5. Provide the follow	tracts in force pri ring information ed reinsurance i	rior to July for this ex	y 1, 1984 xemption	, and not subsect	quer	ntly renewed are e			e F-P		Yes[]	
17.1	Incurred in Scheo 17.11	but not reported losses on cont dule F-Part 5. Provide the follow Gross amount of unauthorize	tracts in force pr ring information ed reinsurance i atory 17.11	rior to July for this ex in Schedu	y 1, 1984 xemption ule F-Pari	, and not subsect: t 3 excluded from	quer	ntly renewed are e			e F-P		Yes []	0
17.1	Incurred in Scheo 17.11 17.12	but not reported losses on cont dule F-Part 5. Provide the follow Gross amount of unauthorize Unfunded portion of Interroga	tracts in force pring information ed reinsurance i atory 17.11 nent expenses p	rior to July for this ex in Schedu portion of	y 1, 1984 xemption ule F-Pari	, and not subsect: t 3 excluded from	quer	ntly renewed are e			e F-P		Yes[]	0 0
17.1	Incurred in Sched 17.11 17.12 17.13	but not reported losses on cont dule F-Part 5. Provide the follow Gross amount of unauthorize Unfunded portion of Interroga Paid losses and loss adjustm	tracts in force pi ring information ed reinsurance i atory 17.11 nent expenses p errogatory 17.11	rior to July for this ex in Schedu portion of	y 1, 1984 kemption lle F-Pari	, and not subsect: t 3 excluded from	quer	ntly renewed are e			e F-P		Yes[]	0 0
17.1	Incurred in Sched 17.11 17.12 17.13 17.14	but not reported losses on cont dule F-Part 5. Provide the follow Gross amount of unauthorize Unfunded portion of Interroga Paid losses and loss adjustm Case reserves portion of Inte	tracts in force pring information ed reinsurance i atory 17.11 nent expenses perrogatory 17.11 tion of Interroga	rior to July for this ex in Schedu portion of l atory 17.1	y 1, 1984 kemption lle F-Pari	, and not subsect: t 3 excluded from	quer	ntly renewed are e			e F-P		Yes[]	0 0 0
17.1	Incurred in Sched 17.11 17.12 17.13 17.14 17.15	but not reported losses on cont tule F-Part 5. Provide the follow Gross amount of unauthorize Unfunded portion of Interroga Paid losses and loss adjustm Case reserves portion of Inte Incurred but not reported por	tracts in force pring information ed reinsurance i atory 17.11 nent expenses perrogatory 17.11 tion of Interrogatory interrogato	rior to July for this exin Schedu portion of latory 17.1	y 1, 1984 xemption ule F-Pari Interroga	, and not subsect: t 3 excluded from	quer	ntly renewed are e			e F-P		Yes[]	0 0 0 0
17.1	Incurred in Scheo 17.11 17.12 17.13 17.14 17.15 17.16 17.17	but not reported losses on contitule F-Part 5. Provide the follow Gross amount of unauthorize Unfunded portion of Interrogation Paid losses and loss adjustm Case reserves portion of Inte Incurred but not reported por Unearned premium portion of or the state of the	tracts in force pring information ed reinsurance i atory 17.11 ment expenses perrogatory 17.11 tion of Interrogatory on of Interrogatory on of Interrogatory	rior to July for this exin Schedu portion of latory 17.1 ory 17.11	y 1, 1984 xemption ule F-Pari Interroga	, and not subsect t 3 excluded from atory 17.11	quer	ntly renewed are e	≥xem	pt from inclusion		\$ \$ \$ \$ \$ \$	Yes[]	0 0 0 0
17.1	Incurred in Scheo 17.11 17.12 17.13 17.14 17.15 17.16 17.17	but not reported losses on contitule F-Part 5. Provide the follow Gross amount of unauthorized Unfunded portion of Interrogate Paid losses and loss adjustm Case reserves portion of Intel Incurred but not reported por Unearned premium portion of Contingent commission portion.	tracts in force pring information ed reinsurance i atory 17.11 ment expenses perrogatory 17.11 tion of Interrogatory on of Interrogatother amounts i	rior to July for this exin Schedu portion of latory 17.1 17.11 ory 17.11 included i	y 1, 1984 kemption ile F-Pari Interroga 1	, and not subsect to a excluded from the story 17.11	quer m Sc	ntly renewed are echedule F-Part 5	≥xem	pt from inclusion		\$ \$ \$ \$ \$ \$	Yes[]	0 0 0 0
17.1	Incurred in Sched 17.11 17.12 17.13 17.14 17.15 17.16 17.17 Provide	but not reported losses on contitule F-Part 5. Provide the follow Gross amount of unauthorize Unfunded portion of Interroga Paid losses and loss adjustm Case reserves portion of Inte Incurred but not reported por Unearned premium portion of Contingent commission portithe following information for all of	tracts in force pring information ed reinsurance i atory 17.11 ment expenses perrogatory 17.11 tion of Interrogatory on of Interrogatory in the ramounts i ed reinsurance i	rior to July for this exin Schedu portion of latory 17.1 17.11 ory 17.11 included i	y 1, 1984 kemption ile F-Pari Interroga 1	, and not subsect to a excluded from the story 17.11	quer m Sc	ntly renewed are echedule F-Part 5	≥xem	pt from inclusion		\$ \$ \$ \$ \$ \$	Yes[]	0 0 0 0 0
17.1	Incurred in Scheol 17.11 17.12 17.13 17.14 17.15 17.16 17.17 Provide 17.18	but not reported losses on contitule F-Part 5. Provide the follow Gross amount of unauthorize Unfunded portion of Interroga Paid losses and loss adjustm Case reserves portion of Inte Incurred but not reported por Unearned premium portion o Contingent commission portithe following information for all o Gross amount of unauthorize	tracts in force pring information ed reinsurance i atory 17.11 ment expenses perrogatory 17.11 tion of Interrogatory on of Interrogatother amounts i ed reinsurance i atory 17.18	rior to July for this ex in Schedu portion of latory 17.1 17.11 ory 17.11 included in Schedu	y 1, 1984 kemption ule F-Pari Interroga 1 n Schedu ule F-Pari	e, and not subsect to a excluded from story 17.11 ule F-Part 3 and t 3 excluded from	quer m Sc	ntly renewed are echedule F-Part 5	≥xem	pt from inclusion		\$ \$ \$ \$ \$ \$	Yes[]	0 0 0 0 0 0
17.1	Incurred in Scheo 17.11 17.12 17.13 17.14 17.15 17.16 17.17 Provide 17.18 17.19	but not reported losses on contitule F-Part 5. Provide the follow Gross amount of unauthorize Unfunded portion of Interroga Paid losses and loss adjustm Case reserves portion of Inte Incurred but not reported por Unearned premium portion of Contingent commission portion the following information for all of Gross amount of unauthorize Unfunded portion of Interrogation	tracts in force pring information ed reinsurance i atory 17.11 ment expenses perrogatory 17.11 tion of Interrogatory on of Interrogatother amounts i ed reinsurance i atory 17.18 ment expenses per information of interrogatother amounts i ed reinsurance i atory 17.18 ment expenses p	rior to July for this exin Schedu portion of atory 17.11 ory 17.11 included in Schedu portion of	y 1, 1984 kemption ule F-Pari Interroga 1 n Schedu ule F-Pari	e, and not subsect to a excluded from story 17.11 ule F-Part 3 and t 3 excluded from	quer m Sc	ntly renewed are echedule F-Part 5	≥xem	pt from inclusion		\$ \$ \$ \$ \$ \$	Yes[]	0 0 0 0 0 0 0
17.1	Incurred in Scheot 17.11 17.12 17.13 17.14 17.15 17.16 17.17 Provide 17.18 17.19 17.20	but not reported losses on contitule F-Part 5. Provide the follow Gross amount of unauthorized Unfunded portion of Interrogate Paid losses and loss adjustmate Case reserves portion of Intel Incurred but not reported por Unearned premium portion of Contingent commission portion of the following information for all of Gross amount of unauthorized Unfunded portion of Interrogate Paid losses and loss adjustmates.	tracts in force pring information and reinsurance is atory 17.11 ment expenses perrogatory 17.11 tion of Interrogatory for on of Interrogatory amounts is addressed in the reinsurance is atory 17.18 ment expenses perrogatory 17.18 ment expenses perrogatory 17.18	rior to July for this ex in Schedu portion of latory 17.11 ory 17.11 included in schedu portion of	y 1, 1984 xemption ule F-Pari Interroga 1 n Schedu ule F-Pari	e, and not subsect to a excluded from story 17.11 ule F-Part 3 and t 3 excluded from	quer m Sc	ntly renewed are echedule F-Part 5	≥xem	pt from inclusion		\$ \$ \$ \$ \$ \$	Yes[]	0 0 0 0 0 0 0
17.1	Incurred in Sched in Scheding in Schedi	but not reported losses on contitule F-Part 5. Provide the follow Gross amount of unauthorize Unfunded portion of Interroga Paid losses and loss adjustm Case reserves portion of Inte Incurred but not reported por Unearned premium portion of Contingent commission portithe following information for all of Gross amount of unauthorize Unfunded portion of Interroga Paid losses and loss adjustm Case reserves portion of Inter	tracts in force pring information and reinsurance is atory 17.11 ment expenses perrogatory 17.11 tition of Interrogatory function of Interrogatory on of Interrogatory 17.18 ment expenses perrogatory 17.18 ment expenses perrogatory 17.18 ment expenses perrogatory 17.18	rior to July for this exin Schedu portion of atory 17.1 17.11 ory 17.11 included in schedu portion of atory 17.1	y 1, 1984 xemption ule F-Pari Interroga 1 n Schedu ule F-Pari	e, and not subsect to a excluded from story 17.11 ule F-Part 3 and t 3 excluded from	quer m Sc	ntly renewed are echedule F-Part 5	≥xem	pt from inclusion		\$ \$ \$ \$ \$ \$	Yes[]	0 0 0 0 0 0 0
17.1	Incurred in Sched 17.11 17.12 17.13 17.14 17.15 17.16 17.17 Provide 17.18 17.19 17.20 17.21 17.22	but not reported losses on contitule F-Part 5. Provide the follow Gross amount of unauthorize Unfunded portion of Interroga Paid losses and loss adjustm Case reserves portion of Inte Incurred but not reported por Unearned premium portion o Contingent commission portithe following information for all o Gross amount of unauthorize Unfunded portion of Interroga Paid losses and loss adjustm Case reserves portion of Inte Incurred but not reported por	tracts in force pring information and reinsurance is atory 17.11 ment expenses perrogatory 17.11 tion of Interrogatory fon of Interrogatother amounts is atory 17.18 ment expenses perrogatory 17.18 ment expenses perrogatory 17.18 tion of Interrogatory 17.18 ment expenses perrogatory 17.18 tion of Interrogatory	rior to July for this exin Schedu portion of atory 17.11 ory 17.11 included in Schedu portion of 3 atory 17.1 17.18	y 1, 1984 xemption ule F-Pari Interroga 1 n Schedu ule F-Pari	e, and not subsect to a excluded from story 17.11 ule F-Part 3 and t 3 excluded from	quer m Sc	ntly renewed are echedule F-Part 5	≥xem	pt from inclusion		\$ \$ \$ \$ \$ \$	Yes[]	0 0 0 0 0 0 0
18.1	Incurred in Sched 17.11 17.12 17.13 17.14 17.15 17.16 17.17 Provide 17.18 17.19 17.20 17.21 17.22 17.23 17.24 Do you a	but not reported losses on contitule F-Part 5. Provide the follow Gross amount of unauthorize Unfunded portion of Interroga Paid losses and loss adjustm Case reserves portion of Inte Incurred but not reported por Unearned premium portion of Contingent commission portithe following information for all of Gross amount of unauthorize Unfunded portion of Interroga Paid losses and loss adjustm Case reserves portion of Inte Incurred but not reported por Unearned premium portion of Contingent commission porticated as a custodian for health sav	tracts in force pring information and reinsurance is atory 17.11 ment expenses perrogatory 17.11 rition of Interrogatory for on of Interrogatory 17.18 ment expenses perrogatory 17.18 ment ex	rior to July for this exin Schedul portion of latery 17.11 and latery 17.11 included in Schedul portion of 3 autory 17.18 ory 17.18	y 1, 1984 xemption ule F-Pari Interroga 1 n Schedu ule F-Pari Interroga	t, and not subsect to a excluded from tory 17.11 ule F-Part 3 and t 3 excluded from tory 17.18	quer m Sc	ntly renewed are echedule F-Part 5	≥xem	pt from inclusion		\$ \$ \$ \$ \$ \$	Yes[]	0 0 0 0 0 0 0 0
18.1 18.2	Incurred in Sched 17.11 17.12 17.13 17.14 17.15 17.16 17.17 Provide 17.18 17.19 17.20 17.21 17.22 17.23 17.24 Do you a If yes, p	but not reported losses on contitule F-Part 5. Provide the follow Gross amount of unauthorize Unfunded portion of Interroga Paid losses and loss adjustm Case reserves portion of Inte Incurred but not reported por Unearned premium portion of Contingent commission portithe following information for all of Gross amount of unauthorize Unfunded portion of Interroga Paid losses and loss adjustm Case reserves portion of Inte Incurred but not reported por Unearned premium portion of Contingent commission porticated as a custodian for health savilease provide the amount of customs	tracts in force pring information and reinsurance is atory 17.11 ment expenses perrogatory 17.11 tition of Interrogatory function of Interrogatory 17.18 ment expenses perrogatory 17.18 ment	rior to July for this exim Schedul portion of latory 17.11 archaed in Schedul portion of latory 17.11 archaed in Schedul portion of latory 17.18 archaed in 17.18 archaed latory	y 1, 1984 xemption ule F-Pari Interroga 1 n Schedu ule F-Pari Interroga	t, and not subsect to a excluded from tory 17.11 ule F-Part 3 and t 3 excluded from tory 17.18	quer m Sc	ntly renewed are echedule F-Part 5	≥xem	pt from inclusion		\$ \$ \$ \$ \$ \$	Yes[]	0 0 0 0 0 0 0 0 0 0 0 0 0 0 0
18.1	Incurred in Sched 17.11 17.12 17.13 17.14 17.15 17.16 17.17 Provide 17.18 17.19 17.20 17.21 17.22 17.23 17.24 Do you a If yes, pl Do you a	but not reported losses on contitule F-Part 5. Provide the follow Gross amount of unauthorize Unfunded portion of Interroga Paid losses and loss adjustm Case reserves portion of Inte Incurred but not reported por Unearned premium portion of Contingent commission portithe following information for all of Gross amount of unauthorize Unfunded portion of Interroga Paid losses and loss adjustm Case reserves portion of Inte Incurred but not reported por Unearned premium portion of Contingent commission porticated as a custodian for health sav	tracts in force pring information and reinsurance is atory 17.11 ment expenses perrogatory 17.11 tition of Interrogatory for of Interrogatory 17.18 ment expenses perrogatory 17.18 ment expenses per perrogatory 17.18 ment expenses per perrogatory 17.18 ment expenses per perrogatory 17.18 ment expenses perrogatory 17.18 ment expenses per perrogatory 17.18 ment expenses per perrogatory 17.18 ment expenses perrogat	rior to July for this exim Schedul portion of latery 17.11 cory 17.11 included in Schedul portion of latery 17.18 cory 17	y 1, 1984 xemption ule F-Pari Interroga 1 n Schedu ule F-Pari Interroga 8	a, and not subsect: t 3 excluded from tory 17.11 ule F-Part 3 and t 3 excluded from tory 17.18	quer m Sc	ntly renewed are echedule F-Part 5	≥xem	pt from inclusion		\$ \$ \$ \$ \$ \$		0 0 0 0 0 0 0 0 0 0 0 0 0 0 0

Annual Statement for the year 2017 of the Metropolitan General Insurance Company **FIVE-YEAR HISTORICAL DATA**

Show amounts in whole dollars only, no cents; show percentages to one decimal place, i.e. 17.6.

		1	2	3	4	5
		2017	2016	2015	2014	2013
	Gross Premiums Written (Page 8, Part 1B, Cols. 1, 2 & 3)					
1.	Liability lines (Lines 11.1, 11.2, 16, 17.1, 17.2, 17.3, 18.1, 18.2, 19.1, 19.2 & 19.3, 19.4)	9,962,169	8,434,584	9,209,350		
2.	Property lines (Lines 1, 2, 9, 12, 21 & 26)			7,328,414	7,607,805	7,750,567
3.	Property and liability combined lines (Lines 3, 4, 5, 8, 22 & 27)			28,630		0
4.	All other lines (Lines 6, 10, 13, 14, 15, 23, 24, 28, 29, 30 & 34)			0		0
5.	Nonproportional reinsurance lines (Lines 31, 32 & 33)					
6.	Total (Line 35)	18,024,384	15,600,801	16,566,394	17,829,547	18,713,542
	Net Premiums Written (Page 8, Part 1B, Col. 6)					
7.	Liability lines (Lines 11.1, 11.2, 16, 17.1, 17.2, 17.3, 18.1, 18.2, 19.1, 19.2 & 19.3, 19.4)					0
8.	Property lines (Lines 1, 2, 9, 12, 21 & 26)	0	0	0		0
9.	Property and liability combined lines (Lines 3, 4, 5, 8, 22 & 27)	0	0	0		0
10.	All other lines (Lines 6, 10, 13, 14, 15, 23, 24, 28, 29, 30 & 34)	0	0	0		0
11.	Nonproportional reinsurance lines (Lines 31, 32 & 33)			0	0	0
12.	Total (Line 35)	0	0	0	0	0
	Statement of Income (Page 4)					
13.	Net underwriting gain (loss) (Line 8)	0	0	0	0	0
14.	Net investment gain (loss) (Line 11)	1,014,480	1,500,288	1,471,963	1,325,434	1,488,512
15.	Total other income (Line 15)	(2)	0	571	647	382
16.	Dividends to policyholders (Line 17)	0	0	571	646	250
17.	Federal and foreign income taxes incurred (Line 19)	203,987	194,978	344,408	185,666	176,688
	Net income (Line 20)					
	Balance Sheet Lines (Pages 2 and 3)					
19.	Total admitted assets excluding protected cell business (Page 2, Line 26, Col. 3)	42,400,494	43,390,957	42,125,694	47,962,187	39,778,983
20.	Premiums and considerations (Page 2, Col. 3):					
	20.1 In course of collection (Line 15.1)	401,900	241,756	230,458	260,893	304,724
	20.2 Deferred and not yet due (Line 15.2)					4,173,291
	20.3 Accrued retrospective premiums (Line 15.3)					
21.						
22.	Losses (Page 3, Line 1)			0		0
23.	Loss adjustment expenses (Page 3, Line 3)				0	0
24.	Unearned premiums (Page 3, Line 9)			0		0
25.	Capital paid up (Page 3, Lines 30 & 31)			3,000,000		3,000,000
26.	Surplus as regards policyholders (Page 3, Line 37)		38,595,352			34,919,488
	Cash Flow (Page 5)					,,,,,,,,
27	Net cash from operations (Line 11)	1 235 135	1 207 148	1 109 211	1 339 559	1 158 198
	Risk-Based Capital Analysis	,,	,,,	,		,,
28	Total adjusted capital	36 710 707	38 595 352	37 284 587	36 083 223	34 919 488
	Authorized control level risk-based capital		200,342			
	Percentage Distribution of Cash, Cash Equivalents and Invested Assets	201,000	200,0			200,000
	(Page 2, Col. 3) (Item divided by Page 2, Line 12, Col. 3) x 100.0					
30.	Bonds (Line 1)	98.1	91.6	94 7	78.7	94.2
31.	Stocks (Lines 2.1 & 2.2)					
32.	Mortgage loans on real estate (Lines 3.1 & 3.2)					
33.	Real estate (Lines 4.1, 4.2 & 4.3)					
34.	Cash, cash equivalents and short-term investments (Line 5)					
35.	Contract loans (Line 6)					
36.	Derivatives (Line 7)					
37.	Other invested assets (Line 8)					
38	Receivables for securities (Line 9)					0.0
39.	Securities lending reinvested collateral assets (Line 10)					
40.	Aggregate write-ins for invested assets (Line 10)					
	Cash, cash equivalents and invested assets (Line 11)					
41.		100.0	100.0	100.0	100.0	100.0
40	Investments in Parent, Subsidiaries and Affiliates Affiliated bonds (Sch. D, Summary, Line 12, Col. 1)	_	4	^	_	_
42.	Affiliated professed stocks (Coh. D. Commerce Line 49, Col. 4)		0	0		
43.	Affiliated preferred stocks (Sch. D, Summary, Line 18, Col. 1)					
44.		0	0	0	0	0
45.	Affiliated short-term investments	_	2	^	_	_
	(subtotals included in Schedule DA, Verification, Column 5, Line 10)					
46.	Affiliated mortgage loans on real estate					
47.	All other affiliated					
48.	Total of above lines 42 to 47					
49.	Total investment in parent included in Lines 42 to 47 above	0	0	0	<u> </u>	<u> 0</u>
50.	Percentage of investments in parent, subsidiaries and affiliates to surplus			_	_	
	as regards policyholders (Line 48 above divided by Page 3, Col. 1, Line 37 x 100.0)	0.0	0.0	0.0	0.0	0.0

Annual Statement for the year 2017 of the Metropolitan General Insurance Company **FIVE-YEAR HISTORICAL DATA**

(Continued)

	(Contin	iueu)		_		
		1	2	3	4	5
		2017	2016	2015	2014	2013
	Capital and Surplus Accounts (Page 4)					
51.	Net unrealized capital gains (losses) (Line 24)	0	0	0	0	0
52.	Dividends to stockholders (Line 35)	(3,000,000)	0	0	0	0
53.	Change in surplus as regards policyholders for the year (Line 38)	(1,884,645)	1,310,765	1,201,363	1,163,736	1,461,876
	Gross Losses Paid (Page 9, Part 2, Cols. 1 & 2)					
54.	Liability lines (Lines 11.1, 11.2, 16, 17.1, 17.2, 17.3, 18.1, 18.2, 19.1, 19.2 & 19.3, 19.4)	6,077,424	6,041,723	7,539,270	6,715,257	9,238,564
55.	Property lines (Lines 1, 2, 9, 12, 21 & 26)	4,475,244	3,997,963	3,854,912	3,847,408	3,782,737
56.	Property and liability combined lines (Lines 3, 4, 5, 8, 22 & 27)					
57.	All other lines (Lines 6, 10, 13, 14, 15, 23, 24, 28, 29, 30 & 34)					
58.	Nonproportional reinsurance lines (Lines 31, 32 & 33)	0	0	0	0	0
59.	Total (Line 35)	10,570,758	10,039,686	11,394,182	10,562,665	13,021,301
	Net Losses Paid (Page 9, Part 2, Col. 4)					
60.	Liability lines (Lines 11.1, 11.2, 16, 17.1, 17.2, 17.3, 18.1, 18.2, 19.1, 19.2 & 19.3, 19.4)	0	0	0	0	0
61.	Property lines (Lines 1, 2, 9, 12, 21 & 26)					
62.	Property and liability combined lines (Lines 3, 4, 5, 8, 22 & 27)					
63.	All other lines (Lines 6, 10, 13, 14, 15, 23, 24, 28, 29, 30 & 34)	0	0	0	0	0
64.	Nonproportional reinsurance lines (Lines 31, 32 & 33)					
65.	Total (Line 35)	0	0	0	0	0
	Operating Percentages (Page 4) (Item divided by Page 4, Line 1) x 100.0					
66.	Premiums earned (Line 1)	100.0	100.0	100.0	100.0	100.0
67.	Losses incurred (Line 2)	0.0	0.0	0.0	0.0	0.0
68.	Loss expenses incurred (Line 3)	0.0	0.0	0.0	0.0	0.0
69.	Other underwriting expenses incurred (Line 4)	0.0	0.0	0.0	0.0	0.0
70.	Net underwriting gain (loss) (Line 8)	0.0	0.0	0.0	0.0	0.0
	Other Percentages					
71.	Other underwriting expenses to net premiums written (Page 4, Lines 4 + 5 - 15 divided by Page 8, Part 1B, Col. 6, Line 35 x 100.0)	0.0	0.0	0.0	0.0	0.0
72.	Losses and loss expenses incurred to premiums earned (Page 4, Lines 2 + 3 divided by Page 4, Line 1 x 100.0)	0.0	0.0	0.0	0.0	0.0
73.	Net premiums written to policyholders' surplus (Page 8, Part 1B, Col. 6, Line 35, divided by Page 3, Line 37, Col. 1 x 100.0)	0.0	0.0	0.0	0.0	0.0
	One Year Loss Development (\$000 omitted)					
74.	Development in estimated losses and loss expenses incurred prior to current year (Schedule P, Part 2-Summary, Line 12, Col. 11)	0	0	0	0	0
75.	Percent of development of losses and loss expenses incurred to policyholders' surplus of prior year-end (Line 74 above divided by Page 4, Line 21, Col. 1 x 100)					
	Two Year Loss Development (\$000 omitted)					
76.	Development in estimated losses and loss expenses incurred 2 years before the current year and prior year (Schedule P, Part 2-Summary, Line 12, Col. 12)	0	0	0	0	0
77.	Percent of development of losses and loss expenses incurred to reported policyholders' surplus of second prior-year end (Line 76 above divided by Page 4, Line 21, Col. 2 x 100.0)					
	Line to above divided by rage 4, Line 21, OOI. 2 x 100.0)	J	U.U	U.U	JU.U	J

If a party to a merger, have the two most recent years of this exhibit been restated due to a merger in compliance with the disclosure requirements of SSAP No. 3, Accounting Changes and Correction of Errors? If no, please explain:

Yes [] No []

SCHEDULE P - ANALYSIS OF LOSSES AND LOSS EXPENSES

SCHEDULE P - PART 1 - SUMMARY

(\$000 Omitted)

	F	Premiums Earne	d		•	Loss and	Loss Expense	Payments				12
Years in Which	1	2	3			Defense	and Cost	Adjusting	and Other	10	11	Number
Premiums				Loss Pa	ayments	Containmer	nt Payments	Payn	nents			of
Were				4	5	6	7	8	9	Salvage	Total	Claims
Earned and	Direct			Direct		Direct		Direct		and	Net Paid	Reported-
Losses Were	and		Net	and		and		and		Subrogation	(Cols. 4 - 5 +	Direct and
Incurred	Assumed	Ceded	(Cols. 1 - 2)	Assumed	Ceded	Assumed	Ceded	Assumed	Ceded	Received	6 - 7 + 8 - 9)	Assumed
1. Prior	XXX	XXX	XXX	(13)	(13)	10	10	0	0	0	0	XXX
2. 2008	43,141	43,141	0	24,267	24,267	986	986	451	451	0	0	XXX
3. 2009	35,348	35,348	0	18,544	18,544	562	562	294	294	0	0	XXX
4. 2010	27,653	27,653	0	14,317	14,317	434	434	231	231	0	0	XXX
5. 2011	22,770	22,770	0	14,402	14,402	421	421	191	191	0	0	XXX
6. 2012	20,232	20,232	0	11,348	11,348	178	178	140	140	0	0	XXX
7. 2013	18,764	18,764	0	11,208	11,208	132	132	140	140	0	0	XXX
8. 2014	17,839	17,839	0	10,340	10,340	200	200	168	168	0	0	XXX
9. 2015	16,818	16,818	0	9,417	9,417	114	114	108	108	0	0	XXX
10. 2016	15,796	15,796	0	9,252	9,252	47	47	93	93	0	0	XXX
11. 2017	17,258	17,258	0	7,646	7,646	14	14	85	85	0	0	XXX
12. Totals	XXX	XXX	XXX	130,728	130,728	3,098	3,098	1,902	1,902	0	0	XXX

										Adjustina	and Other	23	24	25
			Losses	Unpaid		Defer	nse and Cost (Containment U	Inpaid		paid		Total	
		Case	Basis	Bulk +	- IBNR	Case	Basis	Bulk +	- IBNR	21	22		Net	Number of
		13	14	15	16	17	18	19	20			Salvage	Losses	Claims
		Direct		Direct		Direct		Direct		Direct		and	and	Outstanding-
		and		and		and		and		and		Subrogation	Expenses	Direct and
		Assumed	Ceded	Assumed	Ceded	Assumed	Ceded	Assumed	Ceded	Assumed	Ceded	Anticipated	Unpaid	Assumed
1.	Prior	620	620	281	281	126	126	57	57	75	75	0	0	XXX
2.	2008	9	9	0	0	0	0	0	0	0	0	0	0	XXX
3.	2009	10	10	1	1	1	1	0	0	0	0	0	0	XXX
4.	2010	2	2	0	0	0	0	0	0	0	0	0	0	XXX
5.	2011	0	0	11	11	0	0	1	1	1	1	0	0	XXX
6.	2012	10	10	13	13	2	2	2	2	2	2	0	0	XXX
7.	2013	95	95	32	32	11	11	4	4	6	6	0	0	XXX
8.	2014	411	411	96	96	38	38	11	11	17	17	0	0	XXX
9.	2015	402	402	94	94	37	37	10	10	16	16	0	0	XXX
10	2016	1,382	1,382	358	358	121	121	34	34	53	53	0	0	XXX
11	2017	3,536	3,536	486	486	233	233	95	95	161	161	0	0	XXX
12	Totals	6,475	6,475	1,374	1,374	570	570	215	215	331	331	0	0	XXX

			Total Losses and			Loss Expense P			abular count	34		nce Sheet ter Discount
		26	27	28	29	30	31	32	33	Inter-Company	35	36
		Direct			Direct					Pooling		Loss
		and			and				Loss	Participation	Losses	Expenses
		Assumed	Ceded	Net	Assumed	Ceded	Net	Loss	Expense	Percentage	Unpaid	Unpaid
1.	Prior	XXX	XXX	XXX	XXX	XXX	XXX	0	0	XXX	0	0
2.	2008.	25,713	25,713	0	59.6	59.6	0.0	0	0	0.00	0	0
3.	2009.	19,413	19,413	0	54.9	54.9	0.0	0	0	0.00	0	0
4.	2010.	14,984	14,984	0	54.2	54.2	0.0	0	0	0.00	0	0
5.	2011.	15,026	15,026	0	66.0	66.0	0.0	0	0	0.00	0	0
6.	2012.	11,695	11,695	0	57.8	57.8	0.0	0	0	0.00	0	0
7.	2013.	11,628	11,628	0	62.0	62.0	0.0	0	0	0.00	0	0
8.	2014.	11,282	11,282	0	63.2	63.2	0.0	0	0	0.00	0	0
9.	2015.	10,198	10,198	0	60.6	60.6	0.0	0	0	0.00	0	0
10	2016.	11,341	11,341	0	71.8	71.8	0.0	0	0	0.00	0	0
11	2017.	12,256	12,256	0	71.0	71.0	0.0	0	0	0.00	0	0
12	Totals	XXX	XXX	XXX	XXX	XXX	XXX	0	0	XXX	0	0

Note: Parts 2 and 4 are gross of all discounting, including tabular discounting. Part 1 is gross of only nontabular discounting, which is reported in Columns 32 and 33 of Part 1. The tabular discount, if any, is reported in the Notes to Financial Statements, which will reconcile Part 1 with Parts 2 and 4.

SCHEDULE P - PART 2 - SUMMARY

			Incurre	ed Net Losses a	and Defense an	d Cost Containr	ment Expenses	Reported at Ye	ar End (\$000 o	mitted)		DEVELO	PMENT
		1	2	3	4	5	6	7	8	9	10	11	12
Loss	ears in Which ses Were	2000	2000	2042	2044	2012	2042	2014	2045	2040	2017	One	Two
In	curred	2008	2009	2010	2011	2012	2013	2014	2015	2016	2017	Year	Year
1.	Prior	0	0	0	0	0	0	0	0	0	0	0	0
2.	2008	0	0	0	0	0	0	0	0	0	0	0	0
3.	2009	XXX	0	0	0	0	0	0	0	0	0	0	0
4.	2010	XXX	XXX	0	0		L()		0	0	0	0	0
5.	2011	XXX	XXX	XXX	0	0			0	0	0	0	0
6.	2012	XXX	XXX	XXX	XXX	0	0	0	0	0	0	0	0
7.	2013	XXX	XXX	XXX	XXX	XXX	0	0	0	0	0	0	0
8.	2014	XXX	XXX	XXX	XXX	XXX	XXX	0	0	0	0	0	0
9.	2015	XXX	XXX	XXX	XXX	XXX	XXX	XXX	0	0	0	0	0
10.	2016	XXX	XXX	XXX	XXX	XXX	XXX	XXX	XXX	0	0	0	XXX
11.	2017	XXX	XXX	XXX	XXX	XXX	XXX	XXX	XXX	XXX	0	XXX	XXX
											12. Totals	0	0

SCHEDULE P - PART 3 - SUMMARY

					COLLED	OLLI	- I VIVI	3 - 301					
			Cumulativ	e Paid Net Loss	ses and Defense	e and Cost Con	tainment Expen	ses Reported a	it Year End (\$0	00 omitted)		11	12
		1	2	3	4	5	6	7	8	9	10		Number of
												Number of	Claims
	Years in											Claims	Closed
	Which											Closed With	Without
Lo	sses Were											Loss	Loss
	Incurred	2008	2009	2010	2011	2012	2013	2014	2015	2016	2017	Payment	Payment
1	Prior	000	0	0	0	0	0	0	0	0	0	XXX	XXX
2	2008	0	0	0	0	0	0	0	0	0	0	XXX	XXX
3	2009	XXX	0	0	0	0			0	0	0	XXX	XXX
4	2010	XXX	XXX	0	0	0			0	0	0	XXX	XXX
5	2011	XXX	XXX	XXX	0	0	0	0	0	0	0	XXX	XXX
6	2012	XXX	XXX	XXX	XXX	0	0	0	0	0	0	XXX	XXX
7	2013	XXX	XXX	XXX	XXX	XXX	0	0	0	0	0	XXX	XXX
8	2014	XXX	XXX	XXX	XXX	XXX	XXX	0	0	0	0	XXX	XXX
9	2015	XXX	XXX	XXX	XXX	XXX	XXX	XXX	0	0	0	XXX	XXX
10	. 2016	XXX	XXX	XXX	XXX	XXX	XXX	XXX	XXX	0	0	XXX	XXX
11	. 2017	XXX	XXX	XXX	XXX	XXX	XXX	XXX	XXX	XXX	0	XXX	XXX

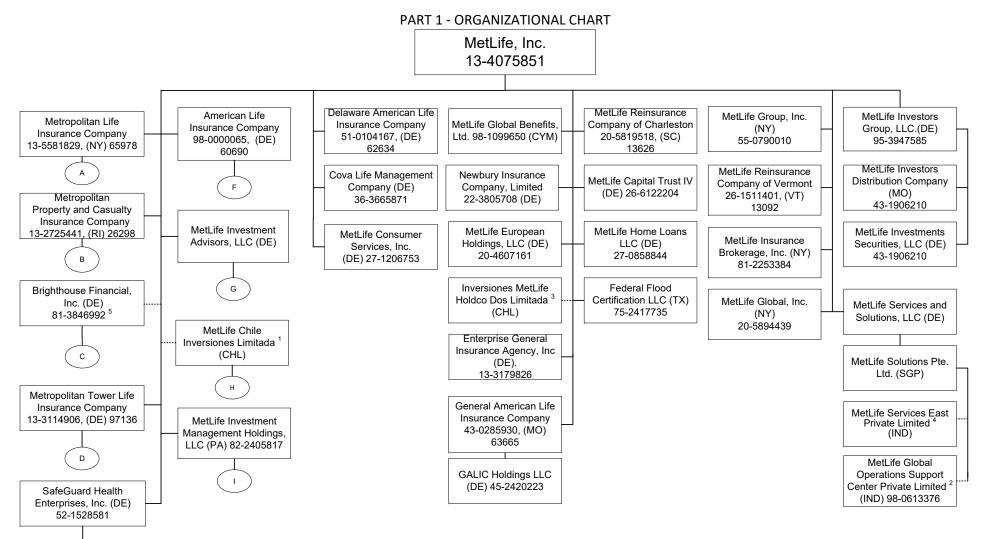
SCHEDULE P - PART 4 - SUMMARY

			ЭСПЕ	DULEP	- PARI 4	4 - 20 IVIIV	IAKI			
		Bulk and	IBNR Reserves	on Net Losses and	Defense and Cos	st Containment Exp	penses Reported a	at Year End (\$000	omitted)	
	1	2	3	4	5	6	7	8	9	10
Years in Which Losses Were	2008	2009	2010	2011	2012	2013	2014	2015	2016	2017
Incurred	2000	2009	2010	2011	2012	2013	2014	2015	2010	2017
1. Prior	0	0	0	0	0	0	0	0	0	0
2. 2008	0	0	0	0	0	0	0	0	0	0
3. 2009	XXX	0	0			0	0	0	0	0
4. 2010	XXX	XXX	0	N	UN	0	0	0	0	0
5. 2011	XXX	XXX	XXX	0	0	0	0	0	0	0
6. 2012	XXX	XXX	XXX	XXX	0	0	0	0	0	0
7. 2013	XXX	XXX	XXX	XXX	XXX	0	0	0	0	0
8. 2014	XXX	XXX	XXX	XXX	XXX	XXX	0	0	0	0
9. 2015	XXX	XXX	XXX	XXX	XXX	XXX	XXX	0	0	0
10. 2016	XXX	XXX	XXX	XXX	XXX	XXX	XXX	XXX	0	0
11. 2017	XXX	XXX	XXX	XXX	XXX	XXX	XXX	XXX	XXX	0

Annual Statement for the year 2017 of the Metropolitan General Insurance Company SCHEDULE T - EXHIBIT OF PREMIUMS WRITTEN

		1		ncluding Policy and ess Return Premiums	States and 7 4 Dividends Paid	5	6	7	8 Finance and	9 Direct Premiums
	States, Etc.	Active Status	and Premiums on 2 Direct Premiums Written	Policies Not Taken 3 Direct Premiums Earned	or Credited to Policyholders on Direct Business	Direct Losses Paid (Deducting Salvage)	Direct Losses Incurred	Direct Losses Unpaid	Service Charges not Included in Premiums	Written for Federal Pur- chasing Groups (Incl. in Col. 2)
1.	AlabamaAL	L	172,001	179,368	0	218,570	188,843	75,568	350	0
2.	AlaskaAK	N	0	0	0	0	0	0	0	0
3.	ArizonaAZ	L	265,212	254,677	0	189,671	272,700	93,855	210	0
4.	ArkansasAR		0	0	0	0	0	0	0	C
5.	CaliforniaCA		0	0	0	0	0	0	0	0
6.	ColoradoCO	L	193,897	166,713	0	109,349	116,963	30,835	2,155	0
7.	ConnecticutCT	L	57,606	60,376	0	47,619 0	30,241	19,235	671	
8.	DelawareDE		0	0	0		0	0	0	
9.	District of ColumbiaDC	L	0	0	0	0	0	0	0	0
10.		L	3,355,785	3,425,623	481	2,432,233	2,377,579	1,232,354	3,045	
11.	GeorgiaGA		325,841	332,422	0	137,171	215,795	152,772	1,312	
12.	HawaiiHl	N		0	0	0	6.706	50.068		
13. 14.	IdahoID	IL	9,443	9,673	0	15,934	135,837	23,142	0 -0-	
14. 15.		L	33,621	35,614	0	27,989	(2,634)	723	2,785	
15. 16.	IndianaIN		0	0	0	0	0	0	0	
17.	KansasKS		7,560	7.680	0	0	(6)	495	0	
17.		L	223,430	157.528	0	59,658	70.349	10,436	0	
16. 19.		L	223,430	157,528	0	35,024	70,349	50.404	2.681	
19. 20.	LouisianaLA MaineME		0	0	0	1.796	1.471	00		
20. 21.	MarylandMD		1.104	61	0	0	8	8	0	
21. 22.	MassachusettsMA		1,104	0	0	0	0	0	0	
23.	MichiganMI		0	0	0	4.649	27.398	416,238	0	(
24.	MinnesotaMN		24.186	25.338	0	1.363	7.289	6.787	345	
25.	MississippiMS		0	0	0	(500)	(666)	62	0	
26.	MissouriMO		124.435	110.785	0	59,643	105,680	63.550	116	
27.	MontanaMT		17.007	18.086	0	32,130	(29,513)	1.011	224	
28.	NebraskaNE		18.529	16.819	0	1.006	1.997	1.152	292	
29.	NevadaNV		0	0	0	0	0	0	0	0
30.	New HampshireNH	1	9,150,480	9,004,658	196	4,963,713	5,318,765	3,798,889	33,250	0
31.	New JerseyNJ	I	245.974	251.986	0	49.898	124.573	74.960	780	0
32.	New MexicoNM		0	0	0	0	0	0	0	0
33.	New YorkNY	L	6.781	9.754	0	170,120	27,858	111.741	106	0
34.	North CarolinaNC	L	0	0	0	0	0	0	0	0
35.	North DakotaND		0	0	0	0	(1)	0	0	0
36.	OhioOH		68.038	72.525	0	40,450	19,054	2.670	797	0
37.	OklahomaOK		0	0	0	0	0	0	0	0
38.	OregonOR		77.801	68.208	0	7.622	16.642	10.074	477	
39.	PennsylvaniaPA	L	0	0	0	0	29,636	439,027	0	
40.	Rhode IslandRI		106	832	0	(2,803)	(4,047)	810	15	C
41.	South CarolinaSC	L	2,004,305	1,469,812	0	843,111	1,309,045	498,190	0	
42.	South DakotaSD		0	0	0	0	0	0	0	
43.	TennesseeTN		32,337	32,343	0	(629)	(1,100)	2,751	266	
44.	TexasTX		1,033,444	1,042,049	0	851,779	885,789	554,606	8,592	C
45.	UtahUT		40,274	41,865	0	3,656	4,627	2,499	372	
46.	VermontVT		0	0	0	0	0	0	0	
47.	VirginiaVA		183,601	103,158	0	43,857	82,226	63,627	(2,896)	0
48.	WashingtonWA		53,003	55,931	0	31,883	73,609	50,199	0	
49.	West VirginiaWV		0	0	0	0	0	0	0	
50.	WisconsinWI		13,358	14,037	0	32,438	(8,356)	795	233	
51.	WyomingWY		4,153	3,015	0	0	40	283	75	
52.	American SamoaAS		0	0	0	0	0	0	0	
53.	GuamGU	N	0	0	0	0	0	0	0	0
54.	Puerto RicoPR		0	0	0	0	0	0	0	
55.	US Virgin IslandsVI		0	0	0	0	0	0	0	0
56.	Northern Mariana IslandsMP		0	0	0	0	0	0	0	0
57.	CanadaCAN		0	0	0	0	0	0	0	0
58.	Aggregate Other AlienOT		0	0	0	0	0	0	0	C
59.	Totals	(a)46	18,024,384	17,257,642	677	10,570,760	11,474,876	7,848,931	56,864	0
				DETA	ILS OF WRITE-IN					
		XXX	0	0	0	0	0	0	0	0
58002.		XXX	0	0	0	0	0	0	0	0
58003.		XXX	0	0	0	0	0	0	0	0
58998.	Summary of remaining write-ins for		_	_	_	_	_	_	_	_
E0000	Line 58 from overflow page Totals (Lines 58001 thru 58003+	XXX	0	0	0	0	0	0	0	
50999	Line 58998) (Line 58 above)	XXX	0	0	0	0	0	0	0	(
/I \ I	Line 58998) (Line 58 above) Licensed or Chartered - License									

Insert the number of D and L responses except for Canada and Other Alien.



^{1 72.35109659%} is owned by MetLife, Inc., 24.8823628% by American Life Insurance Company, 2.76654057% is owned by Inversiones MetLife Holdco Dos Limitada and 0.00000004% is owned by Natiloportem Holdings, LLC.

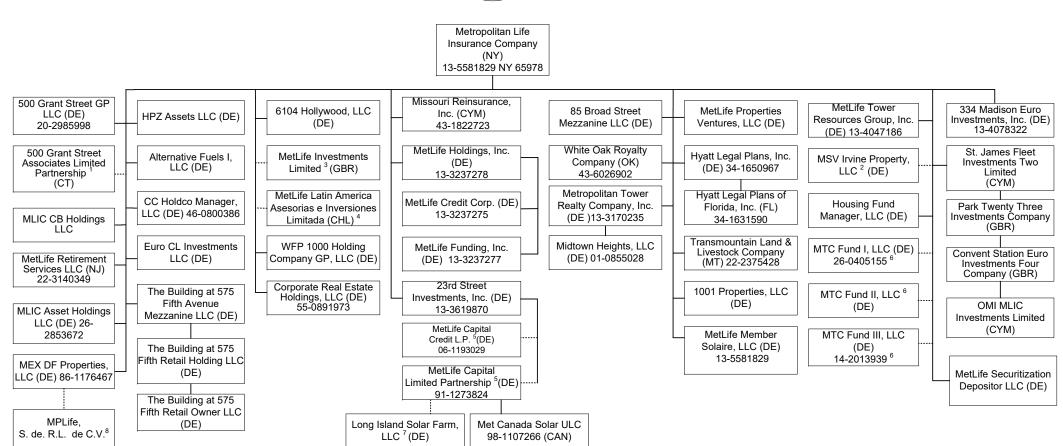
^{2 99.99999%} is owned by MetLife Solutions Pte. Ltd. and 0.00001% is owned by Natiloportem Holdings, LLC.

^{3 99.99946%} of Inversiones MetLife Holdco Dos Limitada is owned by MetLife, Inc., 0.000535% is owned by MetLife International Holdings, LLC. and 0.0000054% is owned by Natiloportem Holdings, LLC.

^{4 99.99%} of MetLife Services East Private Limited is owned by MetLife Solutions Pte. Ltd and .01% is owned by Natiloportem Holdings, LLC.

⁵ On August 4, 2017, MetLife, Inc. ("MET") distributed approximately 80.8% of the shares of Brighthouse Financial, Inc.'s ("BHF") common stock to MET's common shareholders. As a result, MET's ownership of the BHF shares of common stock decreased to approximately 19.2%. MET granted BHF an irrevocable proxy to vote all of its remaining shares of BHF's common stock in proportion to the votes of BHF's other common shareholders. Consequently MET does not have any voting power over any BHF shares that it still owns. Nevertheless, for the BHF subsidiary insurance companies domiciled in Delaware and New York (Brighthouse Life Insurance Company and Brighthouse Life Insurance Company of NY, respectively) BHF and its affiliates (including these insurance companies) are deemed to be affiliates of MET by their domiciliary state insurance regulators. Accordingly, BHF and its affiliates continue to appear on the MET organizational chart.





^{1 99%} of 500 Grant Street Associates Limited Partnership is held by Metropolitan Life Insurance Company and 1% by 500 Grant Street GP LLC.

^{2 4%} of MSV Irvine Property, LLC is owned by Metropolitan Tower Realty Company, Inc. and 96% is owned by Metropolitan Life Insurance Company.

^{23&}lt;sup>rd</sup> Street Investments, Inc. holds one share of MetLife Investments Limited.

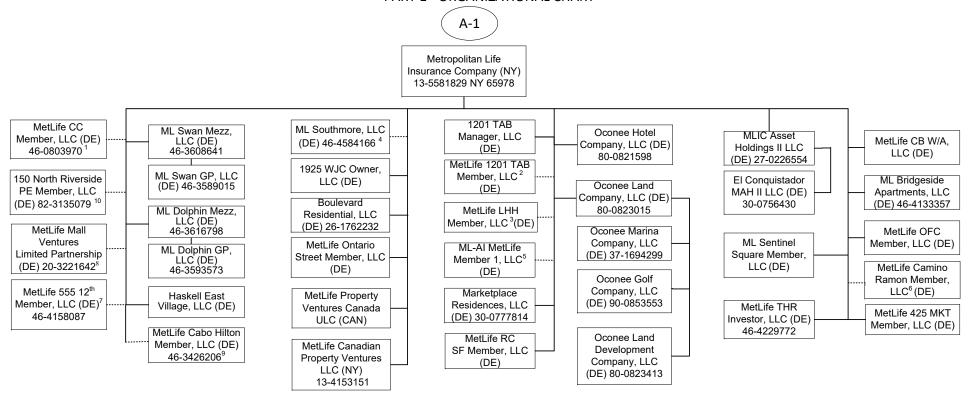
^{4 23}rd Street Investments, Inc. holds .01% of MetLife Latin American Asesorias e Inversiones Limitada.

^{5 1%} General Partnership interest is held by 23rd Street Investment, Inc. and 99% Limited Partnership interest is held by Metropolitan Life Insurance Company.

⁶ Housing Fund Manager, LLC is the managing member and the remaining interests are held by a third party member.

^{7 9.61%} membership interest is held by Brighthouse Renewables Holding, LLC and 90.39% membership interest is held by LISF Solar Trust in which MetLife Capital Limited Partnership has a 100% beneficial interest.

^{8 99%} of MPLife, S. de. R.L. de C.V. is owned by MEX DF Properties, LLC and .01% is owned by Euro CL Investments, LLC



^{95.122%} of MetLife CC Member, LLC is held by Metropolitan Life Insurance Company and 4.878% by General American Life Insurance Company.

^{96.9%} of MetLife 1201 TAB Member, LLC is owned by Metropolitan Life Insurance Company and 3.10% is owned by Metropolitan Property and Casualty Insurance Company.

^{3 99%} of MetLife LHH Member, LLC is owned by Metropolitan Life Insurance Company and 1% by General American Life Insurance Company.

^{99%} of ML Southmore, LLC is owned by Metropolitan Life Insurance Company and 1% by General American Life Insurance Company.

^{95.199%} of the membership interest is owned by Metropolitan Life Insurance Company and 4.801% by Metropolitan Property and Casualty Insurance Company.

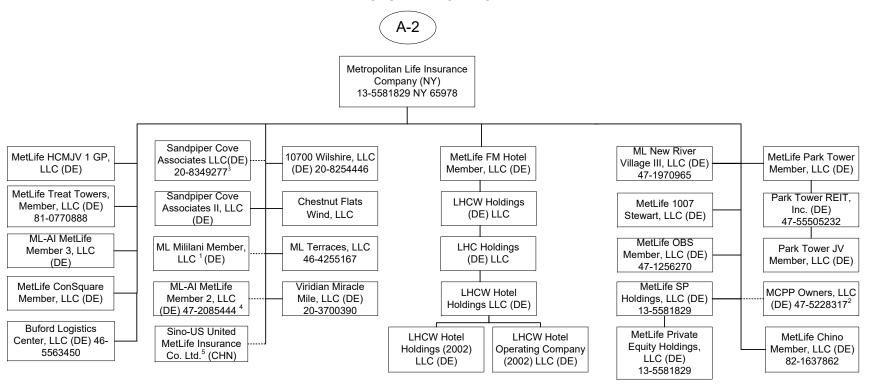
^{6 99%} of MetLife Camino Ramon Member, LLC is owned by Metropolitan Life Insurance Company and 1% by General American Life Insurance Company.

^{7 94.6%} of MetLife 555 12th Member, LLC is owned by Metropolitan Life Insurance Company and 5.4% is owned by General American Life Insurance Company

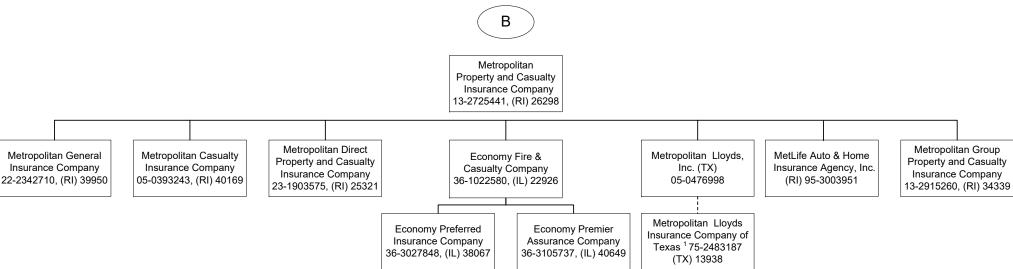
^{8 99%} LP interest of MetLife Mall Ventures Limited Partnership is owned by Metropolitan Life Insurance Company and 1% GP interest is owned by Metropolitan Tower Realty Company, Inc.

^{83.1%} of MetLife Cabo Hilton Member, LLC is owned by Metropolitan Life Insurance Company and 16.9% by General American Life Insurance Company.

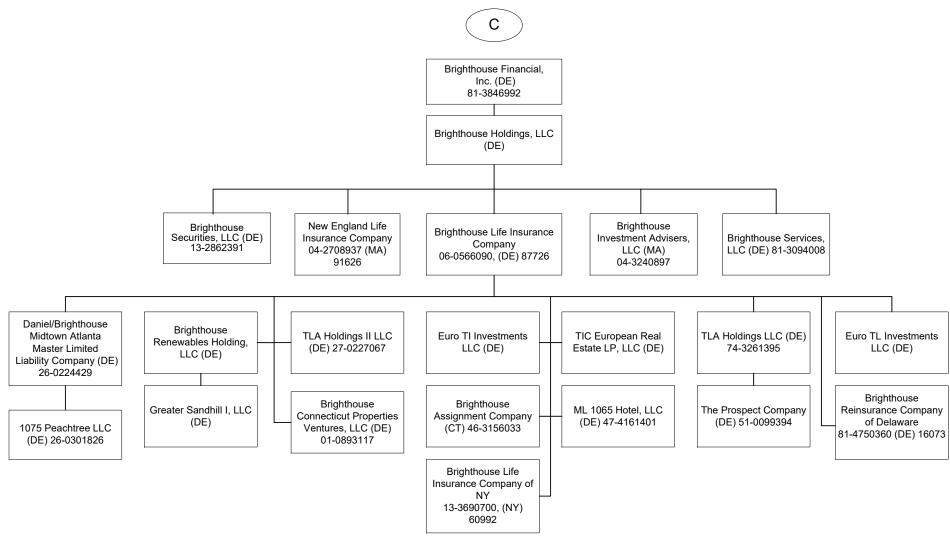
^{10 81.45%} of 150 North Riverside PE Member, LLC is owned by Metropolitan Life Insurance Company, 13.32% is owned by General American Life Insurance Company and 5.23% is owned by Metropolitan Tower Life Insurance Company.

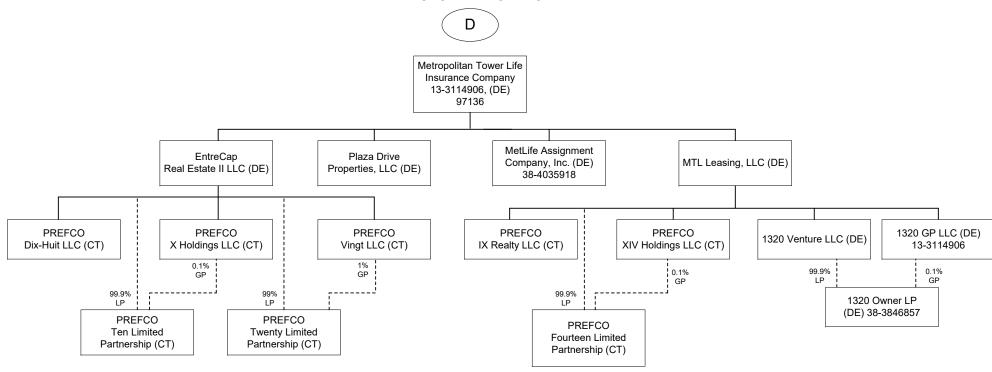


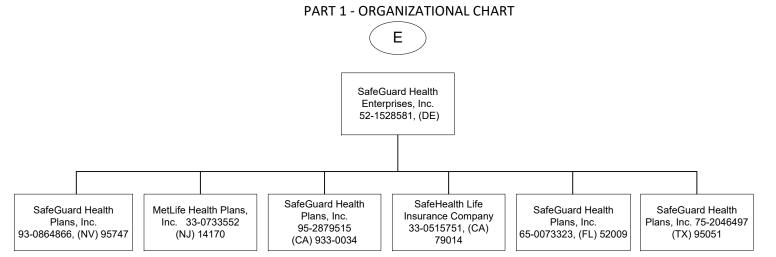
- 1 95% of ML Mililani Member, LLC is owned by Metropolitan Life Insurance Company and 5% is owned by General American Life Insurance Company.
- 2 84.503% of MCPP Owners, LLC is owned by Metropolitan Life Insurance Company, 0.603% by General American Life Insurance Company, 1.616% by Metropolitan Tower Life Insurance Company, 13.278% by MTL Leasing, LLC.
- 3 90.59% of the membership interest is owned by Metropolitan Life Insurance Company and 9.41% of the membership interest is owned by Metropolitan Tower Realty Company, Inc.
- 4 98.97% of ML-Al MetLife Member 2, LLC is owned by Metropolitan Life Insurance Company and 1.03% by General American Life Insurance Company.
- 50% of Sino-US United MetLife Insurance Co. Ltd. is owned by Metropolitan Life Insurance Company and 50% is owned by a third party

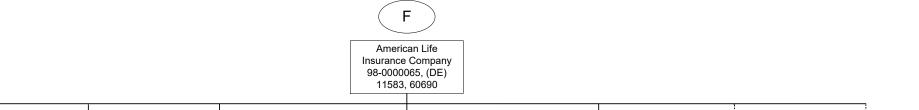


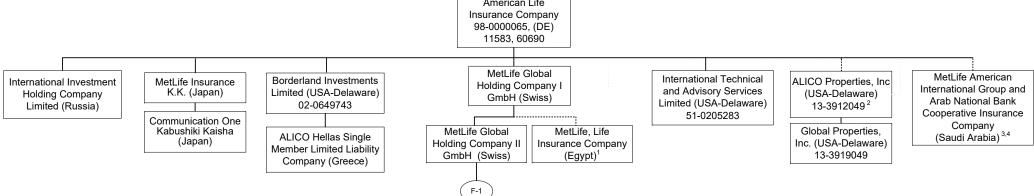
¹ Metropolitan Lloyds Insurance Company of Texas, an affiliated association, provides automobile, homeowner and related insurance for the Texas market. It is an association of individuals designated as underwriters. Metropolitan Lloyds, Inc., a subsidiary of Metropolitan Property and Casualty Insurance Company, serves as the attorney-in-fact and manages the association.









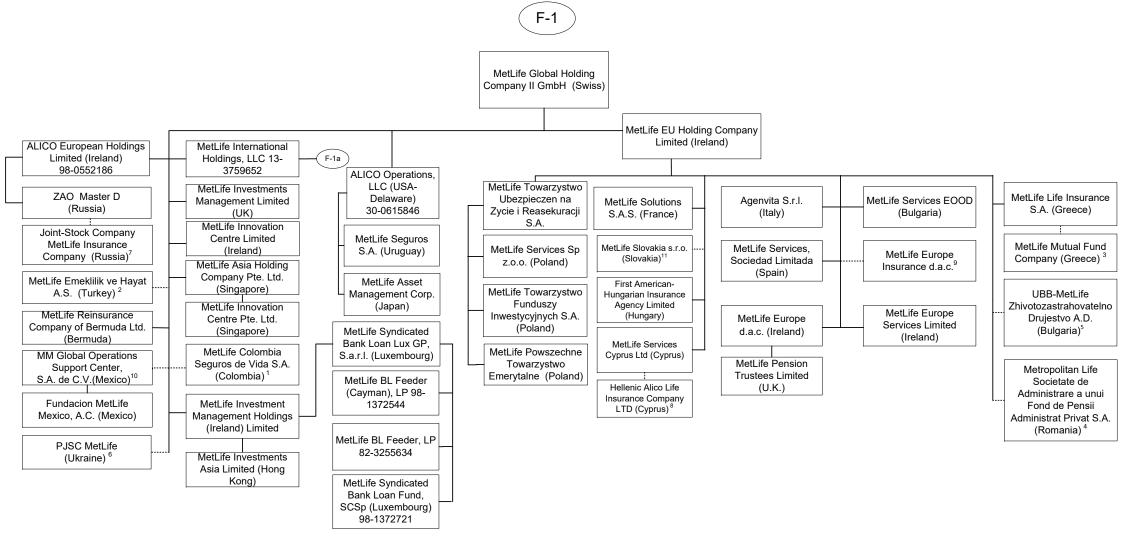


^{1 84.125%} of MetLife, Life Insurance Company (Egypt) is owned by MetLife Global Holding Company I GmbH and the remaining interest by

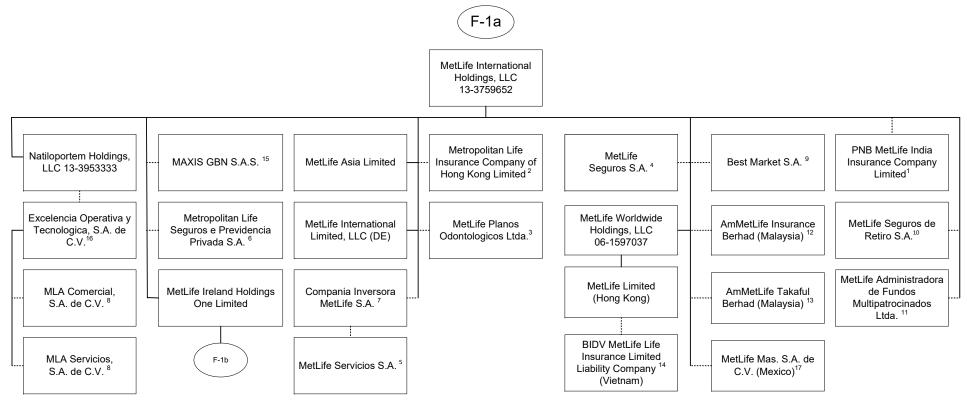
^{2 51%} of ALICO Properties, Inc. is owned by American Life Insurance Company and the remaining interest by third parties.

The Delaware Department of Insurance approved a disclaimer of affiliation and therefore, this company is not considered an affiliate under Delaware Law.

^{4 30%} of MetLife American International Group and Arab National Bank Cooperative Insurance Company is owned by American Life Insurance Company and the remaining interest by third parties.

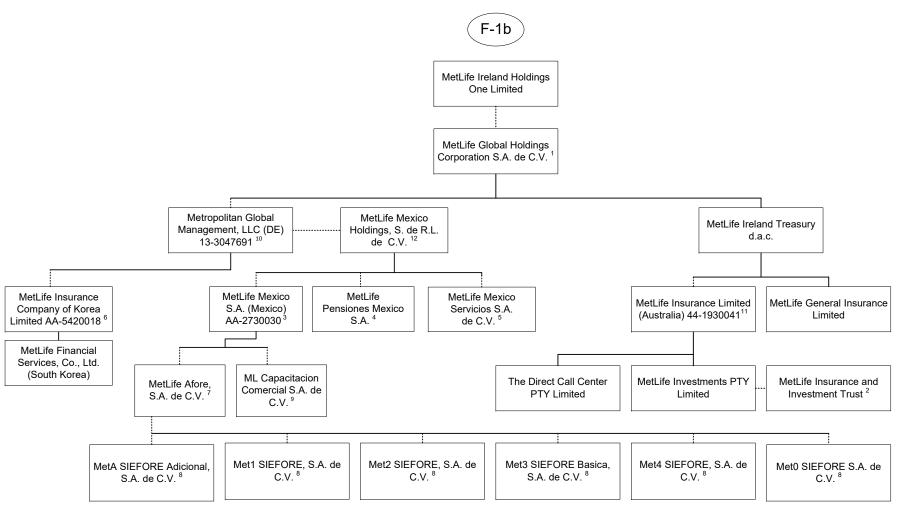


- 1 89.999965974777145% of MetLife Colombia Seguros de Vida S.A. is owned by MetLife Global Holding Company II GmbH, 10.0000311579287926% is owned by MetLife Global Holding Company I GmbH. International Technical and Advisory Services Limited, Borderland Investments Limited and Natiloportem Holdings, LLC each own 0.000000955764687%.
- 2 99.98% of MetLife Emeklilik ve Hayat A.S. is owned by MetLife Global Holding Company II GmbH (Swiss) and the remaining by third parties.
- 3 90% of MetLife Mutual Fund Company is owned by MetLife Life Insurance S.A. and the remaining interest by a third party.
- 4 99.9836% of Metropolitan Life Societate de Administrare a uni Fond de Pensii Administrat Privat S.A. is owned by MetLife EU Holding Company Limited and 0.0164% by MetLife Services Sp z.o.o.
- 5 40% of UBB-MetLife Zhivotozastrahovatelno Drujestvo AD is owned by MetLife EU Holding Company Limited and the remaining by third parties
- 6 99.9988% of PJSC MetLife is owned by MetLife Global Holding Company II GmbH, .0006% is owned by International Technical and Advisory Services Limited and the remaining .0006% is owned by Borderland Investments Limited.
- 7 51% of Joint-Stock Company MetLife Insurance Company is owned by ZAO Master D and 49% is owned by MetLife Global Holding Company II GmbH.
- 8 27.5% of Hellenic Alico Life Insurance Company Ltd. is owned by MetLife Services Cyprus Ltd. (Cyprus) and the remaining by a third party.
- 9 93% MetLife Europe Insurance d.a.c. is held by MetLife EU Holding Company Limited and the remaining 7% is held by American Life Insurance Company.
- 10 99.999509% of MM Global Operations Support Center S.A. de C.V. (Mexico) is held by MetLife Global Holding Company II GmbH (Swiss) and 0.000491% is held by MetLife Global Holding Company I GmbH (Swiss).
- 11 99.956% of MetLife Slovakia s.r.o. (Slovakia) is owned by MetLife EU Holding Company Limited and 0.044% is owned by ITAS.



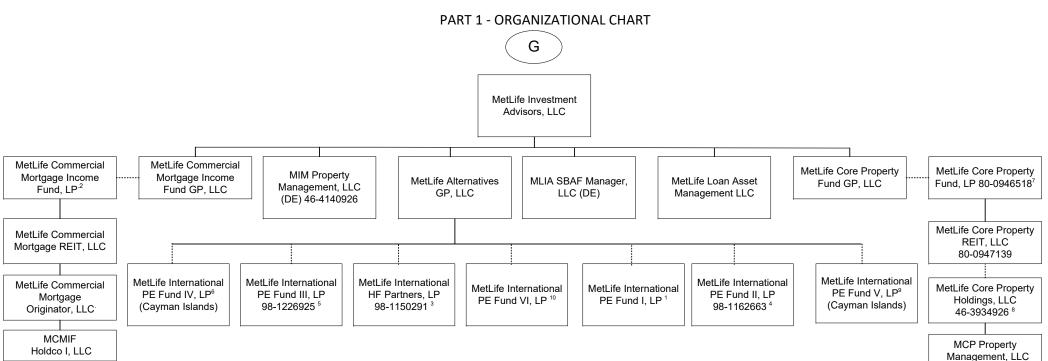
- 1 26% is owned by MetLife International Holdings, LLC and 74% is owned by third parties.
- 2 99.99935% is owned by MetLife International Holdings, LLC and 0.00065% is owned by Natiloportem
- 3 99.999% is owned by MetLife International Holdings, LLC and .001% is owned by Natiloportem Holdings, LLC.
- 4 95.5242% is owned by MetLife International Holdings, LLC and 2.6753% is owned by Natiloportem. Holdings, LLC, and 1.8005% is owned by International Technical and Advisory Services Limited.
- 5 18.87% of the shares of MetLife Servicios S.A. are held by Compania Inversora MetLife S.A., 79.88% is owned by 13 49.999999% of AmMetLife Takaful Berhad is owned by MetLife International Holdings, LLC and the remainder by a third party. MetLife Seguros S.A., .99% is held by Natiloportem Holdings, LLC and .26% is held by MetLife Seguros de Retiro S.A.
- 6 66.662% is owned by MetLife International Holdings, LLC, 33.337% is owned by MetLife Worldwide Holdings, LLC and 0.001% is owned by Natiloportem Holdings, LLC.
- 7 95.46% is owned by MetLife International Holdings, LLC and 4.54% is owned by Natiloportem Holdings, LLC.
- 8 99% is owned by Excelencia Operative y Technologica, S.A de C.V. and 1% is owned by MetLife Mexico Servicios 17 S.A. de C.V.

- 9 5% of the shares are held by Natiloportem Holdings, LLC and 95% is owned by MetLife International Holdings, LLC.
- 10 96.8897% is owned by MetLife International Holdings, LLC, 3.1102% is owned by Natiloportem Holdings, and .0001% is owned by International Technical and Advisory Services Limited.
- 11 99.99998% of MetLife Administradora de Fundos Multipatrocinados Ltda. is owned by MetLife International Holdings, LLC and .00002% by Natiloportem Holdings, LLC.
- 12 50.00001% of AmMetLife Insurance Berhad is owned by MetLife International Holdings, LLC and the remainder by a third party.
- 14 60% of BIDV MetLife Life Insurance Limited Liability Company is held by MetLife Limited (Hong Kong) and the remainder by third
- 15 50% of MAXIS GBN S.A.S. is held by MetLife International Holdings, LLC and the remainder by third parties.
- 16 99% of Excelencia Operativa y Tecnologica, S.A. de C.V. is held by Natiloportem Holdings, LLC and 1% by MetLife Mexico Servicios S.A. de C.V.
- 99.99964399% MetLife Mas, SA de C.V. is owned by MetLife International Holdings, LLC and 00035601% is owned by International Technical and Advisory Services Limited.



- 1 98.9% is owned by MetLife Ireland Holdings One Limited and 1.1% is owned by MetLife International Limited, LLC.
- 2 MetLife Insurance and Investment Trust is a trust vehicle, the trustee of which is MetLife Investments PTY Limited ("MIPL"). MIPL is a wholly owned subsidiary of MetLife Insurance Limited.
- 3 99.050271% is owned by MetLife Mexico Holdings, S. de R.L. de C.V. and .949729% is owned by MetLife International Holdings, LLC.
- 4 97.5125% is owned by MetLife Mexico Holdings, S. de R.L. de C.V.and 2.4875% is owned by MetLife International Holdings, LLC.
- 5 98% is owned by MetLife Mexico Holdings, S. de R.L. de C.V. and 2% is owned by MetLife International Holdings, LLC.
- 6 14.64% is owned by MetLife Mexico, S.A. and 85.36% is owned by Metropolitan Global Management, LLC.

- 7 99.99% is owned by MetLife Mexico S.A. (Mexico) and .01% is owned by MetLife Pensiones S.A.
- 8 99.99% is owned by MetLife Afore, S.A. de C.V. and .01% is owned by MetLife Mexico S.A. (Mexico).
- 9 99% is owned by MetLife Mexico S.A. and 1% is owned by MetLife Mexico Servicios, S.A. de C.V.
- 10 99.7% is owned by MetLife Global Holdings Corporation S.A. de C.V. and 0.3% is owned by MetLife International Holdings, LLC.
- 91.16468% of MetLife Insurance Limited (Australia) is owned by MetLife Ireland Treasury d.a.c. and 8.83532% by MetLife Global Holdings Corp. S.A. de C.V.
- 99.99995% is owned by Metropolitan Global Management, LLC and .00005% is owned by Exelencia Operativa y Tecnologica, S.A. de C.V.

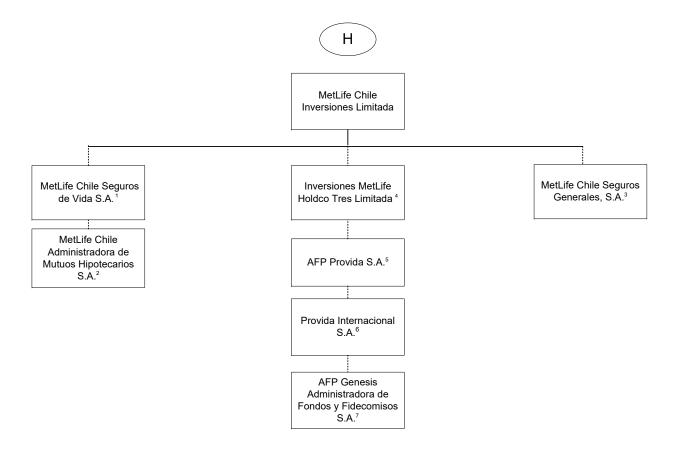


- 92.593% of the Limited Partnership interests of this entity is owned by MetLife Insurance K.K, 4.115% is owned by 7 MetLife Mexico S.A., 2.716% by MetLife Limited (Hong Kong) and the remaining 0.576% is owned by Metropolitan Life Insurance Company of Hong Kong Limited.
- MetLife Commercial Mortgage Income Fund GP, LLC is the General Partner of MetLife Commercial Mortgage Income Fund, LP (the "Fund"). A majority of the limited partnership interests in the Fund are held by third parties. The following affiliates hold a minority share of the limited partnership interests in the Fund: Metropolitan Life Insurance Company owns 33.20%, MetLife Limited owns 3.54%, MetLife Insurance Company of Korea Limited owns 2.96%, Metropolitan Life Insurance Company of Hong Kong Limited owns 0.41% and Brighthouse Life Insurance Company owns 11.14%.
- 88.22% of the Limited partnership interests of this entity is owned by MetLife Insurance K.K (Japan), 9.47% is owned by MetLife Insurance Company of Korea Limited, 2.29% is owned by MetLife Limited (Hong Kong) and 0.02% is owned by MetLife Alternatives, GP.
- 4 94.54% of the limited partnership interest of MetLife International PE Fund II, LP is owned by MetLife Insurance K.K. (Japan), 2.77% is owned by MetLife Limited (Hong Kong), 2.1% is owned by MetLife Mexico, S.A. and 0.59% is owned by Metropolitan Life Insurance Company Hong Kong Limited.
- 88.93% of the limited partnership interest of MetLife International PE Fund III, LP is owned by MetLife Insurance K.K. (Japan), 7.91% is owned by MetLife Insurance Company of Korea Limited, 2.61% is owned by MetLife Limited (Hong Kong) and 0.55% is owned by Metropolitan Life Insurance Company Hong Kong Limited.
- 94.70% of the Limited Partnership interests of MetLife International PE Fund IV, LP is owned by MetLife Insurance K.K, 3.79% is owned by MetLife Insurance Company of Korea Limited, 1.51% is owned by MetLife Limited (Hong Kong)

MetLife Core Property Fund GP, LLC is the general partner of MetLife Core Property Fund, LP (the "Fund"). A substantial majority of the limited partnership interests in the Fund are held by third parties. The following affiliates hold a minority share of the limited partnership interests in the Fund: Metropolitan Life Insurance Company owns 20.06%, Metropolitan Life insurance Company (on behalf of Separate Account 746) owns 3.24%, MetLife Insurance Company of Korea Limited owns 2.91%, General American Life Insurance Company owns 0.07% and Brighthouse Life Insurance Company

80-0947139

- MetLife Core Property Holdings, LLC holds the following single-property LLC's: Magnolia Park Greenville Venture, LLC; Magnolia Park Greenville, LLC; MCP 100 Congress Member, LLC; MCP 1900 McKinney, LLC; MCP 22745 & 22755 Relocation Drive, LLC; MCP 3040 Post Oak, LLC; MCP 4600 South Syracuse, LLC; MCP 550 West Washington, LLC; MCP 60 11th Street, LLC; MCP 60th 11th Street Member, LLC; MCP 7 Riverway, LLC; MCP 9020 Murphy Road, LLC; MCP Alley 24 East, LLC; MCP Ashton South End, LLC; MCP Block 23 Members, LLC; MCP Buford Logistics Center 2 Member LLC; MCP Buford Logistics Center, Bldg B, LLC; MCP Burnside Member, LLC; MCP Denver Pavilions Member, LLC; MCP DMCBP Phase II Member LLC; MCP EnV Chicago, LLC; MCP Fife Enterprise Center, LLC; MCP Highland Park Lender, LLC; MCP Lodge at Lakecrest, LLC; MCP Magnolia Park Member, LLC; MCP Main Street Village, LLC; MCP Mountain Technology Center Member TRS, LLC; MCP Northyards Holdoo, LLC; MCP Northyards Master Lessee, LLC; MCP Northyards Owner, LLC; MCP One Westside, LLC; MCP Paragon Point, LLC; MCP Plaza at Legacy, LLC; MCP Property Management, LLC; MCP Seattle Gateway I Member, LLC; MCP Seattle Gateway II Member, LLC; MCP Seventh and Osborne MF Member, LLC; MCP Seventh and Osborne Retail Member, LLC; MCP SoCal Industrial-Fullerton, LLC; MCP SoCal Industrial-Anaheim, LLC; MCP SoCal Industrial-Bernardo, LLC; MCP SoCal Industrial-Concourse, LLC; MCP SoCal Industrial-Fullerton, LLC; MCP SoCal Industrial-LAX, LLC; MCP SoCal Industrial-Concourse, LLC; MCP SoCal Industrial-Fore SoCal Industrial-LAX, LLC; MCP SoCal Industrial-Concourse, LLC; MCP SoCal Industrial-Springdale, LLC; MCP SoCal Industry-Redondo, LLC; MCP SoCal Industry-Redondo, LLC; MCP SoCal Industry-Redondo, LLC; MCP SoCal Industry-Redondo, LL
- 81.699% of the Limited Partnership interests of this entity is owned by MetLife Insurance K.K., 15.033% is owned by MetLife Limited (Hong Kong) and 3.268% is owned by MetLife Insurance Company of Korea, Limited.
- 10 95.652% of the Limited Partnership interests of MetLife International PE Fund VI, LP is owned by MetLife Insurance K.K, and 4.348% is owned by MetLife Insurance Company of Korea.



^{1 99.997%} is held by MetLife Chile Inversiones Limitada and .003% by International Technical and Advisory Services Limited.

^{2 99.9%} is held by MetLife Chile Seguros de Vida S.A. and 0.1% by MetLife Chile Inversiones Limitada.

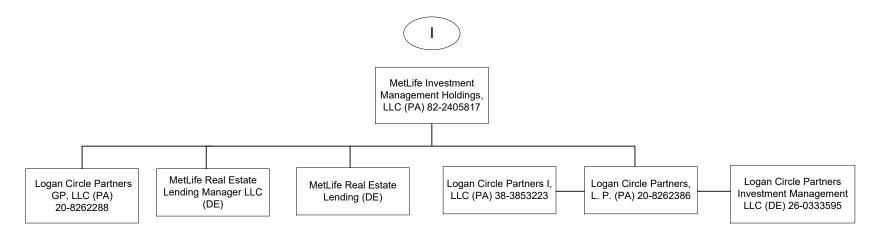
^{3 99.98%} of MetLife Chile Seguros Generales, S.A. is owned by MetLife Chile Inversiones Limitada and 0.02% by Inversiones MetLife Holdco Dos Limitada.

^{4 97.13%} of Inversiones MetLife Holdco Tres Limitada is owned by MetLife Chile Inversiones Limitada and 2.87% is owned by Inversiones MetLife Holdco Dos Limitada.

^{5 42.3815%} of AFP Provida S.A. is owned by Inversiones MetLife Holdco Dos Limitada, 42.3815% owned by Inversiones MetLife Holdco Tres Limitada and 10.9224% by MetLife Chile Inversiones Limitada and the remainder is owned by the public.

^{6 99.99%} of Provida Internacional S.A. is owned by AFP Provida S.A. and .01% by MetLife Chile Inversiones Limitade.

^{7 99.9%} of AFP Genesis Administradora de Fondos y Fidecomisos S.A. is owned by Provida Internacional S.A. and 0.1% by AFP Provida S.A.



- 1) The voting securities (excluding directors' qualifying shares, if any) of each subsidiary shown on the organizational chart are 100% owned by their respective parent corporation, unless otherwise indicated.
- 2) The Metropolitan Money Market Pool and MetLife Intermediate Income Pool are pass-through investments pools, of which Metropolitan Life Insurance Company and/or its subsidiaries and/or affiliates are general partners.
- 3) The MetLife, Inc. organizational chart does not include real estate joint ventures and partnerships of which MetLife, Inc. and/or its subsidiaries is an investment partner. In addition, certain inactive subsidiaries have also been omitted.
- 4) MetLife Services EEIG is a cost-sharing mechanism used in European Union for European Union-affiliated members.

2017 ALPHABETICAL INDEX -- PROPERTY & CASUALTY ANNUAL STATEMENT BLANK

		CASUALIT ANNUAL STATEWENT DLANK	T 50
Assets	2	Schedule P–Part 2G–Special Liability (Ocean Marine, Aircraft (All Perils), Boiler & Machinery)	58
Cash Flow	5	Schedule P–Part 2H–Section 1–Other Liability–Occurrence	58
Exhibit of Capital Gains (Losses)	12	Schedule P–Part 2H–Section 2–Other Liability–Claims–Made	58
Exhibit of Net Investment Income	12	Schedule P-Part 2I-Spec. Prop. (Fire, Allied Lines, Inland Marine, Earthquake, Burglary, Theft)	59
Exhibit of Nonadmitted Assets	13	Schedule P–Part 2J–Auto Physical Damage	59
Exhibit of Premiums and Losses (State Page)	19	Schedule P–Part 2K–Fidelity, Surety	59
Five-Year Historical Data	17	Schedule P-Part 2L-Other (Including Credit, Accident and Health)	59
General Interrogatories	15	Schedule P–Part 2M–International	59
Jurat Page	1	Schedule P-Part 2N-Reinsurance - Nonproportional Assumed Property	60
Liabilities, Surplus and Other Funds	3	Schedule P-Part 20-Reinsurance - Nonproportional Assumed Liability	60
Notes To Financial Statements	14	Schedule P-Part 2P-Reinsurance - Nonproportional Assumed Financial Lines	60
Overflow Page For Write-ins	100	Schedule P–Part 2R–Section 1–Products Liability–Occurrence	61
Schedule A-Part 1	E01	Schedule P-Part 2R-Section 2-Products Liability-Claims-Made	61
Schedule A-Part 2	E02	Schedule P-Part 2S-Financial Guaranty/Mortgage Guaranty	61
Schedule A-Part 3	E03	Schedule P-Part 2T-Warranty	61
Schedule A-Verification Between Years	SI02	Schedule P–Part 3A–Homeowners/Farmowners	62
Schedule B-Part 1	E04	Schedule P–Part 3B–Private Passenger Auto Liability/Medical	62
Schedule B-Part 2	E05	Schedule P-Part 3C-Commercial Auto/Truck Liability/Medical	62
Schedule B-Part 3	E06	Schedule P–Part 3D–Workers' Compensation (Excluding Excess Workers Compensation)	62
Schedule B-Verification Between Years	SI02	Schedule P-Part 3D-Workers Compensation (Excluding Excess Workers Compensation) Schedule P-Part 3E-Commercial Multiple Peril	62
		'	
Schedule BA-Part 1	E07	Schedule P–Part 3F–Section 1 –Medical Professional Liability–Occurrence	63
Schedule BA-Part 2	E08	Schedule P–Part 3F–Section 2–Medical Professional Liability–Claims-Made	63
Schedule BA-Part 3	E09	Schedule P-Part 3G-Special Liability (Ocean Marine, Aircraft (All Perils), Boiler & Machinery)	63
Schedule BA-Verification Between Years	SI03	Schedule P-Part 3H-Section 1-Other Liability-Occurrence	63
Schedule D-Part 1	E10	Schedule P–Part 3H–Section 2–Other Liability–Claims-Made	63
Schedule D-Part 1A-Section 1	SI05	Schedule P-Part 3I-Spec. Prop. (Fire, Allied Lines, Inland Marine, Earthquake, Burglary, Theft)	64
Schedule D–Part 1A–Section 2	SI08	Schedule P-Part 3J-Auto Physical Damage	64
Schedule D–Part 2–Section 1	E11	Schedule P-Part 3K-Fidelity/Surety	64
Schedule D-Part 2-Section 2	E12	Schedule P-Part 3L-Other (Including Credit, Accident and Health)	64
Schedule D-Part 3	E13	Schedule P–Part 3M–International	64
Schedule D-Part 4	E14	Schedule P–Part 3N–Reinsurance – Nonproportional Assumed Property	65
Schedule D-Part 5	E15	Schedule P–Part 3O–Reinsurance – Nonproportional Assumed Liability	65
Schedule D-Part 6-Section 1	E16	Schedule P-Part 3P-Reinsurance – Nonproportional Assumed Enablity Schedule P-Part 3P-Reinsurance – Nonproportional Assumed Financial Lines	65
Schedule D-Part 6-Section 2	E16	Schedule P-Part 3R-Section 1-Products Liability-Occurrence	66
	SI04		66
Schedule D-Summary By Country		Schedule P-Part 3R-Section 2-Products Liability-Claims-Made	
Schedule D-Verification Between Years	SI03	Schedule P-Part 3S-Financial Guaranty/Mortgage Guaranty	66
Schedule DA-Part 1	E17	Schedule P–Part 3T–Warranty	66
Schedule DA-Verification Between Years	SI10	Schedule P–Part 4A–Homeowners/Farmowners	67
Schedule DB-Part A-Section 1	E18	Schedule P–Part 4B–Private Passenger Auto Liability/Medical	67
Schedule DB-Part A-Section 2	E19	Schedule P-Part 4C-Commercial Auto/Truck Liability/Medical	67
Schedule DB-Part A-Verification Between Years	SI11	Schedule P–Part 4D–Workers' Compensation (Excluding Excess Workers Compensation)	67
Schedule DB-Part B-Section 1	E20	Schedule P-Part 4E-Commercial Multiple Peril	67
Schedule DB-Part B-Section 2	E21	Schedule P–Part 4F–Section 1–Medical Professional Liability–Occurrence	68
Schedule DB-Part B-Verification Between Years	SI11	Schedule P–Part 4F–Section 2–Medical Professional Liability–Claims-Made	68
Schedule DB-Part C-Section 1	SI12	Schedule P-Part 4G-Special Liability (Ocean Marine, Aircraft (All Perils), Boiler & Machinery)	68
Schedule DB-Part C-Section 2	SI13	Schedule P-Part 4H-Section 1-Other Liability-Occurrence	68
Schedule DB-Part D-Section 1	E22		68
		Schedule P-Part 4H-Section 2-Other Liability-Claims-Made	
Schedule DB-Part D-Section 2	E23	Schedule P-Part 4I-Spec. Prop. (Fire, Allied Lines, Inland Marine, Earthquake, Burglary & Theft)	69
Schedule DB-Verification	SI14	Schedule P–Part 4J–Auto Physical Damage	69
Schedule DL-Part 1	E24	Schedule P-Part 4K-Fidelity/Surety	69
Schedule DL-Part 2	E25	Schedule P-Part 4L-Other (Including Credit, Accident and Health)	69
Schedule E-Part 1-Cash	E26	Schedule P–Part 4M–International	69
Schedule E–Part 2–Cash Equivalents	E27	Schedule P–Part 4N–Reinsurance – Nonproportional Assumed Property	70
Schedule E-Part 3-Special Deposits	E28	Schedule P-Part 40-Reinsurance - Nonproportional Assumed Liability	70
Schedule E-Verification Between Years	SI15	Schedule P-Part 4P-Reinsurance - Nonproportional Assumed Financial Lines	70
Schedule F-Part 1	20	Schedule P-Part 4R-Section 1-Products Liability-Occurrence	71
Schedule F-Part 2	21	Schedule P–Part 4R–Section 2–Products Liability–Claims-Made	71
Schedule F-Part 3	22	Schedule P–Part 4S–Financial Guaranty/Mortgage Guaranty	71
Schedule F-Part 4	23	Schedule P–Part 4T–Warranty	71
Schedule F–Part 5	24	Schedule P–Part 5A–Homeowners/Farmowners	72
Schedule F-Part 6-Section 1	25	Schedule P-Part 5B-Private Passenger Auto Liability/Medical	73
		, ,	
Schedule F-Part 6-Section 2	26	Schedule P-Part 5C-Commercial Auto/Truck Liability/Medical	74
Schedule F-Part 7	27	Schedule P–Part 5D–Workers' Compensation (Excluding Excess Workers Compensation)	75 70
Schedule F-Part 8	28	Schedule P–Part 5E–Commercial Multiple Peril	76
Schedule F-Part 9	29	Schedule P–Part 5F–Medical Professional Liability–Claims-Made	78
Schedule H–Accident and Health Exhibit–Part 1	30	Schedule P-Part 5F-Medical Professional Liability-Occurrence	77
Schedule H–Part 2, Part 3 and Part 4	31	Schedule P–Part 5H–Other Liability–Claims-Made	80
Schedule H–Part 5–Health Claims	32	Schedule P–Part 5H–Other Liability–Occurrence	79
Schedule P–Part 1–Summary	33	Schedule P-Part 5R-Products Liability-Claims-Made	82
Schedule P–Part 1A–Homeowners/Farmowners	35	Schedule P-Part 5R-Products Liability-Occurrence	81
Schedule P–Part 1B–Private Passenger Auto Liability/Medical	36	Schedule P–Part 5T–Warranty	83
Schedule P–Part 1C–Commercial Auto/Truck Liability/Medical	37	Schedule P-Part 6C-Commercial Auto/Truck Liability/Medical	84
Schedule P–Part 1D–Workers' Compensation (Excluding Excess Workers Compensation)	38	Schedule P–Part 6D–Workers' Compensation (Excluding Excess Workers Compensation)	84
Schedule P-Part 1E-Commercial Multiple Peril	39	Schedule P-Part 6E-Commercial Multiple Peril	85
Schedule P-Part 1F-Section 1-Medical Professional Liability-Occurrence	40	Schedule P-Part 6H-Other Liability-Claims-Made	86
Schedule P-Part 1F-Section 2-Medical Professional Liability-Claims-Made	41	Schedule P-Part 6H-Other Liability-Occurrence	85
•	41	Schedule P-Part 6M-International	86
Schedule P-Part 1G-Special Liability (Ocean, Marine, Aircraft (All Perils), Boiler & Machinery)			
Schedule P-Part 1H-Section 1-Other Liability-Occurrence	43	Schedule P-Part 6N-Reinsurance - Nonproportional Assumed Property	87
Schedule P-Part 1H-Section 2-Other Liability-Claims-Made	44	Schedule P–Part 60–Reinsurance – Nonproportional Assumed Liability	87
Schedule P-Part 1I-Spec. Prop. (Fire, Allied Lines, Inland Marine, Earthquake, Burglary & Theft)	45	Schedule P–Part 6R–Products Liability–Claims-Made	88
Schedule P-Part 1J-Auto Physical Damage	46	Schedule P–Part 6R–Products Liability–Occurrence	88
Schedule P–Part 1K–Fidelity/Surety	47	Schedule P–Part 7A–Primary Loss Sensitive Contracts	89
Schedule P-Part 1L-Other (Including Credit, Accident and Health)	48	Schedule P–Part 7B–Reinsurance Loss Sensitive Contracts	91
Schedule P-Part 1M-International	49	Schedule P Interrogatories	93
Schedule P–Part 1N–Reinsurance – Nonproportional Assumed Property	50	Schedule T-Exhibit of Premiums Written	94
Schedule P–Part 10–Reinsurance – Nonproportional Assumed Liability	51	Schedule T–Part 2–Interstate Compact	95
Schedule P–Part 1P–Reinsurance – Nonproportional Assumed Financial Lines	52	Schedule Y-Information Concerning Activities of Insurer Members of a Holding Company Group	96
	53	Schedule Y–Detail of Insurance Holding Company System	97
Schedule P-Part 1R-Section 1-Products Liability-Occurrence		Schedule Y–Part 2–Summary of Insurer's Transactions With Any Affiliates	98
Schedule P-Part 1R-Section 1-Products Liability-Occurrence Schedule P-Part 1R-Section 2-Products Liability-Claims-Made	54	Statement of Income	4
Schedule P-Part 1R-Section 2-Products Liability-Claims-Made	54 55		+ 4
Schedule P–Part 1R–Section 2–Products Liability–Claims–Made Schedule P–Part 1S–Financial Guaranty/Mortgage Guaranty	55		CIU1
Schedule P–Part 1R–Section 2–Products Liability–Claims–Made Schedule P–Part 1S–Financial Guaranty/Mortgage Guaranty Schedule P–Part 1T–Warranty	55 56	Summary Investment Schedule	_
Schedule P–Part 1R–Section 2–Products Liability–Claims–Made Schedule P–Part 1S–Financial Guaranty/Mortgage Guaranty Schedule P–Part 1T–Warranty Schedule P–Part 2, Part 3 and Part 4 - Summary	55 56 34	Summary Investment Schedule Supplemental Exhibits and Schedules Interrogatories	
Schedule P–Part 1R–Section 2–Products Liability–Claims–Made Schedule P–Part 1S–Financial Guaranty/Mortgage Guaranty Schedule P–Part 1T–Warranty Schedule P–Part 2, Part 3 and Part 4 - Summary Schedule P–Part 2A–Homeowners/Farmowners	55 56 34 57	Summary Investment Schedule Supplemental Exhibits and Schedules Interrogatories Underwriting and Investment Exhibit Part 1	99 6
Schedule P–Part 1R–Section 2–Products Liability–Claims–Made Schedule P–Part 1S–Financial Guaranty/Mortgage Guaranty Schedule P–Part 1T–Warranty Schedule P–Part 2, Part 3 and Part 4 - Summary Schedule P–Part 2A–Homeowners/Farmowners Schedule P–Part 2B–Private Passenger Auto Liability/Medical	55 56 34 57 57	Summary Investment Schedule Supplemental Exhibits and Schedules Interrogatories Underwriting and Investment Exhibit Part 1 Underwriting and Investment Exhibit Part 1A	99 6 7
Schedule P-Part 1R-Section 2-Products Liability-Claims-Made Schedule P-Part 1S-Financial Guaranty/Mortgage Guaranty Schedule P-Part 1T-Warranty Schedule P-Part 2, Part 3 and Part 4 - Summary Schedule P-Part 2A-Homeowners/Farmowners Schedule P-Part 2B-Private Passenger Auto Liability/Medical Schedule P-Part 2C-Commercial Auto/Truck Liability/Medical	55 56 34 57 57 57	Summary Investment Schedule Supplemental Exhibits and Schedules Interrogatories Underwriting and Investment Exhibit Part 1 Underwriting and Investment Exhibit Part 1A Underwriting and Investment Exhibit Part 1B	99 6 7 8
Schedule P-Part 1R-Section 2-Products Liability-Claims-Made Schedule P-Part 1S-Financial Guaranty/Mortgage Guaranty Schedule P-Part 1T-Warranty Schedule P-Part 2, Part 3 and Part 4 - Summary Schedule P-Part 2A-Homeowners/Farmowners Schedule P-Part 2B-Private Passenger Auto Liability/Medical Schedule P-Part 2C-Commercial Auto/Truck Liability/Medical Schedule P-Part 2D-Workers' Compensation (Excluding Excess Workers Compensation)	55 56 34 57 57 57	Summary Investment Schedule Supplemental Exhibits and Schedules Interrogatories Underwriting and Investment Exhibit Part 1 Underwriting and Investment Exhibit Part 1A Underwriting and Investment Exhibit Part 1B Underwriting and Investment Exhibit Part 2	99 6 7 8 9
Schedule P-Part 1R-Section 2-Products Liability-Claims-Made Schedule P-Part 1S-Financial Guaranty/Mortgage Guaranty Schedule P-Part 1T-Warranty Schedule P-Part 2, Part 3 and Part 4 - Summary Schedule P-Part 2A-Homeowners/Farmowners Schedule P-Part 2B-Private Passenger Auto Liability/Medical Schedule P-Part 2C-Commercial Auto/Truck Liability/Medical Schedule P-Part 2D-Workers' Compensation (Excluding Excess Workers Compensation) Schedule P-Part 2E-Commercial Multiple Peril	55 56 34 57 57 57 57 57	Summary Investment Schedule Supplemental Exhibits and Schedules Interrogatories Underwriting and Investment Exhibit Part 1 Underwriting and Investment Exhibit Part 1A Underwriting and Investment Exhibit Part 1B Underwriting and Investment Exhibit Part 2 Underwriting and Investment Exhibit Part 2A	99 6 7 8 9
Schedule P-Part 1R-Section 2-Products Liability-Claims-Made Schedule P-Part 1S-Financial Guaranty/Mortgage Guaranty Schedule P-Part 1T-Warranty Schedule P-Part 2, Part 3 and Part 4 - Summary Schedule P-Part 2A-Homeowners/Farmowners Schedule P-Part 2B-Private Passenger Auto Liability/Medical Schedule P-Part 2C-Commercial Auto/Truck Liability/Medical Schedule P-Part 2D-Workers' Compensation (Excluding Excess Workers Compensation)	55 56 34 57 57 57	Summary Investment Schedule Supplemental Exhibits and Schedules Interrogatories Underwriting and Investment Exhibit Part 1 Underwriting and Investment Exhibit Part 1A Underwriting and Investment Exhibit Part 1B Underwriting and Investment Exhibit Part 2	99 6 7 8 9